Exploring a matter-dominated model with bulk viscosity to drive the accelerated expansion of the Universe

Arturo Avelino and Ulises Nucamendi

Instituto de Física y Matemáticas Universidad Michoacana de San Nicolás de Hidalgo Edificio C-3, Ciudad Universitaria, CP. 58040 Morelia, Michoacán, México

E-mail: avelino@ifm.umich.mx, ulises@ifm.umich.mx

Abstract. We explore the viability of a bulk viscous matter-dominated Universe to explain the present accelerated expansion of the Universe. The model is composed by a pressureless fluid with bulk viscosity of the form $\zeta = \zeta_0 + \zeta_1 H$ where ζ_0 and ζ_1 are constants and H is the Hubble parameter. The pressureless fluid characterizes both the baryon and dark matter components. We study the behavior of the Universe according to this model analyzing the scale factor as well as some curvature scalars and the matter density. On the other hand, we compute the best estimated values of ζ_0 and ζ_1 using the type Ia Supernovae (SNe Ia) probe. We find that from all the possible scenarios for the Universe, the preferred one by the best estimated values of (ζ_0, ζ_1) is that of an expanding Universe beginning with a Big-Bang, followed by a decelerated expansion at early times, and with a smooth transition in recent times to an accelerated expansion epoch that is going to continue forever. The predicted age of the Universe is a little smaller than the mean value of the observational constraint coming from the oldest globular clusters but it is still inside of the confidence interval of this constraint. A drawback of the model is the violation of the local second law of thermodynamics in redshifts $z \gtrsim 1$. However, when we assume $\zeta_1 = 0$, the simple model $\zeta = \zeta_0$ evaluated at the best estimated value for ζ_0 satisfies the local second law of thermodynamics, the age of the Universe is in perfect agreement with the constraint of globular clusters, and it also has a Big-Bang, followed by a decelerated expansion with the smooth transition to an accelerated expansion epoch in late times, that is going to continue forever.

PACS numbers: 95.36.+x, 98.80.-k, 98.80.Es

1. Introduction

In recent years the type Ia supernovae (SNe Ia) observations have indicated a possibly late time *accelerated expansion* of the Universe [1]-[7]. This discovery has been supported also by indirect observations of the expansion of the Universe like the cosmic microwave background (CMB) [8] and the large scale structure (LSS) [9] observations. It has been coined the name *dark energy* to refer to the unknown responsible of such acceleration that presumably is the $\sim 70\%$ of the total content of matter and energy in the Universe [1]-[7].

Since the time of this discovery in 1998 [1], a large amount of models have been proposed to explain this acceleration. The two most accepted dark energy models are that of a *cosmological constant* (assumed possibly to be the quantum vacuum energy) and a slowly varying rolling scalar field (quintessence models) [10]-[14].

Despite the cosmological constant model is preferred by the observations, this has several strong problems, among them, the huge discrepancy between its predicted and observed value (a difference of about 120 orders of magnitude) [15]-[18] and the problem of that we are living *precisely* in a time when the matter density in the Universe is of the same order than the dark energy density (the "cosmic coincidence problem") [11], [19, 20].

On the other hand, in the context of *inflation* of the very early Universe, it has been known since long time ago that an imperfect fluid with bulk viscosity in cosmology can produce an acceleration in the expansion of the Universe without the need of a cosmological constant or some inflationary scalar field [21]–[23] (although some authors do not agree with this conclusion [24]). So, extrapolating this theoretical idea used to induce an accelerating Universe without the need of unknown components it is possible to postulate that one candidate to explain the present acceleration can be a bulk viscous pressure [25]-[31]. However, this idea faces some problems too, for example, the need to have a satisfactory mechanism for the origin and composition of the bulk viscosity, nevertheless, there are already some authors working in this aspect [32]-[35].

From a thermodynamical point of view the bulk viscosity in a physical system is due to its deviations from the *local* thermodynamic equilibrium [34] (for a review in the theory of relativistic dissipative fluids see [36]). In a cosmological fluid, the bulk viscosity may arise when the fluid expands (or contracts) too fast so that the system does not have enough time to restore its local thermodynamic equilibrium and then it arises an *effective pressure* restoring the system to its thermal equilibrium. The bulk viscosity can be seen as a measurement of this effective pressure. When the fluid reaches again the thermal equilibrium then the bulk viscous pressure vanishes [34], [37]–[39].

So, in an *accelerated* expanding Universe, it may be natural to assume the possibility that the expansion process is actually a collection of states out of thermal equilibrium in a small fraction of time giving rise to the existence of a bulk viscosity.

In the present work we study and test a matter-dominated cosmological model with bulk viscosity as an explanation for the accelerated expansion of the Universe. The model is composed by a pressureless fluid (dust) with bulk viscosity of the form $\zeta = \zeta_0 + \zeta_1 H$ where ζ_0 and ζ_1 are constants to be determined by the observations and H is the Hubble parameter. The pressureless fluid characterizes both the baryon and dark matter components. The term " ζ_0 " takes into account the simplest parametrization for the bulk viscosity, a constant. And the term " $\zeta_1 H$ " characterizes the possibility of a bulk viscosity proportional to the expansion ratio of the Universe.

The idea of this model is to drive the present acceleration using the trigger at recent times of the bulk viscous pressure of the dust fluid instead of any dark energy component. This fluid represents an unified description of the dark sector plus the baryon component in a similar way than the Chaplygin gas model (see for instance [29, 40] and references therein). One of the advantages of the model is that it solves automatically the cosmic coincidence problem because there is not any dark energy component. The explicit form of the bulk viscosity has to be assumed a priori or obtained from a known or proposed physical mechanism. In the present work we choose the first option to explore the possibilities, but with the idea to explore the second option in future works.

Different aspects of this model has been also studied in [27, 41] and references therein. There is already a large amount of works on viscous fluids in cosmology with different parametrizations and motivations. For instance, the particular case of a constant bulk viscosity (the simplest parametrization) it has been carefully studied in detail recently [42, 43]. Some other works with the constant parametrization has been also analyzed in [21], [44]-[47]. Other parametrizations or more general approaches for the viscous models have been also proposed and studied at [25]-[30], [48]-[51]. Another general approach to the bulk viscous cosmologies called "fluids with inhomogeneous equation of state" have been also proposed and studied by [52].

In section 2 we present the main formalism of bulk viscous fluids in General Relativity (GR) and we apply it to the bulk viscous matter-dominated model studied in this work. We write the expression of H in terms of the density parameter of the viscous matter component in function of the redshift. With the expression of H we find the explicit expression for the scale factor that will be used in section 3 to analyze the possible scenarios for the Universe according to the values of the dimensionless viscous coefficients $\tilde{\zeta}_0$ and $\tilde{\zeta}_1$.

In sections 4 and 5 we analyze the curvature scalars and the matter density to get a better understanding of the behavior of the Universe according to the present model when it is evaluated at the best estimated values of $\tilde{\zeta}_0$ and $\tilde{\zeta}_1$. In section 6 we do a brief review of the local second law of thermodynamics and its possible violation for these models. Section 7 presents the SNe Ia probe to be used to constrain the model and to compute the best estimated values of $(\tilde{\zeta}_0, \tilde{\zeta}_1)$. Finally, in section 8 we give our conclusions.

2. Cosmological model of bulk viscous matter-dominated Universes.

We analyze the cosmological model in a spatially flat Universe framework. For that, we use the Weinberg formalism [53] of imperfect fluids. So, in the present work we consider a bulk viscous fluid as source of matter in the Einstein fields equations $G_{\mu\nu} = 8\pi G T_{\mu\nu}$, where G is the Newton gravitational constant.

The energy-momentum tensor of the bulk viscous matter component is that of an *imperfect fluid* with a first-order deviation from the thermodynamic equilibrium. It can be expressed as [34, 53]:

$$T_{\mu\nu}^{(m)} = \rho_m \, u_\mu u_\nu + (g_{\mu\nu} + u_\mu u_\nu) P_m^* \,, \tag{1}$$

where

$$P_{\rm m}^* \equiv P_{\rm m} - \zeta \nabla_{\nu} u^{\nu} , \qquad (2)$$

 u^{μ} is the four-velocity vector of an observer who measures the energy density $\rho_{\rm m}$ and $P_{\rm m}$ is the pressure of the fluid of matter, the term $g_{\mu\nu}$ is the metric tensor, the subscript "m" stands for "matter" component. The term ζ is a *bulk viscous* coefficient that arises in a fluid when it is out of the local thermodynamic equilibrium and that induces a *viscous pressure* equals to $-\zeta \nabla_{\nu} u^{\nu}$ [34, 37]-[39]. The term $P_{\rm m}^*$ is an *effective* pressure composed by the pressure $P_{\rm m}$ of fluid plus the bulk viscous pressure.

The effective pressure (2) was proposed by Eckart [54] in 1940 for relativistic dissipative processes in thermodynamics systems out of local equilibrium. Later, Landau & Lifshitz developed also an equivalent formulation [55].

The Eckart theory has some problems in its formulation, for example, all the equilibrium states in this theory are unstable [56], other issue is that signals can propagate through the fluids faster than the speed of light [57, 58]. To correct the problems of the Eckart theory, Israel-Stewart [59, 60] developed in 1979 a more consistent and general theory that avoids these issues from which the Eckart theory is the first-order limit when the relaxation time goes to zero. In this limit the Eckart theory is a good approximation to the Israel-Stewart theory.

In spite of the problems of the Eckart theory, but taking advantage of the equivalence of both theories at this limit, it has been widely used by several authors because it is simpler to work with this than with the Israel-Stewart one. In particular, it has been used to model bulk viscous dark fluids as responsible of the observed acceleration of the Universe assuming that the approximation of vanishing relaxation time is valid for this purpose (see, for instance [25]-[27], [29, 30, 34, 42, 43]).

It is important to point out that Hiscock *et al* [24] showed that a flat Friedmann-Robertson-Walker cosmological model with a bulk viscous Boltzmann gas expands faster when the Eckart framework is used than with the Israel-Stewart one. He suggests that the inflationary acceleration due to the bulk viscosity could be just an effect of using the uncausal Eckart theory and not a real acceleration. However, posterior studies seem to show that this conclusion could be wrong because consistent inflationary solutions have been found using the Israel-Stewart theory [23].

The model could have a problem related with the cosmological density perturbations, where a rapid late time decay or irregular perturbations arise, leading to large modifications of the model Lambda Cold Dark Matter (Λ CDM) predictions for the matter power spectrum, CMB and weak lensing tests, as shown by B. Li et al. [49]. However, Hipolito et al. [51] have shown that it is possible to have models with bulk viscosity proportional to $\zeta \propto \rho^{\nu}$ that are compatible with the data from the 2dFGRS and the SDSS surveys. Due to the problem with the density perturbations, in the present work we assume that the viscosity appears only till recent times.

It is convenient to mention that for irreversible processes, D. Pavón et al. [61] have developed a more general formulation than the Israel-Stewart theory, where the temperature could not be associated to the thermal equilibrium. However, in the cosmological scenario, this general formulation has not been totally explored.

Let's start assuming a spatially flat geometry for the Friedmann-Robertson-Walker (FRW) cosmology as suggested by WMAP [62]

$$ds^{2} = -dt^{2} + a^{2}(t)(dr^{2} + r^{2}d\Omega^{2})$$
(3)

where a(t) is the *scale factor*. Moreover, the conservation equation for the viscous fluid is

$$u^{\nu} \nabla_{\nu} \rho_{\rm m} + (\rho_{\rm m} + P_{\rm m}^*) \nabla_{\nu} u^{\nu} = 0 \tag{4}$$

We write this conservation equation using the FRW metric as

$$\dot{\rho}_{\rm m} + 3H(\rho_{\rm m} + P_{\rm m}^*) = 0 \tag{5}$$

where $H \equiv \dot{a}/a$ is the Hubble parameter. The dot over $\rho_{\rm m}$ and a means time derivative. For the matter component, we set $P_{\rm m} = 0$, in concordance with a pressureless fluid. The bulk viscous pressure $-\zeta \nabla_{\nu} u^{\nu}$ can be written as $-3\zeta H$. So, the conservation equation (5) for the pressureless viscous fluid becomes

$$\dot{\rho}_{\rm m} + 3H(\rho_{\rm m} - 3\zeta H) = 0 \tag{6}$$

The Friedmann equations for this model are

$$H^2 = \frac{8\pi G}{3}\rho_{\rm m} \tag{7}$$

$$\frac{\ddot{a}}{a} = -\frac{4\pi G}{3}(\rho_{\rm m} - 9\zeta H) \tag{8}$$

Using the ansatz $\zeta = \zeta_0 + \zeta_1 H$ and the first Friedmann equation (7), we can write the term $(\rho_m - 3\zeta H)$ of equation (6) as

$$\rho_{\rm m} - 3\zeta H = \left(1 - \frac{\tilde{\zeta}_1}{3}\right)\rho_{\rm m} - \frac{H_0}{(24\pi G)^{1/2}}\tilde{\zeta}_0\rho_{\rm m}^{1/2} \tag{9}$$

where we have defined the dimensionless bulk viscous coefficients $\tilde{\zeta}_0$ and $\tilde{\zeta}_1$ as

$$\tilde{\zeta}_0 \equiv \left(\frac{24\pi G}{H_0}\right)\zeta_0, \qquad \tilde{\zeta}_1 \equiv (24\pi G)\zeta_1 \tag{10}$$

and H_0 is the Hubble constant. Using the expression (9) we can rewrite the conservation equation (6) in terms of the scale factor as

$$\frac{d\rho_{\rm m}}{da} + \frac{(3 - \tilde{\zeta}_1)}{a}\rho_{\rm m} - \frac{3H_0}{(24\pi G)^{1/2}}\frac{\tilde{\zeta}_0}{a}\rho_{\rm m}^{1/2} = 0$$
(11)

We divide the ordinary differential equation (ODE) (11) by the critical density today $\rho_{\text{crit}}^0 \equiv 3H_0^2/8\pi G$ yielding

$$a\frac{d\Omega_{\rm m}}{da} + (3 - \tilde{\zeta}_1)\hat{\Omega}_{\rm m} - \tilde{\zeta}_0\hat{\Omega}_{\rm m}^{1/2} = 0$$
⁽¹²⁾

where we have defined the dimensionless density parameter $\hat{\Omega}_{\rm m} \equiv \rho_{\rm m}/\rho_{\rm crit}^0$. Using the relation between the scale factor *a* and the redshift 1 + z = 1/a we can write the ODE (12) as

$$(1+z)\frac{d\hat{\Omega}_{\rm m}}{dz} + (\tilde{\zeta}_1 - 3)\hat{\Omega}_{\rm m} + \tilde{\zeta}_0\hat{\Omega}_{\rm m}^{1/2} = 0$$
(13)

where the function to be calculated in this ODE is $\hat{\Omega}_{\rm m}(z)$. This ODE has the exact solution

$$\hat{\Omega}_{\rm m}(z) = \left[\left(1 - \frac{\tilde{\zeta}_0}{3 - \tilde{\zeta}_1} \right) (1 + z)^{(3 - \tilde{\zeta}_1)/2} + \frac{\tilde{\zeta}_0}{3 - \tilde{\zeta}_1} \right]^2; \quad \text{for } \tilde{\zeta}_1 \neq 3 \qquad (14)$$

where we have used the initial condition $\Omega_{m0} \equiv \hat{\Omega}_m(z=0) = 1 \ddagger$ in concordance with a flat Universe.

On the other hand, we divide the first Friedmann equation (7) by the critical density today and then substitute there the expression (14) to obtain

$$H(z) = H_0 \frac{\left(3 - \tilde{\zeta}_0 - \tilde{\zeta}_1\right) (1 + z)^{(3 - \tilde{\zeta}_1)/2} + \tilde{\zeta}_0}{3 - \tilde{\zeta}_1}; \quad \text{for } \tilde{\zeta}_1 \neq 3$$
(15)

Or in terms of the scale factor

$$H(a) = H_0 \left[\left(1 - \frac{\tilde{\zeta}_0}{3 - \tilde{\zeta}_1} \right) a^{(\tilde{\zeta}_1 - 3)/2} + \frac{\tilde{\zeta}_0}{3 - \tilde{\zeta}_1} \right]; \quad \text{for } \tilde{\zeta}_1 \neq 3$$
(16)

 \ddagger In the present work we assume $\Omega_{\rm m0} = 1$ like many other authors (see for instance [63, 64] and references therein). To be consistent with the dynamical observations measured in clusters of galaxies that suggest $\Omega_{\rm m0} \sim 0.26$, it is assumed that this amount of matter is bounded in structures like galaxies and cluster of galaxies and that the remaining matter $\Omega_{\rm m0} \sim 0.74$ is distributed homogeneously in the flat space.

3. The scale factor.

We analyze the predicted behavior of the scale factor and the evolution of the Universe according to the present model. So, from the definition of the Hubble parameter $H(a) \equiv \dot{a}/a$ we write the expression (16) as

$$\frac{1}{a}\frac{da}{dt} = H_0 \left[\left(1 - \frac{\tilde{\zeta}_0}{3 - \tilde{\zeta}_1} \right) a^{(\tilde{\zeta}_1 - 3)/2} + \frac{\tilde{\zeta}_0}{3 - \tilde{\zeta}_1} \right]$$
(17)

We define $\gamma \equiv \tilde{\zeta}_0/(3-\tilde{\zeta}_1)$ and $\beta \equiv \tilde{\zeta}_1 - 3$, and integrate the equation (17) as follows

$$\int_{1}^{a} \frac{da'}{a' \left[(1-\gamma)a'^{\beta/2} + \gamma \right]} = \int_{t_0}^{t} H_0 dt' = H_0(t-t_0)$$
(18)

where t is the *cosmic time*. Solving this integral we obtain

$$-\frac{2}{\gamma\beta}\ln\left[1-\gamma+\frac{\gamma}{a^{\beta/2}}\right] = H_0(t-t_0) \tag{19}$$

Solving for a(t) and substituting the values of γ and β we arrive to

$$a(t) = \left[\frac{\tilde{\zeta}_0 + \tilde{\zeta}_1 - 3 + (3 - \tilde{\zeta}_1) \exp\left(\frac{1}{2}\tilde{\zeta}_0 H_0(t - t_0)\right)}{\tilde{\zeta}_0}\right]^{2/(3 - \zeta_1)}; \quad \text{for } \tilde{\zeta}_0 \neq 0, \ \tilde{\zeta}_1 \neq 3$$
(20)

Also, we compute the first and second derivatives of expression (20) with respect to $x \equiv H_0(t - t_0)$ to study the accelerated or decelerated epochs of the Universe and the transitions between them

$$\frac{da}{dx} = e^{\tilde{\zeta}_0 x/2} \left[\frac{\tilde{\zeta}_0 + \tilde{\zeta}_1 - 3 + (3 - \tilde{\zeta}_1) e^{\tilde{\zeta}_0 x/2}}{\tilde{\zeta}_0} \right]^{(\zeta_1 - 1)/(3 - \zeta_1)},$$
(21)

$$\frac{d^2a}{dx^2} = \frac{1}{2} e^{\tilde{\zeta}_0 x/2} \left(\tilde{\zeta}_0 + \tilde{\zeta}_1 - 3 + 2e^{\tilde{\zeta}_0 x/2} \right) \left[\frac{\tilde{\zeta}_0 + \tilde{\zeta}_1 - 3 + (3 - \tilde{\zeta}_1)e^{\tilde{\zeta}_0 x/2}}{\tilde{\zeta}_0} \right]^{2(\tilde{\zeta}_1 - 2)/(3 - \tilde{\zeta}_1)} \tag{22}$$

We have analyzed the behavior of the scale factor in all the possible combinations of values for $(\tilde{\zeta}_0, \tilde{\zeta}_1)$. We have found that from all the possibilities, the cases where there is a Big-Bang as the origin of the Universe, followed by a *decelerated* expansion epoch at early times and with a *transition* to an *accelerated* epoch in recent times, corresponds to the cases with values ($\tilde{\zeta}_0 > 0$, $\tilde{\zeta}_1 < 0$) and ($0 < \tilde{\zeta}_0 < 3$, $\tilde{\zeta}_1 = 0$). We have realized also that the best estimated values for ($\tilde{\zeta}_0, \tilde{\zeta}_1$), or $\tilde{\zeta}_0$ alone (when we set $\tilde{\zeta}_1 = 0$) computed using the latest SNe Ia data set, lie precisely in these two ranges of values respectively [see table 2]. We present below the details of the analysis of these two cases.

It is important to highlight that in general for any other case different of the two cases $(\tilde{\zeta}_0 > 0, \tilde{\zeta}_1 < 0)$ (with $\tilde{\zeta}_0 + \tilde{\zeta}_1 < 3$), and $(0 < \tilde{\zeta}_0 < 3, \tilde{\zeta}_1 = 0)$, the Universe does not have the same behavior, i.e., for some other cases there is not a Big-Bang or a late time accelerated epoch with a early time deceleration period, etc.

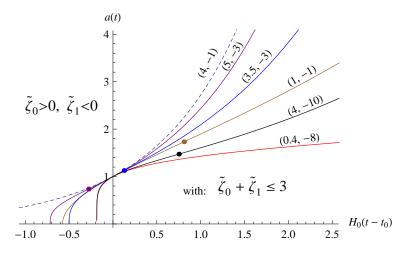


Figure 1. Plot of the scale factor with respect to $H_0(t - t_0)$ for different values of $(\tilde{\zeta}_0, \tilde{\zeta}_1)$ when $\tilde{\zeta}_0 > 0$ and $\tilde{\zeta}_1 < 0$ but with the condition $\tilde{\zeta}_0 + \tilde{\zeta}_1 \leq 3$ [see expression (20)]. The model predicts an *eternally expanding* Universe that begins with a Big-Bang followed by a decreasing *decelerated* expansion until a time when the deceleration vanishes and then there is a *transition* to an *accelerated* expansion epoch that is going to continue *forever*, so that $a \to \infty$ when $t \to \infty$. See section 3 for details. The points indicate the time when the transition between the *decelerated expansion* epoch to an *accelerated* one happens [see expression (24)]. The dashed line corresponds to a *de Sitter Universe* that is obtained when $\tilde{\zeta}_0 + \tilde{\zeta}_1 = 3$.

First, we describe the case $(\tilde{\zeta}_0 > 0, \tilde{\zeta}_1 < 0)$. There are two kinds of behaviors depending on the inequality:

(a)
$$\tilde{\zeta}_0 + \tilde{\zeta}_1 < 3$$
, (b) $\tilde{\zeta}_0 + \tilde{\zeta}_1 > 3$ (23)

Figures 1–5 show the behavior of the scale factor for these subcases using different values for $(\tilde{\zeta}_0, \tilde{\zeta}_1)$.

For the subcase (a) the model predicts an *eternally expanding* Universe beginning with a Big-Bang§ in the past followed by a *decelerated* expansion where the deceleration is *decreasing* until a time when it vanishes and then there is a smooth *transition* to an *accelerated* expansion epoch that is going to continue *forever*, so that $a \to \infty$ when $t \to \infty$ (see figures 1-4).

The cosmic time of *transition* " t_{trans} " between the decelerated to the accelerated expansion epochs can be calculated equating to zero the expression (22) yielding

$$t_{\rm trans} = t_0 + \frac{2}{H_0\tilde{\zeta}_0} \ln\left(\frac{3 - \tilde{\zeta}_0 - \tilde{\zeta}_1}{2}\right) \tag{24}$$

§ In the present work we assume as a *Big-Bang* the state of the Universe where the scale factor is zero in some cosmic time $t_{\rm BB}$ in the past of the Universe, i.e., $a(t_{\rm BB}) = 0$, where in addition, the curvature scalar R and the matter density ρ are singulars, i.e., $R(a = 0) = \rho(a = 0) = \infty$ (see sections 4 and 5 for details). The subscript "BB" stands for "Big-Bang".

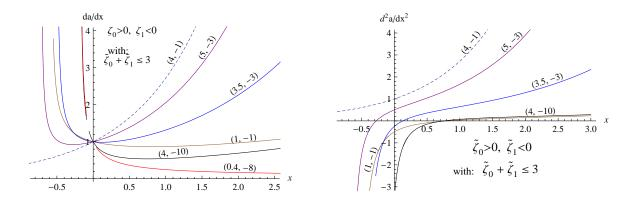


Figure 2. Plot of the first and second derivative of the scale factor with respect to $x \equiv H_0(t - t_0)$ for different values of $(\tilde{\zeta}_0, \tilde{\zeta}_1)$ when $\tilde{\zeta}_0 > 0$ and $\tilde{\zeta}_1 < 0$ but with the condition $\tilde{\zeta}_0 + \tilde{\zeta}_1 \leq 3$ [see equations (21) and (22)]. These plots show the decelerated and accelerated expanding epochs as well as the transition between them (see section 3). For the left figure, the *minimum* value of each plot corresponds to the cosmic time when the transition happens, that for the right figure corresponds when a plot intercepts the *x*-axis.

To find the expression of the transition between the decelerated to the accelerated expansion epochs in terms of the scale factor we derive with respect to a the expression (16) and using the fact of that $H \equiv \dot{a}/a$ we obtain

$$\frac{d\dot{a}}{da} = H_0 \left[\frac{\tilde{\zeta}_1 - 1}{2} \left(1 - \frac{\tilde{\zeta}_0}{3 - \tilde{\zeta}_1} \right) a^{(\tilde{\zeta}_1 - 3)/2} + \frac{\tilde{\zeta}_0}{3 - \tilde{\zeta}_1} \right]$$
(25)

We equal to zero the equation (25) yielding

$$a_t = \left[\frac{2\tilde{\zeta}_0}{(\tilde{\zeta}_1 - 1)(\tilde{\zeta}_0 + \tilde{\zeta}_1 - 3)}\right]^{2/(\tilde{\zeta}_1 - 3)}$$
(26)

The transition happens in the *past* of the Universe if $1 < \tilde{\zeta}_0 + \tilde{\zeta}_1 < 3$, in the *future* if $\tilde{\zeta}_0 + \tilde{\zeta}_1 < 1$ and *today* if $\tilde{\zeta}_0 + \tilde{\zeta}_1 = 1$.

On the other hand, using $a(t_{BB}) = 0$, we find the cosmic time t_{BB} when the Big-Bang happens

$$t_{\rm BB} = t_0 + \frac{2}{H_0\tilde{\zeta}_0} \ln\left(1 - \frac{\tilde{\zeta}_0}{3 - \tilde{\zeta}_1}\right) \tag{27}$$

We define the Age of the Universe as the elapsed time between the time t_{BB} until the present time t_0 . So, using the expression (27), the age of the Universe is given by

$$Age \equiv |t_0 - t_{BB}| = \left| \frac{2}{H_0 \tilde{\zeta}_0} \ln \left(1 - \frac{\tilde{\zeta}_0}{3 - \tilde{\zeta}_1} \right) \right|$$
(28)

The best estimated values for the bulk viscous dimensionless coefficients (ζ_0, ζ_1) computed using the type Ia SNe data correspond to this subcase (see table 2 and section

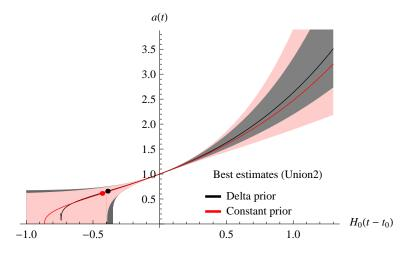


Figure 3. Plot of the scale factor a(t) with respect to $H_0(t-t_0)$ [see expression (20)] when it is evaluated at the best estimated values of $\tilde{\zeta}_0$ and $\tilde{\zeta}_1$ (see table 2). The black line corresponds to the values ($\zeta_0 = 8.58 \pm 1.2$, $\zeta_1 = -5.96 \pm 1.1$) coming from the use of a Dirac Delta prior distribution to marginalize over the Hubble constant H_0 . The red line corresponds to the values ($\tilde{\zeta}_0 = 4.38 \pm 1.5$, $\tilde{\zeta}_1 = -2.16 \pm 1.4$) coming from the use of a *Constant prior* distribution to marginalize over H_0 (see table 2). The plot shows how the model, evaluated at the best estimates, predicts a Big-Bang as origin of the Universe, followed by a *decelerated* expanding epoch at early times, with a *transition* to an accelerated epoch at late times that will continue forever. The points indicate the cosmic time when the transition between the decelerated epoch to an accelerated one happens [see expression (24) and table 1]. The grey and pink bands correspond to evaluate the expression (20) at the errors in the estimations for bulk viscous coefficients, i.e., for the Dirac delta case (pink band) the expression (20) was evaluated at $(\zeta_0 = 8.58 + 1.2, \zeta_1 = -5.96 + 1.1)$ to plot the upper limit of the band and $(\zeta_0 = 8.58 - 1.2, \zeta_1 = -5.96 - 1.1)$ for the lower one. In the same way, for the constant prior (grey band) ($\tilde{\zeta}_0 = 4.38 \pm 1.5, \tilde{\zeta}_1 = -2.16 \pm 1.4$) for the upper and lower limits respectively.

7 for details). The figures 3 and 4 show how the model, evaluated at the best estimates, predicts a Big-Bang as origin of the Universe, followed by a *decelerated* expanding epoch at early times, with a *transition* to an accelerated epoch at late times that will continue forever.

Table 1 shows the values for the age of the Universe, evaluated at the best estimates, as well as the value of the redshift of transition between deceleration-acceleration epochs. From table 1 we can see that for the case of both $(\tilde{\zeta}_0, \tilde{\zeta}_1)$ as free parameters (i.e., when $\tilde{\zeta}_1 \neq 0$), and for both marginalizations over the Hubble constant H_0 , the estimated values for the age of the Universe (11.72 and 10.03 Gyr) are smaller than the mean value of 12.9 Gigayears coming from the oldest globular cluster observations but still inside of the confidence interval of these: 12.9 ± 2.9 Gigayears (see section 7 and table 1 for details).

For the subcase (b) the model predicts an eternally expanding Universe and this expansion is always accelerated along the whole history of the Universe (see figure 5).

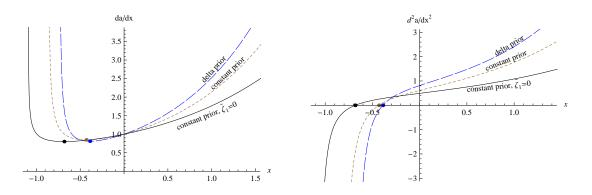


Figure 4. Plot of the first and second derivative of the scale factor a(t) with respect to $x \equiv H_0(t - t_0)$ [see expressions (21) and (22)] when they are evaluated at the best estimated values of $\tilde{\zeta}_0$ and $\tilde{\zeta}_1$ (see table 2). The points indicate the time when the transition between the *decelerated expanding* epoch to an *accelerated* one happens [see expression (24) and table 1]. For the left figure, the *minimum* value of each plot corresponds to the cosmic time when the transition happens, that for the right figure corresponds when a plot intercepts the *x*-axis. The legends "*delta prior*", "*constant prior*" and "*constant prior*, $\tilde{\zeta}_1 = 0$ " label the different marginalizations used to compute the best estimated values (see table 2).

In this subcase *there is not* a Big-Bang as the origin of the Universe, instead of that, the Universe has a *minimum* value of the scale factor given by

$$a_{\min} \equiv \lim_{t \to -\infty} a(t) = \left(\frac{\tilde{\zeta}_0 + \tilde{\zeta}_1 - 3}{\tilde{\zeta}_0}\right)^{2/(3-\tilde{\zeta}_1)}$$
(29)

where the subscript "min" stands for "minimum". From this minimum value a_{\min} the scale factor increases along the time until $a \to \infty$ when $t \to \infty$. For this subcase the age of the Universe is not defined [see equation (28)].

Now, for the second case $(0 < \tilde{\zeta}_0 < 3, \tilde{\zeta}_1 = 0)$, it has also the same behavior than the case $\tilde{\zeta}_0 > 0, \tilde{\zeta}_1 < 0$ (with $\tilde{\zeta}_0 + \tilde{\zeta}_1 < 3$), it is, the model predicts a Big-Bang as origin of the Universe, followed by an early time decelerated expanding epoch, with a transition to an *accelerating* epoch that is going to continue forever (see figures 4 and 7). When we set $\tilde{\zeta}_1 = 0$, the best computed value for the other viscous coefficient is $\tilde{\zeta}_0 = 1.9836 \pm 0.066$ (see table 2). The transition between deceleration-acceleration happens when the scale factor has a value of $a_t = 0.4$ [see table 1 and expression (26)]. In this case best estimated value for $\tilde{\zeta}_0$ predicts an age for the Universe of 14.82 Gyr, that is in perfect agreement with the constraints of globular clusters. An important feature of this case is that it does not violate the second law of the thermodynamics (see section 6). This particular case has been also studied in [42].

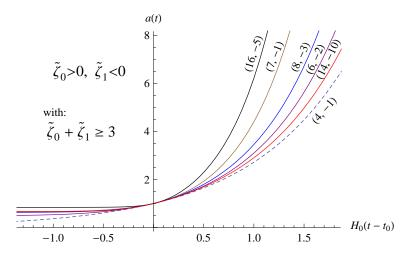


Figure 5. Plot of the scale factor with respect to $H_0(t - t_0)$ for different values of $(\tilde{\zeta}_0, \tilde{\zeta}_1)$ when $\tilde{\zeta}_0 > 0$ and $\tilde{\zeta}_1 < 0$ but with the condition of $\tilde{\zeta}_0 + \tilde{\zeta}_1 \geq 3$ [see equation (20)]. The model predicts an eternally expanding Universe and this expansion is always accelerated. There is not a Big-Bang as the origin of the Universe, instead of that, the Universe has a minimum value of the scale factor given by $a_{\min} = [(\tilde{\zeta}_0 + \tilde{\zeta}_1 - 3)/\tilde{\zeta}_0]^{2/(3-\tilde{\zeta}_1)}$ when $t \to -\infty$. From this minimum value a_{\min} the scale factor increases along the time until $a \to \infty$ when $t \to \infty$. See section 3 for details.

$\zeta = \zeta =$						
Prior over H_0	Age Universe	a_t	z_t			
Constant	$11.72 \mathrm{~Gyr}$	0.61	0.63			
Dirac delta	$10.03 { m ~Gyr}$	0.65	0.52			
Constant $(\tilde{\zeta}_1 = 0)$	$14.82 \mathrm{~Gyr}$	0.40	1.47			

Viscous model $\zeta = \zeta_0 + \zeta_1 H$

Table 1. Summary of the computed central values of the age of the Universe, the scale factor of transition between deceleration-acceleration epochs " a_t " and its corresponding value in redshift " z_t ", coming from the best estimates of $\tilde{\zeta}_0$ and $\tilde{\zeta}_1$ [see table 2]. The first column shows the prior distribution assumed for H_0 to marginalize. The second column shows the estimated central values for the age of the Universe [see expression (28)] given in units of Gigayears (Gyr). These magnitudes were obtained assuming a value of $H_0 = 72$ (km/s)Mpc⁻¹ in the expression (28) as suggested by the observations of the Hubble Space Telescope (HST) [70], assuming a value of a year of 31556925.2 seconds (a tropical year) and a megaparsec = 3.0856776×10^{19} km. The third column shows the estimated value for scale factor a_t when the transition between the decelerated expanding epoch to the accelerated expanding one happens [see expression (26)]. The fourth column shows also the value of this transition expressed in terms of the redshift and labeled as z_t (the relation is given by 1 + z = 1/a).

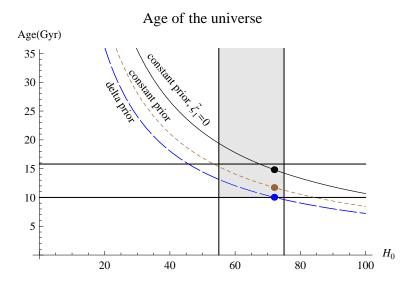


Figure 6. Plot of the age of the Universe in terms of the Hubble constant H_0 when it is evaluated at the best estimated values for $(\tilde{\zeta}_0, \tilde{\zeta}_1)$ [see expression (28) and tables 1 and 2]. H_0 is given in units of $(\text{km/s})\text{Mpc}^{-1}$ and the age in units of Gigayears (Gyr). It was assumed a value of a year of 31556925.2 seconds (a *tropical* year) and a megaparsec = 3.0856776×10^{19} km. The points indicate the computed value for the age of the Universe when it is assumed a value of $H_0 = 72 \text{ (km/s)}\text{Mpc}^{-1}$, as suggested by the observations of the Hubble Space Telescope (HST) [70]. The vertical lines correspond to the interval $H_0 = [55, 75] \text{ (km/s)}\text{Mpc}^{-1}$, it is the permitted region according to values of H_0 consistent with the distance moduli used to derive ages for Galactic globular clusters from the *Hipparcos* parallaxes (see ref. [66]). The horizontal lines correspond to the constraint for the age of the Universe from the oldest globular clusters (Age= 12.9 ± 2.9 Gyr [66]). So, the shaded area is the consistent region for the age of the Universe. Table 1 summarizes the estimated values for the age of the Universe.

4. The curvature

To study the possible singularities of the model we analyze the behavior of the curvature scalar R, as well as the contractions of the Riemann tensor $R^{\alpha\beta\gamma\delta}R_{\alpha\beta\gamma\delta}$ and the Ricci tensor $R^{\alpha\beta}R_{\alpha\beta}$. We find that there is not any particular singularity other than that of the Big-Bang, that could indicate possible issues for the model coming from the curvature. About Weyl tensor, it turns out that $C^{\alpha\beta\gamma\delta}C_{\alpha\beta\gamma\delta} = 0$ in general for the FRW metric. The details of the analysis is shown below.

4.1. The curvature scalar R

The curvature scalar $R \equiv R^{\alpha}_{\alpha}$ for a spatially flat Universe is given as

$$R = 6\left[\frac{\ddot{a}}{a} + H^2\right] \tag{30}$$

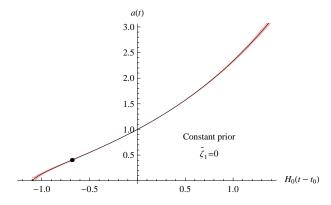


Figure 7. Plot of the scale factor a(t) with respect to $H_0(t-t_0)$ [see expression (20)] evaluated at the best estimated value $\tilde{\zeta}_0 = 1.98 \pm 0.06$ (see table 2). It corresponds to the case when $\tilde{\zeta}_1$ is set to zero and it is computed the best estimate for $\tilde{\zeta}_0$ alone, using a constant prior to marginalize over H_0 . The legend "Constant prior, $\tilde{\zeta}_1 = 0$ " indicates this. The plot shows how the scale factor, evaluated at the best estimated value for $\tilde{\zeta}_0$ (with $\tilde{\zeta}_1 = 0$), predicts a *decelerated* expanding epoch just after de Big-Bang followed by an *accelerating* epoch that is going to continue forever. The transition between deceleration-acceleration happens when the scale factor has a value of $a_t = 0.4$ [see table 1 and expression (26)], it is indicated with the black point in the plot. The thin pink band corresponds to evaluate the expression (20) at the statistical error of the estimation of $\tilde{\zeta}_0$.

The term \ddot{a}/a corresponds to the second Friedmann equation, i.e.,

$$\frac{\ddot{a}}{a} = -\frac{4\pi G}{3} (\rho_{\rm m} + 3P_{\rm m}^*) \tag{31}$$

We substitute the expressions for: $P_{\rm m}^* = -3\zeta H$ [see eq. (2)], $\zeta = \zeta_0 + \zeta_1 H$ and $\rho_{\rm m} = (3/8\pi G)H^2$ from the first Friedmann equation at the expression (31) to obtain

$$\frac{\ddot{a}}{a} = H^2 \left[(12\pi G) \left(\frac{\zeta_0}{H} + \zeta_1 \right) - \frac{1}{2} \right]$$
(32)

Using the expressions of the dimensionless bulk viscous coefficients $\tilde{\zeta}_0$ and $\tilde{\zeta}_1$ [see expressions (10)] yield

$$\frac{\ddot{a}}{a} = \frac{H^2}{2} \left[\frac{H_0}{H} \tilde{\zeta}_0 + \tilde{\zeta}_1 - 1 \right]$$
(33)

We substitute the equation (33) at (30) to obtain

$$R = 3H \left[H_0 \tilde{\zeta}_0 + H(\tilde{\zeta}_1 + 1) \right] \tag{34}$$

Now, using the equation (16) for the Hubble parameter we arrive to

$$R(a) = \frac{3H_0^2}{(3-\tilde{\zeta}_1)^2} \left\{ 4\tilde{\zeta}_0^2 + (\tilde{\zeta}_0 + \tilde{\zeta}_1 - 3)a^{(\tilde{\zeta}_1 - 3)/2} \left[(\tilde{\zeta}_1 + 1)(\tilde{\zeta}_0 + \tilde{\zeta}_1 - 3)a^{(\tilde{\zeta}_1 - 3)/2} - \tilde{\zeta}_0(\tilde{\zeta}_1 + 5) \right] \right\} (35)$$

for $\tilde{\zeta}_1 \neq 3$.

For the case $\tilde{\zeta}_0 > 0$, $\tilde{\zeta}_1 < 0$, when $a \to \infty$ then $R \to 12[H_0\tilde{\zeta}_0/(3-\tilde{\zeta}_1)]^2$. When in addition $\tilde{\zeta}_0 + \tilde{\zeta}_1 < 3$, then the curvature scalar diverges when the scale factor a is equal to zero. This supports the existence of a Big-Bang in the past of the Universe (see figure 8 and section 3).

However, when $\tilde{\zeta}_0 + \tilde{\zeta}_1 > 3$ (with $\tilde{\zeta}_0 > 0$, $\tilde{\zeta}_1 < 0$) there is not Big-Bang in the past of the Universe because the scale factor never becomes zero in the past, the *minimum* value that the scale factor can reach is $a_{\min} = [1 + (\tilde{\zeta}_1 - 3)/\tilde{\zeta}_0]^{2/(3-\tilde{\zeta}_1)}$ when $t \to -\infty$. So, the curvature scalar does not diverge but it is zero when the scale factor is equal to a_{\min} . Then, there is not the conditions for a Big-Bang when $\tilde{\zeta}_0 + \tilde{\zeta}_1 > 3$ (see figure 8).

When $\tilde{\zeta}_0 + \tilde{\zeta}_1 = 3$ the curvature scalar has the *constant value* of $12H_0^2$ along the whole evolution of the Universe. When $\tilde{\zeta}_1 > -1$ the curvature scalar is *positive* as $a \to 0$ and *negative* when $\tilde{\zeta}_1 < -1$. When $\tilde{\zeta}_1 = -1$ then the curvature scalar is *positive* as $a \to 0$ if $\tilde{\zeta}_0 < 4$ and *negative* if $\tilde{\zeta}_0 > 4$. The present central value of the curvature scalar is $R/H_0^2 = 9.66$ and $R/H_0^2 = 10.87$ when constant and Dirac delta priors for H_0 are used, respectively.

For the other important case $(0 < \tilde{\zeta}_0 < 3, \tilde{\zeta}_1 = 0)$, we find that the curvature scalar diverges when $a \to 0$ (the Big-Bang singularity). From the infinite value of R(a = 0) it decreases as the Universe expands until to reach its minimum value of $R = \frac{4}{3}H_0^2\tilde{\zeta}_0$ when $a \to \infty$ (see figure 8).

4.2. The scalar $R^{\alpha\beta\gamma\delta}R_{\alpha\beta\gamma\delta}$

We analyze the behavior of the contraction of the Riemann tensor with itself, i.e., $K \equiv R^{\alpha\beta\gamma\delta}R_{\alpha\beta\gamma\delta}$. In general, for a FRW metric in a curved space-time K is found to be

$$K \equiv R^{\alpha\beta\gamma\delta}R_{\alpha\beta\gamma\delta} = 12\left[\left(\frac{\dot{a}}{a}\right)^4 + 2k\left(\frac{\dot{a}}{a^2}\right)^2 + \frac{k^2}{a^4} + \left(\frac{\ddot{a}}{a}\right)^2\right]$$
(36)

where k characterizes the constant *spatial* curvature of the FRW metric; for our model k = 0. So, using the fact of that $H \equiv (\dot{a}/a)$ and that \ddot{a}/a corresponds to the second Friedmann equation given by expression (33) we rewrite the equation (36) as

$$K = 12H^4 \left[1 + \frac{1}{4} \left(\frac{H_0 \tilde{\zeta}_0}{H} + \tilde{\zeta}_1 - 1 \right)^2 \right]$$
(37)

where H is given by the expression (16), that we substitute to obtain

$$K(a) = \frac{12H_0^4}{(\tilde{\zeta}_1 - 3)^4 a^6} \left\{ \tilde{\zeta}_0 a^{3/2} + (3 - \tilde{\zeta}_0 - \tilde{\zeta}_1) a^{\tilde{\zeta}_1/2} \right\}^4 \times$$

$$\times \left\{ 1 + \frac{1}{4} \left[1 - \tilde{\zeta}_1 + \frac{\tilde{\zeta}_0 (\tilde{\zeta}_1 - 3) a^{3/2}}{\tilde{\zeta}_0 a^{3/2} + (3 - \tilde{\zeta}_0 - \tilde{\zeta}_1) a^{\tilde{\zeta}_1/2}} \right]^2 \right\}$$
(38)

For the case $(\tilde{\zeta}_0 > 0, \tilde{\zeta}_1 < 0)$, we find that K diverges to infinity when $a \to 0$ and when $a \to \infty$ then $K \to 24[H_0\tilde{\zeta}_0/(\tilde{\zeta}_1 - 3)]^4$. For the best estimates, the present central

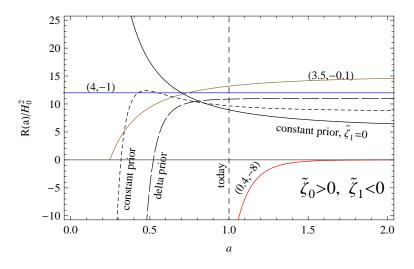


Figure 8. Plot of the curvature scalar R with respect to the scale factor for different values of $(\tilde{\zeta}_0, \tilde{\zeta}_1)$ for the cases $(\tilde{\zeta}_0 > 0, \tilde{\zeta}_1 < 0)$ and $(0 < \tilde{\zeta}_0 < 3, \tilde{\zeta}_1 = 0)$ [see equation (35)]. The short and long dashed lines correspond to evaluate R at the best estimates for (ζ_0, ζ_1) when the constant and Dirac delta priors are used to marginalize over H_0 , respectively. The solid black line corresponds to evaluate R at the best estimate of ζ_0 alone, when we set $\zeta_1 = 0$ and marginalize H_0 using a constant prior. In general, the curvature scalar diverges when the scale factor is equal to zero for the subcase $\tilde{\zeta}_0 + \tilde{\zeta}_1 < 3 \text{ (with } \tilde{\zeta}_0 > 0, \tilde{\zeta}_1 < 0 \text{)}.$ For the subcase $\tilde{\zeta}_0 + \tilde{\zeta}_1 > 3 \text{ (with } \tilde{\zeta}_0 > 0, \tilde{\zeta}_1 < 0 \text{) the}$ minimum value that the scale factor reaches is $a_{\min} = [1 + (\tilde{\zeta}_1 - 3)/\tilde{\zeta}_0]^{2/(3-\tilde{\zeta}_1)}$ when $t \to -\infty$. So, for this subcase the curvature scalar does not diverge but it is zero when the scale factor is equal to a_{\min} . Then, there is not the conditions for a Big-Bang. When $\zeta_0 + \zeta_1 = 3$ the curvature scalar has the *constant value* of $12H_0^2$ along the whole evolution of the Universe. When $\tilde{\zeta}_1 > -1$ the curvature scalar is *positive* as $a \to 0$ and negative when $\tilde{\zeta}_1 < -1$. When $\tilde{\zeta}_1 = -1$ then the curvature scalar is positive as $a \to 0$ if $\zeta_0 < 4$ and negative if $\zeta_0 > 4$. When $a \to \infty$ then $R \to 12[H_0\zeta_0/(3-\zeta_1)]^2$. Finally, for the case $(0 < \tilde{\zeta}_0 < 3, \tilde{\zeta}_1 = 0)$, the curvature scalar diverges when a = 0(the Big-Bang singularity), and when $a \to \infty$ then $R = \frac{4}{3}H_0^2\zeta_0$.

value for the Riemann contraction is $K/H_0^4 = 16.48$ and $K/H_0^4 = 19.91$ when constant and Dirac delta priors are used, respectively. Figure 9 shows the behavior of K with respect to the scale factor, evaluated at the best estimates.

For the other case of interest $(0 < \tilde{\zeta}_0 < 3, \tilde{\zeta}_1 = 0)$, we find that the scalar K is infinite when $a \to 0$ (the Big-Bang singularity), it decreases from K(a = 0) as the Universe expands until to reach its minimum value of $K = (8/27)(H_0\tilde{\zeta}_0)^4$ when $a \to \infty$ (see figure 9).

4.3. The scalar $R^{\alpha\beta}R_{\alpha\beta}$

The scalar derived of contracting the Ricci tensor with itself, $A \equiv R^{\alpha\beta}R_{\alpha\beta}$, for a curved FRW metric has the form

$$A \equiv R^{\alpha\beta}R_{\alpha\beta} = 12\left[\left(\frac{\ddot{a}}{a}\right)^2 + \frac{\ddot{a}}{a^3}(\dot{a}^2 + k) + \left(\frac{\dot{a}}{a}\right)^4 + 2k\left(\frac{\dot{a}}{a^2}\right)^2 + \left(\frac{k}{a^2}\right)^2\right]$$
(39)

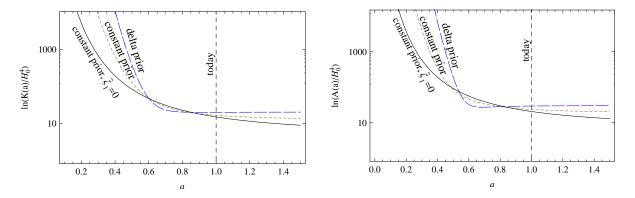


Figure 9. Plot in logarithmic scale of the scalars of curvature K (left) and A (right), coming from the contraction of the Riemann tensor $K \equiv R^{\alpha\beta\gamma\delta}R_{\alpha\beta\gamma\delta}$, and the Ricci tensor $A \equiv R^{\alpha\beta}R_{\alpha\beta}$, with respect to the scale factor [see expressions (38) and (41) respectively]. Both scalars are evaluated at the best estimates for $(\tilde{\zeta}_0, \tilde{\zeta}_1)$ together, and $\tilde{\zeta}_0$ alone (when we set $\tilde{\zeta}_1 = 0$). See table 2. Note that in both figures and for the six plots, K and A diverge when $a \to 0$ (the Big-Bang singularity) and when $a \to \infty$ then K and A go to a constant minimum value.

For our model k = 0. We substitute \dot{a}/a by H and \ddot{a}/a by the expression (33) to obtain

$$A = 3H^2 \left[H_0^2 \tilde{\zeta}_0^2 + 2H_0 \tilde{\zeta}_0 \tilde{\zeta}_1 H + (3 + \tilde{\zeta}_1^2) H^2 \right]$$
(40)

We put the expression for the Hubble constant (16) in (40) yielding

$$A(a) = \frac{3H_0^4}{(\tilde{\zeta}_1 - 3)^4 a^6} \left\{ \tilde{\zeta}_0 a^{3/2} + (3 - \tilde{\zeta}_0 - \tilde{\zeta}_1) a^{\tilde{\zeta}_1/2} \right\}^2 \times$$

$$\times \left\{ 12\tilde{\zeta}_0^2 a^3 + 6\tilde{\zeta}_0 (1 + \tilde{\zeta}_1)(3 - \tilde{\zeta}_0 - \tilde{\zeta}_1) a^{(3 - \tilde{\zeta}_1)/2} - (3 + \tilde{\zeta}_1^2)(3 - \tilde{\zeta}_0 - \tilde{\zeta}_1)^2 a^{\tilde{\zeta}_1} \right\}$$

$$(41)$$

For the case $(\tilde{\zeta}_0 > 0, \tilde{\zeta}_1 < 0)$, when $a \to 0$ then $A \to \infty$. And when $a \to \infty$ then $A \to 36[H_0\tilde{\zeta}_0/(\tilde{\zeta}_1 - 3)]^4$. For the best estimates, the present central value of the Ricci contraction is $A/H_0^4 = 23.81$ and $A/H_0^4 = 29.66$ when constant and Dirac delta priors are used, respectively. Figure 9 shows the behavior of A with respect to the scale factor.

For the other case $(0 < \tilde{\zeta}_0 < 3, \tilde{\zeta}_1 = 0)$, the scalar A is infinite when $a \to 0$ (the Big-Bang singularity), it decreases from A(a = 0) as the Universe expands until to reach its minimum value of $A = (4/9)(H_0\tilde{\zeta}_0)^4$ when $a \to \infty$ (see figure 9).

5. Matter density $\rho_{\rm m}$

We analyze also the equation of the matter density to have a better understanding of the behavior of the Universe according to the model. From the first Friedmann equation (7) we have

$$\rho_{\rm m}(a) = \left(\frac{3}{8\pi G}\right) H^2(a) \tag{42}$$

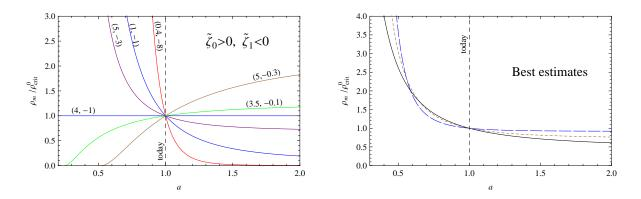


Figure 10. Plot of the matter density $\rho_{\rm m}$ with respect to the scale factor for different values of $(\tilde{\zeta}_0, \tilde{\zeta}_1)$ where $\tilde{\zeta}_0 > 0$ and $\tilde{\zeta}_1 < 0$ (left panel) and also in the best estimates for $(\tilde{\zeta}_0, \tilde{\zeta}_1)$ (right panel) [see equation (43) and table 2]. For the subcase $\tilde{\zeta}_0 + \tilde{\zeta}_1 < 3$ (with $\tilde{\zeta}_0 > 0, \tilde{\zeta}_1 < 0$) the matter density diverges when the scale factor is equal to zero. This supports the assumption of a Big-Bang as the beginning of the Universe (see section 3). However, for the subcase $\tilde{\zeta}_0 + \tilde{\zeta}_1 > 3$ the minimum value that the scale factor reaches is $a_{\min} = [(\tilde{\zeta}_0 + \tilde{\zeta}_1 - 3)/\tilde{\zeta}_0]^{2/(3-\tilde{\zeta}_1)}$ when $t \to -\infty$. The matter density is zero when the scale factor is equal to a_{\min} . Then, there is not the conditions for a Big-Bang in this subcase. In both subcases, when $a \to \infty$ then $\rho_{\rm m} = \rho_{\rm crit}^0[\tilde{\zeta}_0/(3-\tilde{\zeta}_1)]^2$. For the subcase $\tilde{\zeta}_0 + \tilde{\zeta}_1 = 3$, the matter density has the *constant* value of $\rho_{\rm crit}^0$. For the right panel, the short and long dashed lines correspond to evaluate the matter density at the best estimates when it is used the constant and Dirac delta priors to marginalize over H_0 , respectively. The solid black line corresponds to the best estimate for $\tilde{\zeta}_0$, setting $\tilde{\zeta}_1 = 0$ and using a constant prior to marginalize over H_0 .

Using expression for the Hubble parameter (16) at the expression above we arrive to

$$\rho_{\rm m}(a) = \rho_{\rm crit}^0 \left[\left(1 - \frac{\tilde{\zeta}_0}{3 - \tilde{\zeta}_1} \right) a^{(\tilde{\zeta}_1 - 3)/2} + \frac{\tilde{\zeta}_0}{3 - \tilde{\zeta}_1} \right]^2; \quad \text{for } \tilde{\zeta}_1 \neq 3$$
(43)

When $\tilde{\zeta}_0 > 0$, $\tilde{\zeta}_1 < 0$: For the subcase $\tilde{\zeta}_0 + \tilde{\zeta}_1 < 3$ (with $\tilde{\zeta}_0 > 0$, $\tilde{\zeta}_1 < 0$) the matter density diverges when the scale factor is equal to zero. This supports the assumption of a Big-Bang as the beginning of the Universe (see section 3 and figure 10).

However, for the subcase $\tilde{\zeta}_0 + \tilde{\zeta}_1 > 3$ the minimum value that the scale factor reaches is $a_{\min} = [(\tilde{\zeta}_0 + \tilde{\zeta}_1 - 3)/\tilde{\zeta}_0]^{2/(3-\tilde{\zeta}_1)}$ when $t \to -\infty$. The matter density is zero when the scale factor is equal to a_{\min} . Then, there is not the conditions for a Big-Bang in this subcase. In both subcases, when $a \to \infty$ then $\rho_{\rm m} = \rho_{\rm crit}^0 [\tilde{\zeta}_0/(3-\tilde{\zeta}_1)]^2$.

For the subcase $\tilde{\zeta}_0 + \tilde{\zeta}_1 = 3$, the matter density has the *constant* value of ρ_{crit}^0 . Figure 10 shows the behavior of the matter density with respect to the scale factor.

For the other case of interest, $(0 < \tilde{\zeta}_0 < 3, \tilde{\zeta}_1 = 0)$, the matter density is infinite when $a \to 0$ (the Big-Bang singularity), from this infinite value $\rho_{\rm m}$ decreases as the Universe expands until to reach its minimum value of $\rho_{\rm m} = (H_0^2/24\pi G)\tilde{\zeta}_0^2$ when $a \to \infty$ (see figure 10).

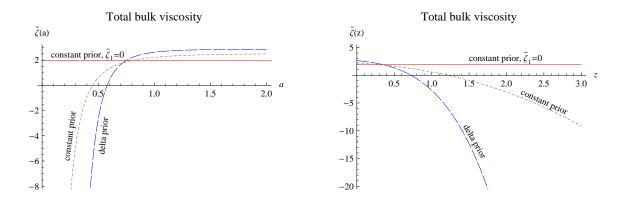


Figure 11. Plot of the total dimensionless bulk viscosity $\tilde{\zeta} = \tilde{\zeta}_0 + \tilde{\zeta}_1 H$ with respect to the scale factor (left panel) and the redshift (right panel) [see equation (48)] when it is evaluated at the best estimated values for $(\tilde{\zeta}_0, \tilde{\zeta}_1)$ (see table 2). At the early Universe (small values of a, or greater values of z) the *total* bulk viscosity $\tilde{\zeta}$ is negative for the case of "delta prior" and "constant prior". Negative values for the total bulk viscosity $\tilde{\zeta}$ implies a violation of the local second law of thermodynamics at early times [see equation (47)]. So, the model, $\tilde{\zeta} = \tilde{\zeta}_0 + \tilde{\zeta}_1 H$, works well only for recent times of the Universe. The plot "constant prior, $\tilde{\zeta}_1 = 0$ " corresponds to the model $\tilde{\zeta} = \tilde{\zeta}_0$ evaluated at the best estimated value for $\tilde{\zeta}_0$ (we have set $\tilde{\zeta}_1 = 0$). This case does not violate the local second law of thermodynamics, the supernova data indicates a positive value for $\tilde{\zeta}_0$ and it is constant along the whole history of the Universe. The transition to a positive values in recent times of the model $\tilde{\zeta} = \tilde{\zeta}_0 + \tilde{\zeta}_1 H$ happens when the value of the scale factor $a_{\rm np}$ is given by equation (49). And when $a \to \infty$, the total bulk viscosity for this case is $\tilde{\zeta} = 3\tilde{\zeta}_0/(3-\tilde{\zeta}_1)$.

6. Thermodynamics and the local entropy.

The law of generation of *local* entropy in a fluid on a FRW space-time can be written as [53]

$$T \nabla_{\nu} s^{\nu} = \zeta (\nabla_{\nu} u^{\nu})^2 = 9H^2 \zeta \tag{44}$$

where T is the temperature and $\nabla_{\nu} s^{\nu}$ is the rate of entropy production in a unit volume. With this, the second law of the thermodynamics can be written as

$$T\nabla_{\nu}s^{\nu} \ge 0 \tag{45}$$

so, from the expression (44), it implies that

$$\zeta \ge 0 \tag{46}$$

Thus, for the present model the inequality (46) can be written as

$$\zeta = \zeta_0 + \zeta_1 H \ge 0 \tag{47}$$

Using the expression for the Hubble parameter (16) we find that the expression for the *total* bulk viscosity $\zeta(a)$ is given as

$$\tilde{\zeta}(a) = \tilde{\zeta}_0 + \tilde{\zeta}_1 \left[\left(1 - \frac{\tilde{\zeta}_0}{3 - \tilde{\zeta}_1} \right) a^{(\tilde{\zeta}_1 - 3)/2} + \frac{\tilde{\zeta}_0}{3 - \tilde{\zeta}_1} \right]$$
(48)

where we have defined the *total dimensionless* bulk viscous coefficient $\tilde{\zeta} \equiv (24\pi G/H_0)\zeta$. Figure 11 shows the behavior of $\tilde{\zeta}$ with respect to the scale factor when $(\tilde{\zeta}_0, \tilde{\zeta}_1)$ are evaluated at the best estimated value (see section 7 and table 2). We find that for the best estimates of $(\tilde{\zeta}_0, \tilde{\zeta}_1)$, the *total* bulk viscosity is *negative* in early times of the Universe and *positive* at late times. For the best estimate of $\tilde{\zeta}_0$ alone (when we set $\tilde{\zeta}_1 = 0$), the total bulk viscosity is *positive* and constant along the cosmic time, because in this case $\tilde{\zeta} = \tilde{\zeta}_0$.

According to equation (47), negative values for the total bulk viscosity $\tilde{\zeta}$ implies a violation of the local second law of thermodynamics. So, the model $\tilde{\zeta} = \tilde{\zeta}_0 + \tilde{\zeta}_1 H$, evaluated at the best estimates, violates the entropy law at early times, but the model $\tilde{\zeta} = \tilde{\zeta}_0$, evaluated at the best estimate for $\tilde{\zeta}_0$ (with $\tilde{\zeta}_1 = 0$), does not.

The transition between negative to positive values of the total bulk viscosity for the case $\tilde{\zeta} = \tilde{\zeta}_0 + \tilde{\zeta}_1 H$ happens when the scale factor has the value

$$a_{\rm np} = \left[\frac{3\tilde{\zeta}_0}{\tilde{\zeta}_1(\tilde{\zeta}_0 + \tilde{\zeta}_1 - 3)}\right]^{2/(\tilde{\zeta}_1 - 3)} \tag{49}$$

The subscript "np" stands for "negative to positive" values. For the best estimates for $(\tilde{\zeta}_0, \tilde{\zeta}_1)$ using the SNe Ia probe we find that the value of the scale factor $a_{\rm np}$ when transition happens are $a_{\rm np} = 0.45$ and $a_{\rm np} = 0.57$ when the *constant* and *Dirac delta* priors are assumed to marginalize over H_0 , respectively. When $a \to \infty$ then the total bulk viscosity is $\tilde{\zeta} = 3\tilde{\zeta}_0/(3-\tilde{\zeta}_1)$.

7. Type Ia Supernovae test.

We test and constrain the viability of the model using the type Ia Supernovae (SNe Ia) observations. So, we calculate the *best estimated values* for the parameters $\tilde{\zeta}_0$ and $\tilde{\zeta}_1$ and the *goodness-of-fit* of the model to the data by a χ^2 -minimization and then compute the confidence intervals for $(\tilde{\zeta}_0, \tilde{\zeta}_1)$ to constrain their possible values with levels of statistical confidence. We use the "Union2" SNe Ia data set (2010) from "The Supernova Cosmology Project" (SCP) composed by 557 type Ia supernovae [65].

We use the definition of luminosity distance d_L (see [3, 5], [67]–[69]) in a flat cosmology,

$$d_L(z, \tilde{\zeta}_0, \tilde{\zeta}_1, H_0) = c(1+z) \int_0^z \frac{dz'}{H(z', \tilde{\zeta}_0, \tilde{\zeta}_1, H_0)}$$
(50)

where $H(z, \zeta_0, \zeta_1, H_0)$ is the Hubble parameter, i.e., the expression (15) and 'c' is the speed of light given in units of km/sec. The *theoretical distance moduli* for the k-th supernova with redshift z_k is defined as

$$\mu^{t}(z_{k}, \tilde{\zeta}_{0}, \tilde{\zeta}_{1}, H_{0}) \equiv m - M = 5 \log_{10} \left[\frac{d_{L}(z_{k}, \tilde{\zeta}_{0}, \tilde{\zeta}_{1}, H_{0})}{Mpc} \right] + 25$$
(51)

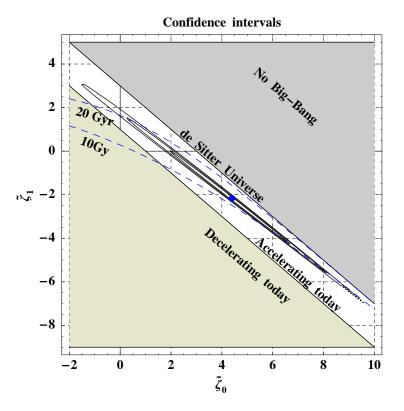


Figure 12. Confidence intervals for the dimensionless coefficient $(\tilde{\zeta}_0, \tilde{\zeta}_1)$ of a bulk viscous matter-dominated Universe model with bulk viscosity of the form $\zeta = \zeta_0 + \zeta_1 H$. We used the SCP (2010) "Union2" SNe data set composed of 557 type Ia SNe [65], to compute the best estimates $\zeta_0 = 4.389 \pm 1.56$ and $\zeta_1 = -2.166 \pm 1.42$; they are indicated with the blue point in the figure. The confidence intervals shown correspond to 68.3%, 95.4% and 99.73% of probability. The grey region (upper region) corresponds to the values for (ζ_0, ζ_1) to which the model $\zeta = \zeta_0 + \zeta_1 H$ predicts that there is not a Big-Bang in the past, it is, the scale factor never becomes zero in the past of the Universe (see figure 5), as well as the curvature scalar R did not diverge in the past (see figure 8). The boundary line between the grey and white regions corresponds to a de Sitter Universe, it is obtained when $\zeta_0 + \zeta_1 = 3$. The white region (central region) indicates the values to which the Universe is *accelerating* today, and the green region (lower) corresponds to deceleration today. Note that the confidence intervals of the best estimates for (ζ_0, ζ_1) lie precisely in the accelerating region today with 99.73% of probability, at least. The dashed blue lines show two values for the age of the Universe (10 and 20 Gyr). The computed central value for the age using the best estimates for $(\tilde{\zeta}_0, \tilde{\zeta}_1)$ is 11.72 Gyr (see table 1). The Hubble constant H_0 was marginalized assuming a constant prior distribution.

$\zeta = \zeta_0 + \zeta_1 + \zeta_1 + \zeta_2 + \zeta_2 + \zeta_1 + \zeta_2 + $						
Prior over H_0	$ ilde{\zeta}_0$	$ ilde{\zeta}_1$	$\chi^2_{ m min}$	$\chi^2_{\rm d.o.f.}$		
Constant	4.38929 ± 1.568	-2.16673 ± 1.421	542.38	0.977		
Dirac delta	8.58935 ± 1.217	-5.96505 ± 1.159	561.15	1.011		
Constant $(\tilde{\zeta}_1 = 0)$	1.9835 ± 0.066	0	544.587	0.979		

Viscous model $\zeta = \zeta_0 + \zeta_1 H$

Table 2. Summary of the best estimated values of the dimensionless coefficients $\tilde{\zeta}_0$ and $\tilde{\zeta}_1$ for a bulk viscous matter-dominated model with a bulk viscosity of the form $\zeta = \zeta_0 + \zeta_1 H$. The best estimates were computed minimizing a χ^2 function of a Bayesian statistical analysis using the SCP "Union2" 2010 compilation data set composed by 557 type Ia SNe [65]. The first column shows the prior distribution function assumed to marginalize over the nuisance parameter H_0 and then compute the best estimates for ζ_0 and ζ_1 once H_0 has been marginalized. There are several ways to marginalize over H_0 , in the present work we choose two: (1) "Constant prior" means that we do not assume any particular value for H_0 , therefore, its probability distribution function is *constant*. (2) "Dirac delta prior" means that we do assume a specific value for H_0 (in particular we used $H_0 = 72 \ (\text{km/s})\text{Mpc}^{-1}$, therefore, its probability distribution function has the form of a Dirac delta centered at $H_0 = 72 \ (\text{km/s})\text{Mpc}^{-1}$. In the third row, the label "Constant ($\tilde{\zeta}_1 = 0$)" means that we set $\tilde{\zeta}_1 = 0$ and use a constant prior for H_0 , to compute the best estimated value for $\hat{\zeta}_0$ alone. The second column corresponds to the best estimated values computed for (ζ_0, ζ_1) , or ζ_0 alone (third row). The third column shows $\chi^2_{\rm min}$, the minimum value obtained for the χ^2 function (52), and also the χ^2 function by degrees of freedom: $\chi^2_{\rm d.o.f.}$. It is defined as $\chi^2_{\rm d.o.f.} \equiv \chi^2_{\rm min}/(n-p)$ where n is the number of data (in our case n = 557) and p is the number of free parameters of the model (for the first two raws p = 2 and for the third one p = 1). The errors are at 68.3% confidence level. Figures 12 and 13 show the confidence intervals.

where m and M are the apparent and absolute magnitudes of the SNe Ia respectively, and the superscript 't' stands for "theoretical". We construct the statistical χ^2 function as

$$\chi^{2}(\tilde{\zeta}_{0},\tilde{\zeta}_{1},H_{0}) \equiv \sum_{k=1}^{n} \frac{\left[\mu^{t}(z_{k},\tilde{\zeta}_{0},\tilde{\zeta}_{1},H_{0})-\mu_{k}\right]^{2}}{\sigma_{k}^{2}}$$
(52)

where μ_k is the *observational* distance moduli for the k-th supernova, σ_k^2 is the variance of the measurement and n is the amount of supernova in the data set, in this case n = 557.

Once constructed the χ^2 function (52) we numerically minimize it to compute the "best estimates" for the free parameters $(\tilde{\zeta}_0, \tilde{\zeta}_1)$ of the model. The minimum value of the χ^2 function gives the best estimated values of $(\tilde{\zeta}_0, \tilde{\zeta}_1)$ and measures the goodness-of-fit of the model to data. The results are shown in table 2 and the confidence intervals for $\tilde{\zeta}_0$ vs $\tilde{\zeta}_1$ are shown in figures 12 and 13.

About the value of the Hubble constant H_0 we marginalize it using two methods:

Constant prior : We assume that H_0 does not have any preferred value a priori, i.e, it has a *constant* prior probability distribution function. So, we solve *analytically* certain integrals using this assumption to obtain a χ^2 -function like the expression

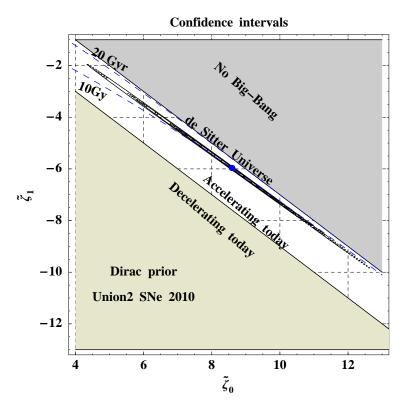


Figure 13. Confidence intervals for the dimensionless coefficient $(\tilde{\zeta}_0, \tilde{\zeta}_1)$ of a bulk viscous matter-dominated Universe model with bulk viscosity of the form $\zeta = \zeta_0 + \zeta_1 H$. It is like the figure 12 but now a *Dirac delta prior* was used to marginalize over H_0 . The best estimates are $\tilde{\zeta}_0 = 8.58 \pm 1.2$ and $\tilde{\zeta}_1 = -5.96 \pm 1.15$ (see table 2). Note how the confidence intervals of the best estimates lie precisely in the accelerating region today with 99.73% of probability. The computed central value for the age using the best estimates is 10.03 Gyr for this case (see table 1).

(52) but that it is not going to depend on the variable H_0 anymore. This method is carefully described in the appendix A of [42].

Dirac delta prior : We assume that H_0 has a *specific* value (suggested by some other independent observation), so, its probability distribution function has the form of a *Dirac delta*, centered at the specific value. In particular we choose $H_0 = 72 \, (\text{km/s})\text{Mpc}^{-1}$ as suggested by the observations of the Hubble Space Telescope (HST) [70]. In practice, it simply means to set $H_0 = 72$ at the expression (52) [i.e., at expression (15)] and with this H_0 is not a free parameter of the model anymore.

8. Conclusions.

We have explored a bulk viscous matter-dominated cosmological model composed by a pressureless fluid (dust) with bulk viscosity of the form $\zeta = \zeta_0 + \zeta_1 H$, representing both baryon and dark matter components.

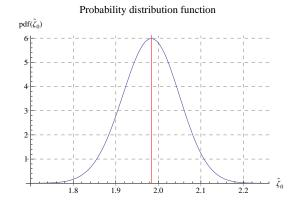


Figure 14. Plot of the normalized Probability Distribution Function (PDF) of ζ_0 for the case when we set $\tilde{\zeta}_1 = 0$. The computed best estimated value (the central value of the PDF) is $\tilde{\zeta}_0 = 1.9835 \pm 0.066$, the error is given at 68.3% confidence level (see table 2). A constant prior was used to marginalize over H_0 .

One of the advantage of this model is that it resolves automatically the "Coincidence problem" because it is not introduced any dark energy component, i.e., it is enough to think of the Universe as composed by baryon and dark matter components as dominant ingredients of the Cosmos.

The expansion of the Universe can be seen as a collection of states *out* of the thermal equilibrium during *very short* periods of time where it is produced local entropy.

From all the possible scenarios predicted by the model according to different values of the dimensionless bulk viscous coefficients $\tilde{\zeta}_0$ and $\tilde{\zeta}_1$, we find two where the Universe begins with a Big-Bang, followed by a decelerated expansion epoch at early times, and with a transition to an accelerated expansion at recent times that is going to continue forever. These two scenarios are characterized for the ranges ($\tilde{\zeta}_0 > 0, \tilde{\zeta}_1 < 0$) with $\tilde{\zeta}_0 + \tilde{\zeta}_1 < 3$, and ($0 < \tilde{\zeta}_0 < 3, \tilde{\zeta}_1 = 0$). This behavior of the Universe corresponds to what is actually observed and is close to the Λ CDM paradigm.

On the other hand, we compute also the best estimated values for (ζ_0, ζ_1) using the latest type Ia SNe data release. It turns out that from all the possible scenarios, the ones chosen by the best estimated values are *precisely* the two scenarios ($\tilde{\zeta}_0 > 0, \tilde{\zeta}_1 < 0$) with $\tilde{\zeta}_0 + \tilde{\zeta}_1 < 3$, and $(0 < \tilde{\zeta}_0 < 3, \tilde{\zeta}_1 = 0)$.

The predicted values of the age of the Universe by the model when both (ζ_0, ζ_1) are the free parameters, are a little smaller (11.72 and 10.03 Gyr) than the mean value of the observational constraint coming from the ages of the oldest galactic globular clusters but still inside of the confidence interval of this constraint (12.9 ± 2.9 Gyr). However, when we set $\tilde{\zeta}_1 = 0$, the age of the Universe evaluate at the best estimate of $\tilde{\zeta}_0$ is 14.82 Gyr.

We find that the computed minimum values of the χ^2 -function by degrees of freedom (i.e., $\chi^2_{d.o.f.}$) are very close to the value one (or even smaller to one), indicating that the "goodness-of-fit" of the model to the SNe Ia data is excellent.

One of the disadvantages of the model parameterized by $\tilde{\zeta} = \tilde{\zeta}_0 + \tilde{\zeta}_1 H$, is that the best estimated *total* bulk viscosity function $\zeta(z)$ is positive for redshifts $z \leq 1$ but negative for $z \gtrsim 1$. According to the local entropy production, negative values of ζ imply a violation to the local second law of the thermodynamics. So, this is one of the drawbacks of the model. We find that the cause of this violation is due the fact of having considered the existence of the term $\tilde{\zeta}_1 H$ in the total bulk viscosity, this term characterizes a bulk viscosity proportional to the expansion ratio of the Universe.

For the case where we set $\zeta_1 = 0$, we find that the total bulk viscosity is now *positive* and constant along the whole history of the Universe. This very simple model, in addition to the fact of that it does not violate the local entropy law, it has a good fit to the SNe Ia observations (measured through the $\chi^2_{\text{d.o.f.}}$), the age of the Universe is in perfect agreement with the observational constraints and it predicts a Big-Bang with a decelerated expansion followed with a transition to an accelerated epoch. This simple model of one parameter $\tilde{\zeta} = \tilde{\zeta}_0$ is a better candidate to explain the present accelerated expansion than the model with two parameters $\tilde{\zeta} = \tilde{\zeta}_0 + \tilde{\zeta}_1 H$.

Finally, it is important to mention that to have *viable* bulk viscous models, a physical mechanism to explain the *origin* of this bulk viscosity must be proposed. There are already some proposals in that sense, for instance, a decay of dark matter particles into relativistic product is claimed as explanation of its origin. A preliminary study of this propose, using the SNe Ia test, have been done in [34, 35] showing that it could be a promising mechanism to explain this origin.

References.

- [1] Riess A G et al, 1998 Astron. J. 116 1009–1038
- [2] Perlmutter S et al, 1999 Astrophys. J. 517 565
- [3] Riess A G et al, 2004 Astrophy. J. 607, 665–687
- [4] Astier P et al, 2006 Astronomy and Astrophysics 447 31-48
- [5] Riess A G et al, 2007 Astrophy. J. 659 98–121
- [6] Davis et al. 2007 Astrophys. J. 666 716–725.
- [7] Wood-Vasey et al, 2007 Astrophys. J. 666 694-715
- [8] Bennett C L et al, 2003 Astrophys. J. 148 1
- [9] Tegmark M et al, 2004 Phys. Rev. D. 69 103501
- [10] Caldwell R R, Dave R and Steinhardt P J 1998 Appl. Space Sci. 261 303
- [11] Zlatev I, Wang L and Steinhardt P J 1999 Phys. Rev. Lett. 82 896
- [12] Wang L, Caldwell R R, Ostriker J P and Steinhardt P J 2000 Astrophys. J. 530 17
- [13] Steinhardt P J 2003 Phil. Trans. R. Soc. A 361 2497
- [14] Peebles P J E 2003 Rev. Mod. Phys. **75** 559–606
- [15] Weinberg S 1989 Rev. Mod. Phys. 61 1
- [16] Carroll S M, Press W H and Turner E L 1992 Annu. Rev. Astron. Astrophys. 30 499–542
- [17] Carroll S M 2001 Living Reviews in Relativity 4 1
- [18] Padmanabhan T 2003 Physics Reports 380, issues 5–6, 235–320
- [19] Steinhardt P J 1997 Critical Problems in Physics, edited by Fitch V L and Marlow D R (Princeton University Press, Princeton, NJ)
- [20] Steinhardt P J, Wang L and Zlatev I 1999 Phys. Rev. D 59 123504
- [21] Heller M, Klimek Z and Suszycki L 1973 Astrophy. and Space Science 20 205–212
- [22] Heller M and Klimek Z 1975 Astrophys. and Space Science 33 L37-L39; Diosi L, Keszthelyi B, Lukács and Paál G 1984 Acta Phys. Pol. B 15 909; 1985 Phys. Lett. B 157 23; Morikawa M and Sasaki M 1985 Phys. Lett. B 165 59; Waga I, Falcao R C and Chanda R 1986 Phys. Rev.

D 33 1839; John D Barrow 1986 Phys. Lett. B 180 335–339; Padmanabhan T and Chitre S M 1987 Phys. Lett. A 120 443; John D Barrow 1988 Nucl. Phys. B 310 743–763; John D Barrow 1990 String-driven Inflation. In The formation and evolution of cosmic strings eds. G Gibbons & T Vasasparti 449–464 CUP Cambridge; Gron O 1990 Astrophys. and Space Science 173 191G; Beesham A 1993 Physical Rev. D 48 3539; Maartens R 1995 Class. Quantum Grav. 12 1455–1465; Coley A A, van den Hoogen R J and Maartens R 1996 Phys. Rev. D 54 1393–1397.

- [23] Zimdahl W 1996 Physical Rev. D 53 5483; Maartens R and Méndez V 1997 Physical Rev. D 55 1937.
- [24] Hiscock W A and Salmonson J 1991 Physical Rev. D 43 3249
- [25] Kremer G M and Devecchi F P 2003 Physical Rev. D 67 047301; Mauricio Cataldo, Norman Cruz and Samuel Lepe, 2005 Phys. Lett. B 619 5-10
- [26] Fabris J C Goncalves S V B and de Sá Ribeiro R 2006 Gen. Relativ. Gravit. 38(3), 495–506
- [27] I. Brevik and O. Gorbunova, Dark energy and viscous cosmology, Gen. Relativ. Gravit. 37(12) (2005) 2039-2045; Ming-Guang Hu and Xin-He Meng, Bulk viscous cosmology: statefinder and entropy, Phys. Letters B 635 (2006) 186-194 [astro-ph/0511615]; Jie Ren and Xin-He Meng, Cosmological model with viscosity media (dark fluid) described by an effective equation of state, Phys. Lett. B 633 (2006) 1-8; Jie Ren and Xin-He Meng, Modified equation of state, scalar field, and bulk viscosity in Friedmann universe, Phys. Lett. B 636 (2006) 5-12
- [28] Marek Szydlowski and Orest Hrycyna 2007 Annals Phys 322 2745–2775; Debnath P S, Paul B C and Beesham A 2007 Phys. Rev. D 76 123505
- [29] Colistete R Jr, Fabris J C, Tossa J and Zimdahl W 2007 Phys. Rev. D 76, 103516, 1–13
- [30] Singh C P, Kumar S and Pradhan A 2007 Class. Quantum Grav. 24 455-474
- [31] X H Meng and X Dou, Friedmann cosmology with bulk viscosity: a concrete model for dark energy [arXiv:0812.4904]
- [32] Zimdahl W 2000 Phys. Rev. D 61 083511
- [33] Zimdahl W, Schwarz D, Balakin A B and Pavón D 2001 Phys. Rev. D 64 063501
- [34] Wilson J R, Mathews G J and Fuller G M 2007 Physical Rev. D. 75 043521
- [35] Mathews G J, Lan N Q and Kolda C 2008 Phys. Rew. D 78, 043525
- [36] Maartens R 1996 in Proceedings of Hanno Rund Workshop on Relativity and Thermodynamics, South Africa, June 1996 (unpublished) [arXiv:9609119]
- [37] Okumura H and Yonezawa F 2003 Physica A 321 207
- [38] Ilg P and Ottinger H C 1999 Phys. Rev. D 61 023510
- [39] Xinzhong C and Spiegel E A 2001 Mon. Not. R, Astron. Soc. 323 865
- [40] Mubasher Jamil and Muneer Ahmad Rashid, Interacting Modified Variable Chaplygin Gas in Non-flat Universe, Eur. Phys. J. C 58 (2008) 111-114 [arXiv:0802.1146].
- [41] Avelino A, Nucamendi 2008 AIP Conf. Proc. of the III International Meeting on Gravitation and Cosmology, Morelia, México, May 26-30, 2008. 1083 1 [arXiv:0810.0303]
- [42] A. Avelino and U. Nucamendi, Can a matter-dominated model with constant bulk viscosity drive the accelerated expansion of the Universe?, JCAP 04 (2009) 006, [arXiv:0811.3253]
- [43] Avelino A, Nucamendi U and Guzmán F S 2008 AIP Conf. Proc. of the XI Mexican Workshop on Particles and Fields, Tuxtla Gutiérrez, México, nov 7-12, 2007. 1026, 300-302 [arXiv:0801.1686]
- [44] Klimek Z 1974 Acta Cosmologica 2 49
- [45] Heller M and Suszycki L 1974 Acta Phys. Pol B5 345
- [46] Klimek Z 1975 Acta Cosmologica 3 49
- [47] I. Brevik, Cardy-Verlinde entropy formula in the presence of a general cosmological state equation, Phys. Rev. D 65 (2002) 127302
- [48] Chao-Jun Feng and Xin-Zhou Li, Viscous Ricci Dark Energy, Phys. Lett. B 680 (2009) 355-358 [arXiv:0905.0527]; Chao-Jun Feng and Xin-Zhou Li, Cardassian Universe Constrained by Latest Observations, [arXiv:0912.4793]; Hristu Culetu, The Membrane paradigm for a dynamic wormhole, [arXiv:0906.0920].

- [49] Baojiu Li and John D. Barrow, Does Bulk Viscosity Create a Viable Unified Dark Matter Model?, Phys. Rev. D 79 (2009) 103521 [arXiv:0902.3163];
- [50] A. Tawfik, M. Wahba, H. Mansour and T. Harko, Viscous Quark-Gluon Plasma in the Early Universe, (2010), [arXiv:1001.2814]; A. Tawfik, H. Mansour, and M. Wahba, (2009), Hubble Parameter in Bulk Viscous Cosmology, [arXiv:0912.0115]; A. Tawfik, T. Harko, H. Mansour, M. Wahba, Dissipative Processes in the Early Universe: Bulk Viscosity, (2009), [arXiv:0911.4105].
- [51] W. S. Hipolito-Ricaldi, H. E. S. Velten and W. Zimdahl, Non-adiabatic dark fluid cosmology, JCAP 0906 (2009) 016 [arXiv:0902.4710].
- [52] Nojiri S and Odintsov S D 2005 Phys. Rev. D 72:023003; Capozziello S et al, 2006 Phys. Rev. D 73: 043512; Mubasher Jamil and Muneer Ahmad Rashid 2008 Eur. Phys. J. C 56 429-434; Hrvoje Stefancic 2008 [arXiv:0811.4548]; Hrvoje Stefancic 2008 [arXiv:0812.3796]; Hrvoje Stefancic, The Solution of the cosmological constant problem from the inhomogeneous equation of state: A Hint from modified gravity?, Phys. Lett. B 670 (2009) 246-253 [arXiv:0807.3692].
- [53] Weinberg S 1972 Gravitation and Cosmology: Principles and Applications of the General Theory of Relativity (John Wiley & Sons, Inc., New York); 1971 Astrophys. J. 168, 175; Misner C W, Thorne K S and Wheeler J A 1973 Gravitation (W. H. Freeman and Company) p 567; Hofmann S, Schwarz D J and Stoecker H 2001 Phys. Rev. D 64 083507.
- [54] Eckart C 1940 Physical Rev. 58 919–924
- [55] Landau L D and Lifshift E M 1958 Fluid Mechanics Reading, MA: Addison-Wesley
- [56] Hiscock W A and Lindblom L 1985 Phys. Rev. D 31 725; 1987 Phys. Rev. D 35 3723
- [57] Muller I 1967 Z. Physik **198** 329
- [58] Israel W 1976 Ann. Phys., NY 100 310
- [59] Israel W and Stewart J M 1979 Ann. Phys (N.Y.) 118 341
- [60] Israel W and Stewart J M 1979 Proc. R. Soc. A 365 43
- [61] Pavon D, Jou D and Casas-Vázquez J 1982 Ann. Inst. Henri Poincaré Vol. XXXVI 1 79–88
- [62] WMAP Collaboration, G. Hinshaw et al., Five-year Wilkinson Microwave Anisotropy Probe (WMAP) observations: data processing, sky maps and basic results, Astrophys. J. Suppl. 180 (2009) [arXiv:0803.0732].
- [63] J.A.S. Lima, F.E. Silva and R.C. Santos, Accelerating Cold Dark Matter Cosmology ($\Omega_{\Lambda} \equiv 0$), Class. Quant. Grav. 25 (2008) 205006 [astro-ph/0807.3379]
- [64] G. Steigman, R.C. Santos and J.A.S. Lima, An Accelerating Cosmology Without Dark Energy, JCAP 0906:033 (2009) [astro-ph/0812.3912].
- [65] R. Amanullah et al., Spectra and Light Curves of Six Type Ia Supernovae at 0.511 < z < 1.12 and the Union2 Compilation. Accepted to be published in Astrophys. J. (2010) [arXiv:1004.1711].
- [66] Carreta et al, 2000 Astroph. J. 533 215-235
- [67] Turner M & Riess A G 2002 Astrophy. J. 569, 18
- [68] Sahni V and Starobinsky A A 2000 Int. J. Mod. Phys. D 9, 373; Sahni V 2004 Lect. Notes Phys.
 653, 141.
- [69] Copeland E J, Sami M and Tsujikawa S 2006 Int. J. Mod. Phys. D 15, 1753
- [70] Freedman W L et al, 2001 Astrophys. J. 553, 47