New Tools for Probing the Phase Space Structure of Dark Matter Halos

Monica Valluri*, Victor P. Debattista[†], Thomas Quinn** and Ben Moore[‡]

*University of Michigan †University of Central Lancashire **University of Washington ‡University of Zürich

Abstract. We summarize recent developments in the use of spectral methods for analyzing large numbers of orbits in *N*-body simulations to obtain insights into the global phase space structure of dark matter halos. The fundamental frequencies of oscillation of orbits can be used to understand the physical mechanism by which the shapes of dark matter halos evolve in response to the growth of central baryonic components. Halos change shape primarily because individual orbits change their shapes adiabatically in response to the growth of a baryonic component, with those at small radii become preferentially rounder. Chaotic scattering of orbits occurs only when the central point mass is very compact and is equally effective for centrophobic long-axis tube orbits as it is for centrophilic box orbits.

Keywords: Methods: *N*-body simulations – galaxies: evolution – galaxies: formation – galaxies: dark matter – galaxies: kinematics and dynamics – cosmology: dark matter **PACS:** 95.35.+d, 98.62.-g, 98.52.Nr, 98.52.Eh, 98.56.Ew

INTRODUCTION

While collisionless *N*-body simulations produce dark matter halos that are triaxial or prolate, simulations which include the effects of baryons result in more spherical or axisymmetric halos[1, 2, 3]. It has been suggested that the change in shape could be the consequence of chaotic scattering of the box orbits that form the "back bone" of triaxial galaxies [4]. Alternatively, halo shapes might change due the adiabatic response of orbits to the change in the central potential. In a recent paper Valluri et al. [5] showed that by applying a spectral method to analyze large numbers of randomly selected orbits in *N*-body simulations it was possible to clearly distinguish between these two options. In this paper we present a brief summary of some of their main results.

FREQUENCY ANALYSIS OF N-BODY ORBITS

Prolate and triaxial dark matter halos were formed from the merger of spherical NFW halos [6] and baryonic components (representing a disk, an elliptical galaxy or a massive compact nucleus) were grown adiabatically with time. The evolution of the halo was followed using PKDGRAV an efficient, multi-stepping, parallel tree code [7]. After the baryonic component was grown to full strength it was artifically "evaporated" to allows us to test for the importance of chaos in the evolution of the system [3, hereafter D08

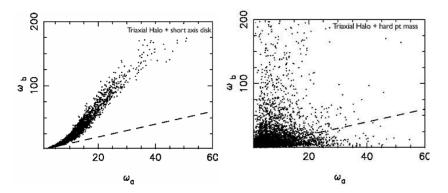


FIGURE 1. For ~5000 particles frequencies before (ω_a) versus after (ω_b) the growth of a baryonic component are shown. *Left:* effect of an extended baryonic component (disk with 3 kpc scale length). *Right:* effect of a hard spherical point masses with 0.1 kpc softening.

and references therein]. In each system several thousand orbits were selected and their trajectories evolved in a frozen potential in each phase of the evolution of each halo. The initial triaxial/prolate phase is referred to as *phase a*, once the baryonic component is grown to full strength the halo is in *phase b*, and after the baryonic component had "evaporated" and the system returned to equilibrium the halo is in *phase c*. Each orbit was analyzed using a code that decompose its phase space trajectory to obtain its three fundamental frequencies of oscillation [8, 9]. The fundamental frequencies were then used to obtain a complete picture of the properties of individual orbits: to distinguish between regular and chaotic orbits, to classify regular orbits into major orbit families, to quantify the average shape of an orbit and relate its shape to the shape of the halo, and to identify the major resonant families of the halo which determine its structure [5].

RESULTS

The largest of the three fundamental frequencies in each of the three phases of the evolution of our models (referred to as ω_a , ω_b and ω_c respectively), can be compared to distinguish between adiabatic and chaotic evolution. In the case of a primarily adiabatic response, particles deep in the potential (large ω_a) are expected to experience a greater increase in frequency than particles further from the center. In Figure 1 we compare the frequencies of orbits in an initially triaxial halo (ω_a) with their frequency in the presence of a baryonic component (ω_b). For the extended disk (*Left*) (as well as other extended baryonic components), ω_b increases monotonically with ω_a with fairly small scatter, indicating that the orbits in this potential responded adiabatically (the dashed line shows the 1:1 correlation between the two frequencies). However, a hard central point mass (*Right*) results in significant scattering in ω_b with small values of ω_a (i.e. weakly bound orbits) having some of the largest values of ω_b . ω_b sometimes decreased instead of increasing providing further evidence for chaotic scattering in this case.

The orbital frequencies were used to distinguish between regular and chaotic orbits and to classify the regular orbits into major families. We studied both triaxial and prolate halos and our orbital analysis showed that the initial triaxial halo was composed of 84-

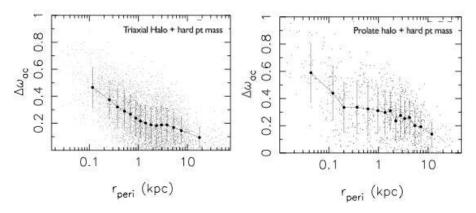


FIGURE 2. The change in frequency of an orbit ω_{ac} versus pericentric radii r_{peri} for triaxial halo (*Left*) and prolate halo (*Right*).

86% box orbits, 11-12% long-axis tube orbits, 2% short axis tubes, and 1-2% chaotic orbits. In contrast the prolate halo had 15% box orbits, 78% long-axis tubes, 7% short-axis tubes and no chaotic orbits. To test the hypothesis that it is the box orbits that are most significantly scattered by a central point mass we define the fractional change $\Delta \omega_{ac}$ in the frequency of an orbit from its value in the initial halo (ω_a) to its value after the baryonic component was evaporated (ω_c) to measure the amount of chaotic scattering.

Figure 2 shows that orbits with smaller pericenter radii r_{peri} experience a significantly larger change in frequency $\Delta \omega_{ac}$ than orbits at large pericenter radii. This is true for both the triaxial halo (*Left*) which is dominated by centrophilic box orbits and the prolate halo (*Right*) which is dominated by long-axis tubes. Thus chaotic scattering is equally strong for the centrophobic long-axis tube orbits and centrophilic box orbits contrary to the prevailing view.

In a triaxial potential in which the major, intermediate and short axes are along the Cartesian directions x, y, z respectively, the oscillation frequencies satisfy the condition $|\omega_x| < |\omega_y| < |\omega_z|$ for any orbit with the same over-all shape as the density distribution. For such an orbit we can define a shape parameter $\chi_s \equiv |\omega_y/\omega_z| - |\omega_x/\omega_z|$ which is positive for orbits with elongation along the major axis of the figure, with larger values of χ_s implying a greater degree of elongation. Since orbits closer to the central potential are more significantly affected by the baryonic component, we expect them to become rounder ($\chi_s \rightarrow 0$) than orbits further out. Figure 3 shows how the orbital shape parameter χ_s for various orbital types varies as a function of the pericenter radius r_{peri} for a triaxial halo (*Left*) and after a disk was grown in this halo with symmetry axis parallel to the short axis (*Right*). In each plot the curves show the mean shape distribution of orbits of a given orbital type at each radius, with orbital types indicated in the line-legends. In the initial triaxial halo boxes, long-axis tubes and chaotic orbits are significantly elongated $(\chi_s \sim 0.35)$ both at small and large radii. After the growth of the short-axis disk the orbits at small radii become axisymmetric ($\chi_s \sim 0$) while orbits at large radii (especially boxes) remain quite elongated. This change in orbital shape at small radii was seen in all halos regardless of the radial scale length of the baryonic component.

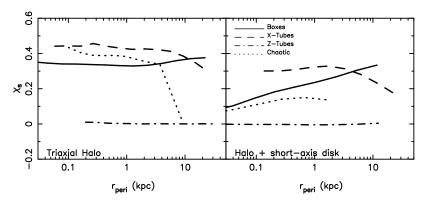


FIGURE 3. The mean orbital shape parameter χ_s for different orbital types (indicated by line legends) vs. pericentric radius r_{peri} .

IMPLICATIONS

The analysis of fundamental frequencies of orbits in *N*-body halos is a powerful technique that allows us to identify the primary physical processes that cause halo shapes to change in response to the growth of a baryonic component. We confirmed the conclusion reached by D08 that chaos is not an important driver of shape evolution but found that significant chaotic scattering does occur when the baryonic component is in the form of a hard central point mass (of scale length ~ 0.1 kpc). Regardless of the original orbital composition of the triaxial or prolate halo, and regardless of the shape and radial scale length of the baryonic component, halos become more oblate because orbits closer to the center of the potential become axisymmetric. Although the resultant halos are almost oblate, their orbit populations contain orbits (boxes and long-axis tubes) that are characteristic of a triaxial rather than axisymmetric potential.

ACKNOWLEDGMENTS

MV would like to thank the organizers of the conference at UCLAN and the University of Malta for organizing an excellent meeting.

REFERENCES

- 1. J. Dubinski, ApJ 431, 617–624 (1994).
- 2. S. Kazantzidis, et al., ApJ 611, L73–L76 (2004).
- 3. V. P. Debattista, et al. ApJ 681, 1076–1088 (2008).
- 4. O. E. Gerhard, and J. Binney, MNRAS 216, 467–502 (1985).
- 5. M. Valluri, V. P. Debattista, B. Moore, and T. J. Quinn, MNRAS in press (arXiv:0906.4784) (2010).
- 6. J. F. Navarro, C. S. Frenk, and S. D. M. White, *ApJ* 462, 563-+ (1996).
- 7. J. G. Stadel, Ph.D. Thesis, University of Washington (2001).
- 8. J. Laskar, Icarus 88, 266–291 (1990).
- 9. M. Valluri, and D. Merritt, ApJ 506, 686–711 (1998).