Modern Physics Letters A
© World Scientific Publishing Company

# COSMIC VOIDS: STRUCTURE, DYNAMICS AND GALAXIES

# RIEN VAN DE WEYGAERT ERWIN PLATEN

Kapteyn Astronomical Institute, University of Groningen, P.O. Box 800, 9700 AV Groningen,
the Netherlands
weyqaert@astro.ruq.nl

Received (28 02 2009)

In this contribution we review and discuss several aspects of Cosmic Voids. Voids are a major component of the large scale distribution of matter and galaxies in the Universe. Their instrumental importance for understanding the emergence of the Cosmic Web is clear. Their relatively simple shape and structure makes them into useful tools for extracting the value of a variety cosmic parameters, possibly including even that of the influence of dark energy. Perhaps most promising and challenging is the issue of the galaxies found within their realm. Not only does the pristine environment of voids provide a promising testing ground for assessing the role of environment on the formation and evolution of galaxies, the dearth of dwarf galaxies may even represent a serious challenge to the standard view of cosmic structure formation.

Keywords: cosmology: large-scale structure of Universe; galaxies: formation; galaxies: evolution

### 1. Cosmic Depressions

Voids have been known as a feature of galaxy surveys since the first surveys were compiled  $^{15,37,25}$ . Voids are enormous regions with sizes in the range of  $20-50h^{-1}$  Mpc that are practically devoid of any galaxy, usually roundish in shape and occupying the major share of space in the Universe. Forming an essential ingredient of the Cosmic Web  $^{11}$ , they are surrounded by elongated filaments, sheetlike walls and dense compact clusters. Following the discovery by Ref. 60 and 61 of the most dramatic specimen, the Boötes void, a hint of their central position within a weblike arrangement came with the first CfA redshift slice  $^{65}$ . This view has been dramatically endorsed and expanded by the redshift maps of the 2dFGRS and SDSS surveys  $^{17,104}$ . They have established voids as an integral component of the Cosmic Web. The 2dFGRS maps and SDSS maps (see e.g. fig. 1) are telling illustrations of the ubiquity and prominence of voids in the cosmic galaxy distribution.

In a void-based description of the evolution of the cosmic matter distribution, voids mark the transition scale at which density perturbations have decoupled from




Fig. 1. SDSS is the largest and most systematic sky survey in the history of astronomy. It is a combination of a sky survey in 5 optical bands of 25% of the celestial (northern) sphere. Each image is recorded on CCDs in these 5 bands. On the basis of the images/colours and their brightness a million galaxies are subsequently selected for spectroscopic follow-up. The total sky area covered by SDSS is 8452 square degrees. Objects will be recorded to  $m_{lim}=23.1$ . In total the resulting atlas will contain  $10^8$  stars,  $10^8$  galaxies and  $10^5$  quasars. Spectra are taken of around  $10^6$  galaxies,  $10^5$  quasars and  $10^5$  unusual stars (in our Galaxy). Of the 5 public data releases 4 have been accomplished, ie. 6670 square degrees of images is publicly available, along with 806,400 spectra. In total, the sky survey is now completely done (107%), the spectroscopic survey for 68%. This image is taken from a movie made by Subbarao, Surendran & Landsberg (see website: http://astro.uchicago.edu/cosmus/projects/sloangalaxies/). It depicts the resulting redshift distribution after the 3rd public data release. It concerns 5282 square degrees and contained 528,640 spectra, of which 374,767 galaxies.

the Hubble flow and contracted into recognizable structural features. On the basis of theoretical models of void formation one might infer that voids may act as the key organizing element for arranging matter concentrations into an all-pervasive cosmic network  $^{55,86,114,97}$ . As voids expand, matter is squeezed in between them, and sheets and filaments form the void boundaries. This view is supported by numerical studies and computer simulations of the gravitational evolution of voids in more complex and realistic configurations  $^{68,86,24,115,33,16,71}$ . A marked example of the evolution of a typical large and deep void in a  $\Lambda$ CDM scenarios is given by the time sequence of six frames in fig. 2.

Soon after their discovery, various studies pointed out their essential role in the organization of the cosmic matter distribution  $^{55,86}$ . Their effective repulsive influence over their surroundings has been recognized in various galaxy surveys in the Local Universe.

## 1.1. Voids: cosmological importance

There are a variety of reasons why the study of voids is interesting for our understanding of the cosmos.

- They are a prominent aspect of the Megaparsec Universe, instrumental in the spatial organization of the Cosmic Web.
- Voids contain a considerable amount of information on the underlying cosmological scenario and on global cosmological parameters. Notable cosmological imprints are found in the outflow velocities and accompanying redshift distortions <sup>22,68,90</sup>. Also their intrinsic structure, shape and mutual alignment are sensitive to the cosmology, including that of dark energy <sup>74,66,81</sup>. The cosmological ramifications of the reality of a supersized voids akin to the identified ones by ref. 89 and ref. 35 would obviously be far-reaching.
- The pristine low-density environment of voids represents an ideal and pure setting for the study of galaxy formation and the influence of cosmic environment on the formation of galaxies. Voids are in particular interesing following the observation by Peebles that the dearth of low luminosity objects in voids is hard to understand within the ΛCDM cosmology <sup>78</sup>.

## 1.2. Void Sizes

For the most systematic and complete impression of the cosmic void population the Local Universe provides the most accessible region. Recently, the deep view of the 2dFGRS and SDSS probes (see fig. 1) has been supplemented with high-resolution studies of voids in the nearby Universe. Based upon the 6dF survey  $^{45}$ , Fairall (person. commun.) identified nearly all voids within the surveyed region out to 35,000 km s<sup>-1</sup>. It is the 2MASS redshift survey  $^{52}$  – the densest all-sky redshift survey available – which has provided a uniquely detailed and complete census of large scale structures in our Local Universe  $^{29}$ .

Voids in the galaxy distribution account for about 95% of the total volume 58,27,28,49,83,88,80. The typical sizes of voids in the galaxy distribution depend on the galaxy population used to define the voids. Voids defined by galaxies brighter than a typical  $L_*$  galaxy tend to have diameters of order  $10-20h^{-1}{\rm Mpc}$ , but voids associated with rare luminous galaxies can be considerably larger; diameters in the range of  $20h^{-1}-50h^{-1}{\rm Mpc}$  are not uncommon  $^{49,83}$ . Firm upper limits on the maximum void size have not yet been set. Recently there have been claims of the existence of a supersized void, in the counts of the NVVS catalogue of radio sourcs, and of its possible imprint on the CMB via the ISW effect in the form of a 5° CMB 'Cold Spot'  $^{89}$ . A systematic search for such supervoids, and superclusters, in the Luminous Red Galaxy (LRGs) sample from the SDSS survey has indeed provided one of the strongest claims for a significant  $(4\sigma)$  detection of the ISW effect in the WMAP maps  $^{35,36}$ . If this will be confirmed it will pose an interesting challenge to concordance cosmological scenarios  $^{53}$ .

At the low end side of the void size distribution, a few studies claim to have found what may be the smallest genuine voids in existence. On the basis of the Catalog of Neighbouring Galaxies  $^{57}$ , ref. 106 identified a total of some 30 minivoids, each completely devoid of galaxies, with sizes of  $0.7 - 3.5h^{-1}$ Mpc.

## 2. Formation and Evolution of Voids

At any cosmic epoch the voids that dominate the spatial matter distribution are a manifestation of the cosmic structure formation process reaching a non-linear stage of evolution.

Voids emerge out of the density troughs in the primordial Gaussian field of density fluctuations. Early theoretical models of void formation concentrated on the evolution of isolated voids <sup>47,55,5,8</sup>. As a result of their underdensity voids represent a region of weaker gravity, resulting in an effective repulsive peculiar gravitational influence. Initially underdense regions therefore expand faster than the Hubble flow, and thus expand with respect to the background Universe. Fig. 2 illustrates the evolution of a spherical isolated void. As matter streams out of the void, the density within the void decreases, with isolated voids asymptotically evolving towards an underdensity  $\delta = -1$ , pure emptiness. The same expanding and evacuating behaviour of void regions apply in the far more complex circumstances of the real cosmic matter distribution. The illustration of a void in a  $\Lambda$ CDM Universe is illustrated in fig. 2 by a sequence of 6 timesteps. Because the density within underdense regions gradually increases outward, we see a decrease of the corresponding peculiar (outward) gravitational acceleration: void matter in the centre moves outward faster than void matter towards the boundary. This leads to matter accumulating in ridges which surround the void, while the interior evolves into a uniform low-density region resembling a low-density homogeneous FRW Universe. The steepness of the resulting density profile depends on the protovoid depression 72. In nearly all conceivable situations the void therefore appears to assume a bucket *shape*, with a uniform interior density depression and a steep outer boundary (fig. 2, right frame).

A characteristic evolutionary timescale for voids is that of shellcrossing. This happens when interior shells of matter take over initially exterior shells. Ref. 5 demonstrated that once voids have passed the stage of shellcrossing they enter a phase of self-similar expansion (fig. 2). Subsequently, their expansion will slow down with respect to the earlier linear expansion. This impelled ref. 8 to identify voids in the present-day galaxy distribution with voids that have just reached the stage of shell-crossing. It happens when a primordial density depression attains a linearly extrapolated underdensity  $\delta_v = f_v = -2.81$  (for an EdS universe, see sec 4.1). A perfectly spherical "bucket" void will have expanded by a factor of 1.72 at shellcrossing, and therefore have evolved into an underdensity of  $\sim 20\%$  of the global cosmological density, ie.  $\delta_{v,nl} = -0.8$ . In other words, the voids that we see nowadays in the galaxy distribution do probably correspond to regions whose density is  $\sim 20\%$  of the mean cosmic density (note that it may be different for underdensity in the galaxy distribution).

Note that while by definition voids correspond to density perturbations of at most unity,  $|\delta_v| \leq 1$ , mature voids in the nonlinear matter distribution do represent *highly nonlinear* features. This may be best understood within the context of Lagrangian perturbation theory <sup>92</sup>. Overdense fluctuations may be described as a converging series of higher order perturbations. The equivalent perturbation series

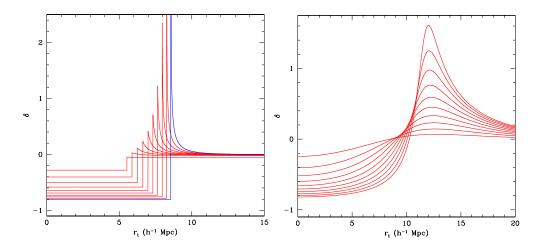


Fig. 2. Spherical model for the evolution of voids. Left: a pure (uncompensated) to phat void evolving up to the epoch of shell-crossing. Initial (linearly extrapolated) density deficit was  $\Delta_{lin,0}=-10.0$ , initial (comoving) radius  $\tilde{R}_{i,0}=5.0h^{-1}{\rm Mpc}.$  Right: a void with an angular averaged SCDM profile. Initial density deficit and characteristic radius are same as for the tophat void (left). The tendency of this void to evolve into a tophat configuration by the time of shell crossing is clear. Shell-crossing, and the formation of a ridge, happens only if the initial profile is sufficiently steep.




Fig. 3. Simulation of evolving void (LCDM scenario). A void in a n=0 power-law power spectrum model. The slice is  $50h^{-1}{\rm Mpc}$  wide and  $10h^{-1}{\rm Mpc}$  thick. Shown are the particles and smoothed density field (smoothed on a scale of  $4h^{-1}{\rm Mpc}$ ) at six different timesteps: a=0.05, 0.15, 0.35, 0.55, 0.75 and 1.0. Image courtesy of Erwin Platen

is less well behaved for voids: successive higher order terms of both density deficit and corresponding velocity divergence alternate between negative and positive.

## 3. Void Dynamics

Figure 4 shows a typical void-like region in a  $\Lambda$ CDM Universe. It concerns a 256<sup>3</sup> particles GIF N-body simulation <sup>59</sup>, encompassing a  $\Lambda$ CDM ( $\Omega_m = 0.3, \Omega_{\Lambda} = 0.7, H_0 = 70 \,\mathrm{km/s/Mpc}$ ) density field within a (periodic) cubic box with length  $141h^{-1}\mathrm{Mpc}$  and produced by means of an adaptive  $\mathrm{P}^3\mathrm{M}$  N-body code.

The top left frame shows the particle distribution in and around the void within this  $42.5h^{-1}$ Mpc wide and  $1h^{-1}$ Mpc thick slice through the simulation box. In the same figure we include panels of the density and velocity field in the void, determined by means of a DTFE reconstruction 94.93.116. The void region appears as a slowly varying region of low density (top righthand frame). Notice the clear distinction between the empty(dark) interior regions of the void and its edges. In the interior of the void several smaller subvoids can be distinguished, with boundaries consisting of low density filamentary or planar structures.

The general characteristics of the expanding void are most evident when following the density and velocity profile along a one-dimensional section through the void. The bottom-left frame of fig. 4 shows these profiles for the linear section along the solid line indicated in the other three frames. The density profile does confirm to the general trend of low-density regions to develop a near uniform interior density surrounded by sharply defined boundaries. Nonetheless, we see that the void is interspersed by a rather pronounced density enhancement near its centre.

The flow in and around the void is dominated by the outflow of matter from the void, culminating into the void's own expansion near the outer edge. The comparison with the top two frames demonstrates the strong relation with features in the particle distribution and the density field. Not only it is slightly elongated along the direction of the void's shape, but it is also sensitive to some prominent internal features of the void. Towards the "SE" direction the flow appears to slow down near a ridge, near the centre the DTFE reconstruction identifies two expansion centres.

The void velocity field profile is intimately coupled to that of its density field. The linear velocity increase is a manifestation of its general expansion. The near constant velocity divergence within the void conforms to the *super-Hubble flow* expected for the near uniform interior density distribution. Because voids are emptier than the rest of the universe they will expand faster than the rest of the universe with a net velocity divergence equal to

$$\theta = \frac{\nabla \cdot \mathbf{v}}{H} = 3(\alpha - 1), \qquad \alpha = H_{\text{void}}/H,$$
 (1)

(2)

where  $\alpha$  is defined to be the ratio of the super-Hubble expansion rate of the void and the Hubble expansion of the universe.

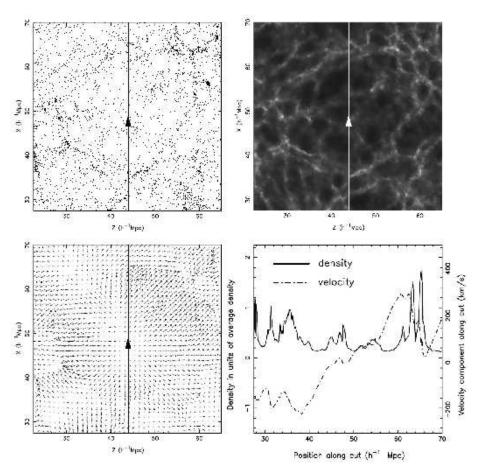


Fig. 4. The density and velocity field around a void in the GIF LCDM simulation. The top righthand panel shows the N-body simulation particle distribution within a slice through the simulation box, centered on the void. The top righthand panel shows the grayscale map of the DTFE density field reconstruction in and around the void, the corresponding velocity vector plot is shown in the bottom lefthand panel. Notice the detailed view of the velocity field: within the almost spherical global outflow of the void features can be recognized that can be identified with the diluted substructure within the void. Along the solid line in these panels we determined the linear DTFE density and velocity profile (bottom righthand frame). We can recognize the global "bucket" shaped density profile of the void, be it marked by substantial density enhancements. The velocity field reflects the density profile in detail, dominated by a global super-Hubble outflow. From Schaap 2007.

# 3.1. Dynamical Influence

Various studies have found strong indications for the imprint of voids in the peculiar velocity flows of galaxies in the Local Universe. Ref. 13 made the first claim of seeing pushing influence of voids when assessing the stronger velocity flows of galaxies along a filament in the first CfA slice. Stronger evidence came from the extensive and systematic POTENT analysis of Mark III peculiar galaxy velocities <sup>118</sup> in the

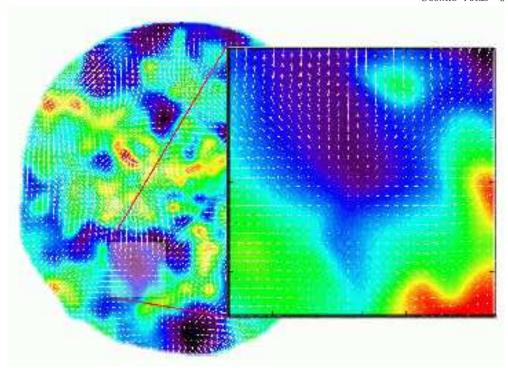


Fig. 5. Gravitational impact of the Sculptor Void. The righthand frame shows the inferred velocity field in and around the Sculptor void near the Local Supercluster. The colour map represents the density values, with dark blue at  $\delta \sim -0.75$  and cyan near  $\delta \sim 0.0$ . The vectors show the implied velocity flow around the void, with a distinct nearly spherically symmetric outflow. It is a zoom-in onto the indicated region in the density and velocity map in the Local Universe (lefthand) determined on the basis of the PSCz galaxy redshift survey. From: Romano-Díaz & van de Weygaert 2007.

Local Universe  $^{20,6}$ . POTENT found that for a fully selfconsistent reconstruction of the dynamics in the Local Universe, it was inescapable to include the dynamical influence of voids  $^{21}$ .

With the arrival of new and considerably improved data samples the dynamical influence of voids in the Local Universe has been investigated and understood in greater detail. The reconstruction of the density and velocity field in our local cosmos on the basis of the 2MASS redshift survey has indeed resulted in a very interesting and complete view of the dynamics on Megaparsec scales. This conclusion agree with that reached on the basis of an analysis of the peculiar velocity of the Local Group by ref. 109. Their claim is that the Local Void is responsible for a considerable repulsive influence, accounting for  $\sim 259~\rm km~s^{-1}$  of the  $\sim 631~\rm km~s^{-1}$  Local Group motion with respect to the CMB.




Fig. 6. Voids and Void Dynamics in a  $\Lambda$ CDM cosmology. In a  $100h^{-1}$ Mpc box, the  $1h^{-1}$ Mpc Gaussian smoothed density field contour levels are superimposed on the  $1h^{-1}$ Mpc smoothed map of the tidal force field strength (note the outstanding cluster locations), along with ellipses identifying the voids by size, shape and orientation (on a scale of  $6h^{-1}$ Mpc).

## 3.2. Void Shapes and Tides

Ref. 55 pointed out that any (isolated) aspherical underdensity will become more spherical as it expands. The effective gravitational acceleration is stronger along the short axis than along the longer axes. For overdensities this results in a stronger inward acceleration and infall, producing increasingly flattened and elongated features. By contrast, for voids this translates into a larger *outward* acceleration along the shortest axis so that asphericities will tend to diminish. For the interior of voids this tendency has been confirmed by N-body simulations <sup>115</sup>.

In reality, voids will never reach sphericity. Even though voids tend to be less flattened or elongated than the halos in the dark matter distribution, they are nevertheless quite nonspherical: ref. 81 find that they are slightly prolate with axis

ratios of the order of  $c:b:a\approx 0.5:0.7:1$ . This agrees with the statement by ref. 95 and ref. 74 that in realistic cosmological circumstances voids will be nonspherical. This is also quite apparent in images of, for example, the Millennium simulation <sup>99</sup>.

The flattening is a result of large scale dynamical and environmental factors, amongst which we can identify at least two important factors  $^{81}$ . Even while their internal dynamics pushes them to a more spherical shape they will never be able to reach perfect sphericity before encountering surrounding structures such as overdense filaments or planar walls. Even more important may be the fact that, for voids, external tidal influences remain important: voids will always be rather moderate densities perturbations since they can never be more underdense than  $\delta = -1$ . External tidal forces are responsible for a significant anisotropic effect in the development of the voids. In extreme cases they may even cause complete collapse of the void.

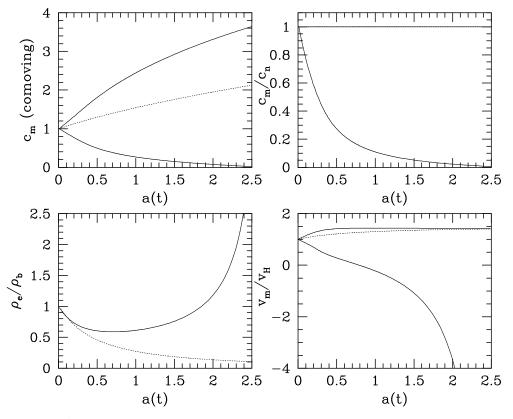


Fig. 7. Anisotropic Void Expansion and Collapse. Evolution of the same initially spherical void. Dashed line: without external influences Solid line: under the influence of an axisymmetric and linearly evolving external tidal force field  $(E_{mm,0} = (-E, -E, 2E))$ . Topleft: (comoving) void axis,  $c'_m = c_m/a(t)$ . Topright: axis ratios  $c_2/c_1$  and  $c_3/c_1$ . Bottom Left: Internal density  $\rho_e$  of the void, in units of the cosmic density  $\rho_u(t)$ . Bottom Right: The velocity  $v_m$  along the axes of the voids, in units of the Hubble velocity  $v_H$ . Note the collapse along axis 1 and 2.

#### 3.2.1. Ellipsoidal Voids

The major influence of external tidal forces on the evolution of voids can be understood by assessing the evolution of homogeneous underdense ellipsoids <sup>55</sup>. To some extent, the *Homogeneous Ellipsoidal Model* <sup>54,117,26,10,23</sup> represents a better description for the evolution of voids than that of collapsing overdense peaks. Overdense regions contract into more compact and hence steeper density peaks, so that the area in which the ellipsoidal model represents a reasonable approximation will continuously shrink. On the other hand, we have seen the natural tendency of voids is to develop an increasingly uniform interior density field (see fig. 2): while they expand their interior gets drained of matter and develops a flat "bucket-shaped" density profile.

In many respects the homogeneous model is a better approximation for underdense regions than it is for overdense ones. Evidently, the approximation is restricted to the interior and fails at the void's outer fringes because of its neglect of the domineering role of surrounding material, such as the sweeping up of matter and the encounter with neighbouring features.

The homogeneous ellipsoidal model assumes an object to be a region with a triaxially symmetric ellipsoidal geometry and a homogeneous interior density, embedded within a uniform background density  $\rho_{\rm u}$ . Consider the simple situation of the external tidal shear directed along the principal axes of the ellipsoid. The gravitational acceleration along the principal axes of an ellipsoid with over/underdensity  $\delta$  can be evaluated from the expression for the corresponding scale factors  $\mathcal{R}_{\rm i}$ ,

$$\frac{d^2 \mathcal{R}_{\rm m}}{dt^2} = -4\pi G \rho_{\rm u}(t) \left[ \frac{1+\delta}{3} + \frac{1}{2} (\alpha_m - \frac{2}{3}) \delta \right] \mathcal{R}_{\rm m} - \tau_{\rm m} \mathcal{R}_{\rm m} + \Lambda R_m, \quad (3)$$

where we have also taken into account the influence of the cosmological constant  $\Lambda$ . The factors  $\alpha_{\rm m}(t)$  are the ellipsoidal coefficients specified by the integral equation,

$$\alpha_{\rm m}(t) = \mathcal{R}_1(t)\mathcal{R}_2(t)\mathcal{R}_3(t) \int_0^\infty \frac{\mathrm{d}\lambda}{\left(\mathcal{R}_{\rm m}^2(t) + \lambda\right) \prod_{n=1}^3 \left(\mathcal{R}_{\rm n}^2(t) + \lambda\right)^{1/2}}.$$
 (4)

The influence of the external (large-scale) tidal shear tensor  $T_{\rm mn}^{(ext)}$  enters via the eigenvalue  $\tau_m$ . From eqn. 3, it is straightforward to appreciate that as  $\delta$  grows strongly nonlinear, the relative influence of the large-scale (near-)linear tidal field will decline. However, the density deficit  $\delta$  of voids will never exceed unity,  $|\delta| < 1$ , so that the importance of the factor  $\tau_m$  remains relatively large. Its impact can be so strong that it not only effects an anisotropic expansion of the void, but even may manage to make an initially spherically expanding void to collapse (see fig. 7).

## 3.2.2. Void Alignments

Large scale tidal influences not only manifest themselves in the shaping of individual voids. They are also responsible for a distinct alignment of substructures along

a preferred direction, while they are also instrumental in their mutual arrangement and organization. Locally, the orientation of a void turns out to be strongly aligned with the tidal force field generated by structures on scales up to at least  $20-30h^{-1}{\rm Mpc}$ . This goes along with a similar mutual alignment amongst voids themselves. They have strongly correlated orientations over distances  $> 30h^{-1}{\rm Mpc}$  a scale considerably exceeding the typical void size. It forms a strong confirmation of the large scale tidal force field as the dominant agent for the evolution and spatial organization of the Megaparsec Universe, as emphasized by the Cosmic Web theory  $^{11}$ .

## 4. Void Sociology

Computer simulations of the gravitational evolution of voids in realistic cosmological environments do show a considerably more complex situation than that described by idealized spherical or ellipsoidal models 68,86,24,115,33,16,71. In recent years the huge increase in computational resources has enabled N-body simulations to resolve in detail the intricate substructure of voids within the context of hierarchical cosmological structure formation scenarios 70,34,46,2,33,16,71. They confirm the theoretical expectation of voids having a rich substructure as a result of their hierarchical buildup (see e.g. fig. 2).

Ref. 97 treated the emergence and evolution of voids within the context of hierarchical gravitational scenarios. It leads to a considerably modified view of the evolution of voids. The role of substructure within their interior and the interaction with their surroundings turn out to be essential aspects of the hierarchical evolution of the void population in the Universe. An important guideline are the heuristic void model simulations by ref. 24, and the theoretical void study by ref. 91 within the context of a Lagrangian adhesion model approach by ref. 91. As argued by ref. 97, the hierarchical development of voids, akin to the evolution of overdense halos, may be described by an excursion set formulation <sup>85,9,96</sup>.

In some sense voids have a considerably more complex evolutionary path than overdense halos. Two processes dictate the evolution of voids: their *merging* into ever larger voids as well as the *collapse* and disappearance of small ones embedded in overdense regions (see fig. 8).

## 4.0.3. Void Merging

First, consider a small region which was less dense than the critical void density value. It may be that this region is embedded in a significantly larger underdense region which is also less dense than the critical density. Many small primordial density troughs may exist within the larger void region. Once small density depressions located within a larger embedding underdensity have emerged as true voids at some earlier epoch, their expansion tends to slow down.

When the adjacent subvoids meet up, the matter in between is squeezed in thin walls and filaments. The peculiar velocities perpendicular to the void walls

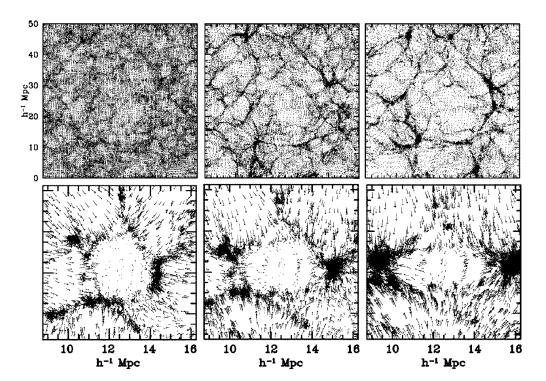


Fig. 8. The two modes of void evolution: void merging (top row) and void collapse (bottom row). Top: three timesteps of evolving void structure in a  $128^3$  particle N-body simulation of structure formation in an SCDM model ( $a_{\rm exp}=0.1,0.3,0.5$ ). The sequence shows the gradual development of a large void of diameter  $\approx 25h^{-1}{\rm Mpc}$  as the complex pattern of smaller voids and structures which had emerged within it at an earlier time, merge with one another. It illustrates the *void-in-void* process of the evolving void hierarchy. Bottom: a choice of three collapsing voids in a constrained N-body simulation, each embedded within an environment of different tidal shear strength. The arrows indicate the velocity vectors, showing the infall of outer regions onto the void region. As a result the voids will be crushed as the surrounding matter rains down on them.

are mostly suppressed so that the flow of matter is mostly confined to tangential motions. The subsequent merging of the subvoids is marked by the gradual fading of these structures while matter evacuates along the walls and filaments towards the enclosing boundary of the emerging void  $^{24}$  (also see top row fig. 8). The timescale on which the internal substructure of the encompassing void is erased is approximately the same as that on which it reaches maturity.

The final result is the merging and absorption of the subvoids in the larger void emerging from the embedding underdensity. Hence, as far as the void population is concerned only the large void counts, while the smaller subvoids should be discarded as such. Only a faint and gradually fading imprint of their original outline remains as a reminder of the initial internal substructure.

### 4.0.4. Void Collapse

A second void process is responsible for the radical dissimilarity between void and halo populations. If a small scale minimum is embedded in a sufficiently high large scale density maximum, then the collapse of the larger surrounding region will eventually squeeze the underdense region it surrounds: the small-scale void will vanish when the region around it has collapsed completely. Alternatively, though usually coupled, they may collapse as a result of the tidal force field in which they find themselves. If the void within the contracting overdensity has been squeezed to vanishingly small size it should no longer be counted as a void (see fig. 8, bottom row).

The collapse of small voids is an important aspect of the symmetry breaking between underdensities and overdensities. In the primorial Universe, Gaussian primordial conditions involve a perfect symmetry between under- and overdense. Any inspection of a galaxy redshift map or an N-body simulation shows that there is a marked difference between matter clumps and voids. While the number density of halos is dominated by small objects, void collapse is responsible for the lack of small voids.

#### 4.1. Void Excursions

Marked by the two processes of merging and collapse, the complex hierarchical buildup of the void population may be modelled by a two-barrier excursion set formalism <sup>97</sup>. The barriers refer to the critical (linear) density thresholds involved with the *merging* and *collapse* of voids. Whenever the linearly extrapolated (primordial)  $\delta_L(\vec{r},t|R)$  on a scale R,

$$\delta_L(r,t|R) = \frac{D(t)}{D(t_i)} \delta_L(r,t_i|R), \qquad (5)$$

exceeds a density threshold  $f_c$  it will collapse. For an Einstein-de Sitter  $\Omega_m=1$  Universe the critical value has the well-known value  $f_c\simeq 1.686^{-40}$ . A void will form when an underdensity reaches the critical density threshold of *shell-crossing*, corresponding to a value of  $f_v\simeq -2.81$  for spherical voids in an Einstein-de Sitter Universe. The linear density growth factor D(t), normalized to unity at the present epoch, follows from the integral  $^{44,77,42,64}$ ,

$$D(t) = D(t, \Omega_{m,0}, \Omega_{\Lambda,0}) = \frac{5\Omega_{m,0}H_0^2}{2}H(a)\int_0^a \frac{da'}{a'^3H^3(a')}.$$
 (6)

Emerging from a primordial Gaussian random field, many small voids may coexist within one larger void. Small voids from an early epoch will merge with one another to form a larger void at a later epoch. The excursion set formalism takes account of this *void-in-void* configuration by discarding these small voids from the void count. To account for the impact of voids disappearing when embedded in collapsing regions, the two-barrier formalism also deals with the *void-in-cloud* problem.

By contrast, the evolution of overdensities is governed only by the *cloud-in-cloud* process; the *cloud-in-void* process is much less important, because clouds which condense in a large scale void are not torn apart as their parent void expands around them. This asymmetry between how the surrounding environment affects halo and void formation is incorporated into the *excursion set approach* by using one barrier to model halo formation and a second barrier to model void formation. Only the first barrier matters for halo formation, but both barriers play a role in determining the expected abundance of voids.

This image of void formation in the dark matter distribution has been elaborated by ref. 30 to describe the implications for voids in the galaxy distribution.

#### 4.2. Voidpatch Theory

The extended Press-Schechter formulation of hierarchical void evolution is a local description and fails to take into account the proper spatial and geometric setting and configuration underlying the process.

The *peakpatch* formalism introduced by ref. 10 represents a more proper non-local description of the hierarchical buildup of structures. Framed in an elaborate analytical framework it involves a natural definition of a peaks physical extension, and takes into the account of the anisotropic nature of gravitational collapse and of the relative location and size of peaks in and around evolving density peaks.

Along similar lines ref. 82 have phrased a *voidpatch* formalism to follow the hierarchical buildup of voids. It will allow a much better understanding of the configuration, shape and substructure of individual voids emerging in a cosmic density field. It will also help towards the identification of collapsing subvoids and help towards evaluating the impact of the various dynamical influences.

#### 4.3. Void Population Statistics.

The analytical evaluation of the two-barrier random walk problem in the extended Press-Schechter approach leads directly to a prediction of the distribution function  $n_v(M)$  for voids on a mass scale M (or corresponding void size  $R^a$ ). The resulting void spectrum<sup>b</sup>, is peaked, with a sharp cutoff at both small and large values of the peak mass  $M_{v,*}$  (fig. 9, bottom lefthand frame),

$$n_v(M) dM \approx$$

$$\sqrt{\frac{2}{\pi}} \frac{\rho_u}{M^2} \nu_v(M) \exp\left(-\frac{\nu_v(M)^2}{2}\right) \left| \frac{\mathrm{d} \ln \sigma(M)}{\mathrm{d} \ln M} \right| \exp\left\{-\frac{|f_v|}{f_c} \frac{\mathcal{D}^2}{4\nu_v^2} - 2\frac{\mathcal{D}^4}{\nu_v^4} \right\},\,$$

<sup>&</sup>lt;sup>a</sup>The conversion of the void mass scale to equivalent void radius R is done by assuming the simplest approximation, that of the spherical tophat model. According to this model a void has expanded by a factor of 1.7 by the time it has mature, so that  $V_v = (M/\rho_u) * 1.7^3$ .

 $<sup>^{\</sup>mathrm{b}}$ Note that for near-empty voids the mass scale M is nearly equal to the corresponding void mass deficit.

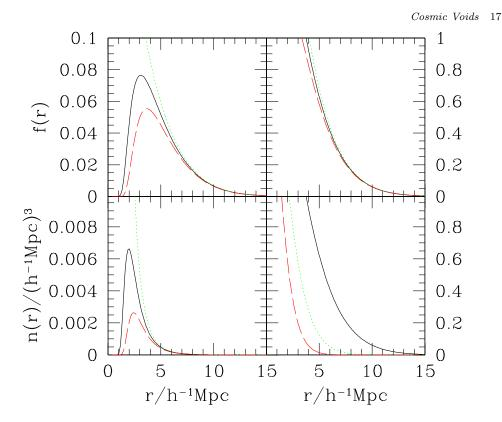


Fig. 9. Distribution of void radii predicted by the two-barrier extended PS formalism, in an Einstein de-Sitter model with  $P(k) \propto k^{-1.5}$ , normalized to  $\sigma_8 = 0.9$  at z = 0. Top left panel shows the mass fraction in voids of radius r. Bottom left panel shows the number density of voids of radius r. Note that the void-size distribution is well peaked about a characteristic size provided one accounts for the void-in-cloud process. Top right panel shows the cumulative distribution of the void volume fraction. Dashed and solid curves in the top panels and bottom left panel show the two natural choices for the importance of the void-in-cloud process discussed in the text:  $\delta_c = 1.06$  and 1.686, with  $\delta_v = -2.81$ . Dotted curve shows the result of ignoring the void-in-cloud process entirely. Clearly, the number of small voids decreases as the ratio of  $\delta_c/|\delta_v|$  decreases. Bottom right panel shows the evolution of the cumulative void volume fraction distribution. The three curves in this panel are for  $\delta_c = 1.686(1+z)$ , where z = 0 (solid), 0.5 (dotted) and 1 (dashed). From Sheth & van de Weygaert 2004.

where  $\sqrt{\nu_v(M)}$  is the fractional relative underdensity,

$$\nu_v(M) \equiv \frac{|f_{\rm v}|}{\sigma(M)},\tag{8}$$

in which with the dependence on the mass scale M entering via the rms density fluctuation on that scale,  $\sigma(M)$ . The quantity  $\mathcal{D}$  is the "void-and-cloud parameter",  $\mathcal{D} \equiv |f_{\rm v}|/(f_{\rm c} + |f_{\rm v}|)$ . It parameterizes the impact of halo evolution on the evolving population of voids: the likelihood of smaller voids being crushed through the void-in-cloud process decreases as the relative value of the collapse barrier  $f_{\rm c}$  with respect to the void barrier  $f_{\rm v}$  becomes larger.

From fig. 9 we also see that the population of large voids is insensitive to the *void-in-cloud* process. The large mass cutoff of the void spectrum is similar to the ones for clusters and reflects the Gaussian nature of the fluctuation field from which the objects have condensed. The *characteristic void size* increases with time: the gradual merging of voids into ever larger ones is embodied in a self-similar shift of the peak of the void spectrum.

When evaluating the corresponding fraction of contained in voids on mass scale M,  $f(M) = M n_v(M)/\rho_u$  (top lefthand frame, fig. 9), we see that this also peaks at the characteristic void scale. It implies a mass fraction in voids of approximately thirty percent of the mass in the Universe, with most of the void mass to be found in voids of this characteristic mass.

While the two-barrier excursion set formalism offers an attractive theoretical explanation for the distinct asymmetry between clumps and voids and for the peaked void size distribution, realistic cosmological simulations are needed to identify where the disappearing small-scale voids are to be found in a genuine evolving cosmic matter distribution. Using the GIF N-body simulations of various CDM scenarios, ref. 79 has managed to trace various specimen of this unfortunate void population. Subvoids in the interior of a larger void tend to merge with surrounding peers while the ones near the boundary get squeezed out of existence. These do not collapse isotropically, but tend to get sheared by their surroundings.

An important aspect of the implied void population is that it is approximately *space-filling*. It underlines the adagio that the large scale distribution of matter may be compared to a *soapsud of expanding bubbles*. This follows from evaluation of the cumulative integral

$$\mathcal{F}_V(M) \equiv \int_M^\infty (1.7)^3 \frac{M' \, n_v(M')}{\rho_u} \, dM' \,.$$
 (9)

where the factor 1.7 is an estimate of the excess expansion of the void based upon the spherical model for void evolution (see footnote). The top righthand panel of fig. 9 shows the resulting (current) cumulative void volume distribution: for a finite value of void radius R the whole of space indeed appears to be occupied by voids, while the bottom righthand frame shows the gradual shift of the cumulative volume distribution towards larger voids. In other words, the correct image appears to be that of a gradually unfolding bubbly universe in which the average size of the voids grows as small voids merge into ever larger ones.

# 4.4. Void Substructure

An important issue within the hierarchically proceeding evolution of voids and the Cosmic Web is the fate of its substructure. In voids the diluted and diminished infrastructure remains visible, at ever decreasing density contrast, as cinders of the earlier phases of the *void hierarchy* in which the substructure stood out more prominent

N-body simulations show that voids do retain a rich infrastructure. Examples such as the top row of fig. 8, and images of the Millennium simulation <sup>99</sup> show that while void substructure does fade, it does not disappear. We may find structures ranging from filamentary and sheetlike structures to a population of low mass dark matter halos and galaxies (see e.g. ref. 115 & 34). Although challenging, these may also be seen in the observational reality. The galaxies that populate the voids do currently attract quite some attention (see next section). Also, the SDSS galaxy survey has uncovered a substantial level of substructure within the Boötes void, confirming tantative indications for a filamentary feature by ref. 102.

The gradual fading of the initially rich substructure as a void expands, and its matter content evacuates its interior, is clearly visible in the development of the void region in fig. 2. This may be seen as the slowing of structure growth in the low-density environment of voids. In their analytical treatment, ref. 33 described how the evolving substructure in a void could be translated into structure evolving in a lower  $\Omega$  Universe, including the implicit change in spectral characteristics of the density field (see ref. 69 for a reappraisal and criticism of some of the technical issues).

The resulting observation is one in which the density distribution in a void region undergoes a manifest and continuous transformation towards an ever larger dominating scale, while it mostly retains the topological characteristics of the initial density field. In a sense, it reflects of the buildup of the Cosmic Web itself, its basic pattern already recognizable in the primordial matter distribution <sup>11</sup>.

#### 5. Void Galaxies

A major point of interest is that of the galaxies populating the voids, the *void galaxies*. The pristine environment of voids represents an ideal and pure setting for the study of galaxy formation. Largely unaffected by the complexities and processes modifying galaxies in high-density environments, the isolated void regions must hold important clues to the formation and evolution of galaxies. This has made the study of the relation between void galaxies and their surroundings an important aspect of the recent interest in environmental influences on galaxy formation 102,63,84,56,38,39,49,50,87,88,105,75,76,14,113,100

Amongst the issues relevant for our understanding of galaxy and structure formation, void galaxies have posed several interesting riddles and questions. Arguably the most prominent issue is that of the near absence of low-luminosity galaxies in voids, while  $\Lambda$ CDM cosmology expects voids to be teeming with dwarfs and low surface brightness galaxies. A manifest environmental influence which still needs to be understood is the finding that void galaxies appear bluer, a trend which continues down into the most rarefied void regions. Another issue of interest is whether we can observe the intricate filigree of substructure in voids, expected as the remaining debris of the merging voids and filaments in the hierarchical formation process.




Fig. 10. A selection of 10 void galaxies from the SDSS DR7 galaxy redshift survey. These galaxies are part of the WSRT HI void galaxy survey. Courtesy: Aragón-Calvo, Platen, van de Weygaert.

### 5.1. Void galaxy properties

Void galaxies do appear to have significantly different properties than average field galaxies. They appear to reside in a more youthful state of star formation and possess larger and less distorted supplies of gas. Analysis of void galaxies in the SDSS and 2dFGRS indicate that void galaxies are bluer and have higher specific star formation rates than galaxies in denser environments 38,39,87,88,75,73,3,110.

While these trends appear to be quite general, controversy persists in the literature as to whether or not galaxies in voids differ in their internal properties from similar objects in denser regions. Part of this relates to the selection of void galaxies. There are distinct differences between the majority of these galaxies, residing in the moderate underdense environment near the boundary, and those in the deepest realms,  $\delta < -0.8$ , where some 10% of the void galaxies resides. The most recent results on the basis of SDSS DR6  $^{110}$  and 2dFGRS  $^{3}$  do indicate that these are intrinsic differences: at fixed morphology and luminosity the faintest void galaxies are intrinsically bluer and have higher star formation rates. It may certainly be true that, following the interpretation by ref. 3, because structure grows more slowly in the low-density environment of voids the galaxy population in voids is younger. An additional effect may be that star formation events may be triggered more easily by galaxy encounters in the low velocity dispersion environment of voids  $^{38}$ .

Interestingly, voids also contain nearly normal ellipticals <sup>73,19</sup>. It seems that the red sequence of ellipticals in the color-magnitude diagram from SDSS is almost independent of environment <sup>73</sup>, contrasting sharply to the significant blueward shift of the blue sequence in voids <sup>7,73</sup>. If major mergers produce ellipticals, it is not obvious how galaxies in the least dense regions, where interactions are rare, acquire

these properties. Careful examination of ellipticals in voids may therefore reveal important clues to the balance of nature vs. nurture in galaxy formation.

# 5.2. Gas content of void galaxies: the WSRT HI void galaxy survey

Even though a crucial factor for understanding their recent formation and star formation history, less is known about the gas content of void galaxies. Possible systematic trends in the ratio of hydrogen mass to stellar mass are crucial for understanding the influence of the void environment on the galaxies' star formation history. The morphology of the gas layer, in particular that of the outskirts, may reflect their isolated existence.

The earliest systematic survey of HI in void galaxies is that of the galaxies in the Boötes region <sup>102</sup>. It comprised pointed observations of 24 IRAS selected galaxies. Sixteen were detected with sufficient amounts of hydrogen, most of which were late-type, gas-rich and usually disturbed systems. Interesting was the finding of 18 new galaxy companions in the vicinity of the known galaxies. Nonetheless, most of the observed galaxies were residing in the outer realms of the void and with some reason might have been identified with the moderate density environment of walls. An important additional HI study of void galaxies involved the search for dwarf galaxies in the Local Void <sup>57</sup>. The fact that they were only found at the edge of

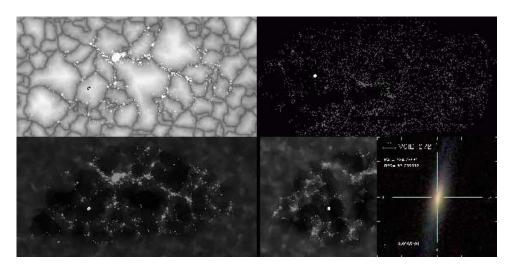


Fig. 11. The SDSS void galaxy selection procedure. Shown is the location of galaxy void078 in our sample. Top righthand: the SDSS galaxy sky map (z < 0.03), with sky position of the galaxy (white dot). The 3-D galaxy sample is translated into a spatial DTFE density map, (lower lefthand and centre), and a cosmic spine map (top lefthand). Lower lefthand and centre: spatial position of the void galaxy candidate (white dot) with respect to its embedding void, seen from two mutually perpendicular directions. The spatial information helps to trace the deepest void galaxies. Image courtesy Miguel Aragón-Calvo.

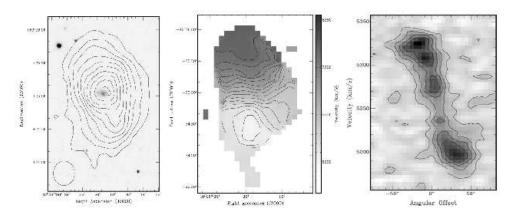


Fig. 12. The polar ring galaxy J102819 23+623502.6 (void03). It is one of the most lonely galaxies in the Universe, with no NGC and UGC galaxy within 4 Mpc! Shown are the HI intensity map superimposed on SDSS g band optical image (left), the velocity map (centre) and the position-velocity diagram along the major axis. The total HI mass in the polar ring is  $2.0 \times 10^9 M_{\odot}$ . See Stanonik et al. 2009a.

the void and avoid its interior represents a major challenge for our understanding of galaxy formation. Some well-known nearby luminous galaxies whose HI layers have been studied in detail, ie. NGC6946 and M101, are actually found within the Local Void. It is rather intriguing that e.g. NGC6946 is known to undergo a substantial level of gas inflow and has a large gas disk bearing the marks of numerous recent supernovae <sup>12</sup>. Galaxies in and around voids are also searched for in the HIPASS <sup>62</sup> and ALFALFA survey <sup>32</sup>.

The most sensitive and systematic study of gaseous void galaxies is our (ongoing) WSRT HI survey of SDSS galaxies. It consists of a sample of around 55 galaxies, sufficiently large to probe the morphological diversity of void galaxies and voids of different size, shape and underdensity.

It involves a unique selection procedure in that it is based upon finding void galaxies in the deepest underdensities of the DTFE reconstruction of the density field (DTFE: Delaunay Tessellation Field Estimator) in the (DR7) SDSS redshift survey 94.93.116. Fig. 11 illustrates the void galaxy selection pipeline. Each sample galaxy is optically selected from SDSS/DR7 and has to be located in the central interior region of a nearby void identified from the SDSS survey. Al sample galaxies are at a considerably closer distance than the Boötes void. Most galaxies in our sample are blue, a few red (see 10 specimen fig. 10).

Results of the pilot study are reported in ref. 100 and ref. 101. With 14 detections out of of 15 void galaxies, the detection rate of the pilot survey has been 93%  $^{101}$ . The one without a detection is the reddest galaxy in the sample. The HI content of the 14 detected galaxies ranges from  $\sim 6.5 \times 10^7 \ \mathrm{M}_{\odot}$  to  $\sim 4.8 \times 10^9 \ \mathrm{M}_{\odot}$ . Their optical radii are small, 5-10 kpc, while they have HI disks that extend far beyond the optical and appear to be in regular rotation. Nearly 2/3rd appear asymmetric or

slightly warped at the faintest contour levels. Three galaxies turn out to be uniquely interesting systems. One is part of a system of three galaxies, all aligned in the plane of the sky, stretching out over 57 kpc, and connected by an HI bridge possibly related to a tenuous void filament. A second galaxy shows regular disk rotation in its HI distribution. However, optically it exhibits a clumpy, knotty morphology similar to that seen in chain-galaxies forming at high redshift. It also has a companion.

The most outstanding specimen of the sample is a polar disk galaxy <sup>100</sup> (see fig. 12). Amongst the most lonely galaxies in the universe (4 Mpc up to the nearest UGC and NGC galaxy), it has a massive, star-poor HI disk that is perpendicular to the disk of the central void galaxy. No optical counterpart to the HI disk has been found, even though the central galaxy is actively forming stars. The ring reveals a regular rotation pattern.

The galaxy is located within a what looks like a tenuous wall in between two large roundish voids. The central optical disk is strongly inclined with respect to the surrounding wall ( $\sim 60^{\circ}-70^{\circ}$ ). The unique void environment forces a reappraisal of the traditionally assumed formation mechanisms for such polar ring galaxies, by a close interaction or merger. Its existence may point to a slow HI accretion dictated by the unique environment, possibly at the crossing point of the outflow from the two voids.

## 5.3. Missing Void Dwarfs: $\Lambda$ CDM challenged?

With respect to their spatial distribution, void galaxies are found to display a significant luminosity dependence. The consensus is that there is a good statistical agreement between theory and observation of the large voids defined by  $L^*$  galaxies 51,18,46,108. The observed density contrast of bright galaxies in large voids, around 1/10 of the cosmic mean 50,51, is consistent with theoretical predictions.

However, conflicts arise when we look at the distribution and properties of lower luminosity/mass objects. From optical and HI surveys, ref. 57 found that the density of faint ( $-18 < M_B < -12$ ) galaxies is only 1/100 that of the mean. This forms a marked contrast to the prediction by high-resolution  $\Lambda {\rm CDM}$  simulations that voids have a density of low mass ( $10^9 {\rm M}_{\odot} < {\rm M} < 10^{11} {\rm M}_{\odot}$ ) halos that is 1/10 that of the cosmic mean  $^{111,46,107}$ .

The dearth of dwarf and/or low surface brightness void galaxies represents a major challenge for the standard cosmological view of galaxy formation. The simplest models of galaxy formation  $^{67}$  predict that voids would be filled with galaxies of low luminosity, or galaxies of some other uncommon nature  $^{48}$ . Ref. 78 pointed out that the observed salient absence of dwarf galaxies in nearby voids could possibly involve strong ramifications for the viability of the  $\Lambda$ CDM cosmology on small scales. Branded with the name *void-phenomenon*, the issue has been marked as a "a crisis for the CDM model" since Peebles strongly emphasized the notion that nearby voids do NOT appear to contain the expected population of dwarf and/or

low surface brightness galaxies.

Various processes and influences have been forwarded as an explanation for the missing void dwarfs within the context of existing galaxy formation theories. These involve environmental properties of dark matter halos and astrophysical processes, ranging from supplementary baryonic physical processes and radiation feedback processes.

The nature of the environmental influence on the formation of halos has been addressed in a variety of studies. High-resolution simulations now clearly predict dependence of the shape, concentration, spin, and mean age of formation of halos on their environment <sup>98,31,112,43,1,41</sup>, particularly so for lower mass halos. Because the mass function of halos shifts to lower masses in voids these effects should be most noticeable among void galaxies <sup>34,33</sup>. Ref. 30 and ref. 108 modelled the dependence of the properties of galaxies on the halos they inhibit to infer the properties of voids in the galaxy distribution. According to ref. 108, halo models would explain away the void phenomenon. However, the implied spatial segregation between galaxies of different luminosities in and near voids does not bear much resemblance to reality. The issue still seems far from solved and progress will depend largely on insights offered by new observational data.

Amongst the most plausible astrophysical explanations for the absence of dwarfs in voids is the ionizing influence of the UV background in suppressing the star forming capacity of low mass halos <sup>4</sup>. However, ref. 46 showed that these effects would not explain the distribution of dwarf galaxies in voids. Also the suggestion that supernova feedback would be instrumental in evicting gas from the shallow potential wells of the dwarfs does not seem to offer an explanation. Simulations by ref. 103 showed that most internal properties of dwarf galaxies can be reproduced without invoking supernova feedback.

# Acknowledgments

Our voyage along the empty realms of our universe has been made possible by the many inspiring and instructive discussions and keen insights of those who shared the experience along minor or major parts of the journey. In particular Miguel Aragón-Calvo, Joerg Colberg, Jacqueline van Gorkom, Thijs van der Hulst, Vincent Icke, Bernard Jones, Eelco van Kampen, Mark Neyrinck, Jim Peebles, George Rhee, Willem Schaap, Sergei Shandarin, Ravi Sheth, Kathryn Stanonik, Esra Tiğrak and Michael Vogeley, along with Jounghee Lee, have been instrumental in this quest for the void. RvdW is particularly grateful to Changbom Park for the invitation to this wonderful and interesting conference and for the great hospitality at KIAS where preparations for this paper commenced.

#### References

 Aragón-Calvo M.A., Jones B.J.T., van de Weygaert R., van der Hulst J.M., Astrophys. J. 655, L5 (2007)

- 2. Arbabi-Bidgoli S., Müller V., Mon. Not. Roy. Astron. Soc. 332, 205 (2002)
- 3. von Benda-Beckmann A.M., Müller V., Mon. Not. Roy. Astron. Soc. 384, 1189 (2008)
- Benson A.J., Hoyle F., Fernando T, Vogeley M.S., Mon. Not. Roy. Astron. Soc. 340, 160 (2003)
- 5. Bertschinger E., Astrophys. J. **295**, 1 (1985)
- Bertschinger E., Dekel A, Faber S.M., Dressler A., Burstein D., Astrophys. J. 364, 370 (1990)
- Blanton M.R., Eisenstein D., Hogg D.W., Schlegel D.J., Brinkmann J., Astrophys. J. 629, 143 (2005)
- Blumenthal G.R., Da Costa L., Goldwirth D.S., Lecar M., Piran T., Astrophys. J. 388, 324 (1992)
- 9. Bond J.R., Cole S., Efstathiou G., Kaiser N., 1991, Astrophys.J. 379, 440 (1991)
- 10. Bond J.R., Myers S.T., Astrophys. J. Suppl. 103, 1 (1996)
- 11. Bond J.R., Kofman L., Pogosyan D.Yu., Nature 380, 603 (1996)
- Boomsma R., The disk-halo connection in NGC6946 and NGC253. Ph.D. thesis, Groningen University (2007)
- Bothun G.D., Geller M.J., Kurtz M.J., Huchra J.P., Schild R.E., Astrophys. J. 395, 347 (1992)
- Ceccarelli L., Padilla N.D., Valotto C., Lambas D.G, Mon. Not. Roy. Astron. Soc. 373, 1440 (2006)
- 15. Chincarini G., Rood H.J., Nature 257, 294 (1975)
- Colberg J.M., Sheth R.K., Diaferio A., Gao L., Yoshida N., Mon. Not. Roy. Astron. Soc. 360, 216 (2005b)
- 17. Colless M., et al., astro-ph/0306581 (2003)
- Conroy C., Newman J.A., Davis M., Coil A.K., Yan R., Cooper M.C., Gerke B.F., Faber S.M., Koo D.C., Astrophys. J. 635, 990 (2005)
- 19. Croton D.J., Farrar G.R., Mon. Not. Roy. Astron. Soc. 386, 2285 (2008)
- 20. Dekel A., Bertschinger E., Faber S.M., *Astrophys. J.* **364**, 349 (1990)
- 21. Dekel A., Ann. Rev. Astron. Astrophys. 32, 371 (1994)
- 22. Dekel A., Rees M.J., Astrophys. J. 433, L1 (1994)
- 23. Desjacques V., Mon. Not. Roy. Astron. Soc., in press (2007)
- Dubinski J., da Costa L.N., Goldwirth D.S., Lecar M., Piran T., Astrophys. J. 410, 458 (1993)
- 25. Einasto J., Joeveer M., Saar E., Nature, 283, 47 (1980)
- 26. Eisenstein D.J., Loeb A., Astrophys. J. 439, 520 (1995)
- 27. El-Ad H., Piran T., da Costa L.N., Astrophys. J. 462, L13 (1996)
- 28. El-Ad H., Piran T., Astrophys. J. 491, 421 (1997)
- Erdoğdu P., Huchra J.P., Lahav O., Colless M., Cutri R.M., Falco E., George T., Jarrett T., Jones D.H., Kochanek C.S., Macri L., Mader J., Martimbeau N., Pahre M., Parker Q., Rassat A., Saunders W., Mon. Not. Roy. Astron. Soc. 368, 1515 (2006)
- 30. Furlanetto S.R., Piran T., Mon. Not. Roy. Astron. Soc. 366, 467 (2006)
- 31. Gao L., Springel V., White S.D.M., Mon. Not. Roy. Astron. Soc. 363, L66 (2005)
- 32. Giovanelli R., arXiv:0802.2100v1 (2008)
- 33. Goldberg D.M., Vogeley M.S., Astrophys. J. 605, 1 (2004)
- Gottlöber S., Łokas E.L., Klypin A., Hoffman Y., Mon. Not. Roy. Astron. Soc. 344, 715 (2003)
- 35. Granett B.R., Neyricnk M.C., Szapudi I., Astrophys. J. 683, 99 (2008)
- 36. Granett B.R., Neyricnk M.C., Szapudi I., Astrophys. J., subm., arXiv:0812.1025 (2008)
- 37. Gregory S.A., Thompson L.A., Astrophys. J. 222, 784 (1978)
- 38. Grogin N.A., Geller M.J., Astron. J. 118, 256 (1999)

- 26 Rien van de Weijgaert
- 39. Grogin N.A., Geller M.J., Astron. J. 119, 32 (2000)
- 40. Gunn J.E., Gott J.R., Astrophys. J. 176, 1 (1972)
- Hahn O., Porciani C., Carollo M., Dekel A., Mon. Not. Roy. Astron. Soc. 375, 489 (2007)
- 42. Hamilton A.J.S., Mon. Not. Roy. Astron. Soc. 322, 419 (2001)
- Harker G., Cole S., Helly J., Frenk C.S., Jenkins A., Mon. Not. Roy. Astron. Soc. 367, 1039 (2006)
- 44. Heath D.J., Mon. Not. Roy. Astron. Soc. 179, 351 (1977)
- 45. Heath Jones D. et al., Mon. Not. Roy. Astron. Soc. 355, 747 (2004)
- Hoeft M., Yepes G., Gottlöber S., Springel W., Mon. Not. Roy. Astron. Soc. 371, 401 (2006)
- 47. Hoffman Y., Shaham J., Astrophys. J. 262, L23 (1982)
- 48. Hoffman Y., Silk J., Wyse R.F.G., Astrophys. J. 388, L13 (1992)
- 49. Hoyle F., Vogeley M., Astrophys. J. 566, 641 (2002)
- 50. Hoyle F., Vogeley M., Astrophys. J. 580, 663 (2002)
- 51. Hoyle F., Vogeley M., Astrophys. J. 607, 751 (2004)
- Huchra J., et al., in: Nearby Large-Scale Structures and the Zone of Avoidance, ASP Conf. Ser. Vol. 239, eds. K.P. Fairall, P.A. Woudt (Astron. Soc. Pac., San Francisco), p. 135 (2005)
- 53. Hunt P., Sarkar S., Mon. Not. Roy. Astron. Soc., subm., arXiv:0807.4508v3 (2008)
- 54. Icke V., Astron. Astrophys. 27, 1 (1973)
- 55. Icke V., Mon. Not. Roy. Astron. Soc. 206, 1P (1984)
- Karachentseva V.E., Karachentsev I.D., Richter G.M., Astron. Astrophys. 135, 221 (1999)
- Karachentsev I.D., Karachentseva V.E., Huchtmeier W.K., Makarov D.I., Astron. J. 127, 2031 (2004)
- 58. Kauffmann G., Fairall A.P., Mon. Not. Roy. Astron. Soc. 248, 313 (1991)
- Kauffmann G., Colberg J.M., Diaferio A., White S.D.M., Mon. Not. Roy. Astron. Soc. 303, 188 (1999)
- Kirshner R.P., Oemler A., Schechter P.L., Shectman S.A., Astrophys. J. 248, L57 (1981)
- Kirshner R.P., Oemler A., Schechter P.L., Shectman S.A., Astrophys. J. 314, 493 (1987)
- Kraan-Korteweg R.C., Shafi N., Koribalski B., Staveley-Smith L., Buckland P., Henning P.A., Fairall A.P., arXiv:0719.1795v1 (2007)
- 63. Kuhn B., Hopp U., Elsässer H., Astron. Astrophys. 318, 405 (1997)
- 64. Lahav O., Suto Y., Living Reviews in Relativity 7, 82pp. (2004)
- 65. de Lapparent V., Geller M.J., Huchra J.P., Astrophys. J. 302, L1 (1986)
- 66. Lee J., Park D., Phys. Rev. Lett, subm, arXiv:0704.0881L (2007)
- 67. Little B., Weinberg D.H., Mon. Not. Roy. Astron. Soc. 267, 605 (1994)
- 68. Martel H., Wasserman I., Astrophys. J. 348, 1 (1990)
- Martino M.C., Sheth R.K., Mon. Not. Roy. Astron. Soc., subm., arXiv:0901.0757v1 (2009)
- 70. Mathis H., White S.D.M., Mon. Not. Roy. Astron. Soc. 337, 1193 (2002)
- 71. Padilla N.D., Ceccarelli L., Lambas D.G., Mon. Not. Roy. Astron. Soc. 363, 977
- 72. Palmer P.L, Voglis N., Mon. Not. Roy. Astron. Soc. 205, 543 (1983)
- Park C., Choi Y.-Y., Vogeley M.S., Gott J.R., Blanton M.R., Astrophys. J. 658, 898 (2007)
- 74. Park D., Lee J., Phys. Rev. Lett. 98, 081301 (2007)
- 75. Patiri S.G., Betancort-Rijo J.E., Prada F., Klypin A., Gottlöber S., Mon. Not. Roy.

- Astron. Soc. 369, 335 (2006a)
- Patiri S.G., Prada F., Holtzman J., Klypin A., Betancort-Rijo J.E., Mon. Not. Roy. Astron. Soc. 372, 1710 (2006b)
- 77. Peebles P. J. E., The large-scale structure of the universe, (Princeton University Press) (1980)
- 78. Peebles P.J.E., Astrophys. J. **557**, 495 (2001)
- 79. Platen E., Segmenting the Universe. M.Sc. thesis, Groningen University (2005)
- Platen E., van de Weygaert R., Jones B.J.T., Mon. Not. Roy. Astron. Soc. 380, 551 (2007)
- 81. Platen E., van de Weygaert R., Jones B.J.T., Mon. Not. Roy. Astron. Soc. 387, 128 (2008)
- 82. Platen E., van de Weygaert R., Mon. Not. Roy. Astron. Soc., in prep. (2009)
- 83. Plionis M., Basilakos S., Mon. Not. Roy. Astron. Soc. **330**, 399 (2002)
- 84. Popescu C.C., Hopp U., Elsässer H., Astron. Astrophys. 325, 881 (1997)
- 85. Press W.H., Schechter P., Astrophys. J. 187, 425
- 86. Regős E., Geller M.J., Astrophys. J. **373**, 14 (1991)
- 87. Rojas R.R., Vogeley M.S., Hoyle F., Brinkmann J., Astrophys. J. 617, 50 (2004)
- 88. Rojas R.R., Vogeley M.S., Hoyle F., Brinkmann J., Astrophys. J. **624**, 571 (2005)
- 89. Rudnick L., Brown S., Williams L.R., Astrophys. J. 671, 40 (2007)
- 90. Ryden B.S., Melott A.L., Astrophys. J. 470, 160 (1996)
- 91. Sahni V., Sathyaprakash B.S., Shandarin S.F., Astrophys. J. 431, 20 (1994)
- 92. Sahni V., Shandarin S.F., Mon. Not. Roy. Astron. Soc. 282, 641 (1996)
- 93. Schaap W. E., the Delaunay Tessellation Field Estimator. Ph.D. thesis, Groningen University (2007)
- 94. Schaap W. E., van de Weygaert R., Astron. Astrophys. 363, L29 (2000)
- 95. Shandarin S., Feldman H.A., Heitmann K., Habib S., *Mon. Not. Roy. Astron. Soc.* **376**, 1629 (2006)
- 96. Sheth R.K., Mon. Not. Roy. Astron. Soc. 300, 1057 (1998)
- 97. Sheth R. K., van de Weygaert R., Mon. Not. Roy. Astron. Soc. 350, 517 (2004)
- 98. Sheth R. K., Tormen G., Mon. Not. Roy. Astron. Soc. **329**, 61 (2002)
- Springel V., White S.D.M., Jenkins A., Frenk C.S., Yoshida N., Gao L., Navarro J., Thacker R., Croton D., Helly J., Peacock J.A., Cole S., Thomas P., Couchman H., Evrard A., Colberg J.M., Pearce F., *Nature* 435, 629 (2005)
- Stanonik K., Platen E., Aragón-Cal vo M. A., van Gorkom J.H., van de Weygaert R., van de Hulst J.M., Peebles P.J.E., Astrophys. J. Lett, in press (2009)
- Stanonik K., Platen E., Aragón-Calvo M. A., van Gorkom J.H., van de Weygaert R., van de Hulst J.M., Peebles P.J.E., Astrophys. J., in prep. (2009)
- Szomoru A., van Gorkom J.H., Gregg M.D., Strauss M.A., Astron. J. 111, 2150 (1996)
- 103. Tassis K., Kravtsov A.V., Gnedin N.Y., Astrophys. J. 672, 888 (2008)
- 104. Tegmark M., SDSS collaboration, Astrophys. J. 606, 702 (2004)
- 105. Tikhonov A.V., Karachentsev I.D., Astrophys. J. 653, 969 (2006)
- 106. Tikhonov A.V., Klypin A., arXiv:0708.2348v1 (2007)
- 107. Tikhonov A.V., Klypin A., Mon. Not. Roy. Astron. Soc., in press, arXiv:0807.0924v2 (2009)
- 108. Tinker J.L., Conroy C., Astrophys. J. **691**, 633 (2009)
- Tully R.B., Shaya E.J., Karachentsev I.D., Courtois H., Kocevski D.D., Rizzi L., Peel A., Astrophys. J. 676, 184 (2008)
- 110. Vogeley M., et al., Astrophys. J., in prep. (2009)
- 111. Warren M.S., Abazajian K., Holz D.E., Teodor L., Astrophys. J. 646, 881 (2006)

- 28 Rien van de Weijgaert
- 112. Wechsler R.H., Zentner A.R., Bullock J.S., Kravtsov A.V., Allgood B., Astrophys. J. 652, 71 (2006)
- 113. Wegner G., Grogin N.A., Astron. J. 136, 1 (2008)
- 114. van de Weygaert R., Voids and the Geometry of Large Scale Structure. Ph.D. thesis, Leiden University (1991)
- 115. van de Weygaert R., van Kampen E., Mon. Not. Roy. Astron. Soc. 263, 481 (1993)
- 116. van de Weygaert R., Schaap W.E, in *Data Analysis in Cosmology*, Lecture Notes in Physics **665**, 291-413, eds. V. Martínez et al. (Springer-Verlag, 2009)
- 117. White S.D.M., Silk J., Astrophys.J. 231, 1 (1979)
- Willick J.A., Courteau S., Faber S.M., Burstein D., Dekel A., Strauss M.A., Astrophys. J. Suppl. 109, 333 (1997)