arXiv:0911.2848v2 [quant-ph] 23 Mar 2010

Experimental investigation of classical and quantum correlations under decoherence

Jin-Shi Xu, Xiao-Ye Xu, Chuan-Feng Li*, Cheng-Jie Zhang, Xu-Bo Zou[†], and Guang-Can Guo

Key Laboratory of Quantum Information, University of Science and Technology of China,

CAS, Hefei, 230026, People's Republic of China

(Dated: October 29, 2018)

It is well known that many operations in quantum information processing depend largely on a special kind of quantum correlation, that is, entanglement. However, there are also quantum tasks that display the quantum advantage without entanglement. Distinguishing classical and quantum correlations in quantum systems is therefore of both fundamental and practical importance. In consideration of the unavoidable interaction between correlated systems and the environment, understanding the dynamics of correlations would stimulate great interest. In this study, we investigate the dynamics of different kinds of bipartite correlations in an all-optical experimental setup. The sudden change in behaviour in the decay rates of correlations and their immunity against certain decoherences are shown. Moreover, quantum correlation is observed to be larger than classical correlation, which disproves the early conjecture that classical correlation is always greater than quantum correlation. Our observations may be important for quantum information processing.

PACS numbers: 03.67.Yz, 42.50.Xa, 03.65.Ud

I. INTRODUCTION

Correlations, including classical and quantum parts, are crucial in science and technology. Although many operations in quantum information processing largely depend on a special kind of quantum correlation, that is, entanglement [1], there are quantum tasks that display the quantum advantage without entanglement [2– 4], and some of these have been verified experimentally [5]. Distinguishing classical and quantum correlations is therefore of both fundamental and practical importance. Many theoretical studies have been conducted in this direction [6–14]. Among them, quantifying the quantumness of correlations with quantum discord [7] has received great attention [4, 5, 15–26].

In the field of quantum information, for a bipartite system ρ_{AB} , it is widely accepted that quantum mutual information measures its total correlations [12, 27] defined as $\mathcal{I}(\rho_{AB}) = S(\rho_A) + S(\rho_B) - S(\rho_{AB})$ [28], where ρ_A and ρ_B are the reduced-density matrices of ρ_{AB} . $S(\rho) =$ $-\operatorname{tr}(\rho \log_2 \rho)$ in the von Neumann entropy. Depending on the maximal information gained for ρ_{AB} with measurement on one of the subsystems, classical correlation (\mathcal{C}) [6] is defined as $\mathcal{C}(\rho_{AB}) \equiv \max_{B_j^{\dagger} B_j} [S(\rho_A) - \sum_j q_j S(\rho_A^j)]$

, where $B_j^{\dagger}B_j$ is a positive-operator-valued measure performed on the subsystem *B* and $q_j = \text{tr}_{AB}(B_j\rho_{AB}B_j^{\dagger})$. $\rho_A^j = \text{tr}_B(B_j\rho_{AB}B_j^{\dagger})/q_j$ is the postmeasurement state of *A* after obtaining the outcome *j* on the particle *B*. Quantum correlation is therefore given by $\mathcal{Q}(\rho_{AB}) =$ $\mathcal{I}(\rho_{AB}) - \mathcal{C}(\rho_{AB})$. In such a case, \mathcal{Q} is just identical to quantum discord with a definition based on the distinction between classical information theory and quantum information theory [7], which can be further distributed into entanglement and the additional quantum correlation (non-entanglement quantum correlation) [29].

Because of the unavoidable interaction between a quantum system and its environment, understanding the dynamics of different kinds of correlations has stimulated great interest. Some studies have focused on the comparison between the dynamics of quantum discord and entanglement under both Markovian [19] and Non-Markovian [21, 22] environments. Their behaviours have been shown to be very different, and the quantum discord is more robust against decoherence than entanglement in the Markovian evolution [19]. Recently, several peculiar properties in the dynamics of classical and quantum correlations have also been shown with the present of Markovian noise [23, 24], in which the decay rates of correlations may exhibit sudden changes in behaviour [23] and the bipartite quantum correlation may completely disappear without being transferred to the environment [24].

In this study, we experimentally investigate the dynamics of classical and quantum correlations between biqubit systems in a one-sided phase-damping channel. The sudden changes in behaviours in the decay rates of classical and quantum correlations are shown in an alloptical experimental setup, in which the dephasing environment is simulated by birefringent quartz plates. Classical and quantum correlations are observed to remain unaffected under certain decoherence areas. Moreover, quantum correlation is shown to be larger than classical correlation during the dynamics of a special input state, which contradicts the early conjecture that classical correlation is always greater than quantum correlation [30]. Our observations may have important roles in quantum information processing.

^{*}email: cfli@ustc.edu.cn

[†]email: xbz@ustc.edu.cn

II. RESULTS

Theoretical schemes. Consider a two-level quantum system S with lower and upper states $|0\rangle_S$ and $|1\rangle_S$ under the action of a phase-damping environment E ($|0\rangle_E$ is the initial state). The interaction quantum map can be written as [31]

$$\begin{aligned} |0\rangle_{S} \otimes |0\rangle_{E} &\to \sqrt{1-p} |0\rangle_{S} \otimes |0\rangle_{E} + \sqrt{p} |0\rangle_{S} \otimes |1\rangle_{E}, \\ |1\rangle_{S} \otimes |0\rangle_{E} &\to \sqrt{1-p} |1\rangle_{S} \otimes |0\rangle_{E} + \sqrt{p} |1\rangle_{S} \otimes |2\rangle_{E}(1) \end{aligned}$$

Under such a uniquely quantum mechanical noise process, the system S remains in the initial state with the probability p of scattering the environment to its excited state $|1\rangle_E$ if S is in state $|0\rangle_S$ and to $|2\rangle_E$ if S is in state $|1\rangle_S$. It physically describes, for instance, the case when a photon scatters randomly in a fibre. The coherence of S degrades exponentially, and $p = 1 - \exp(-\Gamma t)$, where Γ is the decay rate. When it extends to the case of bipartite systems coupling with this environment, the decoherence-free states [32] and the phenomenon of entanglement collapse and revival [33] have been demonstrated.

When an initial state $\rho_{AB} = a|\Phi^+\rangle\langle\Phi^+|+b|\Phi^-\rangle\langle\Phi^-|+c|\Psi^+\rangle\langle\Psi^+|+d|\Psi^-\rangle\langle\Psi^-|$, with $|\Phi^\pm\rangle = 1/\sqrt{2}(|00\rangle \pm |11\rangle)$ and $|\Psi^\pm\rangle = 1/\sqrt{2}(|01\rangle \pm |10\rangle)$ representing the four Bell states and a+b+c+d=1, evolves in the phase-damping channel given by equation (1), its off-diagonal elements decay exponentially according to the previous analysis. Because $S(\rho_A) = S(\rho_B) = 1$, the total correlation is calculated as

$$\mathcal{I}(\rho_{AB}) = 2 + \sum_{j=1}^{4} \lambda_j \log_2 \lambda_j, \qquad (2)$$

where λ_j is the four eigenvalues of the final density matrix. To calculate the classical correlation [6], the state in mode *B* is projected into $|l\rangle = \cos \theta |0\rangle + \sin \theta e^{i\phi} |1\rangle$ to get the minimal conditional entropy of subsystem *A*, where $0 \leq \theta \leq \pi$ and $0 \leq \phi \leq 2\pi$. In the biqubit case, the projective measurement is the positive-operator-valued measure to maximize $C(\rho_{AB})$ [34], which is expressed as [23]

$$C(\rho_{AB}) = S(\rho_A) - \min_{\theta,\phi} [S(\rho_A^l)] = \frac{1-\eta}{2} \log_2(1-\eta) + \frac{1+\eta}{2} \log_2(1+\eta), \quad (3)$$

 $S(\rho_A^l)$ represents the conditional entropy of A with projecting B in $|l\rangle$ and $\eta = \max\{|\alpha|, |\beta|, |\gamma|\}$ with $\alpha = (1-p)(a-b+c-d), \ \beta = (1-p)(c-d-a+b)$ and $\gamma = a+b-c-d$. The quantum correlation is therefore given by

$$\mathcal{Q}(\rho_{AB}) = 2 + \sum_{j=1}^{4} \lambda_j \log_2 \lambda_j - \mathcal{C}(\rho_{AB}).$$
(4)

Experimental demonstration of the dynamics of correlations. Photon qubits with polarization encoded as the information carriers have been widely used to implement different quantum information processing procedures [1]. The coupling between photon polarization and frequency modes in a birefringent environment leads to dephase by a trace-over frequency [35], which simulates the decoherence effect in equation (1). Here, we encode the horizontal (H) and vertical (V) polarizations of a photon as $|0\rangle_S$ and $|1\rangle_S$ of a qubit and pass the polarization-entangled photons through one-sided controllable quartz plates to investigate the dynamics of different kinds of correlations.

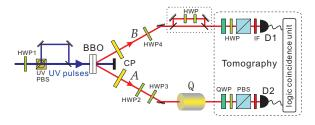


FIG. 1: (Color online). Experimental setup. Ultraviolet (UV) pulses are divided into two parts by the ultraviolet polarization beam splitter (UV PBS). The relative power between them can be changed by a half-wave plate (HWP1). Entangled photon pairs are prepared by spontaneous parametric down conversion by pumping the two adjacent crystals (β -barium borate, BBO). Quartz plates (CP) are used to compensate the birefringence of down conversion photons, both of which then pass through half-wave plates (HWP2 and HWP4) with the optic axes set at 22.5° . The photon in mode A further passes through a half-wave plate (HWP3) with the optic axis set as horizontal to prepare the required mixed state. The dephasing environment is simulated by quartz plates (Q) with thickness L. An unbalanced Mach-Zehnder device in the dotted pane with the reflective part further passing through two half-wave plates (HWP) is inserted into mode B to prepare another initial mixed state. Quarter-wave plates (QWP), half-wave plates (HWP), and polarization beam splitters (PBS) are used in each mode to set the detecting bases for implementing state tomography. Single photon detectors equipped with interference filters (IF) are used to detected these two photons.

Figure 1 shows our experimental setup. Ultraviolet pulses are frequency doubled from a mode-locked Ti:sapphire laser with wavelength centred at 780 nm, with a 130 fs pulse width and a 76 MHz repetition rate. They are distributed into two paths by an ultraviolet polarization beam splitter, which transmits 45° linearly polarized photons $(1/\sqrt{2}(H+V))$ and reflects -45° linearly polarized photons $(1/\sqrt{2}(H-V))$. The relative power between these two paths can be changed easily by a half-wave plate (HWP1), and the time difference between them is about 6 ns. They then combine again by a beam splitter, and both pump two identically cut type-I β -barium borate crystals, with their optic axes aligned in mutually perpendicular planes, to produce polarizationentangled photon pairs [36]. After compensating the birefringence effect between H and V with quartz plates (CP), the short pump beam produces the maximally entangled state $|\Phi^+\rangle$, whereas the long pump beam produces $|\Phi^-\rangle$.

Two HWPs (HWP2 and HWP4), with the optic axes set to 22.5°, can change H into $1/\sqrt{2}(H+V)$ and V into $1/\sqrt{2}(H-V)$. The HWP (HWP3) with the optic axis set as horizontal in mode A is used to introduce π -phase between H and V. As our detection traces over the time difference between these two production processes, as has been shown earlier [37, 38], the prepared state becomes

$$\rho_{AB} = b|\Phi^{-}\rangle\langle\Phi^{-}| + d|\Psi^{-}\rangle\langle\Psi^{-}|, \qquad (5)$$

where b is determined by the relative power between these two pump beams and b+d = 1. Then the photon in mode A with frequency distribution $f(\omega)$ passes through the dephasing channel, which is stimulated by quartz plates (Q) with the optic axis set to be horizontal and with a thickness of L. Therefore, the decoherence parameter $\kappa = \int f(\omega) \exp(i\tau\omega) d\omega$ imposes on the off-diagonal elements of equation (5), where $\tau = L\Delta n/c$, with c representing the vacuum velocity of the photon and Δn is the difference between the indices of refraction of H and V. In this case, we get that $p = 1 - |\kappa|$ in equation (1).

An unbalanced Mach-Zehnder device in the dotted pane, which further separates the photon into long and short paths, is inserted into mode B to prepare another input state. The long path in the dotted pane contains a HWP with the optic axis set at 45° and another HWP with the optic axis set as horizontal. The time difference between these two paths is much larger than the coherent time of the photon and less than the coincidence window of the logic circuit (at about 3 ns). As a result, the prepared state becomes

$$\rho = dR |\Phi^+\rangle \langle \Phi^+| + b(1-R) |\Phi^-\rangle \langle \Phi^-| + bR |\Psi^+\rangle \langle \Psi^+| + d(1-R) |\Psi^-\rangle \langle \Psi^-|, \qquad (6)$$

where R is the effective total reflectivity of the two partial reflecting mirrors in the dotted pane. The photon in mode A then further passes through the dephasing channel. Finally, the evolved state is reconstructed by tomography. Quarter-wave plates, HWPs and polarization beam splitters are used in each mode to set the usual 16 measurement bases [39]. These two photons are detected by single-photon detectors equipped with 3 nm (full width at half maximum) interference filters.

Figure 2 shows the correlation dynamics of input state (5) with b = 0.75 in the phase-damping channel. Theoretically, the minimum of conditional entropy $S(\rho_A^l)$ in mode A is obtained by projecting the photon in mode B onto $|l\rangle = \cos \theta |H\rangle + \sin \theta e^{i\phi} |V\rangle$, with optimization over the angles θ and ϕ . In our experiment, we measured $S(\rho_A^l)$ as a function of θ with $\phi = 0$ in different thickness of quartz plates, as shown in Fig. 2a. We found that the minimum value of $S(\rho_A^l)$ is obtained with $\theta = 45^\circ$ at about $L < 138\lambda_0$ and $\theta = 0^\circ$ at about $L \ge 138\lambda_0$

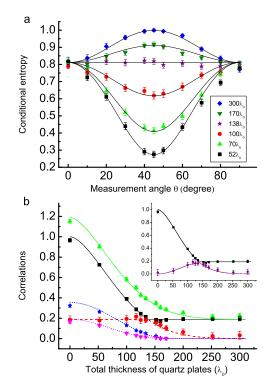


FIG. 2: (Color online). The correlation dynamics of input state (5) with b = 0.75. (a) The values of conditional entropy $S(\rho_A^l)$, with photons evolving in different thickness of quartz plates (L), as a function of the measurement angle θ in mode B. (b) The dynamics of correlations. Green upward-pointing triangles, black squares, red dots, blue stars and magenta downward-pointing triangles represent experimental results of $\mathcal{I}, \mathcal{C}, \mathcal{Q}, En$ and Rn with the green solid line, black solid line, red dashed line, blue dotted line and magenta dotted line representing the corresponding theoretical predictions. Nonentanglement quantum correlation (\mathcal{D}) is further compared with \mathcal{C} in the inset (the x axis represents the total thickness of quartz plates and the y axis denotes different kinds of correlations). Purple dots represent the experimental results of \mathcal{D} and the purple dotted line is the corresponding theoretical prediction. Error bars correspond to counting statistics. $\lambda_0 = 0.78 \ \mu m.$

 $(\lambda_0 = 0.78 \ \mu \text{m} \text{ is the central wavelength of the photon}),$ which agree well with theoretical predictions (solid lines) [23]. This implies that there is a sudden change in behavior in the decay rate of \mathcal{C} according to equation (3). The dynamics of total correlation (\mathcal{I}) , classical correlation (\mathcal{C}) and quantum correlation (\mathcal{Q}) are shown in Fig. 2b. We find that \mathcal{C} (black squares) decay monotonically at $L < 138\lambda_0$, and then remains constant at $L \ge 138\lambda_0$, which agrees with Fig. 2a. Such immunity of classical correlation against decoherence implies an operational way to compute classical and quantum correlations [23]. In contrast, \mathcal{Q} (red dots) behaves in the opposite manner; it remains constant at $L < 138\lambda_0$ and decays monotonically at $L \geq 138\lambda_0$. C and Q overlap at the specific thickness of about $L = 138\lambda_0$. It is interesting to observe the "decoherence-free" area of quantum correlation, which is

due to the equal decay rate of \mathcal{I} and \mathcal{C} . This phenomenon is later shown explicitly in theory by Mazzola *et al.* [40]. It may have important applications for those quantum information protocols using only quantum correlation. We can see that \mathcal{I} (green upward-pointing triangles) decays exponentially all the time, which is consistent with the continuous dynamics of quantum mutual information according to equation (2). The green solid line, black solid line and red dashed line are the corresponding theoretical predictions of the total, classical and quantum correlations. Error bars correspond to counting statistics.

The dynamics of entanglement is also shown in Fig. 2b, which is both characterized by the entanglement of formation (En) [41] and the relative entropy of entanglement (Rn) [42] (the analytical expressions of both characterizations in our case are given in Methods). The blue stars in Fig. 2b are the experimental results of En and the blue dotted line is the corresponding theoretical prediction. The value of entanglement is set to 0 at a thickness of about $L = 173\lambda_0$, which shows the phenomenon of entanglement sudden death [43], whereas the magenta downward-pointing triangles are the experimental results of Rn. Because the final state in our experiment can be transformed into a Bell-diagonal form, with a local unitary operation that does not change its entanglement, the analytical expressions of Rn (see Methods) are used to give the theoretical prediction, which is represented by the magenta dotted line. Although the En is larger than the relative Rn at the beginning of evolution, they suffer from sudden death at the same thickness, thereby confirming their self-consistence. We can see that quantum correlations can be smaller or larger than the En during evolution. Specifically, quantum correlation decays exponentially, whereas entanglement disappears completely at the thickness of $L > 173\lambda_0$. This confirms the early prediction that quantum discord is more robust against decoherence than entanglement [19, 20]. Because the relative Rn is on the equal footing of other measures of correlations in the form of entropy [29], it is not always larger than quantum correlations, as verified by our experimental results. The inset in Fig. 2b further compares non-entanglement quantum correlation defined as $\mathcal{D} = \mathcal{Q} - Rn$ [29] with classical correlation. Purple dots are the experimental results of \mathcal{D} , with the purple dotted line representing theoretical prediction. Because of the sudden change in behaviour of \mathcal{Q} , the decay rate of \mathcal{D} also suffers from sudden changes and we find that $\mathcal{D} < \mathcal{C}$.

Another kind of correlation dynamics is shown in Fig. 3, in which the sudden change behaviour disappears. The input state is obtained by equation (5) with b = 0.5 (the separated state, Fig. 3, top panel) and b = 1 (the maximally entangled state, Fig. 3, bottom panel). The minimum of $S(\rho_A^l)$ is gotten with $\theta = 45^{\circ}$ in Fig. 3 (top panel) and $\theta = 0^{\circ}$ in Fig. 3 (bottom panel) ($\phi = 0$) [23]. The Green upward-pointing triangles, black squares and red dots represent the experimental results of \mathcal{I} , \mathcal{C} and \mathcal{Q} , respectively. The quantum correlation in Fig. 3 (top panel) remains at 0 and the total correlation is equal

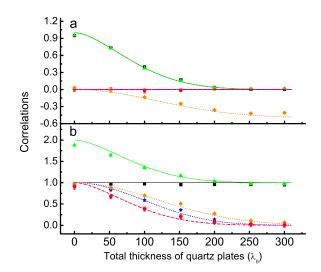


FIG. 3: (Color online). The correlation dynamics of input state (5) with b = 0.5 (top panel) and b = 1 (bottom panel). Green upward-pointing triangles, black squares and red dots represent the experimental results of \mathcal{I} , \mathcal{C} and \mathcal{Q} , respectively. The green solid line, black solid line and red dashed line are the corresponding theoretical predictions. En (blue stars) is shown for comparison, with the blue dotted line representing the corresponding theoretical prediction. Orange diamonds represent the experimental results of Λ and the orange dotted line is the theoretical prediction. $\Lambda < 0$ in **a** and En is set to 0 (blue stars are not shown). Rn (magenta downward-pointing triangles) is also shown in **b** with the magenta dotted line representing the corresponding theoretical prediction, which completely overlaps with quantum correlation. Error bars correspond to counting statistics.

to the classical correlation, both of which decay monotonically. Figure 3 (bottom panel) shows another case in which classical correlation remains at 1 and quantum correlation decays exponentially. Compared with the dynamics of entanglement En (blue stars), we find that entanglement also remains at 0, as shown in Fig. 3 (top panel) (experimental results not shown), which is equal to \mathcal{Q} there, whereas it is larger than \mathcal{Q} during evolution, as shown in Fig. 3 (bottom panel). Orange diamonds represent the value of Λ (if $\Lambda \geq 0$, it represents the quantity of concurrence [44]; see Methods), which also decays exponentially. The value of En is set to 0 when $\Lambda < 0$ according to its definition. The relative Rn (magenta downward-pointing triangles) is also shown in Fig. 3. It remains constant at 0, as shown in Fig. 3 (top panel) (experimental results not shown) and then decays exponentially, as shown in Fig. 3 (bottom panel). Rn completely overlaps with quantum correlation in both cases, and the non-entanglement quantum correlation reads at 0. The experimental results agree well with the corresponding theoretical predictions.

We further show an interesting case in which Q can be larger than C. In this case, the dotted pane is inserted into mode B, as shown in Fig. 1 and the initial



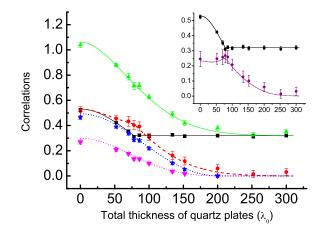


FIG. 4: (Color online). The correlation dynamics of input state (6) with b = 0.9 and R = 0.9. Green upward-pointing triangles, black squares, red dots, blue stars and magenta downward-pointing triangles represent the experimental values of $\mathcal{I}, \mathcal{C}, \mathcal{Q}, En$ and Rn, respectively. The green solid line, black solid line, red dashed line, blue dotted line and magenta dotted line are the corresponding theoretical predictions. The inset (the x axis represents the total thickness of quartz plates and the y axis denotes different kinds of correlations) shows the comparison of \mathcal{D} (purple dots) with \mathcal{C} . The purple dotted line is the theoretical prediction of \mathcal{D} . Error bars correspond to counting statistics.

input state is given by equation (6). We set b = 0.9 and R = 0.9 to maximize the value of Q - C. Fig. 4 shows our experimental results. The total correlation (green upward-pointing triangles) decays exponentially, whereas the classical (black squares) and quantum (red dots) correlations exhibit sudden changes in behaviour in their decay rates at about $L = 78\lambda_0$. After this special thickness, the classical correlation remains constant and the quantum correlation decays exponentially with a higher decay rate. During the evolution, \mathcal{Q} is observed to be larger than \mathcal{C} at the thickness interval from about $50\lambda_0$ to $90\lambda_0$, within error bars. Such an observation contradicts the early conjecture that $\mathcal{C} \geq \mathcal{Q}$ [30] and it is consistent with previous theoretical predictions [23, 25, 26]. The dynamics of entanglement, which are characterized both by En (blue stars) and Rn (magenta down triangles), are also shown in Fig. 4. Both characterizations suffer from sudden death at the same thickness of about $L = 202\lambda_0$ and the entanglement is set to 0 in the subsequent evolution. The value of the non-entanglement quantum correlations \mathcal{D} (purple dots), which also exhibit a sudden change in the decay rate, is compared with the classical correlation in the inset. We find that entanglement and non-entanglement quantum correlations are always less than the classical correlation in our experiment.

III. DISCUSSION

The classical and quantum correlations considered in this experiment are defined by the one-partition measurement of a bipartite system [6, 7]. In such cases, analytical solutions for classical and quantum correlations have been obtained for some kinds of states with a high symmetry [18, 23, 25]. Although classical and quantum correlations may be generally asymmetric according to the choice of partition to be measured, for states with maximally mixed marginals, they are symmetric under the interchange of the measured side [24]. There is also a quantifier of classical correlation with measurement over both partitions of a bipartite system, which is defined as the maximum classical mutual information [9, 10]. For states with maximally mixed marginals, the definitions of classical and quantum correlations are numerically verified to be equal to that defined with one-side measurement [24]. A thermodynamic approach is also developed to quantify correlations [8, 11]. In particular, the quantum-information deficit is defined to characterize the difference between the information that can be localized with Closed Local Operations and Classical Communications and the total information of the state, and it quantifies the quantumness of correlations [11]. We find that the quantum-information deficit is equal to quantum discord for Bell-diagonal states. On the basis of the idea that classical states can be measured without disturbance, Luo [13] use the measurement-induced disturbance to characterize classical and quantum correlations. Because of the symmetric property of Belldiagonal states, these definitions of correlations used in our experiment also coincide with that defined by Luo's method [14]. Recently, a method to quantify quantum and classical correlations on an equal footing with relative entropy has been proposed [14], and it is applicable to multi-particle systems of arbitrary dimensions. In our case, considering the dynamics of Bell-diagonal states, the one-side definitions of classical and quantum correlations [6, 7] are consistent with those defined by the equal footing method [14]. As a result, for the Bell-diagonal states used in our experiment, all of the above separation methods for classical and quantum correlations are coincident.

Through measuring classical and quantum correlations in multipartite systems, Bennett *et al.* [45] recently introduced three postulates that should be satisfied by any measure or indicator of genuine multipartite correlations. They found that the concept of covariance proposed by Kaszlikowski *et al.* [46] to identify the existence of genuine multipartite correlations does not satisfy two postulates, and they concluded that it cannot be an indicator of the genuine multipartite classical correlations [45]. Because the equal footing method mentioned above can be directly applied to multipartite systems with a unified view of quantum and classical correlations [14], it may inspire insight into current debates.

The relationship between the En and quantum cor-

relation is also interesting. In our experiment, the En is observed to be even larger than quantum correlation in certain areas of evolution. For bipartite systems, it has also been shown that quantum mutual information considered as the measurement of total correlation can be smaller than the En [47, 48], which may occur in the case of particles with dimensions larger than five [48]. Such a contradiction is due to the different frameworks of their definitions. In our case, we can choose the relative Rnto measure entanglement, so as to make it on an equal footing with other measures of correlations in the form of entropy [29].

In conclusion, we have shown the sudden change in behaviour in the decay rates of different kinds of correlations in the two-photon system. Our results show that classical and quantum correlations can remain unaffected under certain decoherence areas, which will play important roles in distinguishing correlations [23] and designing robust quantum protocols based only on quantum correlation. The early conjecture that $C \geq Q$ [30] is disproved by our experimental results. On the other hand, classical correlation is always found to be larger than the entanglement and non-entanglement quantum correlation in the experiment.

IV. METHODS

Analytical expressions of the En and the relative Rn. For biqubit systems, the En can be given by

- M. A. Nielsen and I. L. Chuang, *Quantum Computation and Quantum Information* (Cambridge University Press, Cambridge, England, 2000).
- [2] D. A. Meyer, Phy. Rev. Lett. 85, 2014 (2000).
- [3] D. Kenigsberg, T. Mor, and G. Ratsaby, Quantum Inf. Comput. 6, 606 (2006).
- [4] A. Datta, A. Shaji, and C. M. Caves, Phys. Rev. Lett. 100, 050502 (2008).
- [5] B. P. Lanyon, M. Barbieri, M. P. Almeida, and A. G. White, Phys. Rev. Lett. **101**, 200501 (2008).
- [6] L. Henderson and V. Vedral, J. Phys. A: Math. Gen. 34, 6899 (2001).
- [7] H. Ollivier and W. H. Zurek, Phys. Rev. Lett. 88, 017901 (2001).
- [8] J. Oppenheim, M. Horodecki, P. Horodecki, and R. Horodecki, Phys. Rev. Lett. 89, 180402 (2002).
- [9] B. M. Terhal, M. Horodecki, D. W. Leung, and D. P. DiVincenzo, J. Math. Phys. 43, 4286 (2002).
- [10] D. P. DiVincenzo, M. Horodecki, D. W. Leung, J. A. Smolin, and B. M. Terhal, Phys. Rev. Lett. 92, 067902 (2004).
- [11] M. Horodecki, et al., Phys. Rev. A 71, 062307 (2005).
- [12] B. Groisman, S. Popescu, and A. Winter, Phys. Rev. A 72, 032317 (2005).
- [13] S. Luo, Phys. Rev. A 77, 022301 (2008).
- [14] K. Modi, T. Paterek, W. Son, V. Vedral, and M. Williamson, Phys. Rev. Lett. **104**, 080501 (2010).

the analytical formula [44]

$$En(\rho) = H(\frac{1+\sqrt{1-\Upsilon^2}}{2}) \tag{7}$$

where $H(x) = -x \log_2 x - (1-x) \log_2(1-x)$. Υ is the concurrence, given by $\Upsilon = \max\{0, \Lambda\}$, where $\Lambda = \sqrt{\chi_1} - \sqrt{\chi_2} - \sqrt{\chi_3} - \sqrt{\chi_4}$ and χ_j are the eigenvalues in decreasing order of the matrix $\rho(\sigma_2 \otimes \sigma_2)\rho^*(\sigma_2 \otimes \sigma_2)$ with σ_2 denoting the second Pauli matrix and ρ^* corresponding to the conjugate of ρ in the canonical basis $\{|HH\rangle, |HV\rangle, |VH\rangle, |VV\rangle\}$. In addition, the relative Rnis defined as the minimal distance between ρ and a disentangled state [42]. For the Bell-diagonal state, if the four eigenvalues of the density matrix are $\lambda_{j=1}^4 \in [0, 1/2]$, the relative Rn is given by [42]

$$Rn(\rho) = 0, \tag{8}$$

whereas for any $\lambda_i \geq 1/2$ we obtain

$$Rn(\rho) = \lambda_j \log_2 \lambda_j + (1 - \lambda_j) \log_2(1 - \lambda_j) + 1.$$
 (9)

V. ACKNOWLEDGMENTS

We thank V. Vedral, S. Luo, and Y.-C. Wu for helpful discussions. This work was supported by National Fundamental Research Program, National Natural Science Foundation of China (Grant No.60121503, 10874162).

- [15] W. H. Zurek, Phys. Rev. A 67, 012320 (2003).
- [16] C. A. Rodríguez-Rosario, K. Modi, A. M. Kuah, A. Shaji, and E. C. G. Sudarshan, J. Phys. A: Math. Theor. 41, 205301 (2008).
- [17] M. Piani, P. Horodecki, and R. Horodecki, Phys. Rev. Lett. 100, 090502 (2008).
- [18] S. Luo, Phys. Rev. A 77, 042303 (2008).
- [19] T. Werlang, S. Souza, F. F. Fanchini, and C. J. V. Boas, Phys. Rev. A 80, 024103 (2009).
- [20] A. Ferraro, L. Aolita, D. Cavalcanti, F. M. Cucchietti, and A. Acin, Almost all quantum states have nonclassical correlations. Preprint arXiv:0908.3157v2 (2009).
- [21] B. Wang, Z.-Y. Xu, Z.-Q. Chen, and M. Feng, Phys. Rev. A 81, 014101 (2010).
- [22] F. F. Fanchini, T. Werlang, C. A. Brasil, L. G. E. Arruda, and A. O. Caldeira, Non-Markovian Dynamics of Quantum Discord. Preprint arXiv:0911.1096v3 (2009).
- [23] J. Maziero, C. L. Céleri, R. M. Serra, and V. Vedral, Phys. Rev. A 80, 044102 (2009).
- [24] J. Maziero, T. Werlang, F. F. Fanchini, C. L. Céleri and R. M. Serra Phys. Rev. A 81, 022116 (2010).
- [25] M. S. Sarandy, Phys. Rev. A 80, 022108 (2009).
- [26] S. Luo, and Q. Zhang, J. Stat. Phys. 136, 165 (2009).
- [27] B. Schumacher, and M. D. Westmoreland Phys. Rev. A 74, 042305 (2006).
- [28] V. Vedral, Rev. Mod. Phys. **74**, 197 (2002).
- [29] V. Vedral, The elusive source of quantum effectiveness.

Preprint arXiv:0906.3656 (2009).

- [30] G. Lindblad, Quantum entropy and quantum measurement. Lect. Notes in Phys. **378**, In: C. Bendjaballah, *et al.* (eds.) Quantum Aspects of Optical Communications. pp. 71-80. (Springer, 1991).
- [31] J. Preskill, http://www.theory.caltech.edu/people/preskill /ph229/notes/chap3.pdf (1998).
- [32] P. G. Kwiat, A. J. Berlund, J. B. Altepeter, and A. G. White, Science **290**, 498 (2000).
- [33] J.-S. Xu, et al., Phys. Rev. Lett. 104, 100502 (2010).
- [34] S. Hamieh, R. Kobes, and H. Zaraket, Phys. Rev. A 70, 052325 (2004).
- [35] A. J. Berglund, Quantum coherence and control in one- and two-photon optical systems. Preprint arXiv:quant-ph/0010001v2 (2000).
- [36] P. G. Kwiat, E. Waks, A. G. White, I. Appelbaum, and P. H. Eberhard, Phys. Rev. A 60, R773 (1999).
- [37] G. Puentes, D. Voigt, A. Aiello, and J. P. Woerdman, Opt. Lett. **31**, 2057 (2006).
- [38] A. Aiello, G. Puentes, D. Voigt, and J. P. Woerdman, Phys. Rev. A 75, 062118 (2007).

- [39] D. F. V. James, P. G. Kwiat, W. J. Munro, and A. G. White, Phys. Rev. A 64, 052312 (2001).
- [40] L. Mazzola, J. Piilo, and S. Maniscalco, Sudden transition between classical and quantum decoherence. Preprint arXiv:1001.5441v2 (2010).
- [41] C. H. Bennett, D. P. DiVincenzo, J. A. Smolin, and W. K. Wootters, Phys. Rev. A 54, 3824 (1996).
- [42] V. Vedral, M. B. Plenio, M. A. Rippin, and P. L. Knight, Phys. Rev. Lett. 78, 2275 (1997).
- [43] T. Yu and J. H. Eberly, Science **323**, 598 (2009).
- [44] W. K. Wootters, Phys. Rev. Lett. 80, 2245 (1998).
- [45] C. H. Bennett, A. Grudka, M. Horodecki, P. Horodecki, and R. Horodecki, *Postulates for measures of genuine multipartite correlations*. *Preprint* arXiv:0805.3060v2 (2010).
- [46] D. Kaszlikowski, A. Sen(De), U. Sen, V. Vedral, and A. Winter, Phys. Rev. Lett. **101**, 070502 (2008).
- [47] P. Hayden, D. W. Leung, and A. Winter, Commun. Math. Phys. 265, 95 (2006).
- [48] N. Li and S. Luo, Phys. Rev. A 76, 032327 (2007).