Random neighbour model for yielding

F. Dalton¹, A. Petri^{1,2} and G. Pontuale¹

 $^1 \rm Consiglio Nazionale delle Ricerche, Istituto dei Sistemi Complessi, via del Fosso del Cavaliere 100, 00133 Roma - Italy$

²Dipartmento di Fisica, Sapienza Università, P.le A. Moro 5, 00189 Roma - Italy

E-mail: fergal.dalton@isc.cnr.it, alberto.petri@isc.cnr.it, giorgio.pontuale@isc.cnr.it

Abstract.

We introduce a model for yielding, inspired by fracture models and the failure of a sheared granular medium in which the applied shear is resisted by self-organized force chains. The force chains in the granular medium (GM) are considered as a bundle of fibres of finite strength amongst which stress is randomly redistributed after any other fibre breaks under excessive load. The model provides an exponential distribution of the internal stress and a log-normal shaped distribution of failure stress, in agreement with experimental observations. The model displays critical behaviour which approaches mean field as the number of random neighbours k becomes large and also displays a failure strength which remains finite in the limit of infinite size. From comparison with different models it is argued that this is an effect of uncorrelation. All these macroscopic properties appear statistically stable with respect to the choice of the chains' initial strength distribution. The investigated model is relevant for all systems in which some generic external load or pressure is borne by a number of units, independent of one another except when failure of a unit causes load transfer to some random choice of neighbouring units.

PACS numbers: 62.20.M-,64.60.av,45.70.-n,05.65.+b

Submitted to: Journal of Statistics and Mechanics: theory and experiment

1. Introduction

Many different processes, from stress propagation in a heterogeneous medium to the services for client satisfaction involve redistribution of loads when some units break down, potentially triggering an avalanche of failures and causing catastrophic breakdown of the entire system. Other examples might be data centers which supply information over some communications infrastructure and electrical power supply from power stations. Such generic non-linear and irreversible failure processes, where the internal dynamics can be highly susceptible to external perturbations, constitute a general feature of yielding processes and may be observed in many other different contexts and systems such as fracture, plastic deformation, granular slip, economic crashes, etc. This class of phenomena generally exhibits critical behaviour with relevant characterizing features such as finite yield points and broad avalanche amplitude distributions, as well as a highly inhomogeneous internal load distribution over the load-bearing units.

In this article, we propose a simple model for yielding that is general in purpose but essentially inspired by the case of a Granular Medium (GM) under shear stress. The distribution of stress within a GM is a characteristic feature at variance with fluids; it is neither isotropic nor homogeneous due to the presence of force chains [1, 2], highly singular random paths which bear most of the load and screen the majority of grains from stress. In real GMs, the failure of a force chain triggers stress transfer processes which involve complex spatial structures [3] which can also dynamically change under the chain rupture and alter the redistribution process itself. These cannot easily be incorporated in any simple model without resorting to molecular dynamics simulations. The model presented here uses a simplifying approach in which force chains, each represented by a single number, are the smallest components. Each chain in the medium is able to support a maximum load, and as the increasing external stress causes the weakest remaining fibre to break, its load is redistributed to a number of other surviving chains. The model shares some features with the Fibre Bundle Model (FBM) for fractures [4], but introduces a novel random load redistribution mechanism. For this reason, it shall henceforth be denoted the Random Fiber Bundle Model (RFBM). With respect to the sheared granular bed, fibres play the role of the force chains within the granular material, an analogy already exploited in [5] for compressional stress in which broken chains undergo a restructuring which results in a stiffening of the bundle. In the RFBM model presented here, representing brittle shear failure, breaking force chains transfer their stress to some random selection of force chains. The model aims to reproduce some macroscopic statistical features of the yield process already known from experimental measurements, as follows.

i) Experimental studies [6, 7] have pointed out that stress distributions within a granular medium are predominantly characterized by long exponential tails. This property seems to be general since it appears in different regimes of granular mechanics ranging from static assembly [6] to dynamic shear [8]. A simple explanation for the static case is given by the so called *q-model* [9] which, although imprecise in some aspects [10], produces robust exponential tails. In the q-model, grains arranged in horizontal layers discharge random proportions of their load on grains in the layer below. The model and its developments have been considered and discussed in several works [11, 12, 10, 13, 14, 15], from which the idea emerges that random load transfer can produce long exponential tails as a stable characteristic. The RFBM model proposed here allows force chains to irreversibly break, but retains this random rule for load redistribution, by randomly selecting which of the remaining fibres should bear the load of the breaking fibre. The randomness of the choice may be interpreted as an expression of our inherent ignorance about the real stress and complex spatial force chain correlations.

ii) Another characteristic of the shear yield process is that the force required to trigger a slip in a sheared granular material, as well the force required to sustain steady motion, are statistical quantities that have been shown to accurately follow log-normal shaped distributions [16, 17]. This feature does not seem to be exclusive to granular yield and has in fact been observed in solid-on-solid [18] and fibre-on-fibre [19] friction not to mention more generic yielding phenomena ranging from friction and wear [20] to cohesion and bearing capacity of soils [21] and the strength of wood structures [22]. Moreover, log-normal shaped distributions may also be produced by a variety of model systems ranging from fracture [23] to dislocation [24], as well as magnetic and self organized systems [25].

iii) Finally, many yield processes display critical features. Typical examples are the depinning transition of elastic manifolds [26] and fracture processes [26]. Granular dynamics proper has been shown to display critical dynamics in the chaotic stick-slip motion phase [27].

It will be shown that the RFBM reproduces all the main features described above, i.e. i) the exponential distribution of internal loads, ii) a non Gaussian (log-normal shaped) probability distribution of failure loads and iii) a critical dynamics characterized by a mean field exponent and a cut-off, the divergence with size of which depends on the number of abssorbing chains. In addition, it will be seen that the model exhibits a finite yield strength even in the infinite system limit. Although this latter case is difficult (sic!) to test experimentally, it is at least clear that it holds in finite size cases [16, 28, 29]. From the comparison with models having different geometries and load sharing rules we will conclude that such a feature is related to the absence of spatial correlation due to the random neighbour allocation.

This article is organized as follows: Section 2 describes the RFBM and recalls some related models in order to compare their properties. The distribution of the internal stress is investigated in section 3 and section 4 discusses the statistical properties of the yield point stress. Section 5 shows the critical aspect of the process, drawing a careful comparison with those of the usual FBM. Concluding remarks are drawn in section 6.

2. Model details and features

The dynamics of the model discussed in the present work is to some extent based on the Fibre-Bundle Model (FBM), a simple but revealing approach to the study of failure originally introduced by Peirce [4] to explore the properties of textiles and subsequently extensively explored [5, 30, 31, 32, 33, 34, 35]. The FBM consists of a bundle of Nharmonic fibres loaded in parallel by a slowly increasing external load F. Each fibre has a different breaking strength s_i drawn from some identical initial distribution t(s). As the external load is increased, fibres whose load exceeds their strength break, and redistribute their load equally on each of the remaining intact fibres R. ("global load sharing" law). Every intact fibre therefore, carries the same load and in this respect it can be considered the simplest mean field model for fracture.

As in the FBM we define the RFBM by a set of harmonic fibres each having identical elastic modulus but being able to support a different random maximum failure load s_i extracted from some probability distribution t(s). The bundle is subjected to an external load F, initially zero, which is then increased so as to break only the weakest fibre which, in the RFBM, then redistributes its load on a fixed number k of different randomly chosen intact fibres, any of which may now exceed their capacity and break in turn. Thus we may observe an "avalanche" of breaking fibres. After the avalanche (if any) the external load is increased again so as to break only the new weakest fibre (this corresponds to the limit of adiabatic forcing). We investigate several variants of this basic RFBM. The case k = 1, in which a breaking fibre passes its entire load to a single other fibre; the case k = 2 where the load is redistributed in i) equal proportions (ES) or *ii*) randomly chosen proportions p and q = 1 - p (PQS) among the two randomly chosen fibres (p is newly extracted at the breaking of each fibre). For the cases k = 3, 4some main properties are discussed. The rules of the RFBM bear some similarities with the conservative limit of the random neighbour sand pile model [36, 37] except that here the threshold of each fibre (site) is drawn from a random distribution and fibre breaking is irreversible. However, like the sandpile model, every intact fibre bears a different load which depends on the fibre's history.

We define the stress as $\sigma = \sum \tau_i / N = F/N$, where τ_i is the load on the i^{th} fibre and N is the initial number of fibres. The yield stress σ_c then, is σ evaluated at the beginning of the final avalanche which ruptures the bundle as a whole. We define the reduced bundle load as $f = \sigma / \sigma_c$ which varies from zero to one as the simulation proceeds, and permits the comparison of results from different realizations.

In the original FBM, σ_c is a random number for small N, with a skewed distribution which tends to a Gaussian with increasing N and a δ function for $N = \infty$. A nonmean field version of the FBM also exists, with fibres placed on a regular lattice, and discharging to their nearest neighbours only (Local Sharing rule - LFBM) [38, 34]. The behaviour of this model has also been recently investigated on different types of complex networks (CFBM) [39]. For comparison we will also present and discuss some features and results from these variations. It will be seen that the RFBM exhibits behaviour which in some sense places it between the FBM and LFBM. Except where otherwise specified, all simulations are performed on systems with N = 10,000 fibres.

3. The internal distribution of loads

As noted in the introduction, our main motivation for devising and investigating the RFBM is to attempt a description of the yield of a sheared granular bed. In doing so, one reduces the granular force chains to simple fibres, characterized by a single variable s, their ability to bear stress. It is known that a GM under either static or dynamic loading displays an exponential distribution of internal forces [6, 9, 11, 7, 12, 10, 13, 14, 15, 8], a property generally encountered in disordered systems [40, 41, 14]. We have computed therefore the internal load distribution $p(\tau)$ as a function of the reduced bundle load $f = \sigma/\sigma_c$.

In figure 1 we demonstrate this distribution at the yield point f = 1 for four different choices of the fibres failure threshold distribution t(s) (uniform, exponential, Gumbel and Weibull, details in the appendix), with the random neighbour number k = 2 and equal sharing (ES). The figure shows that the RFBM exhibits robust exponential tails in the load distribution. Since initially f = 0 and the load on each fibre is zero, this distribution builds up according as the simulation proceeds and the external load is increased. Figure 2 illustrates the evolution of the internal load distribution $p(\tau)$ for increasing values of f and t(s) exponential. The ES case is shown in a), whereas b) shows results for random sharing on k = 2 fibres (PQS). It is clear that the exponential tail in the distribution of internal forces is achieved quite early in the evolution of the system, certainly long before yielding occurs. All variants of the model investigated display exponential tails similar to the k = 2, in particular for k = 1, 3, 4, and using uniform t(s) instead of exponential.

From the above cases we conclude that exponential tails in the internal distribution of loads are robust features of the model, and the generality of results when changing t(s)and k suggests that the random load redistribution property of the model is a general mechanism naturally leading to the exponential load distribution [13], analogous to that of the q-model. As a test we have also computed $p(\tau)$ for the LFBM in a 1D periodic geometry, in which the load of a broken fibre is transferred to k = 2 neighbouring fibres. The resulting $p(\tau)$ at different values of the external load are shown in figure 3. In both cases investigated (t(s) uniform and exponential), the internal load distribution displays long algebraic tails. This, in itself, is a remarkable feature of the LFBM and merits further study. From these results and those related to the q-model and similar models [13], we conlcude that the exponential distribution of loads obtained above is specific to random correlations. This, of course, does not exclude the possibility that other mechanisms may also generate exponential distributions of loads, though we suggest that any other such mechanism will hardly be simpler that that presented here.

4. The yield point

In this section we investigate the behaviour of the RFBM at the system's global yield point, varying a number of parameters such as the bundle size N and the fibre strength distribution t(s). We compute in particular $g(\sigma_c)$, the probability that the system yields at external stress σ_c . Among other results we find that: *i*) the dependence of the shape of $g(\sigma_c)$ on the fibre strength distribution t(s) is very weak; *ii*) for not too large N, $g(\sigma_c)$ has a log-normal shape and *iii*) the mean, variance and skewness of $g(\sigma_c)$ decreases algebraically with the system size.

We consider initially the case k = 2.Experimental measurements of the yield point of a sheared granular medium have been performed extensively in [16, 17], and have demonstrated the distribution to be skewed and far from Gaussian. It seems remarkable that it is also well fitted by a log-normal distribution (or similar) [16]. Such a distribution seems to be a generic signature of the strong correlations introduced into the system by the force chains [17], and some authors have resorted to universality as some underlying feature for such observations [25]. The RFBM model outlined here produces a yield stress distribution $g(\sigma_c)$ wich is also very well approximated by a log-normal:

$$g(\sigma_c) = \frac{1}{\sqrt{2\pi} |\sigma_c - \sigma_0| \,\delta_{\ln}} \exp\left[-\left(\frac{\ln(\sigma_c - \sigma_0) - \mu_{\ln}}{\sqrt{2}\delta_{\ln}}\right)^2\right] \tag{1}$$

where μ_{\ln} and δ_{\ln} are the mean and standard deviation of $\ln(\sigma_c - \sigma_0)$ and σ_0 is a rigidity threshold which imposes a lower bound to the minimum yield stress obtainable in any finite system realization.

Figure 4 shows the pdf $g(\sigma_c)$, for N = 100 fibres and four different choices of the fibres' initial strength distribution t(s): uniform, exponential, Gumbell and Weibull (see the appendix for details on the precise forms of t(s)). Both ES (continuous lines) and PQS (dashed lines) are shown, each result averaging over 10^6 realisations. When a standardized variable is adopted $z = (\ln(\sigma_c - \sigma_0) - \mu_{\ln})/\delta_{\ln}$ all curves collapse to the same normal curve, showing that $g(\sigma_c)$ is not strongly affected by the choice of fibre strength distribution t(s). For very low N, therefore, $g(\sigma_c)$ is far from Gaussian [30], becoming Gaussian only for sufficiently large N. This also follows from the expression for z since: $\mu_{\ln} = \langle \ln(\sigma_c - \sigma_0) \rangle = \ln(\tilde{\mu})$ where $\tilde{\mu} = \sqrt[n]{\prod(\sigma_c - \sigma_0)}$ is the geometric mean of $(\sigma_c - \sigma_0)$ over n realisations. As is the case with large N, the distributions is narrow, and the geometric mean approximates the arithmetic mean $\tilde{\mu} \to \langle \sigma_c - \sigma_0 \rangle = \langle \sigma_c \rangle - \sigma_0$ and so

$$z = \frac{1}{\delta_{\ln}} \left[\ln(\sigma_c - \sigma_0) - \ln(\langle \sigma_c \rangle - \sigma_0) \right] = \frac{1}{\delta_{\ln}} \ln\left(1 + \frac{\sigma_c - \langle \sigma_c \rangle}{\langle \sigma_c \rangle - \sigma_0} \right)$$
(2)

Thus, if $\frac{\sigma_c - \langle \sigma_c \rangle}{\langle \sigma_c \rangle - \sigma_0} \ll 1$ (i.e. the distribution is narrow) then $g(\sigma_c)$ approximates a Gaussian centered at $\langle \sigma_c \rangle$ with standard deviation $\Delta = [\langle \sigma_c \rangle - \sigma_0] \delta_{\ln}$:

$$g(\sigma_c) = \frac{1}{\sqrt{2\pi\Delta}} \exp\left[-\left(\frac{\sigma_c - \langle \sigma_c \rangle}{\sqrt{2\Delta}}\right)^2\right]$$
(3)

g(o v), as a minor in (1).				
Model	σ_{∞}	ϕ	χ	ψ
FBM	0.25	-0.66	-0.99	-1.91
RFBM ES	0.20	-0.56	-0.99	-1.66
$\operatorname{RFBM}\operatorname{PQS}$	0.17	-0.5	-0.89	-1.30

Table 1. Critical exponents for the parameters of the distribution of failure stresses $q(\sigma_c)$, as defined in (4).

We study now the size dependence of the mean μ_{σ_c} , the standard deviation δ_{σ_c} and the skewness γ_{σ_c} of the yield point distribution $g(\sigma_c)$, for sizes N from 10^2 to 10^6 as shown in figure 5. The ES and PQS cases are shown and compared with the FBM case. We focus on the case of a uniform t(s) which is more commonly adopted for the FBM and observe that good power-law fits may be obtained:

$$\mu_{\sigma_c} - \sigma_{\infty} \propto N^{-\phi}$$

$$\delta_{\sigma_c} \propto N^{-\chi}$$

$$\gamma_{\sigma_c} \propto N^{-\psi}$$
(4)

where σ_{∞} indicates a non-zero failure load per fibre for an infinite bundle $N = \infty$.

The scaling of μ_{σ_c} in figure 5 a) shows that an algebraic scaling is common to the FBM (global sharing) and retains a finite strength σ_{∞} as $N \to \infty$. This is in constrast to the LFBM where, for large N, one obtains instead $\mu_{\sigma_c} \simeq 1/\ln(N)$ [23], i.e. a vanishing strength limit for $N \to \infty$. Despite the local sharing rule in CFBM models, however, a finite strength limit is again retained [39] as in the RFBM; this may be due to the random network topology that destroys spatial correlations. Thus the requirement for non-zero σ_{∞} appears to be an absence of spatial correlations, due either to annealed randomness (RFBM) or quenched randomness (CFBM). Notably, all variants of the RFBM studied possess a systematically weaker rupture threshold than the FBM, as they tend to concentrate the external load on some subset of fibres.

Figures 5 b) and c) show the scaling of the standard deviation and skewness of $g(\sigma_c)$ for sizes N from 10² to 10⁶ fibres. The skewness vanishes for $N \to \infty$ and the distribution tends to a Gaussian, consistent with the FBM (also shown) though the RFBM (both ES and PQS), for increasing N, gives rise to symmetric $g(\sigma_c)$ somewhat later than the FBM model. The standard deviation $\delta_{\sigma_c} \to 0$ in the limit $N \to \infty$, as expected, reducing the distribution $g(\sigma_c)$ to a delta-function at σ_{∞} . Scaling exponents appearing in (Referenceseq:phichipsi) for the models investigated are recorded in table 1.

The dependence of the mean, standard deviation and skewness of the yield stress distribution $g(\sigma_c)$ on the number of random neighbours k is shown in figure 6. Values are reported for two different choices of the system size, N = 100 and N = 10000. They are shown to rapidly approach their mean-field values as k increases.

5. Critical features

One remarkable feature of the FBM is that, during loading, fibres break in bursts giving rise to a highly intermittent and erratic activity with no characteristic size. This kind of activity is actually observed in real fracture experiments (e.g. through the emission of elastic waves), from microfractures and crystal defects to earthquakes, and is one of the reasons that this model is the subject of many investigations [23]. Considering all the bursts occurring from f = 0 to f = 1, the probability of obtaining a burst in which n fibres break (i.e. 'size' n) is [42]:

$$p(n) \simeq n^{-5/2}$$

When looking at the same distribution for a given interval of load $f \pm \delta f$ one obtains [42]:

$$p(n) \simeq n^{-3/2} \exp(-n/n_{co})$$
 (5)

with

$$n_{co} \approx 1/(1-f)^{\gamma}; \ \gamma = 1.$$
(6)

That is, a characteristic local scale exists when the system is far from the global rupture, which however diverges algebraically as the final failure is approached. This behaviour is shown for the original, mean field, FBM in figure 7 a), where p(n) and n_{co} (inset) are fitted according to (5) and (6), and indicates that the whole fracture process can be viewed as an approach to a critical point, where $\lim_{f\to 1} n_{co} = \infty$ with a divergence exponent $\gamma = 1$, and avalanches of any size are possible. Similar behaviour is observed in the CFBM [39] but not in the LFBM, where the distribution observed is stretched exponential [38, 34]. Critical behaviour in two dimension is only observed for when sharing is long range enough [5].

In figure 7 b) the evolution of the avalanche distribution for the ES RFBM with k = 2 is demonstrated. As in the FBM, the initial avalanches are of course small but the distribution broadens as f increases. Curves are successfully fitted by (5), indicating behaviour identical to the FBM. The inset displays the divergence of the cut-off n_{co} as $f \to 1$ together with a fit with (6), again identical to the FBM model, but with a different exponent: $\gamma = 1.28$. The same critical behaviour is observed for the RFBM with different values of k. For instance, $\gamma = 1.08$ for k = 4. In fact, the exponent ruling the cut-off divergence is seen to approach that of the FBM as k increases, as expected. This is illustrated by figure 8, where the evolution of the parameter n_{co} is shown as a function of 1 - f for the FBM, the ES RFBM with k = 2, 3, 4 and the PQS RFBM (with k = 2). In this last case γ has a very high value $\gamma = 1.5$. For ES the system critical behaviour rapidly approaches that of the FBM [42] and CFBM [39] as k increases. Critical behaviour is not observed in the LFBM with dimension = 1; on the other hand, CFBM and the model presented here utilise a quenched and an annealed random neighbour selection respectively, and so may be considered to have a high dimensionality. This agrees with the observation that even LFBM in dimensions ≥ 2 also show criticality [5].

6. Summary and discussion

We have introduced a model for yielding (RFBM) specifically inspired by the yield of a sheared granular bed under increasing stress. In the model, when a force chain fails it discharges its load on k other randomly chosen chains. Each force chain can withstand a finite amount of stress extracted from some probability distribution. In this respect the model is closely related to the Fibre Bundle Model (FBM) but employing a novel, random load-sharing rule. This model may be considered a schematization of any general system in which some external load or pressure is borne by a number of units, each independent of the others except when failure triggers some load-transfer process.

For a finite number of units N, the yield strength at which global failure occurs displays a probability distribution with a log-normal shape, a feature common to many systems. This property is shown to be largely independent of the choice of units' capacities distribution t(s). For increasing N the distribution exhibits scaling and finally shrinks to a non-zero deterministic value, at variance with the LFBM (local sharing rule). This implies a residual strength for the systems in the limit $N \to \infty$, a property that we attribute to the lack of spatial correlations.

Under increasing stress and soon after the loading starts, the distribution of internal loads evolves to an exponential, a feature characteristic of granular media and that also is found to be very robust with respect to the choice of the capacities distribution t(s). In addition it is also essentially independent of the random redistribution rule for broken units. Considering then the evident analogies with the q-model, we hypothesize that random neighbour selection is a condition for the emergence of the exponential load distribution. This is in stark contrast to the power-law internal load distribution obtained from the 1D LFBM. Considering also the results relating to random networks, we also conclude that the absence of spatial correlations gives rise to the critical fluctuations that the model exhibits as the global breakdown is approached.

Acknowledgments

F.D. gratefully acknowledges financial support from E.U. Nest/Pathfinder project TRIGS under contract no. NEST-2005-PATH-COM-043386.

Appendix

List of probability densities for the threshold distribusions employed in the examples and related parameters.

- 1) uniform: t(s) = 1 for $s \in [0, 1), t(s) = 0$ otherwise;
- 2) exponential: $t(s) = e^{-s} \text{ for } s \ge 0;$

3) Gumbel:

$$t(s) = e^{-(s+e^{-s})}$$
 for $s \ge 0$;

4) Weibull: $t(s) = 2se^{-s^2}$ for $s \ge 0$.

References

- A. Drescher and G. de Josselin de Jong. Photoelastic verification of a mechanical model for thr flow of a granular material. J. Mech. Phys. Solids, 20:337–351, 1972.
- [2] R. P. Behringer, Daniel Howell, Lou Kondic, Sarath Tennakoon, and Christian Veje. Predictability and granular materials. *Physica D: Nonlinear Phenomena*, 133(1-4):1 – 17, 1999.
- [3] L. E. Vallejo, S Lobo-Guerrero, and Z Zamri Chik. A Network of Fractal Force Chains and Their Effect in Granular Materials under Compression. Springer, 2005.
- [4] F. T. Peirce. Theorems on the strength of long and of composite specimens. J. Textile Industry, 17:355, 1926.
- [5] Raúl Cruz Hidalgo, Christian U. Grosse, Ferenc Kun, Hans W. Reinhardt, and Hans J. Herrmann. Evolution of percolating force chains in compressed granular media. *Phys. Rev. Lett.*, 89(20):205501, 2002.
- [6] C. h. Liu, S. R. Nagel, D. A. Schecter, S. N. Coppersmith, S. Majumdar, O. Narayan, and T. A. Witten. Force fluctuations in bead packs. *Science*, 269, 1995.
- [7] R. P. Behringer, D. Howell, L. Kondic, S. Tennakoon, and C. Veje. Predictability and granular materials. *Physica D*, 133:1–17, 1999.
- [8] Karen E. Daniels and Robert P. Behringer. Hysteresis and competition between disorder and crystallization in sheared and vibrated granular flow. *Phys. Rev. Lett.*, 94(16):168001, Apr 2005.
- [9] S. N. Coppersmith, C. h. Liu, S. Majumdar, O. Narayan, and T. A. Witten. Model for force fluctuations in bead packs. *Phys. Rev. E*, 53(5):4673–4685, May 1996.
- [10] U. Marini Bettolo Marconi, A. Petri, and A. Vulpiani. Janssen's law and stress fluctuations in confined dry granular materials. *Physica A*, 280:279–288, 2000.
- [11] J. E. S. Socolar. Average stresses and force fluctuations in noncohesive granular materials. *Phys. Rev. E*, 57:3204, 1998.
- [12] M. E. Cates, J. P. Wittmer, J.-P. Bouchaud, and P. Claudin. Jamming, force chains, and fragile matter. *Phys. Rev. Lett.*, 81(9):1841–1844, Aug 1998.
- [13] R. Rajesh and Satya N. Majumdar. Exact calculation of the spatio-temporal correlations in the takayasu model and in the q-model of force fluctuations in bead packs. *Phys. Rev. E.*, 62, 2000.
- [14] Corey S. O'Hern, Stephen A. Langer, Andrea J. Liu, and Sidney R. Nagel. Force distributions near jamming and glass transitions. *Phys. Rev. Lett.*, 86(1):111–114, Jan 2001.
- [15] Marta Lewandowska, H. Mathur, and Y.-K. Yu. Dynamics and critical behavior of the q model. Phys. Rev. E, 64(2):026107, Jul 2001.
- [16] F. Dalton, F. Farrelly, A. Petri, L. Pietronero, L. Pitolli, and G. Pontuale. Shear stress fluctuations in the granular liquid and solid phases. *Phys. Rev. Lett.*, 95(13):138001, Sep 2005.
- [17] A. Petri, A. Baldassarri, F. Dalton, G. Pontuale, L. Pietronero, and S. Zapperi. Stochastic dynamics of a sheared granular medium. *The European Physical Journal B - Condensed Matter* and Complex Systems, 64(3):531–535, 2008.
- [18] A. Johansen, P. Dimon, C. Ellegaard, J. S. Larsen, and H. H. Rugh. Dynamic phases in a springblock system. *Phys. Rev. E*, 48:4779–4790, 1993.
- [19] B. Briscoe, A. Winkler, and M. J. Adams. A statistical analysis of the frictional forces generated between monofilaments during intermittent sliding. J. Phys. D: Appl. Phys., 18:2143–2143, 1985.

- [20] Clint Steele. Use of the lognormal distribution for the coefficients of friction and wear. Reliability Engineering & System Safety, 93(10):1574 – 1576, 2008.
- [21] G. A. Fenton, D. V. Griffiths, X. Y., and Zhang. Load and resistance factor design of shallow foundations against bearing failure. *Canadian Geotechical Journal*, 45(11):1556–1571, 2008.
- [22] Horie Kazum, Nakamura Nobory, and Iijima Yasuo. Analysis of the strength data of wood structures on limit states design. i. the influence of probabilistic and statistic method on specified values. Journal of the Japan Wood Research Society, 45(2):103–110, 1999.
- [23] Mikko J. Alava, Phani K. V. V. Nukala, and Stefano Zapperi. Statistical models of fracture. Advances in Physics, 55(3):349–476, 2006.
- [24] V. Beato, M. Zaiser, and S. Zapperi. private communication, 2009.
- [25] S. T. Bramwell, T. Fennell, P. C. W. Holdsworth, and B. Portelli. Universal fluctuations of the danube water level: A link with turbulence, criticality and company growth. *Europhys. Lett.*, 57, 2002.
- [26] B.K. Chakrabarti and L. Gilles Benguigui. Statistical physics of fracture and breakdown in disordered systems. Oxford Science Publications, 1997.
- [27] A. Baldassarri, F. Dalton, A. Petri, S. Zapperi, G. Pontuale, and L. Pietronero. Brownian forces in sheared granular matter. *Physical Review Letters*, 96(11):118002, 2006.
- [28] Kevin Lu, E. E. Brodsky, and H. P. Kavehpour. Shear-weakening of the transitional regime for granular flow. Journal of Fluid Mechanics, 587(-1):347–372, 2007.
- [29] P. Mills, P. G. Rognon, and F. Chevoir. Rheology and structure of granular materials near the jamming transition. EPL (Europhysics Letters), 81(6):64005 (6pp), 2008.
- [30] H. E. Daniels. The statistical theory of the strength of bundles of threads. Proc. R. Soc. A, 183:405–435, 1945.
- [31] M. W. Suh, B. B. Bhattacharyya, and A. Grandage. On the distribution and moments of the strenght of a bundle of filaments. J. Appl. Prob., 7:712–720, 1970.
- [32] D. Sornette. Elasticity ond failure of a set of elements loaded in parallel. J. Phys. A, 22:L243–L250, 1989.
- [33] P. C. Hemmer and A. Hansen. The distribution of simultaneous fiber failures in fiber bundles. J. Appl. Mech, 59:909–914, 1992.
- [34] M. Kloster, A. Hansen, and P. C. Hemmer. Burst avalanches in solvable models of fibrous materials. *Phys. Rev. E*, 56(3):2615–2625, Sep 1997.
- [35] S. Pradhan and B. K. Chakrabarti. Failure properties of fiber bundle models. Int. J. Mod. Phys. B, 17:5565–5581, 2003.
- [36] Stefano Lise and Henrik Jeldtoft Jensen. Transitions in nonconserving models of self-organized criticality. Phys. Rev. Lett., 76(13):2326-2329, Mar 1996.
- [37] Hans-Martin Bröker and Peter Grassberger. Random neighbor theory of the olami-federchristensen earthquake model. *Phys. Rev. E*, 56(4):3944–3952, Oct 1997.
- [38] Shu-dong Zhang and E-Jiang Ding. Failure of fiber bundles with local load sharing. Phys. Rev. B, 53(2):646–654, Jan 1996.
- [39] Dong-Hee Kim, Beom Jun Kim, and Hawoong Jeong. Universality class of the fiber bundle model on complex networks. *Phys. Rev. Lett.*, 94(2):025501, Jan 2005.
- [40] Hernán A. Makse, David L. Johnson, and Lawrence M. Schwartz. Packing of compressible granular materials. *Phys. Rev. Lett.*, 84:4160–4163, 2000.
- [41] Jasna Brujić, Sam F. Edwards, Dmitri V. Grinev, Ian Hopkinson, Djordje Brujić, and Hernán A. Makse. 3d bulk measurements of the force distributions in a compressed emulsion system. *Faraday Discuss.*, 123:207–220, 2003.
- [42] A. Hansen and P. C. Hemmer. Burst avalanches in bundles of fibers: Local versus global loadsharing. Phys. Lett. A, 184:394–396, 1994.

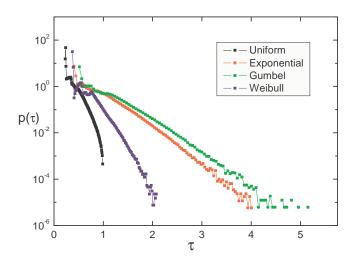


Figure 1. The distribution of the load per fibre $p(\tau)$ for the RFBM ES (k = 2) at the yield point f = 1. $p(\tau)$ shows stable long exponential tails for several different probability distributions of the fibre strength t(s) (see Appendix for the distributions details).

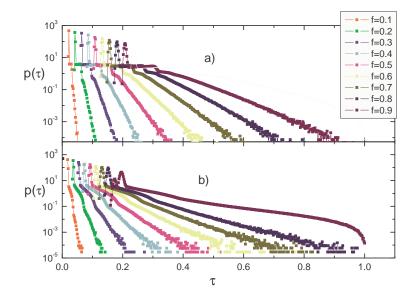


Figure 2. Distribution of the load per fibre $p(\tau)$ in the, k = 2, RFBM for an exponential distribution of fibre strenght: t(s) = exp(-s), $s \ge 0$ at increasing values of f: a) Equal sharing (ES); b) Random sharing (PQS). Exponential tails in $p(\tau)$ are established early in the system's evolution.

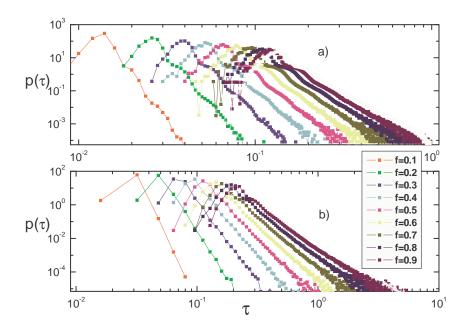


Figure 3. Distribution of the load per fibre $p(\tau)$ at different reduced external loads f in a 1D model with local load sharing (LFBM) for fibre strength distributions t(s): a) uniform; b) exponential. In this case $p(\tau)$ is algebraic in character.

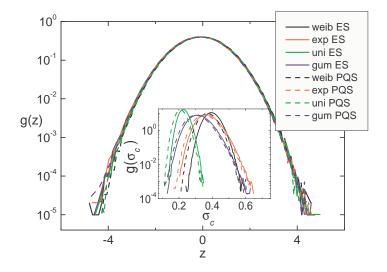


Figure 4. Distribution of the yield strength z in the standardized variable (see text) for different fibre strength distributions t(s): uniform, exponential, Gumbel and Weibull (see Appendix). The distribution g(z) appears robust with respect to the choice of t(s). Continuous and dashed lines refer to ES and PQS respectively. The inset displays the same results with non-standardized variables; PQS is seen to be slightly but consistently weaker than ES.

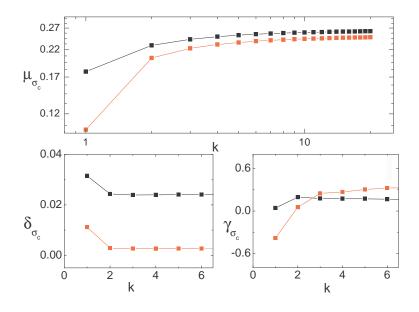


Figure 5. Variation of the failure distributions parameters with the random neighbour number k for N = 100 (black) or N = 10000 (red) in the ES case. a) The mean b) the standard deviation and c) the skewness of $g(\sigma_c)$. As the number of neighbours increases, these parameters rapidly approach the mean field values.

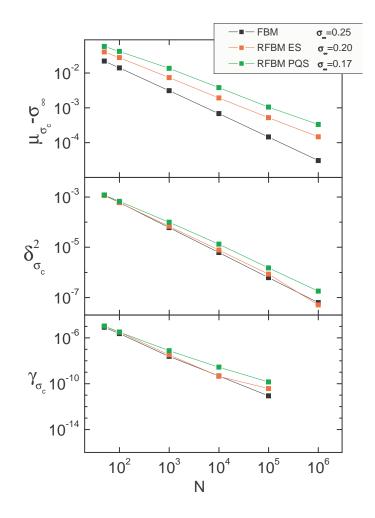


Figure 6. The mean μ_{σ_c} , standard deviation δ_{σ_c} and skewness γ_{σ_c} of the failure stress distribution $g(\sigma_c)$ are shown here as a function of the bundle size N for the FBM and the RFBM ES & PQS: a) average, b) variance, c) skewness. There is a clear power-law dependence on N for each of the variables. The skewness for $N = 10^6$ is omitted as it was not possible to obtain a reliable estimation. The exponents are reported in table 1.

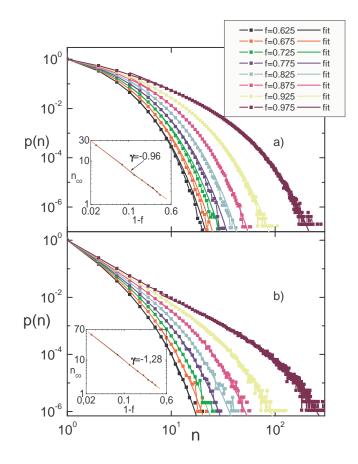


Figure 7. Avalanche size distribution p(n) at several values of f for: a) The FBM (global load sharing, t(s) uniform) at several values of the external load f, together with the curve fits by (5). b) he RFBM ES (k = 2, uniform t(s)). Insets displays the dependence of the cut-off n_{co} on f according to (6).

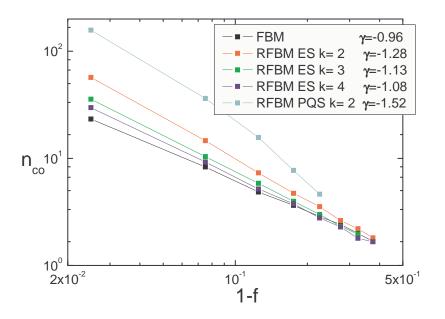


Figure 8. Divergence of the avalanche cut-off n_{co} with f according to (6) for the FBM, the RFBM ES k = 2, 3, 4, and for the RFBM PQS k = 2. For increasing k the critical exponent γ approaches the mean-field FBM value of $\gamma = 1$, whereas the PQS displays $\gamma = 1.5$.