To be submitted to AJ

Characterization of CoRoT target fields with BEST: Identification of periodic variable stars in the LRa1 field

Kabath P., Eigmüller P., Erikson A., Hedelt P., Kirste S., von Paris P.,Rauer H.¹, Renner S., Titz R., Wiese T.

Institut für Planetenforschung, Deutsches Zentrum für Luft- und Raumfahrt, 12489 Berlin, Germany

and

Karoff C.

Department of Physics and Astronomy, University of Aarhus, Ny Munkegade, Building 1520, DK-8000 Aarhus C, Denmark

petr.kabath@dlr.de

ABSTRACT

In this paper we report on observations of the CoRoT LRa1 field with the Berlin Exoplanet Search Telescope (BEST). The current paper is part of the series of papers describing the results of our stellar variability survey. BEST is a small aperture telescope with a wide field-of-view (FOV). It is dedicated to search for stellar variability within the target fields of the CoRoT space mission to aid in minimizing false-alarm rates and identify potential targets for additional science. The LRa1 field is CoRoT's third observed field and the second long run field located in the galactic anticenter direction. We observed the LRa1 stellar field on 23 nights between November and March 2005/2006. From 6099 stars marked as variable, 39 were classified as periodic variable stars and 27 of them are within the CoRoT FOV. We also confirmed the variability for 4 stars listed in GCVS catalog.

Subject headings: observational techniques: ground based support for CoRoT – methods: data analysis — binaries: eclipsing – stars: variables: general

¹Also: Zentrum für Astronomie und Astrophysik, Technische Universität Berlin, Germany

1. Introduction

In previous articles belonging to a series dedicated to the variability survey in the CoRoT observational fields with BEST we presented the results of our survey on variable stars in the CoRoT IRa1 (Kabath et. al. 2007) and LRc1 (Karoff et al. 2007) observational fields. The fields were observed with BEST (Rauer et al. 2004), a small aperture telescope with a wide field-of-view (FOV) developed and operated by the Institut für Planetenforschung of Deutsches Zentrum für Luft- und Raumfahrt (DLR). As the BEST magnitude range covers approximately that of the CoRoT it is thus well suited for ground based support of the CoRoT space mission (Baglin et al. 1998).

CoRoT was launched in December 2006. The scientific goals of the mission are observations of selected stellar fields in order to find transiting extrasolar planets and to perform astroseismology of selected stars. The duration of the mission is planned to be 2.5 years with 4 long (150 days), 4 short (up to 30 days) and one initial (30 days) run. The CCD camera of CoRoT is divided into four segments from which two are dedicated to a transiting extrasolar planets survey and the other two to the asteroseismic survey. The total FOV covers $2.7^{\circ} \times 3.05^{\circ}$. The point spread function (PSF) of CoRoT's extrasolar planet survey is about 80 pixels for a 13 mag K2 star and the PSF of the astroseismology field is about 410 pixels for a solar type star at magnitude 5.7 see (Boisnard & Auvergne 2006). The prisms mounted in front of CoRoT's CCD provide colour information on observed objects which can help to determine the type of variability of the central star.

The BEST survey telescope system is used to discover and characterize variable stars in the CoRoT fields prior to CoRoT observations. The observational data can also be used as a complimentary information to the incoming CoRoT data. In addition BEST observations should also point out potentially interesting objects for the CoRoT additional science programs, such as binaries, δ Scuti stars etc.. The advantage of our observations is the long time line which can provide extended lightcurves for several thousands of stars in the comparable magnitude range as CoRoT data and thus better understanding of e.g. potential variation of the lightcurve.

The resulting information about the variability in the stellar fields observed by BEST will be provided to the scientific community via the BEST archive linked to CoRoT's EXO-DAT (Deleuil et al. 2006) database.

2. BEST setup and observations

The BEST telescope was described in detail in earlier papers (Rauer et al. 2004). Thus, we just briefly summarize the main parameters of the system here. Since the winter season 2005 BEST operates at the Observatoire de Haute-Provence (OHP), France. A remote control operational mode from Berlin was implemented during the summer season 2006. BEST is a Schmidt-Cassegrain telescope system with an aperture of 19.5 cm. The $3.1^{\circ} \times 3.1^{\circ}$ FOV is monitored with a peltier cooled 2048×2048 Apogee AP-10 CCD. The pixel scale is 5.5" per pixel. The digital resolution of the CCD is 14 bit with a saturation level of 16384 ADU and a short readout time of 9 sec.

The observational run consists of a sequence of 40 sec and 240 sec images followed by a set of appropriate dark frames and bias frames approximately every 20 minutes. The whole sequence takes about 40 minutes and is repeated as long as the target field is visible. After each sequence, a set of bias frames is taken. The telescope is not equipped with any filter but the bandwidth corresponds approximately to a wide R-bandpass filter.

In this paper we present the results obtained from the reduction of 434 images of 240 sec exposures times each because the resulting magnitude range overlaps with the CoRoT magnitude range.

The CoRoT LRa1 field is located at $\alpha = 06^{h}46^{m}53^{s}$ and $\delta = -00^{\circ}12'00''$. The approximate coordinates of the centre of the BEST FOV are $\alpha = 06^{h}46^{m}24^{s}$ and $\delta = -01^{\circ}54'00''$. The LRa1 was observed between 21^{st} November 2005 and 6^{th} March 2006. The total time baseline of our observations spreads over 104.937 days. In general no data were obtained at nights with bad weather conditions and three days before and three days after the full Moon.

3. Data processing

The data reduction and analysis was described in (Karoff et al. 2007) and (Kabath et. al. 2007) in detail. The standard photometric calibration on raw images was performed. Then the image subtraction routine ISIS (Alard & Lupton 1998) was applied on the calibrated data set in the following steps. A reference frame was chosen to find a reference template for the coordinate system for all images. Five images with the best seeing were then chosen from the data set and were stacked together. Kernels were found on the subsectors of the stacked reference frame and they were subtracted from the point spread functions (PSF) of the stars in those sectors. We did not make use of an ISIS photometry routine for the further reduction. Our photometry routine using a unit-weighted aperture photometry was

used on the subtracted images and on the reference image with an aperture radius of 7 pixels. The differential magnitudes were estimated in respect to the reference frame. In the next step a cubic spline function within a MATCH routine (Valdes et al. 1995) was used to find a transformation between internal frame coordinates and right ascension and declination. For this purpose the 1500 brightest stars from the BEST data set were compared with the USNO-A2.0 catalogue ¹. In the last step, the zero offset variations between nights were corrected for all frames.

An additional correction of photometry based on the algorithm by Tamuz (Tamuz et al. 2005) was also performed on the reduced data. The photometry correction algorithm should remove the remaining systematic errors e.g. due to atmospheric extinction. The RMS plot for the whole campaign is shown in Figure 1. We propose that we do not aim for the milimagnitude precision absolute photometry.

4. Variable stars

4.1. Criterion for variability

To be able to select variable stars from the huge data set we used a modification of the Stetson's *j*-variability index (Stetson 1996) according to Zhang (Zhang et al. 2003). Stars which were suspected from variability were chosen among the stars having j > 2. In result 6099 stars from our data set of 29830 detected stars sattisfied our empirical variability criterion. The distribution of the variable stars marked with an index j over magnitude range is shown in Fig. 3 for all observed stars. However the results presented in more detail in the following section refer only to the periodic variable stars.

4.2. Detected periodic variable stars

All lightcurves of suspected variable stars in the LRa1 field were searched for periodicity with the method introduced by Schwarzenberg-Czerny (1996), which fits a set of periodic orthogonal polynomials to the observational data sets. As a criterion for the quality of the fit a variance statistics is used. We examined visually all possible variables with reliability of the fit higher than 0.9.

Reasons for rejection were a period very near to one day, or to multiples of one day and

 $^{^{1}\}mathrm{Monet}$

when the lightcurve did not show clear variability upon the visual inspection.

We identified in total 43 periodic variable stars and one longperiodic star was identified after comparison of the BEST field with the SIMBAD catalog. The detailed characteristics of the identified stars are listed in Table 1. The stars which are located in CoRoT fields are marked with an asterisk. In Fig. 2 the positions of the the identified stars in the BEST field is shown.

The classification is as in previous papers based on the GCVS catalog (see Sterken & Jaschek, 1996). Our data set is limited and no color neither any spectral information is available. The groups used for the classification are: CEP, DSCT, ELL, EA, EB and EW and they will be described later on in the following paragraphs.

Clear separation in the classification is between pulsating, eclipsing and rotating variable stars. The pulsating stars are divided into two subgroups DSCT and CEP based on the period. Stars with a period below 0.3 days are classified as DSCT (δ Scuti type) and the stars with longer periods are classified as CEP (Cepheid star type). The criterion for the rotating stars is the unequality of the maxima/minima of the lightcurves. We identified newly 21 stars belonging to the CEP group, 3 stars belonging to the DSCT group and 4 ELL stars. The lightcurve of the star 211 is probably affected with a flux from the nearby star.

The eclipsing stars were divided into three groups EA (Algol type eclipsing stars), EB (β Lyrae type eclipsing stars), EW (W Uma type stars) depending on the type of the lightcurve. EA class shows constant lightcurves between eclipses, EB class is continuously varying between eclipses and the stars from the EW class show an equal depth and the periods shorter than 1 day. In our data sets we identified newly 11 eclipsing stars. Folded lightcurves for all types of newly detected stars are shown in Fig. 4.

The detected periodic variable stars in the observational field were compared also with the GCVS catalogue via SIMBAD. The BEST data set contains the lightcurves of five already known variable stars. Two of them, GU Mon (EW W Uma type) and DD Mon (EB β Lyr type), correspond to BEST stars nr. 2361 and nr. 3550 respectively. Our periods of 0.8960 days (GU Mon) and 0.5684 days (DD Mon) correspond well with the periods listed in the GCVS (0.896681490 and 0.5680119300 days respectively)². The star V 404 Mon (EA/DCEP type), in our data set star nr. 4559 shows a period of 2.4452 days which also corresponds as well with the period listed in GCVS (2.445205300 days). We were not able to identify the periodicity for the V 501 Mon (EA/DCEP type), in our data set star nr. 5239 because we did

²VIZIER

not observe any extrema of the lightcurve due to the relatively long period of 7.0211710000 days ³ with respect to our duty cycle coverage. In addition a lightcurve for star CD Mon, in BEST data set nr. 25207 is also present in our archive. CD Mon is a Mira type star with a period of 268.1 days. Thus we are not able to confirm the period because of our duty cycle, but the partial lightcurve is available in our archive. The folded lightcurves for the stars GU Mon, DD Mon, V501 and V 404 Mon and a lightcurve of the CD Mon are shown in Fig. 5.

5. Summary

We performed photometry on CoRoT LRa1 field with BEST telescope to detect stellar variability. We identified 6099 stars which were marked as variable and 44 of them are showing a regular period. In total we detected 39 new variable stars. The period ranges are usually between 0.1 < P < 3 days, however two new longperiodic stars with periods about 7 and 21 days were detected. The relatively small period range is given due to limited data set and due to duty cylce coverage which was disturbed by the bad weather period in December. We also confirm the period for the stars GU Mon, DD Mon and V 404 Mon which are already listed in the GCVS catalogue. The period for the GCVS star V 501 Mon could not be confirmed because no maxima/minima are present in our data set for that star. The star CD Mon is a longperiodic Mira type star and is also present in our data set. The newly found variable stars are currently observed within CoRoT's additional science programs. The information provided with our survey brings an additional information when analysing the CoRoT data and may avoid a false alarm for CoRoT transiting planet candidates. We gladly provide additional information about our data archive upon a request.

The authors gratefully acknowledge the support and assistance of the staff at Observatoire de Haute-Provence.

C. K. acknowledges support from Danish AsteroSeismology Centre and Instrument Center for Danish Astrophysics. The support to DLR staff in observational tasks given by Berlin local amateur astronomers Susanne Hoffman, Irene Berndt, Martin Dentel and Karsten Markus is also greatly acknowledged. We made use of the SIMBAD and GCVS catalogs.

³VIZIER

REFERENCES

- Alard, C. & Lupton, R. H. 1998, ApJ, 503, 325
- Baglin, A., Auvergne, M., Barge, P., Buey, J.-T., Catala, C., Michel, E., Weiss, W., & CoRoT Team 2002, ESA SP-485: Stellar Structure and Habitable Planet Finding, 17
- Boisnard, L., Auvergne, M. 2006, ESA SP-1306: The CoRoT Mission, 19
- Deleuil, M., Moutou, C., Deeg, H., J., Meunier, J., C., Surace, C., Guterman, P., Almenara, J. M., Alonso, R., Barge, P., Bouchy, F., Erikson, A., Leger, A., Loeillet, B., Ollivier, M., Pont, F., Rauer, H., Rouan, D., and Queloz, D. 2006, ESA SP-1306: The CoRoT Mission, 341
- Kabath, P., Eigmüller, P., Erikson, A., Hedelt, P., Rauer, H., Titz, R., Wiese, T., Karoff, C. 2007, AJ, 134, 1560
- Karoff, C., Rauer, H., Erikson, A., Voss, H., Deleuil, M., Moutou, C., Meunier, J., C., Deeg, H. 2007, AJ, 134, 766
- Monet, D., et. al. 1998, The PMM USNO-A2.0 Catalogue. (1998)
- Rauer, H., Eislöffel, J., Erikson, A., Guenther, E., Hatzes, A. P., Michaelis, H., Voss, H. 2004, PASP, 116, 38
- Schwarzenberg-Czerny, A. 1996, ApJ, 460, 107
- Sterken, C., Jaschek, C., 1996, Light curves of variable stars, Cambridge University press
- Stetson, P. B. 1996, PASP, 108, 851
- Tamuz, O., Mazeh, T. and Zucker, S. 2005, MNRAS, 356, 1466
- Valdes, F. G., Campusano, L. E., Velasquez, J. D., & Stetson, P. B. 1995, PASP, 107, 1119
- Zhang, X., Deng, L., Xin, Y., & Zhou, X. 2003, Chinese Journal of Astronomy and Astrophysics, 3, 151

This preprint was prepared with the AAS IATEX macros v5.2.

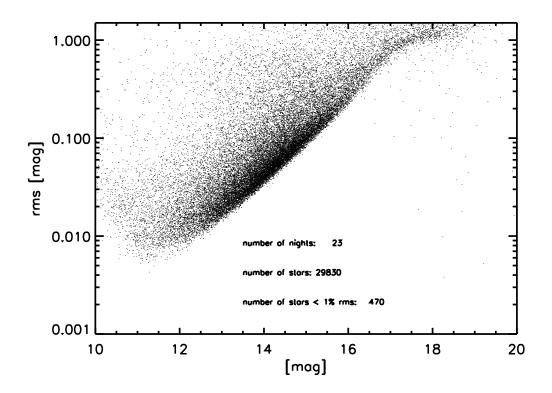


Fig. 1.— The rms noise level of stellar lightcurves for the whole data set of 23 nights over magnitude for the LRa01 observing campaign.

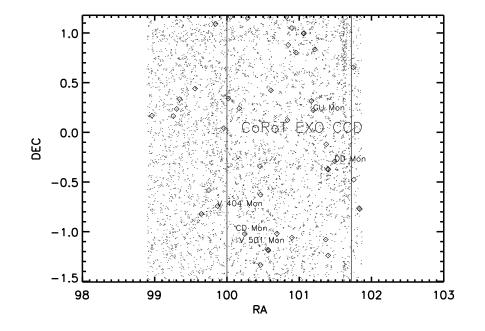


Fig. 2.— The EXO-part of the CoRoT LRa1 field is indicated in the BEST field. The distribution of the variable stars found in the BEST FOV is shown. Dots show stars with j > 2 and diamonds are periodic variable stars selected visually from the stars having j > 2.

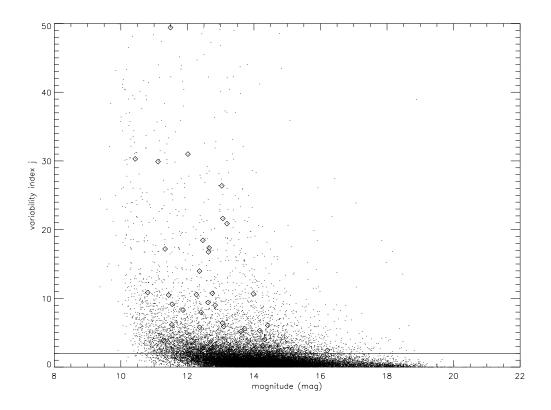
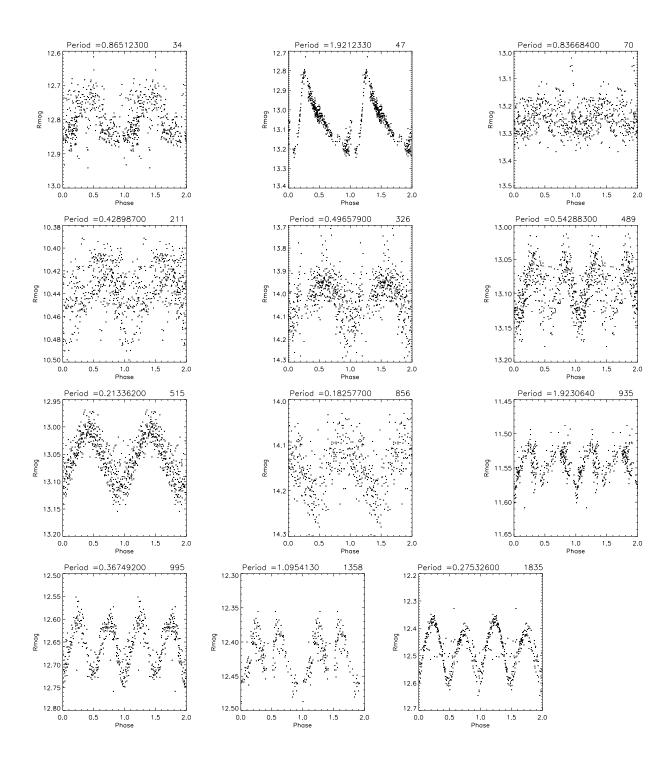
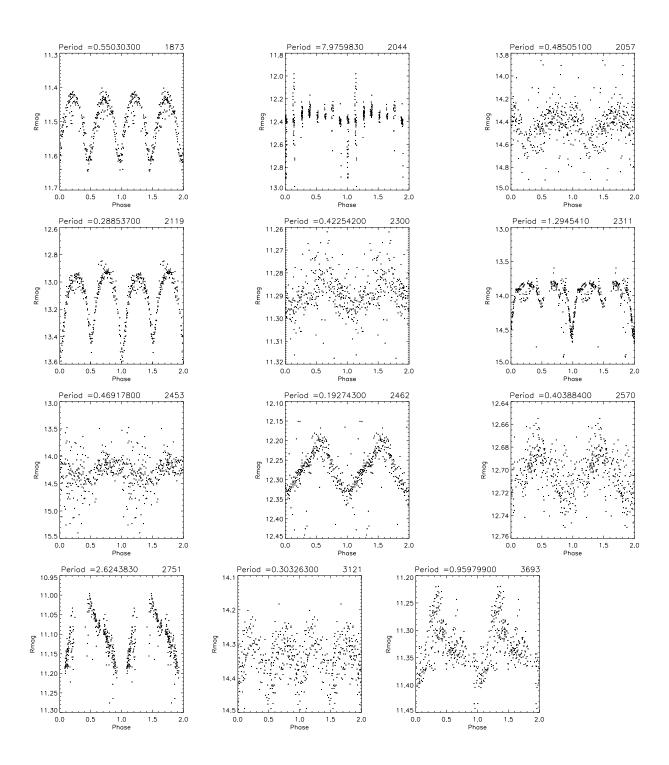
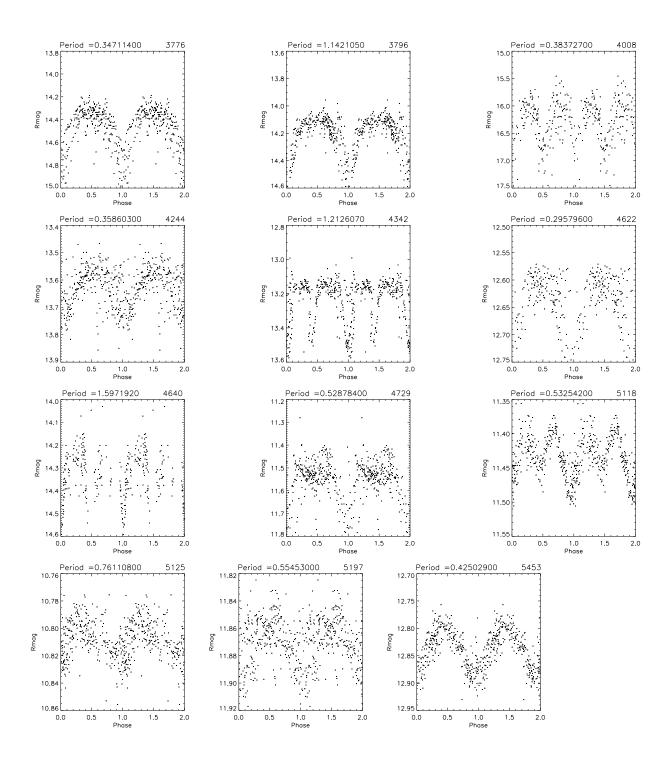


Fig. 3.— Variability index j of the sample plotted over magnitudes of the stars. The line marks the limit of j = 2 used to identify suspected variable stars. The identified variable stars are represented with diamonds.







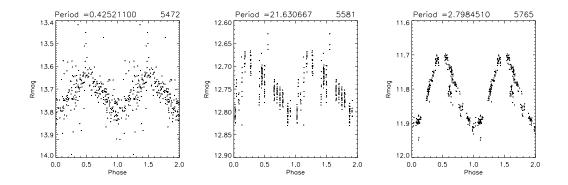


Fig. 4.— Variable stars newly identified in the 2006 campaign in the LRa1 field.

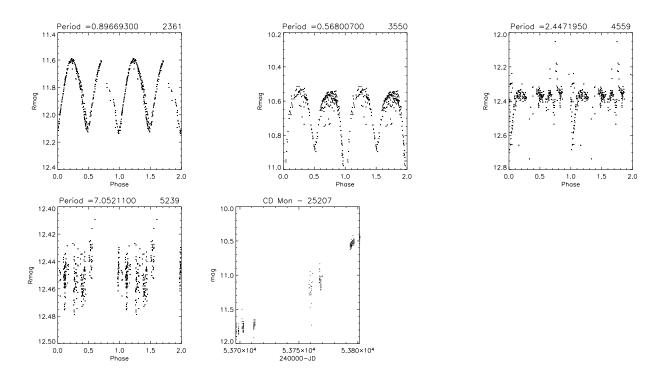


Fig. 5.— The folded lightcurves of stars GU Mon (2361), DD Mon (3550), V 404 Mon (4559), V 501 Mon (5239) and a lightcurve of Mira-type star CD Mon (25207) are shown.

BEST ID	α (J2000)	δ (J2000)	Period(days)	Amplitude(mag)	Mean mag	Type
34*	6 40 12	1943	0.865	12.815	0.170	CEP
47^{*}	$6 \ 43 \ 17$	$19 \ 10 \\ 19 \ 39$	1.921	13.035	0.420	CEP
-11 70*	6 41 9	1953 195	0.837	13.250	0.420	CEP
211	6 39 22	150 1528	0.429	10.434	0.200	CEP
326^{*}	$6 \ 43 \ 36$	1320 131	0.497	14.004	0.400	CEP
489*	6 44 15	05958	0.543	13.090	0.090	EB
515^{*}	6 44 15	0 59 36 0 59 35	0.213	13.053	0.050 0.160	DSCT
856*	6 43 24	$0\ 52\ 48$	0.183	14.151	0.240	DSCT
935*	6 44 52	$0\ 50\ 4$	1.923	11.543	0.080	ELL
995*	6 43 49	0 48 10	0.367	12.655	0.170	ELL
1358	$6\ 47\ 0$	0 39 14	1.095	12.413	0.100	ELL
1835	6 38 14	$0\ 26\ 25$	0.550	12.467	0.250	EW
1873*	6 42 26	$0\ 25\ 21$	0.275	11.491	0.200	EW
2044*	6 40 5	0 20 25	7.976	12.363	0.200	CEP
2057	$6 \ 37 \ 23$	$0 \ 20 \ 0$	0.485	14.418	0.500	CEP
2119*	$6\ 44\ 41$	$0 \ 19 \ 2$	0.289	13.065	0.700	CEP
2300^{*}	$6\ 40\ 41$	$0\ 14\ 26$	0.423	11.290	0.120	CEP
2311	$6\ 37\ 13$	$0\ 14\ 8$	1.295	13.982	0.950	EB
2361^{*}	$6\ 44\ 47$	$0\ 13\ 18$	0.897	11.821	0.550	GU Mon
2453	$6 \ 35 \ 51$	$0 \ 10 \ 4$	0.469	14.268	0.500	CEP
2462	$6 \ 37 \ 2$	$0 \ 9 \ 48$	0.193	12.272	0.170	DSCT
2570^{*}	$6\ 43\ 21$	$0\ 7\ 23$	0.404	12.701	0.080	CEP
2751	$6 \ 39 \ 50$	$0\ 2\ 30$	2.624	11.118	0.200	CEP
3121^{*}	$6\ 45\ 30$	-0711	0.303	14.338	0.250	EW
3550^{*}	$6\ 45\ 58$	-0 17 31	0.568	10.610	0.480	DD Mon
3693*	$6\ 41\ 50$	-0 20 27	0.960	11.331	0.180	CEP
3776^{*}	$6\ 45\ 36$	-0 22 5	0.347	14.414	0.800	CEP
3796^{*}	$6\ 45\ 36$	-0 22 33	1.142	14.173	0.550	EB
4008	$6\ 47\ 1$	-0 28 38	0.384	16.208	0.250	\mathbf{EW}
4244	$6 \ 39 \ 0$	-0 34 53	0.359	13.612	0.270	CEP
4342^{*}	$6\ 41\ 52$	-0 37 40	1.213	13.191	0.500	EA

Table 1.Periodic variable stars detected. Magnitudes are based on calibration againstUSNO catalogue only. IDs marked with asterisk are within CoRoT field of view.

Table 1—Continued

BEST ID	α (J2000)	δ (J2000)	Period(days)	Amplitude(mag)	Mean mag	Туре
4559	6 39 29	-0 44 31	2.447	12.378	0.400	V404 Mon
4622^{*}	$6\ 47\ 18$	-0 45 48	0.296	12.622	0.170	EA
4640	$6\ 47\ 21$	-0 46 19	1.597	14.320	0.450	EB
4729	$6 \ 38 \ 35$	-0 49 14	0.529	11.534	0.400	EA
5118^{*}	$6\ 42\ 46$	-118	0.533	11.436	0.150	ELL
5125^{*}	$6\ 40\ 59$	-1 1 23	0.761	10.809	0.060	CEP
5197^{*}	$6\ 43\ 36$	-1 3 37	0.555	11.868	0.080	CEP
5239^{*}	$6\ 45\ 28$	-1 4 46	7.052	12.450	0.070	V501 Mon
5453^{*}	$6\ 42\ 16$	$-1 \ 10 \ 52$	0.425	12.835	0.140	CEP
5472^{*}	$6\ 42\ 18$	-1 11 24	0.425	13.722	0.250	CEP
5581^{*}	$6\ 45\ 36$	-1 14 19	21.631	12.752	0.140	CEP
5765^{*}	$6\ 41\ 52$	$-1 \ 20 \ 05$	2.798	11.800	0.200	CEP
25207^{*}	6 40 30	-1 4 45		14.6369		CD Mon