# **Revealing evolved massive stars with** Spitzer\*

V. V. Gvaramadze<sup>1,2</sup><sup>†</sup>, A. Y. Kniazev<sup>3,4</sup><sup>‡</sup> and S. Fabrika<sup>5</sup>§

<sup>1</sup>Sternberg Astronomical Institute, Moscow State University, Universitetskij Pr. 13, Moscow 119992, Russia
<sup>2</sup>Isaac Newton Institute of Chile, Moscow Branch, Universitetskij Pr. 13, Moscow 119992, Russia
<sup>3</sup>South African Astronomical Observatory, PO Box 9, 7935 Observatory, Cape Town, South Africa
<sup>4</sup>Southern African Large Telescope Foundation, PO Box 9, 7935 Observatory, Cape Town, South Africa
<sup>5</sup>Special Astrophysical Observatory, Nizhnij Arkhyz, 369167, Russia

Accepted 2010 February 8. Received 2010 January 4; in original form 2009 August 1

### ABSTRACT

Massive evolved stars loss a large fraction of their mass via copious stellar wind or instant outbursts and during certain evolutionary phases they can be identified via the presence of their circumstellar nebulae. In this paper, we present the results of search for compact nebulae (reminiscent of circumstellar nebulae around evolved massive stars) using archival 24  $\mu$ m data obtained with the Multiband Imaging Photometer for Spitzer. We discovered 115 nebulae, most of which bear a striking resemblance to the circumstellar nebulae associated with Luminous Blue Variables (LBVs) and late WN-type (WNL) Wolf-Rayet (WR) stars in the Milky Way and the Large Magellanic Cloud (LMC). We interpret this similarity as an indication that the central stars of detected nebulae are either LBVs or related evolved massive stars. Our interpretation is supported by follow-up spectroscopy of two dozens of these central stars, most of which turns out to be either candidate LBVs (cLBVs), blue supergiants or WNL stars. We expect that the forthcoming spectroscopy of the remaining objects from our list, accompanied by the spectrophotometric monitoring of the already discovered cLBVs, will further increase the known population of Galactic LBVs, which in turn would have profound consequences for better understanding the LBV phenomenon and its role in the transition between hydrogen burning O stars and helium burning WR stars. We also report the detection of an arc-like structure attached to the cLBV HD 326823 and an arc associated with the LBV R99 (HD 269445) in the LMC.

**Key words:** Stars: Wolf-Rayet – stars: individual: HD 326823 – stars: individual: HD 269445 – stars: emission-line, Be circumstellar matter

# arXiv:0909.0458v3 [astro-ph.SR] 8 Feb 2010

### **1 INTRODUCTION**

Massive stars are sources of strong stellar wind whose interaction with the ambient medium results in formation of circumstellar and interstellar nebulae (e.g. Johnson & Hogg 1965; Avedisova 1972; Weaver et al. 1977). The most well-defined (i.e. compact and possessing a high degree of symmetry) nebulae are formed during a brief post-main-sequence phase when (depending on the initial mass) a massive star becomes a Wolf-Rayet (WR) or an Luminous Blue Variable (LBV) one (e.g. Vanbeveren, De Loore & Van Rensbergen 1998; Meynet & Maeder 2003). Most of WR ring-like nebulae are formed via the interaction between the fast WR wind and the slow material shed during the preceding red supergiant phase (e.g. Chevalier & Imamura 1983; Marston 1995; Chen, Wang & Qu 1995; Brighenti & D'Ercole 1995, 1997; Garcia-Segura, Langer & Mac Low 1996a; Smith 1996). These circumstellar nebulae are observed exclusively around WR stars of nitrogen sequence and the majority of them are associated with late WN-type (WNL) stars (e.g. Lozinskaya & Tutukov 1981; Esteban et al. 1993), i.e. with young WR stars whose wind still interacts with the dense circumstellar material (Gvaramadze et al. 2009a). The nebulae associated with LBVs show a wide range of morphologies, from ringlike shells to bipolar lobes and triple-ring systems (e.g. Nota et al. 1995; Weis 2001; Smith 2007). It is believed that the LBV nebulae are formed in sporadic, violent mass-loss events when the evolved massive stars lose a significant fraction of their mass (e.g. Smith & Owocki 2006), although their formation via continuous outflows is possible too (e.g. Robberto et al. 1993; Nota et al. 1995; Garcia-Segura, Langer & Mac Low 1996b; Voors et al. 2000).

The circumstellar nebulae associated with LBV and WNL stars are known to be sources of mid- and far-infrared (IR) emission (e.g. Mathis et al. 1992; Hutsemekers 1997; Trams, Voors & Waters 1998; Marston et al. 1999; Egan et al. 2002; Clark et al. 2003)

<sup>\*</sup> Partially based on observations collected at the German-Spanish Astronomical Center, Calar Alto, jointly operated by the Max-Planck-Institut für Astronomie Heidelberg and the Instituto de Astrofísica de Andalucía (CSIC).

<sup>†</sup> E-mail: vgvaram@mx.iki.rssi.ru

<sup>‡</sup> E-mail: akniazev@saao.ac.za

<sup>§</sup> E-mail: fabrika@sao.ru

and therefore can be detected in the archival data of the *Spitzer Space Telescope*. Detection of nebulae reminiscent of those associated with LBV, WNL and related stars would serve as an indication that their central stars are evolved massive ones, while spectroscopic follow-ups of objects selected in this way would allow us to verify their nature (Clark et al. 2003; Gvaramadze et al. 2009a,b,c).

Until recently, the main channel for detection of new LBV and WR stars in the Milky Way and nearby galaxies was through the narrow-band optical surveys accompanied by spectroscopic followups (e.g. Corral 1996; King, Walterbos & Braun 1998; Shara et al. 1999; Sholukhova, Fabrika & Vlasyuk 1999; Massey et al. 2007). In the Galaxy, however, the optical surveys can reveal only relatively nearby objects, whose emission does not significantly suffer from the interstellar extinction in the Galactic plane. For more distant objects, the breakthrough results were achieved by means of narrow-band IR surveys, which allow to select candidate evolved massive stars via their near- and mid-IR colours almost throughout the whole Galactic disk. The recent efforts in this direction by Homeier et al. (2003), Hadfield et al. (2007), Shara et al. (2009) and Mauerhan, Van Dyk & Morris (2009) lead to the discovery of 72 new WR stars, i.e. resulted in one third increase of the known Galactic population of these objects. Many more WR and LBV stars, however, remain to be discovered (Smith, Crowther & Prinja 1994; Shara et al. 1999; van der Hucht 2001; van Genderen 2001).

In this paper we present a list of 115 compact nebulae (Section 3) detected in the archival data of the *Spitzer Space Telescope*, whose morphology is similar to that of nebulae associated with known LBVs and related objects (Section 2; cf. Carey et al. 2009; Wachter et al. 2009). We believe that the majority of these nebulae is produced by evolved massive stars. Our belief is supported by spectroscopic follow-ups of two dozens of central stars (CSs) of the nebulae from our list, which showed that most of them are either candidate LBVs (cLBVs), blue supergiant or WNL stars (Section 4; Gvaramadze et al., in preparation; Kniazev et al., in preparation).

### 2 SEARCH FOR INFRARED NEBULAE

During the search for bow shocks around OB stars ejected from young star clusters [for motivation of this search see Gvaramadze & Bomans (2008)] using the archival data of the Spitzer Space Telescope (Werner et al. 2004), obtained with the Multiband Imaging Photometer for *Spitzer* (MIPS; Rieke et al. 2004) and the Infrared Array Camera (IRAC; Fazio et al. 2004), we serendipitously discovered several compact (~ 1' - 2' in size) nebulae (see Fig. 1), whose morphology is extremely similar to that of nebulae associated with known (c)LBVs and WNL stars in the Milky Way and the Large Magellanic Cloud (LMC) (e.g. Marston et al. 1999; Voors et al. 2000; Egan et al. 2002; Clark et al. 2003; Weis 2003). Using the SIMBAD database<sup>1</sup>, we found that the CS associated with one of the nebulae (MN114; see Table 1 of Section 3) was identified by Dolidze (1971) as a possible WR star due to the presence in its spectrum of an emission band around  $\lambda$  6750 Å. Our spectroscopic follow-up (carried out with the Russian 6-m telescope in 2008 October-November) confirmed the WR nature of this star and showed that it belongs to the WN8-9h subtype (Gvaramadze et al. 2009a; see also Section 4). On this basis, we interpreted the discovered nebulae as the products of post-main-sequence evolution of massive stars (cf. Carey et al. 2009).

**Figure 1.** *Spitzer* MIPS 24  $\mu$ m images of representative newly discovered nebulae: a) MN1; b) MN7; c) MN21; d) MN23; e) MN27; f) MN30; g) MN43; h) MN46; i) MN48; j) MN55; k) MN59; l) MN79; m) MN82; n) MN96; o) MN98; p) MN108; q) MN112; r) MN113. Here and hereafter the coordinates are in units of RA(J2000) and Dec.(J2000) on the horizontal and vertical scales, respectively.

**Figure 2.** *Spitzer* MIPS 24  $\mu$ m [panels a) –j) and p) –r)] and IRAC 8.0  $\mu$ m [panels k) –o)] images of nebulae associated with Galactic [panels a) – o)] and LMC [panels p) –r)] (c)LBVs and WN stars: a) cLBV Hen 3-519 or WR 31a (WN11h), b) WR 75ab (WN7h), c) cLBV HD 326823, d) cLBV Wray 17-96, e) cLBV HD 316285, f) LBV GAL 024.73+00.69; g) cLBV GAL 026.47+00.02, h) WR 124 (WN8h), i) WR 136 (WN6), j) cLBV GAL 079.29+00.46, k) LBV AG Car or WR 31b (WN11h), l) cLBV Sher 25; m) cLBV Pistol; n) cLBV HD 168625; o) cLBV GAL 025.5+00.2; p) Brey 2 (WN4), q) Brey 13 (WN8), r) LBV R 99 (HD 269445).

To substantiate this interpretation, we searched for IR circumstellar nebulae around the known (c)LBVs and WN stars in the Milky Way and the LMC [see, respectively, Clark, Larionov & Arkharov (2005) and Massey, Waterhouse & DeGioia-Eastwood (2000) for a recent census of Galactic and LMC (c)LBVs, and van der Hucht (2001, 2006) and Breysacher, Azzopardi & Testor (1999) for catalogue of WR stars] using the MIPS  $24 \,\mu m$  data. The detected nebulae are shown on Fig. 2. All but two these nebulae were previously detected either in the optical, radio or IR. To our knowledge, an arc-like nebula attached to the cLBV HD 326823 (Fig. 2c) and a bow shock-like structure to the east of the LMC LBV R99 (HD 269445) (Fig. 2r) are detected for the first time [cf., respectively, Clark et al. (2005) and Weis (2003)]. We note the existence of a halo around the already known IR shell (Trams et al. 1998; Egan et al. 2002) surrounding the cLBV GAL 079.29+00.46 (see Fig. 2j). [This halo was independently detected by Kraemer et al. (2009)]. We also note the clear bipolar appearance of the nebula (known as M1-67) associated with the WN8h star WR 124 (see Fig. 2h). The existence of a bipolar outflow in M1-67 was claimed by Sirianni et al. (1998) on the basis of long-slit spectroscopy of this nebula and subsequently questioned by Grosdidier et al. (2001). Detection of bipolar protrusions in the shell of M 1-67 allows us to confirm the claim by Sirianni et al. (1998). The MIPS  $24 \,\mu\text{m}$  images of nebulae associated with the LBV AG Car and four cLBVs, Pistol Star, Sher 25, HD 168625 and GAL 025.5+00.2, are saturated and we give their IRAC 8.0  $\mu$ m images. The Spitzer images of HD 168625, HD 316285 and GAL 025.5+00.2 were earlier presented by, respectively, Smith (2007), Morris (2008) and Phillips & Ramos-Larios (2008a).

Comparison of Fig. 2 with Fig. 1 shows a striking similarity between the majority of known and newly discovered nebulae. For example, we draw attention to the nebula MN112 (Fig. 1q) associated with the newly detected cLBV (see Section 4 for more details), whose shell-halo morphology is reminiscent of that of the nebula of cLBV GAL 079.29+00.46 (Fig. 2j). Other striking examples are the bipolar nebulae MN79 (Fig. 1l) and MN13 (Fig. 3) which show a strong resemblance to the nebulae around, respectively, the WNL star WR 124 (Fig. 2h) and the cLBV HD 168625 (Fig. 2n). This similarity provides further evidence that the discovered nebulae could be products of post-main-sequence evolution of massive stars and motivated us for a systematic search for similar nebulae in the *Spitzer Space Telescope* archival data. The goal of the search is to identify new LBVs and related stars via detection of compact IR nebulae and spectroscopic follow-up of their CSs.

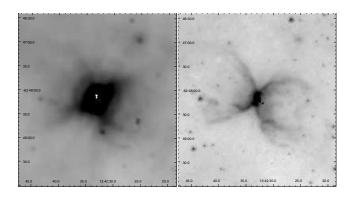


Figure 3. Spitzer MIPS 24 µm (left) and IRAC 8 µm images of MN13.

Figure 4. Spitzer MIPS 24  $\mu$ m (left) and IRAC 5.8  $\mu$ m images of MN56.

Since we know from experience that most of newly detected nebulae are visible only at  $24 \,\mu m$  (cf. Carey et al. 2009), we used for the search the MIPS  $24 \,\mu m$  data obtained within the framework of the 24 and 70 Micron Survey of the Inner Galactic Disk with MIPS (MIPSGAL; Carey et al. 2009) and the Cygnus-X Spitzer Legacy Survey<sup>2</sup> (Hora et al. 2009). The first survey mapped 278 square degrees of the inner Galactic plane:  $-65^{\circ} < l < -10^{\circ}$  and  $10^{\circ} < l < 65^{\circ}$  for  $|b| < 1^{\circ}$ , while the second one covers 24 square degrees in Cygnus X - one of the most massive star forming complexes in the Milky Way (e.g. Reipurth & Schneider 2008). The MIPS imaging data were retrieved from the Spitzer archive using the Leopard software. The visual inspection of the data revealed a multitude of compact nebulae possessing one or another type of symmetry, ranging from pure circular to bilateral or bipolar (cf. Billot et al. 2009). From these nebulae we selected the ones with detectable CSs, which constitute our sample for spectroscopic followup.

To identify the CSs we used the Two Micron All Sky Survey (2MASS; Skrutskie et al. 2006), which provides images in the three near-IR  $J(1.25 \,\mu\text{m})$ ,  $H(1.65 \,\mu\text{m})$ , and  $K_s(2.16 \,\mu\text{m})$  bandpasses with the limiting magnitudes of 16.4, 15.5 and 14.8, respectively. Most of the identified CSs are highly-reddened ( $J - K_s \gtrsim 1$  mag) objects with no optical counterparts in the Digitized Sky Survey II (DSS-II; McLean et al. 2000), which covers 98 per cent of the celestial sphere in the *R* band and provides images to the limiting magnitude of ~ 21. Six CSs are marginally detected or absent on 2MASS images, while visible at IRAC (3.6, 4.5, 5.8 and 8.0  $\mu$ m)

# *Revealing evolved massive stars with Spitzer* 3

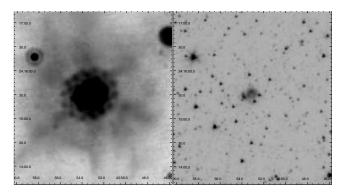


Figure 5. Spitzer MIPS 24 µm (left) and IRAC 3.6 µm images of MN111.




Figure 6. Spitzer MIPS 24  $\mu$ m (left) and IRAC 8  $\mu$ m images of MN94.

images obtained within the framework of the Galactic Legacy Infrared Mid-Plane Survey Extraordinaire (GLIMPSE; Benjamin et al. 2003).

The selected nebulae are listed in Table 1 of Section 3. We caution that this list should not be considered complete. Detection of weak and small-scale nebulae is hampered by the complex environment of star-forming regions (see, e.g., Fig. 1f), while identification of bright objects might be precluded due to the saturation of MIPS 24  $\mu$ m images. In the latter case, inspection of IRAC images of the saturated MIPS sources could be useful. Several interesting objects revealed in this way are MN2, MN4, MN56, MN83 and MN111 (see Fig. 4 and Fig. 5).

The majority of rejected (sourceless) nebulae are compact ( $\leq 0.5$  arcmin in diameter) circular objects. Some of them have limb brightened or bilateral morphology, while others exhibit more complex brightness distribution. A first example of sourceless nebulae discovered with the MIPS was reported by Morris et al. (2006), who found a bilateral shell in the Galactic First Look Survey with the Spitzer Space Telescope. This nebula (like most of the nebulae detected in the Spitzer data) is visible only at  $24 \,\mu\text{m}$ . The IR spectroscopy of the nebula showed that its emission arises almost solely from the [O IV] 25.89  $\mu$ m emission line, which explains the unusual colour of the nebula. The most likely interpretation of the shell is that it is a distant young supernova remnant (Morris et al. 2006). It is possible, therefore, that some of the (sourceless) nebulae we rejected are also the distant supernova remnants. On the other hand, some of them could be very distant circumstellar nebulae, whose highly-reddened CSs are beyond the detection limits of the current IR surveys.

All but two of the nebulae presented in Table 1 were detected

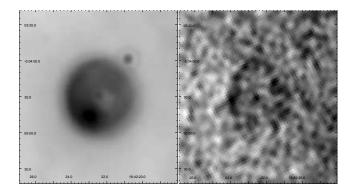


Figure 7. Spitzer MIPS 24 µm (left) and MAGPIS 20 cm images of MN87.




Figure 8. Spitzer MIPS 24  $\mu$ m (left) and MAGPIS 20 cm images of the cLBV GAL 026.47+00.02.

in the data of the MIPSGAL survey; the high resolution images of these nebulae are available in the NASA/IPAC Infrared Science Archive<sup>3</sup>. The majority of the nebulae are visible only at MIPS  $24 \,\mu m$  images and few of them have counterparts in the IRAC wavebands (3.6 –  $8.0 \mu m$ ). In some cases, the IRAC images show more spectacular structures than the MIPS  $24 \,\mu m$  ones (see Fig. 3 and Fig. 6). Two nebulae, MN18 and MN102 (see Table 1), have optical counterparts, respectively, in the SuperCOS-MOS H-alpha Survey (SHS; Parker et al. 2005) and the DSS-II. MN18 is associated with an early B supergiant (see Section 4), while MN102 is most likely a planetary nebula (PN) with the [WC] CS (Gvaramadze et al., in preparation). Nebulae located in the region  $5^{\circ} < l < 48.5^{\circ}, |b| < 0.8^{\circ}$  are covered by the Multi-Array Galactic Plane Imaging Survey (MAGPIS; Helfand et al. 2006). Four of them (MN83, MN86, M87 and MN101) have radio counterparts at 20 cm (e.g. Fig. 7). For the sake of completeness, we note that MAGPIS covers several known (c)LBVs, of which the cLBV GAL026.47+00.02 has a very interesting radio counterpart (Fig. 8), whose appearance strikingly resembles the tore-like structure of MN56 (see right panel of Fig. 4).

# **3** LIST OF INFRARED NEBULAE

Table 1 gives the list of nebulae with CSs discovered in the archival *Spitzer* MIPS 24  $\mu$ m data. We initialize nebulae with MN (i.e. the MIPS nebulae) and assign a sequence number to each object in

column 1. Columns 2 and 3 give the equatorial coordinates of CSs associated with the nebulae (taken from the 2MASS catalogue; Skrutskie et al. 2006). Columns 4-6 and 7-9 give the B,V,R and J,H,K<sub>S</sub> magnitudes of the CSs, taken, respectively, from the NOMAD (Zacharias et al. 2004) and 2MASS catalogues. Column 10 classifies the nebulae in the following conditional types: R round (e.g. Fig. 1d and Fig. 1g), E - ellipsoidal (e.g. Fig. 1a and Fig. 1h), BP - bipolar (e.g. Fig. 11 and Fig. 3), BL - bilateral (e.g. Fig. 1b and Fig. 1k), C - complex (e.g. Fig. 4 and Fig. 5). Column 11 gives the angular size of the nebulae. Comments on individual objects are given in column 12. This column also gives the IRAC 3.6  $\mu$ m magnitudes for five CSs which are either marginally detected on 2MASS images or visible only at the IRAC wavelengths (see Section 2); these magnitudes were extracted from the GLIMPSEI Spring '07 Catalog and the GLIMPSE 3D, 2007-2009 Catalog<sup>4</sup>.

# 4 SPECTROSCOPIC CONFIRMATIONS AND FURTHER WORK

To prove the availability of our method to search for evolved massive stars via detection of their IR circumstellar nebulae (Gvaramadze et al. 2009a,b,c), we took spectra of two dozens of CSs associated with nebulae from our list (the details of these observations will be presented in Gvaramadze et al., in preparation and Kniazev et al., in preparation). Most of these stars turns out to be either cLBVs, blue supergiants or WNL stars.

Fig. 9 shows a montage of six representative spectra taken with the South African Astronomical Observatory 1.9-m telescope (top and middle left panels), the Russian 6-m telescope (bottom left panel) and the 3.5-m telescope in Calar Alto (right panels). The obtained spectra were reduced using standard IRAF and MIDAS routins and the nearby background spectra were subtracted. All six stars are highly reddened objects with  $A_V > 5 - 10$  mag so that their spectra steeply rise towards the red and show numerous diffuse interstellar bands. The high extinction towards the stars makes the nebular contamination of their optical spectra negligible; in all but one spectra the nebular emissions were not detected.

The first row gives spectra of two early OB supergiants associated, respectively, with MN18 (Fig. 10) and MN108 (Fig. 1p). The spectrum of the CS of MN18 shows numerous narrow absorption lines of H<sub>I</sub> and He<sub>I</sub>. N<sub>II</sub> lines are also visible in absorption while the He II absorptions are only marginally detected. We consider this star as an early B supergiant. As we already mentioned in Section 2, MN18 is one of the two nebulae from our list with detected optical counterparts (see Fig. 10). Correspondingly, the spectrum of MN18 shows the prominent nebular emissions – the H $\alpha$  line flanked by the [N II]  $\lambda\lambda$  6548, 6584 lines. Note that MN18 was earlier classified as a PN by Kwok et al. (2008), who named it as PNG 321.0-00.7. The spectrum of the CS of MN108 shows strong absorption lines of H<sub>I</sub> and He<sub>I</sub>. Numerous He II absorption lines are also detected, of which the strongest are  $\lambda\lambda$  4686 and 5412. Most likely this star is an O supergiant.

The second row gives spectra of two cLBVs [MN46 (Fig. 1h) and MN112 (Fig. 1q)]. The spectrum of the CS of MN46 shows strong emission lines of hydrogen with wide wings. The He I emission lines are weak and wide. The spectrum is remarkable by the presence of a forest of Fe II and [Fe II] emission lines typical of

Table 1. List of MIPS  $24\,\mu m$  nebulae.

| Name         | RA (J2000)                 | Dec. (J2000)               | В          | V          | R          | J              | Н              | $K_s$         | Туре      | Size ("×")  | Comments                                       |
|--------------|----------------------------|----------------------------|------------|------------|------------|----------------|----------------|---------------|-----------|-------------|--|
| MN1          | 11 44 18.10                | -62 45 20.2                | 17.37      | 17.04      | 14.85      | 10.00          | 8.72           | 7.78          | Е         | 60×70       |  |
| MN2          | 12 00 58.82                | -63 12 59.9                | -          | 13.23      | -          | 13.29          | 12.65          | 12.53         | R,BL      | 30          |  |
| MN3          | 12 10 13.37                | -62 50 58.3                | -          | -          | -          | 16.08          | 14.47          | 14.13         | R         | 20          |  |
| MN4          | 12 17 10.37                | -62 06 27.1                | -          | -          | -          | 13.94          | 12.58          | 11.98         | BL        | 35×45       |  |
| MN5          | 12 29 41.70                | -62 13 08.4                | 16.60      | 16.71      | 17.47      | 14.94          | 13.74          | 12.20         | С         | 25          |  |
| MN6<br>MN7   | 12 47 17.74<br>13 10 04.87 | -63 00 34.3<br>-63 11 30.1 | - 15.20    | _<br>14.38 |            | 15.62<br>9.54  | 15.07<br>7.95  | 14.73<br>6.38 | R,BL<br>E |             | Wray 16-126 (Be) <sup>(1)</sup>                |
| MN7<br>MN8   | 13 10 04.87                | -63 11 50.1<br>-63 17 45.8 | -          | 14.58      | -          | 9.34<br>12.27  | 11.00          | 0.38<br>10.19 | ь<br>R,BL | 10×20<br>55 | wray 10-120 (Be)                               |
| MN9          | 13 14 57.05                | -62 23 53.3                | _          | -          | _          | 13.83          | 11.88          | 10.19         | E K,BL    | 15×25       |  |
| MN10         | 13 19 33.87                | -62 38 44.8                | 10.98      | 10.36      | 9.94       | 8.25           | 8.01           | 7.84          | R         | 40          | CD-61 3738 (B5Iap) <sup>(2)</sup>              |
| MN11         | 13 27 08.11                | -62 03 19.8                | -          | -          | 17.62      | 12.92          | 11.95          | 11.28         | BP        | 30×45       | CD 01 5750 (D5mp)                              |
| MN12         | 13 27 17.85                | -63 19 28.1                | _          | _          | _          | 14.52          | 14.17          | 13.54         | BP        | 30×45       |  |
| MN13         | 13 42 33.08                | -62 48 11.3                | _          | _          | _          | 15.15          | 13.27          | 10.07         | BP        | 140         |  |
| MN14         | 14 31 11.00                | -61 02 02.1                | 14.22      | 13.27      | 12.98      | 11.80          | 11.41          | 11.03         | BP        | 60          |  |
| MN15         | 15 01 35.02                | -58 00 26.1                | _          | _          | _          | 15.39          | 14.04          | 13.30         | R,BL      | 40          |  |
| MN16         | 15 07 56.37                | -58 18 23.8                | 17.47      | 17.34      | 16.58      | 9.28           | 7.82           | 6.96          | R         | 64          |  |
| MN17         | 15 13 42.17                | -58 53 18.5                | 18.58      | _          | 17.37      | 13.31          | 12.49          | 12.05         | BL        | 20          |  |
| MN18         | 15 16 41.00                | -58 22 26.0                | 14.59      | 12.84      | 11.98      | 9.22           | 8.72           | 8.38          | BP        | 100×150     | blue supergiant <sup>(3)</sup>                 |
| MN19         | 15 19 59.90                | -57 24 15.2                | 16.86      | 15.64      | 14.78      | 12.77          | 12.35          | 11.99         | R,BL      | 40          |  |
| MN20         | 15 31 41.30                | -56 08 53.0                | _          | -          | -          | -              | -              | -             | R         | 25          | weak 2MASS $K_s$ source                        |
| MN21         | 15 33 08.10                | -56 12 20.0                | -          | -          | -          | 11.68          | 9.69           | 8.57          | R         | 90          |  |
| MN22         | 15 34 12.01                | -55 29 57.4                | -          | -          | -          | 16.19          | 14.66          | 13.74         | R,BL      | 25          |  |
| MN23         | 15 35 26.53                | -56 04 12.3                | -          | _          | -          | 13.84          | 12.39          | 11.46         | R         | 140         | WN7 star <sup>(4)</sup>                        |
| MN24         | 15 35 53.00                | -55 57 04.6                | -          | -          | -          | 13.43          | 11.86          | 11.25         | R         | 80          |  |
| MN25         | 15 38 56.77                | -56 37 22.9                | 17.87      | -          | -          | 14.65          | 14.08          | 13.86         | R,BL      | 20          |  |
| MN26         | 15 45 27.46                | -53 56 02.6                | 19.70      | -          | 18.81      | 15.73          | 14.98          | 14.11         | E         | 55×70       |  |
| MN27         | 15 45 59.14                | -53 32 32.5                | -          | -          | -          | 14.58          | 12.22          | 10.87         | R         | 100         |  |
| MN28         | 15 46 51.72                | -53 44 58.8                | -          | -          | -          | 17.78          | 16.53          | 15.02         | R         | 70          |  |
| MN29         | 15 48 36.40                | -54 30 46.9                | -          | -          | _          | 17.83          | 12.24          | 9.48          | R         | 80          |  |
| MN30         | 15 48 42.07                | -55 07 42.2                | 18.94      | 16.52      | 14.51      | 7.93           | 6.73           | 5.98          | R         | 215         |  |
| MN31         | 15 49 05.43                | -53 44 12.8                | -          | -          | -          | 13.40          | 9.74           | 7.79          | R         | 35          |  |
| MN32         | 15 49 25.97                | -55 13 41.6                | 20.40      | -          | 19.21      | 15.34          | 13.55          | 12.68         | R         | 50<br>20    |  |
| MN33         | 15 52 54.77                | -52 59 47.0                | -          | _          | -          | 15.81          | 14.10          | 12.82         | BL<br>R   | 20<br>90    | [2, 6] - 11, 90  mag                           |
| MN34         | 15 58 11.48                | -52 55 50.4                | -          | -          | -          | _<br>13.77     | -              | -<br>9.98     | R<br>R    | 90<br>120   | [3.6]=11.80 mag                                |
| MN35<br>MN36 | 15 58 13.78<br>15 58 45.84 | -52 57 51.4<br>-54 11 48.9 | _<br>18.53 | _          | _<br>16.67 | 13.89          | 11.37<br>13.12 | 9.98<br>12.66 | R         | 40          |  |
| MN30<br>MN37 | 15 59 18.88                | -54 07 37.5                | -          | _          | -          | -              | -              | -             | R         | 25          | [3.6]=14.40 mag                                |
| MN38         | 16 05 52.99                | -52 50 37.8                | _          | _          | _          | 14.66          | 13.89          | 13.28         | R         | 25<br>75    | [5.0]=14.40 mag                                |
| MN39         | 16 10 26.55                | -51 21 25.3                | _          | _          | _          | 17.65          | 15.36          | 11.26         | R         | 35          |  |
| MN40         | 16 11 32.21                | -51 29 06.4                | 18.25      | 15.52      | 14.82      | 10.62          | 10.08          | 9.80          | R         | 45          |  |
| MN41         | 16 26 34.28                | -50 21 01.9                | _          | _          | 16.26      | 9.93           | 8.55           | 7.74          | R         | 50          | PN(?) <sup>(5)</sup>                           |
| MN42         | 16 31 37.82                | -48 14 55.3                | _          | _          | -          | 16.57          | 12.60          | 10.28         | E         | 40×45       |  |
| MN43         | 16 32 14.11                | -47 50 40.1                | _          | _          | _          | 14.20          | 12.50          | 11.79         | R         | 135         | WN5 <sup>(6)</sup>                             |
| MN44         | 16 32 39.95                | -49 42 13.8                | 16.55      | 16.39      | 14.43      | 8.41           | 7.46           | 6.81          | R         | 50          | EM* VRMF55 (emission line star) <sup>(7)</sup> |
| MN45         | 16 36 42.78                | -46 56 20.7                | _          | _          | -          | 11.71          | 7.89           | 5.82          | R         | 50          |  |
| MN46         | 16 43 16.37                | -46 00 42.4                | 17.12      | 15.66      | 12.92      | 6.26           | 5.08           | 4.21          | Е         | 120×140     | Hen 2-179; cLBV <sup>(8)</sup>                 |
| MN47         | 16 46 17.35                | -45 08 47.9                | _          | -          | -          | 15.38          | 11.87          | 9.85          | Е         | 30×45       |  |
| MN48         | 16 49 37.70                | -45 35 59.2                | 17.64      | 15.83      | 13.82      | 7.24           | 6.09           | 5.42          | R         | 200         |  |
| MN49         | 17 07 23.16                | -40 07 41.0                | -          | -          | -          | 12.07          | 9.48           | 7.70          | BP        | 40×65       |  |
| MN50         | 17 07 23.34                | -39 56 50.5                | 19.30      | 16.70      | 13.48      | 7.01           | 5.33           | 4.63          | Е         | 60×90       |  |
| MN51         | 17 08 29.13                | -39 25 07.7                | -          | -          | -          | 10.49          | 8.22           | 7.11          | E         | 90×100      |  |
| MN52         | 17 09 22.37                | -40 08 01.2                | -          | -          | -          | 15.44          | 14.10          | 13.04         | R         | 20          |  |
| MN53         | 17 09 24.78                | -40 08 45.6                | -          | -          | -          | 12.98          | 10.84          | 8.53          | R         | 50          |  |
| MN54         | 17 09 33.99                | -40 09 10.1                | -          | -          | -          | 11.70          | 10.31          | 9.75          | E         | 25×40       |  |
| MN55         | 17 11 01.00                | -39 45 18.7                | 20.94      | _          | 17.59      | 9.73           | 8.04           | 6.96          | R         | 65          |  |
| MN56         | 17 11 16.69                | -39 31 31.3                | -          | -          | -          | 10.47          | 8.77           | 7.83          | C         | -           |  |
| MN57         | 17 20 08.04                | -36 13 23.9                | 21.22      | -          | 17.51      | 11.78          | 10.66          | 10.06         | E         | 45×70       |  |
| MN58         | 17 37 47.54                | -31 37 33.4                | -          | -          | -          | 11.77          | 9.25           | 7.79          | R         | 75<br>75    |  |
| MN59<br>MN60 | 17 39 18.99                | -31 24 24.3                | 17.71      | 15.61      | 13.87      | 8.44           | 7.59           | 7.08          | R,BL      | 75<br>55    |  |
| MN60<br>MN61 | 17 42 07.62                | -26 02 13.4                | -          | _          | 18.62      | 13.90<br>13.38 | 12.74<br>10.54 | 12.31<br>8.99 | R<br>R    | 55<br>40    |  |
| MN61<br>MN62 | 17 42 14.02<br>17 42 19.32 | -29 55 36.1<br>-32 35 32.2 | _          | _          | _          | 13.38          | 10.54<br>12.65 | 8.99<br>12.19 | к<br>BP   | 40<br>45    |  |
|              | 17 42 19.32<br>17 43 09.50 | -32 33 32.2<br>-33 51 11.0 | _          | _          | _          | - 13.91        | 12.65          | - 12.19       | R         | 45<br>25    | [3.6]=13.95 mag                                |
| MN63         |                            |                            | _          | _          | _          | _              | -              | -             | 11        | 40          | 13.01-13.73 11142                              |
| MN63<br>MN64 | 17 43 59.85                | -30 28 38.5                | 17.04      | 13.75      | 11.93      | 5.74           | 4.78           | 4.07          | Е         | 110×140     | 2MASS J17435981-3028384 (M2) <sup>(9)</sup>    |

Table 1. (continued)

| Name         | RA(J2000)   | Dec.(J2000) | В     | V     | R     | J     | Н     | $K_s$        | Туре | Size $('' \times '')$ | Comments                            |
|--------------|-------------|-------------|-------|-------|-------|-------|-------|--------------|------|-----------------------|-------------------------------------|
| MN65         | 17 45 40.77 | -27 09 15.0 | _     | -     | 16.98 | 14.59 | 14.49 | 14.01        | R    | 25                    |                                     |
| MN66         | 17 47 05.21 | -27 25 33.5 | -     | -     | 18.52 | 14.84 | 14.98 | 14.38        | BL   | 45                    |                                     |
| MN67         | 17 48 39.21 | -26 23 15.9 | -     | -     | _     | 14.43 | 12.87 | 12.25        | R    | 30                    |                                     |
| MN68         | 18 02 22.34 | -22 38 00.2 | -     | -     | _     | 13.60 | 11.07 | 9.60         | R    | 55                    |                                     |
| MN69         | 18 02 43.91 | -22 37 47.0 | -     | -     | -     | 13.38 | 11.34 | 10.34        | BL   | 30×40                 |                                     |
| MN70         | 18 03 56.68 | -22 56 00.0 | -     | -     | 18.78 | 14.02 | 13.33 | 12.93        | R    | 30                    |                                     |
| MN71         | 18 04 39.66 | -21 41 34.0 | 19.74 | -     | 16.74 | 13.32 | 12.54 | 12.01        | Е    | 35×45                 |                                     |
| MN72         | 18 04 44.44 | -21 50 25.7 | _     | _     | _     | 13.33 | 10.58 | 9.20         | Е    | 15×25                 |                                     |
| MN73         | 18 05 14.84 | -23 47 09.3 | _     | _     | _     | 14.76 | 13.23 | 12.57        | R    | 30                    |                                     |
| MN74         | 18 06 12.92 | -21 17 45.7 | 11.90 | 11.76 | 11.68 | 11.23 | 10.98 | 10.22        | R    | 25                    | HD 313771 (B9) <sup>(10)</sup>      |
| MN75         | 18 06 36.21 | -19 53 47.3 | _     | _     | _     | 10.83 | 9.10  | 8.01         | R    | 30                    | PN(?) <sup>(11)</sup>               |
| MN76         | 18 07 05.17 | -20 15 16.3 | _     | _     | _     | 14.87 | 12.67 | 11.16        | R    | 50                    |                                     |
| MN77         | 18 13 31.20 | -18 56 43.0 | _     | _     | 20.11 | 11.57 | 10.34 | 9.65         | R,BL | 45                    |                                     |
| MN78         | 18 17 15.54 | -14 53 05.1 | _     | _     | _     | 13.89 | 12.86 | 11.95        | R    | 90                    |                                     |
| MN79         | 18 28 33.41 | -11 46 44.2 | _     | _     | _     | 14.36 | 11.42 | 9.71         | BP   | 45×70                 |                                     |
| MN80         | 18 33 39.55 | -08 07 08.5 | _     | _     | _     | 13.00 | 9.85  | 8.15         | R    | 80                    |                                     |
| MN81         | 18 33 43.47 | -08 23 35.3 | _     | _     | _     | 14.43 | 12.03 | 9.81         | R    | 35                    |                                     |
| MN82         | 18 37 33.49 | -06 46 28.8 | _     | _     | _     | 14.46 | 12.63 | 11.69        | BP   | 40×50                 |                                     |
| MN83         | 18 39 23.01 | -05 53 19.9 | _     | _     | _     | 13.19 | 10.09 | 8.39         | E    | 30×45                 | LBV(?) <sup>(12)</sup>              |
| MN84         | 18 41 59.73 | -05 15 39.4 | 18.80 | _     | 15.77 | 7.96  | 6.53  | 5.68         | R    | 60                    |                                     |
| MN85         | 18 42 06.31 | -03 48 22.5 | -     | _     | -     | 11.95 | 10.22 | 9.16         | R    | 120                   |                                     |
| MN86         | 18 42 08.27 | -03 51 02.9 |       | -     | _     | 11.95 | 10.22 | 9.10<br>9.27 | R    | 90                    | interacts with MN81                 |
| MN87         | 18 42 08.27 | -05 04 30.1 | -     | _     |       | 11.85 | 10.20 | 9.27<br>8.68 | R    | 90<br>60              | interacts with MINOT                |
|              | 18 42 22.47 | -03 56 34.1 | -     | -     | -     |       |       |              |      | 20                    | [3.6]=13.51 mag                     |
| MN88<br>MN89 |             | -03 35 38.6 | -     | -     | -     | -     | -     | -            | R    | 20<br>15×35           | [5.0] = 15.51  mag                  |
|              | 18 44 54.85 |             | -     | -     | -     | 14.19 | 12.26 | 10.40        | BP   |                       |                                     |
| MN90         | 18 45 55.94 | -03 08 29.7 | -     | -     | -     | 15.45 | 11.51 | 9.37         | R    | 60<br>120             | WD 1211 (WN 71)(13)                 |
| MN91         | 18 49 27.39 | -01 04 20.3 | 18.31 | 16.42 | 14.05 | 10.94 | 10.07 | 9.47         | R    | 120                   | WR 121b (WN7h) <sup>(13)</sup>      |
| MN92         | 18 50 01.97 | -00 56 14.3 | -     | -     | -     | 13.77 | 12.65 | 12.03        | BP   | 40×60                 |                                     |
| MN93         | 18 50 39.80 | 00 04 45.4  | -     | -     | _     | 16.39 | 13.64 | 12.17        | R,BL | 45                    |                                     |
| MN94         | 18 50 47.24 | 01 04 59.1  | -     | -     | -     | 13.05 | 11.04 | 9.94         | BP   | 40                    |                                     |
| MN95         | 18 51 00.29 | -00 32 31.0 | -     | -     | _     | 14.11 | 12.08 | 11.00        | R    | 45                    |                                     |
| MN96         | 18 51 02.95 | -00 58 24.2 | -     | -     | _     | 11.88 | 10.14 | 9.13         | R    | 135                   |                                     |
| MN97         | 18 53 05.82 | 00 11 35.8  | -     | -     | -     | 14.43 | 12.54 | 11.64        | E    | 35×40                 |                                     |
| MN98         | 19 01 16.69 | 03 55 10.8  | -     | -     | -     | 15.22 | 11.66 | 9.69         | R    | 65                    |                                     |
| MN99         | 19 03 29.45 | 04 07 20.2  | -     | -     | -     | 16.11 | 14.57 | 13.96        | R    | 20                    |                                     |
| MN100        | 19 04 21.07 | 06 00 01.2  | 20.02 | -     | 17.06 | 14.78 | 12.96 | 11.57        | R    | 95                    |                                     |
| MN101        | 19 06 24.54 | 08 22 01.6  | -     | -     | 16.78 | 9.66  | 7.92  | 6.85         | R    | 45                    |                                     |
| MN102        | 19 06 33.65 | 09 07 21.1  | -     | -     | 17.40 | 15.59 | 14.86 | 13.88        | R,BL | 45                    | $[WC]^{14}$                         |
| MN103        | 19 07 57.95 | 07 55 21.5  | -     | -     | -     | -     | -     | -            | R    | 25                    | [3.6]=13.89 mag                     |
| MN104        | 19 08 46.19 | 08 43 29.0  | -     | -     | -     | 16.52 | 15.33 | 14.44        | R    | 15×20                 |                                     |
| MN105        | 19 10 04.27 | 10 43 29.2  | -     | -     | -     | 15.21 | 14.68 | 13.75        | R,BL | 40                    |                                     |
| MN106        | 19 13 32.75 | 08 27 03.1  | -     | -     | 17.21 | 12.38 | 10.98 | 10.45        | R    | 70                    |                                     |
| MN107        | 19 24 03.34 | 13 39 49.4  | 18.96 | 16.78 | 15.29 | 10.16 | 9.21  | 8.60         | R    | 40                    |                                     |
| MN108        | 19 26 58.96 | 18 46 44.0  | 17.69 | 15.52 | 15.23 | 11.66 | 11.11 | 10.79        | BP   | 50                    | blue supergiant <sup>(15)</sup>     |
| MN109        | 19 28 14.58 | 17 16 23.1  | -     | -     | -     | 14.44 | 12.19 | 11.06        | Е    | $15 \times 20$        | blue supergiant (?) <sup>(16)</sup> |
| MN110        | 19 30 33.49 | 18 35 56.7  | 20.50 | 17.97 | 17.29 | 11.96 | 11.04 | 10.55        | BL   | 20×25                 |                                     |
| MN111        | 19 43 53.19 | 24 15 31.3  | 17.59 | 16.64 | 15.60 | 13.91 | 13.12 | 12.20        | С    | _                     |                                     |
| MN112        | 19 44 37.60 | 24 19 05.9  | 16.42 | 14.64 | 13.68 | 8.86  | 8.02  | 7.42         | R    | 100                   | cLBV <sup>(17)</sup>                |
| MN113        | 19 44 42.96 | 23 11 33.9  | 15.49 | 14.20 | 13.10 | 9.92  | 9.38  | 9.10         | R    | 60                    |                                     |
| MN114        | 20 17 08.12 | 41 07 27.0  | 16.54 | 15.18 | 14.53 | 10.15 | 9.27  | 8.65         | R    | 135                   | WR 138a (WN8-9h) <sup>(18)</sup>    |
| MN115        | 20 35 16.03 | 42 20 16.4  | _     | 17.20 | 17.76 | 11.61 | 9.95  | 8.88         | BP   | 75×100                | · /                                 |

(1) SIMBAD; (2) SIMBAD; (3) this paper; (4) Mauerhan et al. (2009); (5) Suárez et al. (2006); (6) Shara et al. (2009); (7) SIMBAD; (8) this paper; (9) SIMBAD; (10) SIMBAD; (11) Phillips & Ramos-Larios (2008b); (12) Davies et al. (2007); (13) Gvaramadze et al. (2009b); (14) Gvaramadze et al., in preparation; (15) this paper; (16) Phillips & Ramos-Larios (2008c); (17) Gvaramadze et al. (2009c); (18) Gvaramadze et al. (2009a).

LBVs during visual minimum (e.g. Massey et al. 2007 and references therein). Overall, the spectrum is quite reminiscent of that of the recently discovered LBV star in the nuclear region of M33 (Valeev, Sholukhova & Fabrika 2009). The spectrum of the CS of MN112 is almost identical to that of the bona fide LBV PCygni [see Gvaramadze et al. (2009c) for details], while the nebula itself is reminiscent of that of the cLBV GAL 079.29+00.46 (see Sec-

tion 2). Like in P Cygni, the spectrum is dominated by strong emission lines of H and He I and numerous permitted lines of N II, Fe III and Si II. The only forbidden line detected in the spectrum is the line of [N II]  $\lambda$  5755.

The third row gives spectra of two WNL stars associated with MN114 and MN91. These stars, WR 138a and WR 121b, were studied in detail by Gvaramadze et al. (2009a,b). The spectrum of

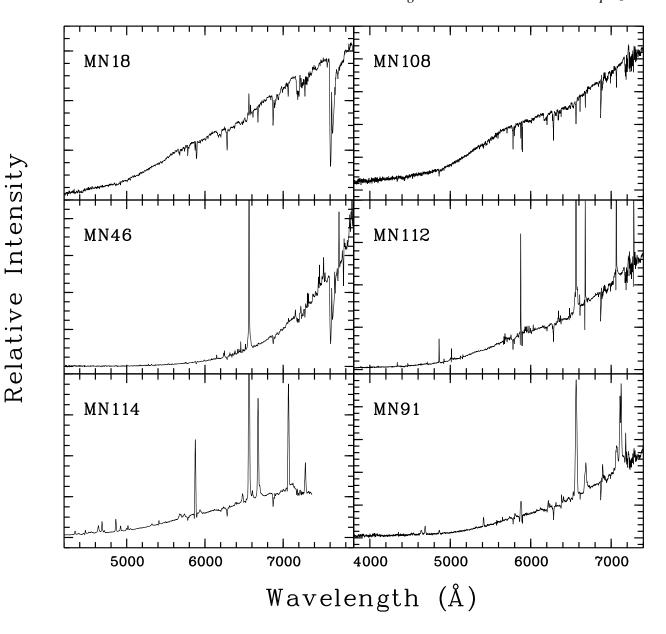


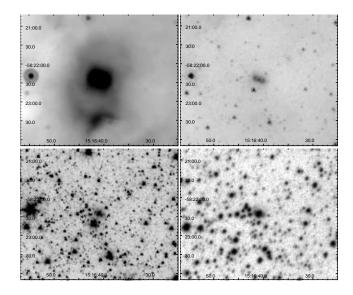
Figure 9. Spectra of CSs of six nebulae discovered with Spitzer. See text for details.

WR 138a is dominated by strong emission lines of H I, He I and He II. Emission lines of N II, N III, C III, N IV and Si IV are present as well. The three-dimensional classification for WN stars by Smith et al. (1996) suggests that WR 138a belongs to the WN8-9h subtype (Gvaramadze et al. 2009a). The spectrum of WR 121b is similar in many respects to that of WR 138a. The effective temperature of this star, however, is somewhat higher, which is manifested in weaker emissions of H I, much stronger emissions of N IV  $\lambda\lambda$ 7111, 7123 and the presence of the C IV  $\lambda$ 5808 emission line. We identified WR 121b as a WN7h star (Gvaramadze et al. 2009b).

An additional prove of the availability of our method to search for evolved massive stars comes from the fact that the CSs associated with two nebulae from our list [namely MN23 (Fig. 1d) and MN43 (Fig. 1g)] were identified as WR candidates on the basis of their, respectively, near- and mid-IR colours (Mauerhan et al. 2009) and emission in the near-IR narrow-band filters (Shara et al. 2009), and confirmed as WN7 and WN5 stars in spectroscopic follow-ups. We also searched for possible IR nebulae around other WN stars discovered by these authors and by Hadfield et al. (2007) and found that the WN9-10h star HDM1 (Hadfield et al. 2007) does show signatures of a circumstellar nebula (most prominent at  $8 \mu m$ ).

### **5** CONCLUSION AND FURTHER WORK

The results of preliminary spectroscopic study of CSs of compact nebulae detected with *Spitzer* showed that the IR imaging provides a powerful tool for revealing evolved massive stars and suggested that a significant fraction of newly detected nebulae is created by evolved massive stars. With our accepted proposals for optical and infrared spectroscopy (with the Russian 6-m and the VLT telescopes) of the remaining stars from our list we expect to complete their spectral classification in the nearest future. We expect also



**Figure 10.** MN18 at four wavelengths: *top left*: MIPS  $24 \mu m$ ; *top right* and *bottom left*: IRAC 8.0 and  $3.6 \mu m$ ; *bottom right*: SHS.

that the forthcoming spectrophotometric monitoring of the already detected cLBVs accompanied by inspection of archival plates will allow us to increase the known population of Galactic LBVs. Needless to say that confirmation of the LBV nature of only few objects from our list would have profound consequences for understanding the LBV phenomenon and its role in the transition between mainsequence O stars and hydrogen depleted WR stars (Conti 1976; Stahl 1986; Humphreys & Davidson 1994; Langer et al. 1994; Crowther, Hillier & Smith 1995; Stothers & Chin 1996; Pasquali et al 1997; Smith & Conti 2008).

# 6 ACKNOWLEDGEMENTS

We thank the Calar Alto Observatory for allocation of director's discretionary time to this programme and the anonymous referee for useful suggestions and comments allowing us to improve the content and the presentation of the paper. VVG acknowledges the Deutsche Forschungsgemeinschaft for partial financial support. AYK acknowledges support from the National Research Foundation of South Africa. The research has made use of the NASA/IPAC Infrared Science Archive, which is operated by the Jet Propulsion Laboratory, California Institute of Technology, under contract with the National Aeronautics and Space Administration, the SIMBAD database and the VizieR catalogue access tool, both operated at CDS, Strasbourg, France.

# REFERENCES

- Avedisova V.S., 1972, SvA, 15, 708
- Benjamin R.A. et al., 2003, PASP, 115, 953
- Billot N., Flagey N., Noriega-Crespo A., Shenoy S., Carey S., Mizuno D., Kraemer K., Latter B., 2009, BAAS, 41, 762
- Breysacher J., Azzopardi M., Testor G., 1999, A&AS, 137, 117
- Brighenti F., D'Ercole, A., 1995, MNRAS, 277, 53
- Brighenti F., D'Ercole, A., 1997, MNRAS, 285, 387
- Carey S.J. et al., 2009, PASP, 121, 76
- Chen Y., Wang Z.-R., Qu Q.-Y., 1995, ApJ, 438, 950
- Chevalier R.A., Imamura J.N., 1983, ApJ, 270, 554

- Clark J. S., Larionov V.M., Arkharov A., 2005, A&A, 435, 239
- Clark J.S., Egan M.P., Crowther P.A., Mizuno D.R., Larionov V.M., Arkharov A., 2003, A&A, 412, 185
- Conti P.S., 1976, MSRSL, 9, 193
- Corral L.J., 1996, AJ, 112, 1450
- Crowther P.A., Hillier D.J., Smith L.J., 1995, A&A, 293, 172
- Davies B., Figer D.F., Kudritzki R.-P., MacKenty J., Najarro F., Herrero A., 2007, ApJ, 671, 781
- Dolidze M.V., 1971, Astron. Tsirk., 629, 6
- Egan M.P., Clark J.S., Mizuno D.R., Carey S.J., Steele I.A., Price S.D., 2002, ApJ, 572, 288

Esteban C., Smith L.J., Vilchez J.M., Clegg R.E.S., 1993, A&A, 272, 299

- Fazio G.G. et al., 2004, ApJS, 154, 10
- Garcia-Segura G., Langer N., Mac Low M.-M., 1996b, A&A, 305, 229
- Garcia-Segura G., Langer N., Mac Low M.-M., 1996a, A&A, 316, 133
- Grosdidier Y., Moffat A.F.J., Blais-Ouellette S., Joncas G., Acker A., 2001, ApJ, 562, 753
- Gvaramadze V.V., Bomans D.J., 2008, A&A, 490, 1071
- Gvaramadze V.V. et al., 2009a, MNRAS, 400, 524
- Gvaramadze V.V., Kniazev A.Y., Hamann W.-R., Berdnikov L.N., Fabrika S., Valeev A.F., 2009b, MNRAS, in press (astro-ph/0911.0181)
- Gvaramadze V.V. et al., 2009c, MNRAS, in press (astro-ph/0912.5080)
- Johnson H.M., Hogg D.E., 1965, ApJ, 142, 1033
- Hadfield L.J., van Dyk S.D., Morris P.W., Smith J.D., Marston A.P., Peterson D.E., 2007, MNRAS, 376, 248
- Helfand D.J., Becker R.H., White R.L., Fallon A., Tuttle S., 2006, AJ, 131, 2525
- Humphreys R.M., Davidson K., 1994, PASP, 106, 1025
- Homeier N.L., Blum R.D., Pasquali A., Conti P.S., Damineli A., 2003, A&A, 408, 153
- Hora J.L., et al., 2009, BAAS, 41, 498
- Hutsemekers D., 1997, in Nota A., Lamers H.J.G.L.M., eds, ASP Conf. Ser. Vol. 120, Luminous Blue Variables: Massive Stars in Transition. Astron. Soc. Pac., San Francisco, p. 316
- King N.L., Walterbos R.A.M., Braun R., 1998, ApJ, 507, 210
- Kraemer K.E., et al., 2009, BAAS, 41, 467
- Kwok S., Zhang Y., Koning N., Huang H.-H., Churchwell E., 2008, ApJS, 174, 426
- Langer N., Hamann W.-R., Lennon M., Najarro F., Pauldrach A.W.A., Puls J., 1994, A&A, 290, 819
- Lozinskaya T.A., Tutukov A.V., 1981, NInfo, 49, 21
- Marston, A.P., 1995, AJ, 109, 1839
- Marston A.P., Welzmiller J., Bransford M.A., Black J.H., Bergman P., 1999, ApJ, 518, 769
- Massey P., Waterhouse E., DeGioia-Eastwood K., 2000, AJ, 119, 2214
- Massey P., McNeill R.T., Olsen K.A.G., Hodge P.W., Blaha C., Jacoby G.H., Smith R.C., Strong S.B., 2007, AJ, 134, 2474
- Mathis J.S., Cassinelli J.P., van der Hucht K.A., Prusti T., Wesselius P.R., Williams P.M., 1992, ApJ, 384, 197
- Mauerhan J., Van Dyk S., Morris P., 2009, PASP, 121, 591
- McLean B.J., Greene G.R., Lattanzi M.G., Pirenne B., 2000, in Manset N., Veillet C., Crabtree D., eds, ASP Conf. Ser. Vol. 216, Astronomical Data Analysis Software and Systems IX. Astron. Soc. Pac., San Francisco, p. 145
- Meynet G., Maeder A., 2003, A&A, 404, 975
- Morris P., 2008, in Bresolin F., Crowther P.A., Puls J., eds, IAU Symp. 250, Massive Stars as Cosmic Engines, p. 361
- Morris P.W., Stolovy S., Wachter S., Noriega-Crespo A., Pannuti T.G., Hoard D.W., 2006, ApJ, 640, L179
- Nota A., Livio M., Clampin M., Schulte-Ladbeck R., 1995, ApJ, 448, 788
- Parker Q.A. et al., 2005, MNRAS, 362, 689
- Pasquali A., Langer N., Schmutz W., Leitherer C., Nota A., Hubeny I., Moffat A.F.J., 1997, ApJ, 478, 340
- Phillips J.P., Ramos-Larios G., 2008b, MNRAS, 386, 995
- Phillips J.P., Ramos-Larios G., 2008c, MNRAS, 387, 407
- Phillips J.P., Ramos-Larios G., 2008a, MNRAS, 390, 1170
- Reipurth B., Schneider N., 2008, in Handbook of Star Forming Regions,

Volume I: The Northern Sky, ASP Monograph Publications, Vol. 4.

Edited by Bo Reipurth, p.36 Rieke G.H. et al., 2004, ApJS, 154, 25

Robberto M., Ferrari A., Nota A., Paresce F., 1993, A&A, 269, 330

- Shara M.M., Moffat A.F.J., Smith L.F., Niemela V.S., Potter M., Lamontagne R., 1999, AJ, 118, 390
- Shara M.M. et al., 2009, AJ, 138, 402
- Sholukhova O.N., Fabrika S.N., Vlasyuk V.V., 1999, AstL, 25, 14
- Sirianni M., Nota A., Pasquali A., Clampin M., 1998, A&A, 335, 1029
- Skrutskie M.F. et al., 2006, AJ, 131, 1163
- Smith L.J., 1996, in Vreux J.M., Detal A., Fraipont-Caro D., Gosset E., Rauw G., eds, Wolf-Rayet stars in the framework of stellar evolution. Liege: Universite de Liege, Institut d'Astrophysique, p. 381
- Smith L.J., Crowther P.A., Prinja, R.K., 1994, A&A, 281, 833
- Smith L.F., Shara M.M., Moffat A.F.J., 1996, MNRAS, 281, 163
- Smith N., 2007, AJ, 133, 1034
- Smith N., Conti P.S., 2008, ApJ, 679, 1467
- Smith N., Owocki S.P., 2006, ApJ, 645, L45
- Stahl O., 1986, A&A, 164, 321
- Stothers R.B., Chin C.-W., 1996, ApJ, 468, 842
- Suárez O., García-Lario P., Manchado A., Manteiga M., Ulla A., Pottasch S.R., 2006, A&A, 458, 173
- Trams N.R., Voors R.H.M., Waters L.B.F.M., 1998, Ap&SS, 255, 195
- Valeev A.F., Sholukhova O., Fabrika S., 2009, MNRAS, 396, L21
- van Genderen, A.M., 2001, A&A, 366, 508
- van der Hucht K.A., 2001, New Astr. Rev., 45, 135
- van der Hucht K.A., 2006, A&A, 458, 453
- Vanbeveren D., De Loore C., Van Rensbergen W., 1998, A&AR, 9, 63
- Voors R.H.M. et al., 2000, A&A, 356, 501
- Wachter S., Van Dyk S., Hoard D.W., Morris P., 2009, BAAS, 41, 721
- Weaver R., McCray R., Castor J., Shapiro P., Moore R., 1977, ApJ, 218, 377
- Weis K., 2001, RvMA, 14, 261
- Weis K., 2003, A&A, 408, 205
- Werner M.W. et al., 2004, ApJS, 154, 1
- Zacharias N., Monet D.G., Levine S.E., Urban S.E., Gaume R., Wycoff G.L., 2004, AAS, 205, 4815

This figure "Fig.1a.jpg" is available in "jpg" format from:

This figure "Fig.1b.jpg" is available in "jpg" format from:

This figure "Fig.1c.jpg" is available in "jpg" format from:

This figure "Fig.1d.jpg" is available in "jpg" format from:

This figure "Fig.1e.jpg" is available in "jpg" format from:

This figure "Fig.1f.jpg" is available in "jpg" format from:

This figure "Fig.1g.jpg" is available in "jpg" format from:

This figure "Fig.1h.jpg" is available in "jpg" format from:

This figure "Fig.1i.jpg" is available in "jpg" format from:

This figure "Fig.1j.jpg" is available in "jpg" format from:

This figure "Fig.1k.jpg" is available in "jpg" format from:

This figure "Fig.11.jpg" is available in "jpg" format from:

This figure "Fig.1m.jpg" is available in "jpg" format from:

This figure "Fig.1n.jpg" is available in "jpg" format from:

This figure "Fig.10.jpg" is available in "jpg" format from:

This figure "Fig.1p.jpg" is available in "jpg" format from:

This figure "Fig.1q.jpg" is available in "jpg" format from:

This figure "Fig.1r.jpg" is available in "jpg" format from:

This figure "Fig.2a.jpg" is available in "jpg" format from:

This figure "Fig.2b.jpg" is available in "jpg" format from:

This figure "Fig.2c.jpg" is available in "jpg" format from:

This figure "Fig.2d.jpg" is available in "jpg" format from:

This figure "Fig.2e.jpg" is available in "jpg" format from:

This figure "Fig.2f.jpg" is available in "jpg" format from:

This figure "Fig.2g.jpg" is available in "jpg" format from:

This figure "Fig.2h.jpg" is available in "jpg" format from:

This figure "Fig.2i.jpg" is available in "jpg" format from:

This figure "Fig.2j.jpg" is available in "jpg" format from:

This figure "Fig.2k.jpg" is available in "jpg" format from:

This figure "Fig.2l.jpg" is available in "jpg" format from:

This figure "Fig.2m.jpg" is available in "jpg" format from:

This figure "Fig.2n.jpg" is available in "jpg" format from:

This figure "Fig.20.jpg" is available in "jpg" format from:

This figure "Fig.2p.jpg" is available in "jpg" format from:

This figure "Fig.2q.jpg" is available in "jpg" format from:

This figure "Fig.2r.jpg" is available in "jpg" format from: