## UNUSUALLY WIDE BINARIES: ARE THEY WIDE OR UNUSUAL?

Adam L. Kraus and Lynne A. Hillenbrand

California Institute of Technology, Department of Astrophysics, MC 105-24, Pasadena, CA 91125

Draft version October 29, 2018

# ABSTRACT

We describe an astrometric and spectroscopic campaign to confirm the youth and association of a complete sample of candidate wide companions in Taurus and Upper Sco. Our survey found fifteen new binary systems (3 in Taurus and 12 in Upper Sco) with separations of 3-30" (500-5000 AU) among all of the known members with masses of 2.5-0.012  $M_{\odot}$ . The total sample of 49 wide systems in these two regions conforms to only some expectations from field multiplicity surveys. Higher-mass stars have a higher frequency of wide binary companions, and there is a marked paucity of wide binary systems near the substellar regime. However, the separation distribution appears to be log-flat, rather than declining as in the field, and the mass ratio distribution. The maximum separation also shows no evidence of a limit at  $\lesssim$ 5000 AU until the abrupt cessation of any wide binary formation at system masses of ~0.3  $M_{\odot}$ . We attribute this result to the post-natal dynamical sculpting that occurs for most field systems; our binary systems will escape to the field intact, but most field stars are formed in denser clusters and do not. In summary, only wide binary systems with total masses  $\lesssim 0.3 M_{\odot}$  appear to be "unusually wide".

Subject headings: stars:binaries:visual, stars:formation, stars:pre-main-sequence

## 1. INTRODUCTION

The frequency and properties of multiple star systems are important diagnostics for placing constraints on star formation processes. This motivation has prompted numerous attempts to characterize the properties of nearby binary systems in the field. These surveys (e.g. Duquennoy & Mayor 1991; Fischer & Marcy 1992; Close et al. 2003; Bouy et al. 2003; Burgasser et al. 2003) have found that binary frequencies and properties are very strongly dependent on mass. Solar-mass stars have high binary frequencies ( $\gtrsim 60\%$ ) and maximum separations of up to  $\sim 10^4$  AU. By contrast, M dwarfs have moderately high binary frequencies (30-40%) and few binary companions with separations of more than  $\sim 500$  AU, while brown dwarfs have low binary frequencies ( $\sim 15\%$  for all companions with separations  $\gtrsim 2-4$  AU) and few companions with separations >20 AU.

The mass-dependent decline in the maximum observed binary separation (or binding energy) has been described by Reid et al. (2001) and Burgasser et al. (2003) with an empirical function that is exponential at high masses and quadratic at low masses. The mechanism that produces the mass dependence is currently unknown. Simulations show that the empirical limit is not a result of dynamical evolution in the field (e.g. Burgasser et al. 2003; Weinberg et al. 1987) since the rates of binary disruption (due to single stellar encounters with small impact parameters) and evolution in the separation distribution (due to many encounters at large impact parameters) are far too low. This suggests that the limit must be set early in stellar lifetimes, either as a result of the binary formation process or during early dynamical evolution in relatively crowded natal environments.

Studies of nearby young stellar associations have iden-

tified several candidate systems which might be unusually wide binaries (Chauvin et al. 2004; Caballero et al. 2006; Jayawardhana & Ivanov 2006; Luhman et al. 2006a, 2007; Close et al. 2007; Kraus & Hillenbrand 2007b). However, there are several factors that must be considered when interpreting these discoveries. Most were identified serendipitously and not as part of a survey, so the actual frequency of these candidates is not well constrained. Further, several of these systems do not seem to be unusual in comparison to field systems of similar mass. Finally, many of these systems have not been surveyed at high angular resolution, so they could be hierarchical multiples with higher total masses.

We began addressing these problems by using archival 2MASS data to systematically search for candidate wide binary systems among all of the known members of three nearby young associations (Upper Sco, Taurus-Auriga, and Chamaeleon-I; Kraus & Hillenbrand 2007a, hereafter KH07a). Our results broadly agreed with the standard paradigm; there is a significant deficit of wide systems among very low-mass stars and brown dwarfs as compared to their more massive brethren. However, we also found that most of these wide systems were concentrated in the very sparsest T associations, Taurus and Cham-I. Upper Sco is not significantly more dense than either of these associations, so it is unclear why it might have such a meager wide binary population. We also found a few candidate systems which appeared to be unusually wide for their mass. However, photometric criteria alone are not sufficient to reject all background stars.

In this paper, we describe our astrometric and spectroscopic followup campaign to confirm or reject the youth and association of our new sample of candidate binary companions. In Section 2, we describe the compilation of our sample of candidate wide binary systems. In Section 3, we describe the observations and analysis conducted for our survey, and in Section 4, we evaluate this evi-

Electronic address: alk@astro.caltech.edu Electronic address: lah@astro.caltech.edu

dence in order to distinguish association members from field stars. Finally, in Section 5, we describe the massdependent binary frequency, mass ratio distribution, and separation distribution of these systems, plus we examine the criteria that might define an "unusually wide" binary system.

## 2. SAMPLE

We drew the sample from our previous companion search (KH07a), which used 2MASS photometry to identify candidate companions to members of Taurus, Upper Sco, and Cham-I. The survey used PSF-fitting photometry of the 2MASS atlas images to identify close (1-5'')companions and archival data from the 2MASS Point Source Catalog to identify well-resolved  $(\gtrsim\!5'')$  companions. For this study, we do not include any of the candidates in Cham-I or the southern subgroup of Upper Sco (USco-B) since our observations were all conducted from northern sites. We consider every candidate in the other two associations with a separation of >3'' (out to a limit of 30") and a flux ratio of  $\Delta K \lesssim 3$  (corresponding to mass ratios  $q \gtrsim 0.1$ ). We also considered all 14 candidates in Taurus with larger flux ratios, yielding a complete sample down to the  $10\sigma$  flux limit of 2MASS (K = 14.3); we were not able to gather sufficient information to consider one of the 3 candidates with large flux ratios in Upper Sco.

We list all of the previously-unconfirmed candidate companions in our sample in Table 1. Some of the sources in our sample have been identified previously in the literature as either field stars or association members based on a wide variety of characteristics: proper motions, the presence of a disk, low surface gravity, or the presence of lithium. We summarize these identifications in Tables 2 and 3, respectively. Table 3 also includes all of the systems we identified in a similar compilation in KH07a.

Finally, in Tables 1-3 we have compiled updated spectral types for all members of our sample. Our original survey used the spectral types assigned in the discovery survey or in compilation papers (e.g. Kenvon & Hartmann 1995), but a significant number of system components have had more precise spectral type estimates published since their discovery. Unless otherwise noted, the masses were estimated using the methods described in Section 3.4. In hierarchical multiple systems where components are themselves known to be multiple from previous AO, speckle, or RV surveys, we have noted the known or estimated spectral type of each, and report the corresponding known or estimated system mass. We also have updated the spectral types and multiplicity (and therefore the masses) for all sample members that do not have wide companions, so the analysis in Section 5 is performed with a uniform sample.

## 3. OBSERVATIONS AND ANALYSIS

## 3.1. Optical Spectroscopy

We obtained intermediate-resolution optical spectra for 14 Taurus candidates and 8 Upper Sco candidates that were wide enough to be easily resolved and optically bright enough to be observed with short ( $\leq 10 \text{ min}$ ) exposures. These spectra were measured with the Double Spectrograph (Oke & Gunn 1982) on the Hale 5m telescope at Palomar Observatory in December 2006 and May 2007. The spectra presented here were obtained with the red channel using a 316 l/mm grating and a 2.0" slit, yielding a spectral resolution of  $R \sim 1250$  over a wavelength range of 6400-8800 angstroms. Wavelength calibration was achieved by observing a standard lamp after each science target, and flux normalization was achieved by periodic observation of spectrophotometric standard stars from the compilation by Massey et al. (1988). We summarize all of the observations in Table 4.

The spectra were processed using standard IRAF<sup>1</sup> tasks; we used the IRAF task SPLOT to measure equivalent widths of spectral lines. Several of the fainter candidates have very noisy spectra because we recognized from short preliminary exposures that they were heavily reddened background stars and not late-type association members; given their brightness and color, these candidates would possess deep TiO bands if they were members.

# 3.2. Near-Infrared Spectroscopy

We obtained intermediate-resolution near-infrared spectra for 11 of our Taurus candidates that were too faint and red for optical spectroscopy. These spectra were obtained using NIRSPEC on the Keck-II 10m telescope on JD 2454398 with the NIRSPEC-7 (K) filter using the low-resolution grating and a 0.76" slit. The corresponding spectral resolution is  $R \sim 1500$  spanning 1.95-2.37 microns, though variations in the deep telluric absorption features shortward of 2.05  $\mu$ m limit the useful range to  $\lambda \gtrsim 2.05 \ \mu$ m. Wavelength calibration was achieved with respect to standard Ne lamps, and telluric correction was achieved by observing a bright F star, HD 26784.

All spectra were obtained in an ABBA nod pattern to allow for sky subtraction. As for the optical spectra above, the infrared spectra were processed using standard IRAF tasks, and we used the IRAF task SPLOT to measure equivalent widths of spectral lines. We summarize the observations in Table 4.

#### 3.3. Imaging

We obtained high-precision astrometric measurements for a subset of our candidate companion sample in the course of several adaptive optics observing runs at the Keck-2 10m telescope and the Palomar Hale 200" telescope. All observations were obtained using the facility adaptive optics imagers, NIRC2 and PHARO. Most of our targets were observed using natural guide star adaptive optics (NGSAO), but several faint targets were observed at Keck with laser guide star adaptive optics (LGSAO; Wizinowich et al. 2006). We also observed a small number of targets with seeing-limited imaging during periods of moderate cloud cover that prevented the use of adaptive optics. We summarize all of these observations in Table 5.

For faint targets, images were obtained using the K'filter at Keck or the  $K_s$  filter at Palomar. For brighter targets, we used the  $Br\gamma$  filter, which attenuates flux by a factor of ~10 relative to broadband K filters. All of our NIRC2 observations were obtained in the 10 mas

<sup>&</sup>lt;sup>1</sup> IRAF is distributed by the National Optical Astronomy Observatories, which are operated by the Association of Universities for Research in Astronomy, Inc., under cooperative agreement with the National Science Foundation.

Known Member	Candidate Companion	Sep	PA	$\Delta K$	$SpT_{known}^{a}$	Ref
		('')	(deg)	(mag)		
	Taurus					
2M04414489+2301513	2M04414565+2301580	12.37	57.3	-3.31	M8.25	1
2M04080782 + 2807280	2M04080771 + 2807373	9.43	351.1	-1.96	M3.75	1
LkCa 15	2M04391795 + 2221310	27.62	4.6	-1.14	K5	4
FW Tau	2M04292887 + 2616483	12.22	246.7	0.03	M5.5+?	3
GM Aur	2M04551015 + 3021333	28.31	202.2	0.28	K7	$\overset{\circ}{4}$
2M04161885 + 2752155	2M04161754 + 2751534	28.04	218.2	0.60	M6.25	1
CFHT-Tau-7	2M04321713+2421556	21.76	207.2	0.82	M5.75	1
HBC 427	2M04560252 + 3020503	14.90	154.0	0.89	K5+?	5
I04158+2805	2M04185906 + 2812456	25.34	28.9	0.98	M5.25	1
JH 112	2M04324938 + 2253082	6.56	34.3	1.03	K7	7
V710 Tau AB	2M04315968 + 1821305	27.97	105.7	1.39	M0.5 + M2	9
CFHT-Tau-21	2M04221757 + 2654364	23.31	152.1	2.06	M2	1
V410 X-rav1	2M04175109 + 2829157	27.95	137.4	2.66	M4	8
2M04213460 + 2701388	2M04213331 + 2701375	17.18	265.7	2.70	M5.5	2
I04385 + 2550	2M04413842 + 2556448	18.94	343.3	3.03	M0.5	6
DO Tau	2M04382889+2611178	28.75	8.4	3.28	M0	7
CFHT 4	2M04394921 + 2601479	24.40	72.9	3.56	M7	18
I04216 + 2603	2M04244376 + 2610398	27.96	337.0	3.66	M0	7
V410 X-ray 5a	2M04190271+2822421	13.27	47.7	3.67	M5.5	21
V410 X-ray 6	2M04190223+2820039	26.49	34.4	4.22	M5.5	21
MHO-Tau-2	2M04142440 + 2805596	26.32	269.9	4.32	M2.5 + M2.5	20
V410 X-ray 2	2M04183574 + 2830254	17.72	105.6	4.47	M0	22
IS Tau	2M04333746 + 2609550	10.85	57.4	4.82	M0+M3.5	19
CoKu Tau/3	2M04354076 + 2411211	12.60	349.2	4.97	M1	7
FM Tau	2M04141556 + 2812484	26.21	91.7	4.98	M0	7
LkCa 4	2M04162839 + 2807278	8.86	154.6	5.25	K7	7
IS Tau	2M04333467 + 2609447	28.73	261.1	5.64	M0 + M3.5	19
FO Tau	2M04144741 + 2812219	26.19	250.8	5.98	M3.5 + M3.5	19
DG Tau	2M04270370 + 2606067	16.43	234.3	6.71	K2	6
	Upper Sc	o				
SCH160758.50-203948.90	2M16075796-2040087	21.52	200.7	-4.78	M6	13
USco80	2M15583621-2348018	12.27	15.2	-1.89	M4	17
DENIS162041.5-242549.0	2M16204196-2426149	26.73	164.5	-1.28	M7.5	10
SCH161511.15-242015.56	2M16151239-2420091	17.96	69.8	-1.04	M6	13
UScoJ160700.1-203309	2M16065937 - 2033047	11.65	293.1	-0.40	M2	16
SCH161825.01-233810.68	2M16182365-2338268	24.73	229.1	-0.20	M5	13
SCH162135.91-235503.41	2M16213638-2355283	25.65	165.3	-0.19	M6	13
ScoPMS048	ScoPMS 048 B	3.05	192.1	0.25	K2+M4	15
SCH160758.50-203948.90	2M16075693- $2039424$	22.94	285.5	1.39	M6	13
RXJ 1555.8-2512	2M15554839-2512174	8.91	318.4	1.71	G3	12
RXJ 1558.8-2512	2M15585415 - 2512407	11.35	130.1	1.88	M1	12
GSC 06213-01459	GSC 06213-01459 B	3.18	305.5	2.14	K5	11
UScoJ160936.5-184800	2M16093658 - 1847409	19.97	2.2	2.22	M3	16
ScoPMS042b	2M16102177 - 1904021	4.58	6.8	2.31	M3	14
RXJ 1602.8-2401B	2M16025116-2401502	7.22	352.9	2.69	K4	12
UScoJ160245.4-193037	2M16024735 - 1930294	28.19	72.9	2.74	M5	16
GSC 06784-00997	2M16101888 - 2502325	4.81	240.4	2.90	M1	11
GSC 06785-00476	2M15410726-2656254	6.30	82.6	3.04	G7	11
UScoJ161031.9-191305	2M16103232-1913085	5.71	114.0	3.74	K7	16
RXJ 1555.8-2512	2M15554788 - 2512172	14.61	298.1	4.24	G3	12
GSC 06784-00039	2M16084438-2602139	13.53	77.5	5.12	G7	11

 TABLE 1

 CANDIDATE WIDE COMPANIONS IN TAURUS AND UPPER SCO

NOTE. — The astrometry and photometry for each candidate system have been adopted from our re-reduction of the 2MASS atlas images (KH07a). References: (1) Luhman (2006a), (2) Luhman (2004), (3) White & Ghez (2001), (4) Simon et al. (2000), (5) Steffen et al. (2001), (6) White & Hillenbrand (2004), (7) Kenyon & Hartmann (1995), (8) Strom & Strom (1994), (9) Hartigan et al. (1994), (10) Martín et al. (2004), (11) Preibisch et al. (1994), (12) Kunkel (1999), (13) Slesnick et al. (2006a), (14) Walter et al. (1994), (15) Prato et al. (2002a), (16) Preibisch et al. (2002), (17) Ardila et al. (2000), (18) Martín et al. (2001), (19) Hartigan & Kenyon (2003), (20) Briceno et al. (1998), (21) Luhman (1999), (22) Luhman & Rieke (1998).

<sup>a</sup> Entries with multiple spectral types denote components which are themselves known to be multiple; if the spectral type for a component has not been measured, it is listed as "?".

pix<sup>-1</sup> or 40 mas pix<sup>-1</sup> modes, depending on whether the binary could fit in the narrow-frame FOV (10.18") or required the wide-frame FOV (40.64"). All PHARO observations were obtained with the 25 mas pix<sup>-1</sup> mode (FOV = 25.6"). All Palomar image sets were obtained in a five-point box dither pattern. At Keck, all NGSAO observations and early LGSAO observations were obtained in a three-point box dither pattern (designed to avoid the bottom-left quadrant, which suffers from high

read noise); later LGSAO observations were obtained in a diagonal two-point dither pattern because experience showed that dithers degrade the AO correction until several exposures have been taken with the Low-Bandwidth Wavefront Sensor, imposing a significant overhead.

Most of the targets are relatively bright and require very short integration times to avoid nonlinearity, so most exposures were taken in correlated double-sampling mode, for which the array read noise is 38 electrons

TABLE 2 Previously Confirmed Field Stars

Known Member	Field Star	Sep ('')	PA (deg)	$\Delta K$ (mag)	Evidence	Ref
IP Tau V410 Anon 20 USco160428.4-190441 USco161039.5-191652	NLTT 13195 V410 Anon 21 GSC06208-00611 SIPS1610-1917	$15.75 \\ 22.71 \\ 24.15 \\ 14.95$	55.7 115.3 134.3 183.2	$5.08 \\ 0.62 \\ 0.51 \\ 1.98$	Proper Motion Early SpT Lithium Proper Motion	Salim & Gould (2003) Luhman (2000) Preibisch et al. (1998) Deacon & Hambly (2007) <sup>a</sup>

NOTE. — The astrometry and photometry for each pair of stars have been adopted from our re-reduction of the 2MASS atlas images (KH07a).

<sup>a</sup> Deacon & Hambly (2007) identified SIPS1610-1917 as USco161039.5-191652, but inspection of the original photographic plates shows that SIPS1610-1917 is the candidate companion that we identified in KH07a (2M16103950-1917073). Its high proper motion demonstrates that it is a field star, not a bound companion.

Primary	Secondary	Sep (")	PA (deg)	$\frac{\Delta K}{(\text{mag})}$	$SpT_{prim}^{a}$	$SpT_{sec}^{a}$	Refs
		Ta	urus				
2M04554757 + 3028077	2M04554801 + 3028050	6.31	115.7	2.18	M4.75	M5.5	1
DH Tau	DI Tau	15.23	126.0	0.21	M0+M7.5	M0+?	2, 3, 4
FS Tau	Haro 6-5B	19.88	275.8	3.57	M0+M3.5	K5	5, 6
FV Tau	FV Tau/c	12.29	105.7	1.43	K5+cont	M2.5 + M3.5	2, 3, 5
FZ Tau	FY Tau	17.17	250.5	0.70	K7	MO	2
GG Tau Aab	GG Tau Bab	10.38	185.1	2.61	K7 + M0.5	M5.5 + M7.5	7
GK Tau	GI Tau	13.14	328.4	0.42	K7+cont	K5	2, 8
HBC 352	HBC 353	8.97	70.8	0.28	G5	K3	2 2
HBC 355	HBC 354	6.31	298.3	0.91	K2	K2	2
HN Tau A	HN Tau B	3.10	18.7	3.19	K5	M4.5	8, 9
HP Tau-G2	HP Tau	21.30	296.9	0.40	G0	K3	2, 10
HP Tau-G2	HP Tau-G3	10.09	243.4	1.57	G0	K7+?	2, 10
HV Tau AB	HV Tau C	3.76	43.9	4.35	M2+?	K6	6, 11
J1-4872 Aab	J1-4872 Bab	3.38	232.9	0.69	M0+M0	M1+M1	8
LkHa332-G1	LkHa332-G2	25.88	254.5	0.28	M1+?	M0.5 + M2.5	2, 5, 12
MHO-Tau-1	MHO-Tau-2	3.93	153.9	0.01	M2.5	M2.5	13
UX Tau AC	UX Tau Bab	5.856	269.7	2.22	K2+M3	M2+?	8
UZ Tau Aab	UZ Tau Bab	3.56	273.5	0.24	M1+?	M2+M3	2, 5, 14, 1
V710 Tau A	V710 Tau B	3.03	178.5	-0.13	M0.5	M2	9
V773 Tau	2M04141188 + 2811535	23.38	215.9	5.43	K2+K5+M0.5+?	M6.25	1, 15
V807 Tau	GH Tau	21.77	195.2	0.83	K5+M2+?	M2+M2	5, 25
V928 Tau	CFHT-Tau-7	18.25	228.2	2.27	M0.5+?	M5.75	2, 16, 17
V955 Tau	LkHa332-G2	10.51	35.3	0.01	K7+M2.5	M0.5 + M2.5	2, 5, 12
XZ Tau	HL Tau	23.31	271.2	0.12	M2+M3.5	K5	2, 5
		Upp	er Sco				,
RXJ1558.1-2405A	RXJ1558.1-2405B	18.15	254.4	2.10	K4+?	M5+?	18, 19
RXJ1604.3-2130A	RXJ1604.3-2130B	16.22	215.9	0.92	K2	M2+?	18, 19
ScoPMS 052	RXJ1612.6-1859	19.06	269.5	1.62	K0+M2	M1	20, 21
UScoJ160428.4-190441	UScoJ160428.0-19434	9.77	321.3	1.73	M3+?	M4	22, 23
UScoJ160611.9-193532 A	UScoJ160611.9-193532 B	10.78	226.5	0.76	M5+M5	M5	22, 24
UScoJ160707.7-192715	UScoJ160708.7-192733	23.45	140.4	1.37	M2+?	M4	22
UScoJ160822.4-193004	UScoJ160823.2-193001	13.47	71.4	0.41	M1	M0	22
UScoJ160900.7-190852	UScoJ160900.0-190836	18.92	326.5	1.81	M0	M5	22
UScoJ161010.4-194539	UScoJ161011.0-194603	25.59	160.8	0.97	M3	M5	22

 TABLE 3

 PREVIOUSLY CONFIRMED COMPANIONS

NOTE. — The astrometry and photometry for each candidate system have been adopted from our re-reduction of the 2MASS atlas images (KH07a). References: (1) Luhman (2004), (2) Kenyon & Hartmann (1995), (3) Ghez et al. (1993), (4) Itoh et al. (2005), (5) Hartigan & Kenyon (2003), (6) White & Hillenbrand (2004), (7) White et al. (1999), (8) Duchene et al. (1999), (9) Hartigan et al. (1994), (10) Simon et al. (1995), (11) Stapelfeldt et al. (2003), (12) White & Ghez (2001), (13) Briceno et al. (1998), (14) Prato et al. (2002), (15) Correia et al. (2006), (15) Boden et al. (2007), (16) Simon et al. (1996), (17) Luhman (2006), (18) Kunkel (1999), (19) Köhler et al. (2000), (20) Walter et al. (1994), (21) Prato (2007), (22) Preibisch et al. (2002), (23) Kraus et al. (2008), (24) Kraus & Hillenbrand (2007b), (25) Schaefer et al. (2006).

a Entries with multiple spectral types denote components which are themselves known to be multiple; if the spectral type for a component has not been measured, it is listed as "?". Sources labeled "cont" only exhibit continuum emission from accretion and disk emission, with no recognizeable spectral features.

read<sup>-1</sup>. Where possible, we observed targets in multiple correlated double-sampling mode, where multiple reads are taken at the beginning and ending of each exposure; this choice reduces the read noise by approximately the square root of the number of reads. In most cases, the read noise is negligible compared to the signal from the science targets. The read noise is negligible (<10 electrons read<sup>-1</sup>) in all PHARO exposures.

The data were flat-fielded and dark- and biassubtracted using standard IRAF procedures. The NIRC2 images were distortion-corrected using new high-order distortion solutions (Cameron 2008) that deliver a significant performance increase as compared to the solutions presented in the NIRC2 pre-ship manual<sup>2</sup>; the typical absolute residuals are  $\sim 4$  mas in wide camera mode and

<sup>2</sup> http://www2.keck.hawaii.edu/realpublic/inst/nirc2/

TABLE 4Spectroscopic Observations

Candidate	Instrument	$t_{int}$
Companion		(sec)
*		( )
2M04080771 + 2807373	DBSP	300
2M04161754 + 2751534	DBSP	300
2M04213331 + 2701375	DBSP	600
2M04414565 + 2301580	DBSP	300
2M04394921 + 2601479	NIRSPEC	300
2M04221757 + 2654364	DBSP	300
2M04321713 + 2421556	DBSP	300
2M04354076 + 2411211	NIRSPEC	300
2M04382889 + 2611178	NIRSPEC	300
2M04141556 + 2812484	NIRSPEC	300
2M04292887 + 2616483	DBSP	300
2M04551015 + 3021333	DBSP	30
2M04560252 + 3020503	DBSP	240
2M04185906 + 2812456	DBSP	300
2M04244376 + 2610398	NIRSPEC	300
2M04333746 + 2609550	NIRSPEC	300
2M04324938+2253082	DBSP	600
2M04391795+2221310	DBSP	60
2M04162839+2807278	NIRSPEC	300
2M04142440 + 2805596	NIRSPEC	300
2M04190271+2822421	NIRSPEC	300
2M04175109 + 2829157	DBSP	300
2M04183574 + 2830254	NIRSPEC	300
2M04315968+1821305	DBSP	600
2M04190223+2820039	NIRSPEC	300
2M16204196-2426149	DBSP	300
2M15554839-2512174	DBSP	300
2M16075796-2040087	DBSP	60
2M16151239-2420091	DBSP	300
2M16182365-2338268	DBSP	300
2M16213638-2355283	DBSP	300
2M15583621-2348018	DBSP	180
2M16065937-2033047	DBSP	60

 $\sim 0.6$  mas in narrow camera mode. The PHARO images were distortion-corrected using the solution derived by Metchev (2005). We adopted the NIRC2 narrow-field plate scale  $(9.963 \pm 0.003 \text{ mas pix}^{-1})$  and y-axis PA (in degrees east of north;  $+0.13 \pm 0.01$  deg) reported by Ghez et al. (2008). As we will report in a future publication (Kraus, Ireland, et al., in prep), we then used observations of the M5 core (e.g. Cameron et al. 2009) to extrapolate corresponding values for the NIRC2 wide-field camera  $(39.83 \pm 0.04 \text{ mas pix}^{-1} \text{ and } +0.34 \pm 0.02 \text{ deg})$  and the PHARO narrow-field camera  $(25.19\pm0.04 \text{ mas pix}^{-1})$ and  $+2.15\pm0.10$  deg, assuming the Cassegrain ring is set at +335 deg). The rotation for PHARO might change over time and this value has only been confirmed for 2007, so new calibrations will be needed for any other epochs. The values for PHARO also differ from those adopted in Kraus et al. (2008), where we used old values of the plate scale and rotation, so we have recalibrated the previous results to match the updated values.

We measured photometry and astrometry for our sources using the IRAF package DAOPHOT (Stetson 1987). For systems with small or moderate separations, we used the PSF-fitting ALLSTAR routine. For systems with wider separations, where anisoplanatism produced significantly different PSFs, we used the PHOT package. We analyzed each frame separately in order to estimate the uncertainty in individual measurements and to allow for the potential rejection of frames with inferior AO correction; our final results represent the mean value for all observations in a filter. For observations where the

TABLE 5 Imaging Observations

Candidate Companion	Telescope/ Mode	$T_{int}$ (sec)	$\begin{array}{c} \text{Scale} \\ (\text{mas}) \end{array}$	Epoch(JD- 2400000)
$\begin{array}{c} 2M04080771+2807373\\ \mathrm{GSC}\ 06213-01459\ \mathrm{B}\\ 2M16101888-2502325\\ 2M15410726-2656254\\ 2M15554839-2512174\\ 2M16151239-2420091\\ 2M16182365-2338268\\ 2M16213638-2355283\\ 2M15583621-2348018 \end{array}$	Keck/NGS Keck/NGS Pal/NGS Pal/NGS Pal/Seeing Pal/Seeing Keck/LGS	$\begin{array}{r} 40\\ 120\\ 160\\ 50\\ 297\\ 20\\ 1427\\ 1308\\ 120\\ \end{array}$	$ \begin{array}{r} 40\\10\\25\\25\\40\\25\\25\\40\\25\\40\end{array} $	$54069 \\ 54187 \\ 54188 \\ 54198 \\ 54198 \\ 54198 \\ 54198 \\ 54199 \\ 54199 \\ 54188 \\ 5418$

primary star was single or the secondary was close to onaxis ( $\rho \lesssim 5''$ ), we used that source to produce individual template PSFs for each image. In the few cases where a source was itself a close binary, we measured photometry and astrometry for each close component using the PSF reconstruction technique that we described in Kraus & Hillenbrand (2007b), then combined the values to find the photocenter.

We calibrated our photometry using the known 2MASS  $K_s$  magnitudes for each of our science targets; in cases where the binary system was not resolved in the 2MASS PSC, we invoked the estimated  $K_s$  magnitudes for each component from our discovery survey (KH07a). Our broadband photometry was obtained using both K' and  $K_s$  filters, but previous comparisons have shown that the filter zero points differ by  $\leq 0.01$  mag for objects with typical stellar colors (Carpenter 2001; Kim et al. 2005). We tested the systematic uncertainty for late-type objects by convolving template spectra from the IRTF Spectral Library (Rayner et al., in prep) with the filter profiles; our results show that the zero point for the K' filter is  $\sim 0.05$  mag fainter than for  $K_s$  at a spectral type of M7. The midpoint of the narrow  $Br\gamma$  filter is very close to the midpoint of typical K filters  $(2.166\mu)$ , so its calibration uncertainty should be similar.

The calibration process could introduce larger systematic uncertainties (~0.1–0.2 mag) if any of the sources are variable, as many pre-main sequence stars tend to be, but these cases can be identified if the calibrated flux ratios for candidate binary components do not agree with previous measurements. For systems observed with the  $Br\gamma$  filter, there could also be a systematic error if one component shows line emission (likely due to accretion) while the other does not; the magnitude of the error would then depend on the line flux relative to the continuum flux.

Finally, we note that one target (the candidate companion to USco80) was resolved to be a close equal-flux pair. Our analysis for the system reflects this discovery, and we will describe this observation in more detail in a future publication that summarizes our ongoing survey of the multiplicity of very low-mass stars and brown dwarfs.

## 3.4. Archival Astrometry

We retrieved relative astrometry for our wide companion sample from several all-sky imaging surveys: the Two-Micron All-Sky Survey (2MASS; Skrutskie et al. 2006), the Deep Near Infrared Survey (DENIS; Epchtein et al. 1999), and the United States Naval Observatory B1.0 survey (USNOB; Monet et al. 2003). The DENIS and 2MASS source catalogues are based on wide-field imaging surveys conducted in the optical/NIR (IJK and JHK, respectively) using infrared array detectors, while USNOB is based on a digitization of photographic plates from the Palomar Observatory Sky Surveys.

In our discovery survey (KH07a), we presented 2MASS astrometry for each filter that was measured directly from the processed atlas images, so we have adopted those values. We extracted DENIS astrometry from the source catalog, which contains the average value for all three filters. The USNOB source catalog reports processed astrometry as well as individual astrometric measurements for each epoch; we have chosen to work with the individual measurements since it is unclear how the USNOB astrometric pipeline weighted individual measurements or rejected potentially erroneous measurements.

Both 2MASS and DENIS quote astrometric uncertainties of 70-100 mas for individual sources spanning the brightness range of our sample, while USNOB reports uncertainties of ~200-300 mas in each epoch. However, the quoted uncertainties include significant systematic terms resulting from the transformation to an all-sky reference frame. We have conducted tests with our known binary systems with existing high-precision measurements (Table 3) which suggest that narrow-angle astrometry on angular scales of <1' is accurate to ~70 mas for 2MASS/DENIS and 100-200 mas for USNOB, depending on brightness, so we adopt these lower values as the astrometric uncertainties for all measurements.

We also collated all of the astrometric observations reported in the literature for our wide companion sample. Most of these measurements were obtained using high-resolution imaging techniques: lunar occultation interferometry, speckle interferometry, and adaptive optics imaging. However, some were also obtained with seeinglimited imaging. In each case, we adopt the uncertainties reported in the literature, but it is unclear in many cases whether all possible sources of systematic error (such as geometric distortion or unresolved multiplicity) have been assessed.

## 3.5. Stellar and Companion Properties

Stellar properties can be difficult to estimate from observed properties, particularly for young stars, since pre-main-sequence stellar evolutionary models are not well-calibrated. The masses of a given sample could be systematically uncertain by as much as 20% (e.g. Hillenbrand & White 2004), and individual masses could be uncertain by factors of 50% or more due to unresolved multiplicity or the intrinsic variability that accreting young stars often display. These caveats suggest that any prescription for determining stellar properties should be treated with caution.

We estimated the properties of our sample members using the methods described in our original discovery survey (KH07a). This procedure calculates component masses by combining the 2- or 5-Myr isochrones of Baraffe et al. (1998) and the M dwarf temperature scale of Luhman et al. (2003) to convert observed spectral types to masses. Relative properties (mass ratios q) are calculated by combining the Baraffe isochrones and Luhman temperature scale with the empirical NIR colors of Bessell & Brett (1998) and the K-band bolometric corrections of Leggett et al. (1998) to estimate q from the observed flux ratio  $\Delta K$ . The observed flux ratio is not sensitive to the distance or extinction for a system (unless differential extinction is present), so the relative system properties should not be affected by these potential sources of error. We also used these techniques to estimate masses for all single stars and confirmed binary pairs in our sample.

For all binary systems without spatially resolved spectra, we have adopted the previously-measured (unresolved) spectral type for the brightest component and inferred its properties from that spectral type. This assumption should be robust since equal-flux binary components will have similar spectral types and significantly fainter components would not have contributed significant flux to the original discovery spectrum. The properties of all fainter binary components were then inferred using the methods described in the previous paragraph. When we compute mass-dependent properties (mass ratios and total system masses) for our samples, we sum the masses of all sub-components of our wide "primary" and "secondary".

Projected spatial separations are calculated assuming the mean distance for each association, ~145 pc (de Zeeuw et al. 1999; Torres et al. 2007). If the total radial depth of each association is equal to its angular extent (~15° or ~40 pc), then the unknown depth of each system within its association implies an uncertainty in the projected spatial separation of  $\pm 15\%$ . The systematic uncertainty due to the uncertainty in the mean distance of each association is negligible in comparison ( $\leq 5\%$ ).

# 4. RESULTS

## 4.1. Optical Spectroscopy

The spectra show that our candidate companions can be divided into three groups: background dwarfs, background GK giants, and young association members. We plot the corresponding spectra in Figures 1-3, respectively, and we summarize our spectral classifications in Table 8.

# 4.1.1. Background Dwarfs

Early-type A and F dwarfs are easily identified by the presence of the Paschen series at  $\gtrsim 8400$  angstroms, and specifically by the Paschen-12 and -14 lines at 8595 and 8748 angstroms. The Paschen sequence fades and the CaII infrared triplet grows between late A and late F, so the relative depths of Paschen-14 and the CaII triplet provide an excellent diagnostic for temperature in this range. We identified three sources with these key features, and we determined approximate spectral types for each source by comparing our spectra to the standard stars of Torres-Dodgen & Weaver (1993) and Allen & Strom (1995).

All three of the A-F stars that we observed are faint  $(K \sim 11\text{-}12)$  and reddened to varying degrees  $(J - K \sim 0.8 \text{ for } 2\text{M}04321713+2421556 \text{ and } J - K \sim 1.4 \text{ for the other two stars})$ . Assuming their dereddened colors are  $J-K \sim 0.0$ , these colors suggest extinctions of  $A_K \sim 0.5$  and  $A_K \sim 1.0$ , respectively, according the reddening law of Schlegel et al. (1997). The corresponding dereddened

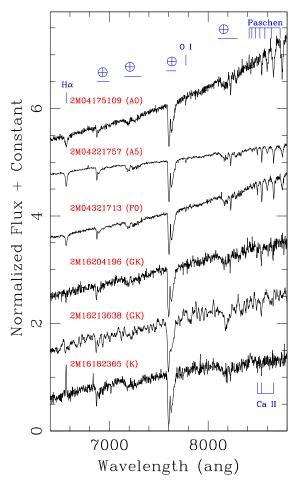


FIG. 1.— Six field dwarfs that are located behind Taurus or Upper Sco. The top three spectra show clear absorption from the Paschen-14 and -12 lines, indicating that the sources are background A-F stars. The next two spectra show absorption from the Ca II infrared triplet, but no absorption features from the Paschen series or from TiO bands, indicating that the sources are G-K stars. Finally, the bottom star shows  $H\alpha$  emission that might indicate accretion (and youth), but it could also indicate the presence of an active M dwarf companion. In all cases, the stars are too faint for their spectral type to be members, indicating that they are located behind the associations. Finally, we note that the spectrum for 2M16213638-2355283 was smoothed with a five-pixel average to emphasize the absence of broad TiO absorption bands, so most apparently narrower features (i.e. the apparent absorption feature at 8200A) are noise artifacts. All relevant spectral features and atmospheric absorption bands have been labeled.

apparent magnitudes are far too faint  $(K \gtrsim 10)$  to denote association members, suggesting that these stars are located beyond the association at a distance of ~1 kpc.

We also identified two additional candidates, 2M16204196-2426149 and 2M16213638-2355238, that also appear to be reddened dwarfs. The Ca II infrared triplet is clearly detected for the former, but there is no convincing evidence of the Paschen series or TiO absorption bands, suggesting that it has a spectral type between early G and mid K. As we will describe in the next subsection, background giants possess a significant CN band at 7900A that this star appears to lack, suggesting that it is a dwarf. The spectral type of 2M16213638-2355238 is more difficult to assess due to the higher noise, but the absence of the TiO absorption bands suggests a spectral type of <M0.

Like the A-F stars, these candidate companions are

faint and reddened (K = 11.5 to 12.5,  $J - K \sim 1.4$ ,  $H - K \sim 0.35$ ). If they have the dereddened colors of a G-K star  $(J - K \sim 0.5, H - K \sim 0.1;$  Bessell & Brett 1988), then these colors suggest an extinction of  $A_K \sim 0.6$ and corresponding dereddened apparent magnitudes of  $K \sim 11$  to 12. This flux is far too faint to identify either source as a G-K type Upper Sco member, but is approximately consistent with a dwarf at a distance of  $\sim$ 200-500 pc. This interpretation would normally be suspect for an object located behind Upper Sco since most of the interstellar material in the region has been dispersed, but both of these objects are located close to the edge of Ophiuchus, so the presence of interstellar material is not surprising. For example, Bouy et al. (2007) noted that extinction is locally higher along the line of sight to DENIS162041.5-242549.0 ( $A_V = 3.3$  or  $A_K \sim 0.3$ ).

Finally, 2M16182365-2338268 appears to be a K dwarf in the background of the association; the absence of TiO absorption at 6700 angstroms and the CaII infrared triplet at 8500 angstroms suggest that the spectral type is not  $\gtrsim K7$  or  $\lesssim K0$ , and the shape of the continuum indicates moderate reddening that would not occur if it were in the foreground. As in the previous cases, it is faint and red (K = 12.25, J - K = 1.31, H - K = 0.34). If its intrinsic colors are J - K = 0.6 and H - K = 0.12, then the apparent colors suggest an extinction of  $A_V \sim 4$  and a dereddened apparent magnitude of  $K \sim 11.8$ . This flux places the candidate well below the association sequence, but is consistent with a K5V star at a distance of ~300 pc.

The presence of moderate  $H\alpha$  emission makes this identification somewhat arguable since  $H\alpha$  emission is a key indicator of accretion (and youth). However, it could also indicate the presence of an (unresolved) active M dwarf companion, so it is not conclusive by itself. As I will describe in Section 4.2, this candidate's relative proper motion is also inconsistent with comovement, which supports the spectroscopic identification of this candidate as a nonmember.

## 4.1.2. Background Giants

Background giants can also be easily identified, most readily by the presence of a broad CN absorption band at 7900 angstroms. It has long been known (e.g. White & Wing 1978; MacConnell et al. 1992; Torres-Dodgen & Weaver 1993) that this CN band is extremely sensitive to luminosity class: very deep for supergiants, shallow for giants, and completely absent for dwarfs. This result suggests that any source with detectable CN absorption is a luminous, distant background giant rather than an association member. The depth of the CN band has been characterized via the narrowband photometric system first described by Wing (1971), but that system is calibrated using fluxes beyond the red limit of our spectra, so we could not implement it without significant modification. Our only goal is to identify background giants and remove them from further consideration, so we opted simply to identify the presence of CN absorption by visual inspection. The deep, narrow absorption lines in the CaII infrared triplet also support our identifications.

There are few spectral type indicators in this wavelength range for G-K stars, and most are poorly calibrated, but we have used them to assess approximate

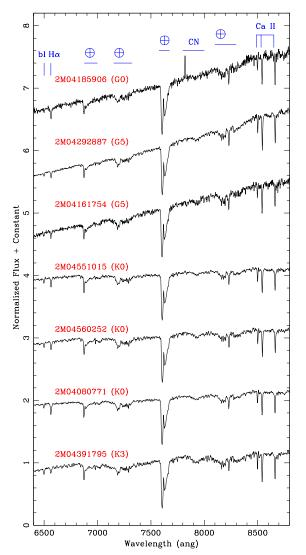


FIG. 2.— Eight field giants that are located behind Taurus or Upper Sco. All spectra show absorption from the CN band at 7900 angstroms and deep, narrow absorption lines in the CaII infrared triplet, indicating that the sources are giants. Given their brightness, all are located behind the associations, consistent with the significant reddening seen for several of them. The approximate spectral type has been estimated based on the ratio of line strengths for H $\alpha$  and the blend of several metal lines at 6497 Å (denoted bl). All relevant spectral features and atmospheric absorption bands have been labeled.

spectral types with respect to the standard stars of Torres-Dodgen & Weaver (1993) and Allen & Strom (1995). We can rule out spectral types of  $\geq$ K4 for all of these stars since TiO absorption appears and grows with decreasing temperature. The relative depths of H $\alpha$ and the metal blend at 6497 angstroms gradually change across the G and K spectral types, with the blend appearing at ~G0 and equaling the depth of H $\alpha$  at K3, so we used their relative depths to assess stars as spectral type G0, G5, K0, or K3. Residual absorption in the Paschen-14 line can also persist as late as ~G5, which also helped us to distinguish between G giants and K giants.

#### 4.1.3. Young Stars

Stellar youth is most commonly inferred from three major classes of spectroscopic features: accretion signa-

tures like H $\alpha$ , HeI, and CaII emission, low-gravity diagnostics like shallow absorption from the Na-8189 doublet, or lithium absorption at 6708A. The spectral resolution of our observations ( $R \sim 1200$ ) can detect lithium only at very high S/N. Surface gravity can be assessed for stars later than M1 by the depth of the Na-8189 doublet, but all of the standard gravity indicators for K stars have wavelengths shorter than the blue limit of our spectra, so for K stars, our only option is to search for accretion signatures. We identified one K-M star based on its accretion and 7 M stars based on their surface gravity.

The optical classification of M stars is very straightforward due to their numerous and distinct molecular bands. Across the wavelength range of our spectra, early M stars are most distinctly classified by the depth of the TiO bandhead at 7050 angstroms, while mid-M stars are more distinctively classified by the depth of the TiO bandhead at 8500 angstroms. We have assessed all spectral types using the spectral indices  $TiO_{7140}$  and  $TiO_{8465}$ (Slesnick et al. 2006a), supported by a visual inspec-tion of each spectrum. We adopted our spectral standards from a list originally observed by Slesnick et al. (2006a,2006b) using DBSP with identical instrument settings. We assessed the surface gravity using the  $Na_{8189}$ index developed by Slesnick et al. (2006a), confirming that each source was young by comparing its  $TiO_{7140}$ and Na<sub>8189</sub> indices to the dwarf, young star, and giant results that they reported for their survey. As we show in Figure 3, qualitative inspection of the Na-8189 doublet for all seven M stars in our sample indicated that it was shallower than the field, but roughly similar to known members of Taurus or Upper Sco.

The other young star in our optical spectroscopy sample, 2M16075796-2040087, is easily identified by the obvious presence of accretion signatures; as we demonstrate in Figure 3, it shows tremendous H $\alpha$  emission (EW = -357 angstroms) and significant emission from the CaII infrared triplet (-30.0, -31.8, and -25.4 angstroms at 8500,8542, and 8664 angstroms). Several other emission line features indicate that a jet is being driven by the accretion process. The absence of absorption features makes it impossible to place an early limit on the star's spectral type. Its J band magnitude (J = 11.06), which should be least affected by optical veiling or NIR disk emission, is roughly consistent with other M0-M2 members, so we have assigned a preliminary spectral type of M1. Emission from the CaII infrared triplet indicates that 2M04315968+1821305 is accreting as well, but it lacks the forbidden emission lines that are present for 2M16075796-2040087.

## 4.2. Near-Infrared Spectroscopy

K-band spectra include several key features that are useful for stellar classification (e.g. Slesnick et al. 2004). The Br $\gamma$  absorption line at 2.166 microns is ubiquitous for all stars with spectral types earlier than K, but disappears entirely by mid-K. Conversely, the CO absorption bandheads at  $\geq 2.3$  microns are present (with similar depths) for all late-type stars, but they start to weaken at mid-K and disappear entirely for stars earlier than late-G. Both Br $\gamma$  and the CO bandheads can also appear in emission for young stars. A broad steam absorption band at  $\leq 2$  microns is also a key indicator for identifying M stars with low S/N spectra since it grows with decreasing

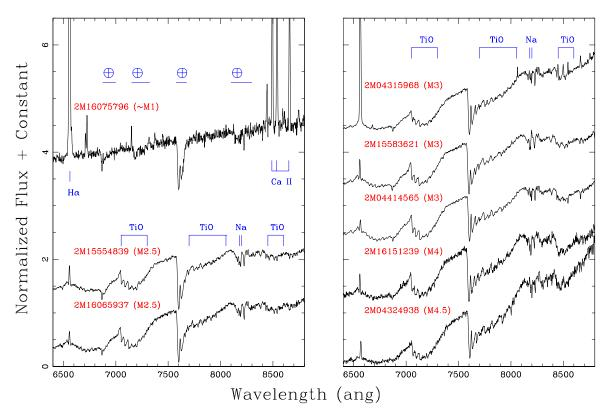


FIG. 3.— Spectra for eight new association members. One star in Upper Sco (2M16075796; top left) shows extremely strong emission at H $\alpha$  and Ca II, consistent with strong accretion. The other seven stars are M dwarfs with low surface gravity (as measured from the Na-8189 doublet), which indicates that these stars have not yet contracted to the zero-age main sequence. All strong spectral features and atmospheric absorption bands have been labeled. We find that 2M16075796 also has numerous emission lines which are usually associated with accretion-driven jets: [N II] 6584, [S II] 6717/6731, [Fe II] 7155, [Ca II] 7323, [Ni II] 7378, OI 8446, and the Paschen series. Emission from the CaII infrared triplet indicates that 2M04315968 is accreting as well.

temperature, though its depth is gravity sensitive; at a given spectral type, it is deeper for dwarfs than for giants. The depths of the Na and Mg doublets (at 2.2 and 2.26 microns) are also useful for distinguishing the luminosity classes of stars because they increase with surface gravity, though the identification requires good S/N. Finally, our efforts are aided significantly by the faintness of our targets; any candidates with spectral types earlier than mid-M must fall significantly below the association sequence on an HR diagram.

We plot all of our K-band spectra in Figure 4, including a spectrum of the known member V410 X-ray 6 (M5.5) to demonstrate the expected morphology for young lowmass stars or brown dwarfs. Three of our candidate companions show clear  $Br\gamma$  absorption, indicating that the sources are background stars with early spectral types (<K0). The other 8 targets all show some degree of absorption in the CO bandheads, indicating spectral types of K-M. However, seven of these targets clearly show no evidence of steam absorption, indicating that the sources are either background K-M giants or dwarfs with spectral types  $\lesssim$  M1. In either case, all sources are too faint for their dereddened magnitudes to fall along the Taurus sequence, so we have divided them into giants or dwarfs based on the strength of their Na and Mg doublets. These classifications are preliminary due to the low S/N of many spectra, but they are sufficient to rule out the possibility of membership.

The eighth K-M star (2M04183574+2830254, the neighbor of V410 X-ray 2) is significantly reddened,

which complicates its classification. Its NIR colors (J - K = 4, H - K = 1.5) suggest a visual extinction of  $A_V \sim 20$  (matching the value for V410 X-ray 2 itself, based on its 2MASS colors), so we removed this effect with the IRAF task deredden. As we show in Figure 4, the dereddened spectrum possesses significant Na and Mg absorption, but no steam absorption, suggesting that it is a field dwarf with spectral type  $\lesssim M1$  and that it is located behind the material that obscures V410 X-ray 2.

## 4.3. Astrometry

The other standard method for confirming candidate binary companions is to test for common proper motion. This test is less useful for young stars because other (gravitationally unbound) association members are also comoving to within the limits of our observational uncertainties. However, proper motion analysis can still be used to eliminate foreground and background stars that coincidentally fall along the association color-magnitude sequence but possess distinct kinematics.

In Table 6, we list the relative astrometric measurements for each candidate binary pair that we obtained from the literature and from our observations. We computed relative proper motions by using a weighted least squares fit to determine the relative motion in each dimension, rejecting the worst-fitting measurement if it differed from the fit by more than  $3\sigma$  (where  $\sigma$  is the observational error, not the dispersion in the fit). A cutoff of  $3\sigma$  in a bivariate normal distribution corresponds to a confidence level of ~99%, so we do not expect many valid

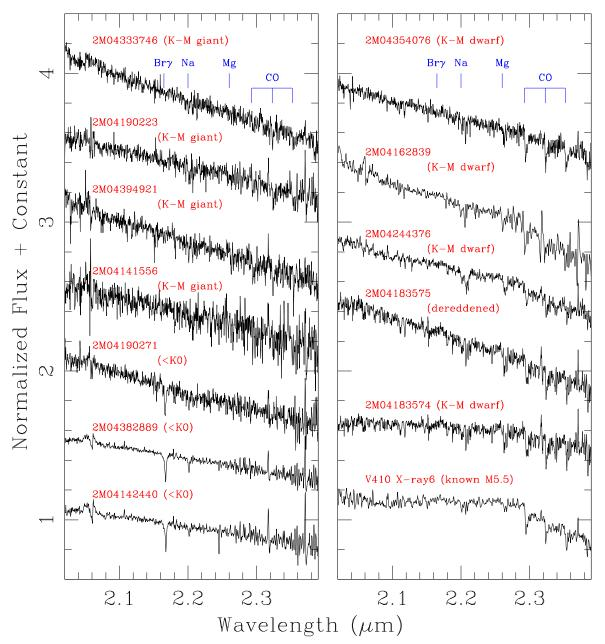


FIG. 4.— K-band spectra for 11 candidate companions and one known Taurus member (V410 X-ray6; M5.5). The three companions in the bottom left all possess significant  $Br\gamma$  absorption, which indicates that the sources are background early-type stars. The rest of the candidates appear to be field K-M stars, divided between dwarfs and giants. All relevant spectral features have been labeled.

measurements to be flagged. We did not reject multiple measurements that differ by  $>3\sigma$  because the high scatter could indicate an astrophysical source for the poor astrometric fit (such as further unresolved multiplicity).

In Table 7, we list the proper motions that we derived for each candidate companion. In Figure 5, we plot the relative proper motion of each candidate companion with respect to its corresponding known association member. For each association, there are two major concentrations: one group centered on the origin, corresponding to comoving young association members, and one group centered on the inverse proper motion for that association, corresponding to nonmoving background stars. There are also several objects which fall outside both concentrations, which could correspond to either independently moving field dwarfs or objects with erroneous astrometry. We also specifically mark those objects which were spectroscopically confirmed to be members or nonmembers; all 5 spectroscopic members and only 1 of 9 confirmed nonmembers fall in the cluster of sources centered on the origin ( $\Delta \mu \lesssim 12 \text{ mas yr}^{-1}$ ).

We find that 7 of the 15 candidates without spectra fall inside this limit, which suggests that no more than ~1 of them is also comoving by chance. We therefore treat all candidates which are comoving to  $\leq 12$  mas yr<sup>-1</sup> as likely companions and all other candidates as likely contaminants. We have opted not to use more rigorous selection criteria (based on our formal uncertainties) because the distribution of likely members seems too large for our uncertainties to be accurate, even among our spectroscopically confirmed subsample alone. Given the many astrophysical and observational sources of systematic uncertainty that can influence high-precision astrometry, all of our proper motion uncertainties are probably underestimated by a factor of  $\sim 2$  (the multiplier needed to bring our uncertainties in line with the observed scatter).

We list all of our membership assessments in Table 8, denoting likely companions and likely contaminants with "Y?" and "N?", respectively. Spectroscopic membership analysis should generally supercede these determinations, and given the value of directly determining a companion's stellar properties, followup observations for all of these likely companions should be a high priority. However, the existing data should suffice for studying the bulk properties of our sample.

## 4.4. Association Members and Background Stars

In Table 8, we summarize our spectroscopic and astrometric membership assessments for each candidate young stars in our sample, along with the final membership assessments that we will use in our subsequent statistical arguments. We found that 11 of the 18 USco candidates and 3 of the 15 Taurus candidates with separations of 3-30" and flux ratios  $\Delta K \lesssim 3$  are comoving young stars, while most of the candidates that we considered with more extreme flux ratios are not associated. We were not able to test the association of one USco candidates with a larger flux ratio, and even though another appears comoving, its faintness and the high density of stars in the direction of Upper Sco (and thus the bulge) suggests that cutting our statistical analysis at  $\Delta K \lesssim 3$  would be prudent.

The total number of confirmed background stars (28 in Taurus and 9 in Upper Sco) is consistent within  $\leq 2\sigma$  with the number that we projected in our original survey ( $36\pm 6$  and  $16\pm 4$ ). In Table 9, we list the stellar properties for each pair of newly-confirmed young stars, plus all of the pairs listed in Table 3; we derived these properties using the methods described in Section 3.4. The mass ratios for hierarchical triple systems were computed by summing all sub-components within each member of the wide pair.

## 5. THE PROPERTIES OF WIDE BINARY SYSTEMS

In the following subsections, we explore the implications of our survey of wide (500–5000) multiplicity. In Section 5.1, we examine the mass-dependent frequency of wide binary systems for each association and discuss the differences between Taurus and Upper Sco. In Sections 5.2 and 5.3, we examine the mass ratio distributions and separation distributions for each association and in two different mass ranges, then compare them to functional forms that might be expected. Finally, in Section 5.4, we examine the separation as a function of mass for our new binary systems and compare our sample to the empirical upper limit that has been suggested based on field multiplicity surveys.

As we described in our preliminary survey (KH07a, Section 3.3 and Figure 2) and in Section 4, our census of this separation range is complete for all candidate companions brighter than K = 14.3 (~15  $M_{Jup}$  in Taurus or ~20  $M_{Jup}$  in Upper Sco), except for two candidate companions in Upper Sco with  $\Delta K \gtrsim 3.75$  (q < 0.05, if they are associated) that we were not able to observe. Our survey also could not reach fainter than  $\Delta K \sim 5.5$ at separations of 3-5" so it is possible that some close

candidate companions with extreme mass ratios might have been missed around the highest-mass stars. However, there is only one such companion at separations >5'' in Taurus (2M04141188+2811535), which suggests that the probability is low. We note that there is one triple system (the nonhierarchical HP Tau-G2, HP Tau, and HP Tau-G3) where all three components fall in this separation range; we will treat HP Tau and HP Tau-G3 as independent companions to HP Tau-G2 for statistical purposes. There is also a probable triple system (the possibly hierarchical V955 Tau, LkHa332-G1, and LkHa332-G2) where LkHa332-G2 is  $\sim 11''$  away from V955 Tau and  $\sim 26''$  away from LkHa332-G1, but V955 Tau and LkHa332-G1 are >30'' apart. Since all three of these objects have very similar masses (1.05-1.20  $M_{\odot}$ , all being close binary pairs) and it's not clear if the system is truly hierarchical, we will consider this triplet as a closer 11'' pair and a wider 26'' pair. Finally, for all hierarchical systems, we have treated each component of the wide pair as a single object with the summed mass of all sub-components.

# 5.1. The Mass Dependence of the Wide Binary Frequency

Field surveys have shown that the binary frequency and binary separation distribution both decline with decreasing mass, implying that the wide ( $\sim$ 500-5000 AU) binary frequency should strongly decline over the mass range of our sample. Our preliminary survey paper (KH07a) also found this trend at young ages, suggesting that it is a primordial effect. However, we also found the wide binary frequency for a given mass to be higher in the lowest-density regions, like Taurus and Chamaeleon-I, than in moderately denser regions like Upper Sco.

In Figure 6, we plot the mass-dependent binary frequency for four sets of masses in the stellar regime, plus all sources near and below the substellar boundary. The complete sample comprises all of the stars that we considered in our original survey (KH07a), with all confirmed binary systems drawn from Table 9 of this work. In both associations, the binary frequency clearly declines over the full mass range; we found frequencies of  $\gtrsim 10\%$  for stars more massive than  $\sim 1 M_{\odot}$ , declining to upper limits of  $\lesssim 1-2\%$  in the substellar regime. This decline appears to be relatively smooth and monotonic in Taurus, but it is unclear whether Upper Sco features a shallower version of the decline or a more abrupt shift from a high value to a low value at  $\sim 0.5 M_{\odot}$ .

The binary frequency is similar across most of the mass range for these two associations. This result differs from our initial statistical sample, but adding additional systems with larger separations or mass ratios drove the two distributions closer together in our updated analysis. However, we have again found a significantly higher binary frequency among the highest-mass stars in Taurus as compared to their brethren in Upper Sco; this result was the only highly significant difference in our initial analysis, and our updated results find it to be a  $4\sigma$  effect.

This regional difference among the higher-mass stars in our sample is difficult to explain in terms of binary destruction processes. Dynamical disruption (perhaps due to a more crowded natal environment) should preferentially destroy low-mass binaries before high-mass bina-

Known Member	Candidate Companion	$\begin{array}{c} \text{Epoch} \\ \text{(JD-2400000)} \end{array}$	$_{(\mathrm{mas})}^{\mathrm{Sep}}$	$_{\rm (deg)}^{\rm PA}$	Ref
		New			
2M04080782+2807280	2M04080771 + 2807373	54069	$9508 \pm 15$	$351.15 \pm 0.02$	Keck-NGS
DG Tau	2M04270370 + 2606067	54434	$16322 \pm 29$	$235.35 \pm 0.11$	Palomar-NGS
GSC 06213-01459	GSC 06213-01459 B	54187	$3213 \pm 2$	$306.3 {\pm} 0.02$	Keck-NGS
GSC 06784-00997	2M16101888-2502325	54188	$4896 \pm 2$	$241.24 \pm 0.02$	Keck-NGS
GSC 06785-00476	2M15410726-2656254	54198	$6270 \pm 10$	$82.65 \pm 0.1$	Palomar-NGS
RXJ 1555.8-2512	2M15554839-2512174	54198	$8877 \pm 14$	$319.73 {\pm} 0.1$	Palomar-NGS
RXJ 1555.8-2512	2M15554788-2512172	54198	$14524 \pm 23$	$299.27 \pm 0.1$	Palomar-NGS
SCH161511.15-242015.56	2M16151239-2420091	54188	$17885 \pm 22$	$70.24 {\pm} 0.07$	Keck-LGS
SCH161825.01-233810.68	2M16182365-2338268	54199	$24510 \pm 50$	$229.87 \pm 0.12$	Palomar-Seein
USco80	2M15583621-2348018	54188	$12274 \pm 23$	$15.59 {\pm} 0.04$	Keck-LGS
		Archival			
2M04080782 + 2807280	2M04080771 + 2807373	50781	$9432 \pm 70$	$351.0 {\pm} 0.4$	2MASS H
2M04080782+2807280	2M04080771 + 2807373	50781	$9420 \pm 70$	$350.7 \pm 0.4$	2MASS J
2M04080782+2807280	2M04080771 + 2807373	50781	$9416 \pm 70$	$351.7 \pm 0.4$	2MASS K
2M04080782+2807280	2M04080771 + 2807373	35403	$7850 \pm 200$	$353.2 \pm 1.5$	USNOB B1
2M04080782+2807280	2M04080771 + 2807373	48896	$8620 \pm 200$	$351.0 \pm 1.3$	USNOB B2
2M04161885 + 2752155	2M04161754 + 2751534	50782	$28063 \pm 70$	$218.3 {\pm} 0.1$	2MASS H
2M04161885 + 2752155	2M04161754 + 2751534	50782	$28033 \pm 70$	$218.3 \pm 0.1$	2MASS J
2M04161885+2752155	2M04161754 + 2751534	48896	$27760 \pm 200$	$217.5 \pm 0.4$	USNOB B2
2M04161885 + 2752155	2M04161754 + 2751534	50337	$27970 \pm 200$	$218.7 {\pm} 0.4$	USNOB I2
2M04161885 + 2752155	2M04161754 + 2751534	35403	$28630 \pm 200$	$215.9 {\pm} 0.4$	USNOB R1
2M04161885 + 2752155	2M04161754 + 2751534	47827	$28000 \pm 200$	$218.3 \pm 0.4$	USNOB R2

TABLE 6 Astrometric Data

NOTE. — The full version of this table will be available in the online version of ApJ.

TABLE 7COMPANION KINEMATICS

Known Member	Candidate Companion	Relativ	ve Motion	$\sigma_{\mu}$
		$\mu_{lpha}$	$\mu_{\delta}$	$(mas yr^{-1})$
2M04080782 + 2807280	2M04080771 + 2807373	-7	24	3
2M04161885 + 2752155	2M04161754 + 2751534	-15	27	5
2M04213460 + 2701388	2M04213331 + 2701375	6	17	4
CFHT-Tau-21	2M04221757 + 2654364	-11	5	3
CFHT-Tau-7	JH90	-4	20	4
DG Tau	2M04270370 + 2606067	2	22	5 5 3 3
FO Tau	2M04382889 + 2611178	-44	98	5
FW Tau	2M04292887 + 2616483	-2	28	3
GM Aur	2M04551015 + 3021333	-2	25	3
HBC 427	2M04560252 + 3020503	58	-83	5
I04385 + 2550	2M04413842 + 2556448	8	23	4
IS Tau	2M04333467 + 2609447	-10	33	4
V710 Tau AB	2M04315968 + 1821305	-1	8	$\frac{3}{5}$
GSC 06213-01459	GSC 06213-01459 B	0	8	5
GSC 06784-00997	2M16101888-2502325	-4	10	5
GSC 06785-00476	2M15410726-2656254	0	-12	4
RXJ 1555.8-2512	2M15554788-2512172	16	19	5
RXJ 1555.8-2512	2M15554839-2512174	6	11	5
RXJ 1558.8-2512	2M15585415-2512407	10	19	5 5 3 5
RXJ 1602.8-2401B	2M16025116-2401502	11	3	5
SCH160758.50-203948.90	2M16075693 - 2039424	19	21	4
SCH161511.15-242015.56	2M16151239-2420091	-4	-2	4
SCH161825.01-233810.68	2M16182365-2338268	-6	43	5
ScoPMS042b	2M16102177-1904021	2.7	0.5	1
ScoPMS048	ScoPMS 048 B	-2	3.9	0.8
UScoJ160245.4-193037	2M16024735 - 1930294	55	-2	4
UScoJ160700.1-203309	2M16065937-2033047	-5	3	3
UScoJ160936.5-184800	2M16093658-1847409	29	13	3
UScoJ161031.9-191305	2M16103232-1913085	-9	-5	3 3 5
USco80	2M15583621-2348018	1	0	3

Note. — As we discuss in Section 4.3, many of the proper motions that rely on high-precision astrometry could be more uncertain due to uncorrected systematic effects (such as detector distortion) and astrophysical jitter (such as from unresolved high-order multiplicity). A factor of  $\sim 2$  increase in the proper motion uncertainty would bring our uncertainties in line with the observed scatter.

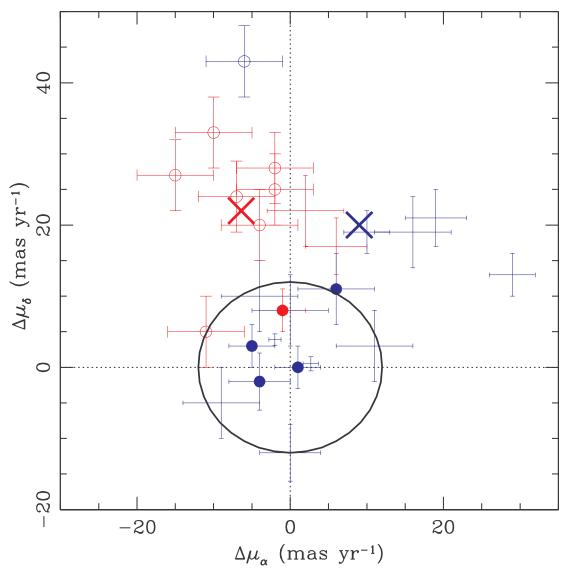


FIG. 5.— Relative proper motions of each candidate companion with respect to the known association member in Taurus (red) and Upper Sco (blue). The crosses shown the expected relative motion (in each association) for a wide neighbor which is actually a nonmoving background stars; each set of association members shows a concentration around this reflex motion (denoting nonmoving background stars) and a concentration around the origin (denoting comoving association members). We denote spectroscopically-confirmed members with filled circles and nonmembers with open circles, leaving only error bars for candidates without spectroscopy; we find general agreement between the two methods, with only one spectroscopically-confirmed companion to RXJ1555.8-2512 appears to fall outside this limit, but its overall discrepancy ( $12.4 \text{ mas yr}^{-1}$  rounds down to the limit, so we consider it astrometrically confirmed. The overall agreement suggests that astrometric confirmation is typically sufficient for our purpose, though followup spectroscopy is very valuable for determining stellar properties and for avoiding the many systematic and astrophysical uncertainties of astrometry.

TABLE 8 Status Determinations

Known Member	Candidate Companion	Spectroscopic Determination	Astrometric Determination	Final Determination	Spectral Class	$EW(H\alpha)$
$\Delta K < 3$						
2M040807.82 + 280728.0	2M04080771 + 2807373	Ν	N?	Ν	K0 III	2.1
2M041618.85 + 275215.5	2M04161754 + 2751534	Ν	N?	Ν	G5 III	1.6
2M042134.60 + 270138.8	2M04213331 + 2701375		N?	Ν		
2M044144.89 + 230151.3	2M04414565 + 2301580	Υ		Υ	M3	-5.7
CFHT-Tau-21	2M04221757 + 2654364	Ν	Y?	Ν	A5	4.8
CFHT-Tau-7	2M04321713 + 2421556	Ν	N?	Ν	F5	5.5
FW Tau	2M04292887 + 2616483	Ν	N?	Ν	G5 III	1.5
GM Aur	2M04551015 + 3021333	Ν	N?	Ν	K0 III	1.8
HBC 427	2M04560252 + 3020503	Ν	N?	Ν	K0 III	1.7
I04158 + 2805	2M04185906 + 2812456	Ν		Ν	G0 III	3
I04385 + 2550	2M04413842 + 2556448		N?	Ν		
JH 112	2M04324938 + 2253082	Y		Y	M4.5	-22
LkCa 15	2M04391795+2221310	Ν		Ν	K3 III	1.3
V410 X-ray1	2M04175109 + 2829157	Ν		Ν	A0	9.8
V710 Tau AB	2M04315968 + 1821305	Υ	Y?	Υ	M3	-120
DENIS162041.5-242549.0	2M16204196-2426149	Ν		Ν	G-K V	1.6
GSC 06213-01459	GSC 06213-01459 B		Y?	Υ		
GSC 06784-00997	2M16101888-2502325		Y?	Y		
GSC 06785-00476	2M15410726-2656254		Y?	Ŷ		
RXJ 1555.8-2512	2M15554839-2512174	Ŷ	Y?	Ŷ	M2.5	-6.6
RXJ 1558.8-2512	2M15585415-2512407	-	N?	Ň		
RXJ 1602.8-2401B	2M16025116-2401502		Y?	Ŷ		
SCH160758.50-203948.90	2M16075693-2039424		N?	Ň		
SCH160758.50-203948.90	2M16075796-2040087	Ÿ	1	Ŷ	$\sim M1$	
SCH161511.15-242015.56	2M16151239-2420091	Ŷ	Y?	Ŷ	M4	-14.8
SCH161825.01-233810.68	2M16182365-2338268	N?	N?	Ň	KV	-6.9
SCH162135.91-235503.41	2M16213638-2355283	N N		Ň	G-K V	-0.5
ScoPMS042b	2M16102177-1904021		Y?	Ŷ		
ScoPMS042D	ScoPMS 048 B		Y?	Ý		
UScoJ160245.4-193037	2M16024735-1930294		N?	N		
UScoJ160700.1-203309	2M16065937-2033047	 Y	Y?	Y	 M2.5	 -5.9
UScoJ160936.5-184800	2M16093658-1847409	1	N?	N		-0.9
USco80		 Y	Y?	Y	 МЗ	-9.9
$\Delta K > 3$	2M15583621-2348018	1	11	1	1015	-9.9
CFHT 4	2M04394921 + 2601479	Ν		Ν	K-M III	
		N	••			
CoKu Tau/3	2M04354076+2411211		 N 2	N	K-M V	
DG Tau DO Tau	2M04270370+2606067	 N	N?	N N	 <k< td=""><td></td></k<>	
	2M04382889+2611178	N				
FM Tau	2M04141556+2812484	IN		N	K-M V	
FO Tau	2M04144741+2812219		N?	N		
104216+2603	2M04244376+2610398	N		N	K-M V	
IS Tau	2M04333746+2609550	Ν		N	K-M III	
IS Tau	2M04333467+2609447		N?	N		
LkCa 4	2M04162839+2807278	N	••	N	K-M III	
MHO-Tau-2	2M04142440+2805596	N	••	N	<k< td=""><td></td></k<>	
V410 X-ray 2	2M04183574+2830254	N		N	K-M V	
V410 X-ray 5a	2M04190271 + 2822421	N		N	<k< td=""><td></td></k<>	
X410 X-ray 6	2M04190223+2820039	Ν		Ν	K-M III	
GSC 06784-00039	2M16084438-2602139					
RXJ 1555.8-2512	2M15554788-2512172		N?	Ν		
UScoJ161031.9-191305	2M16103232-1913085		Y?	Y		

ries. The similarity between the two environments in the lower-mass regime seems to rule disruption out. However, observations of mass segregation at very young ages (e.g. Hillenbrand & Hartmann 1998; Sirianni et al. 2002) indicate that perhaps stars might be primordially masssegregated, with higher-mass stars forming preferentially in denser parts of their natal environment. Binary disruption in these denser regions should be significantly enhanced as compared to the sparse outer reaches of a collapsing molecular cloud. High-mass stars are significantly less common than their lower-mass counterparts, so even if these dense central areas also caused the disruption of lower-mass binaries, it might not be strongly reflected in the overall binary population (which could be dominated by a majority of systems that form outside the densest concentrations).

## 5.2. The Mass Ratio Distribution of Wide Binaries

Field surveys have also suggested that the mass ratio distribution varies significantly with primary mass. DM91 found that G dwarfs tend to have lower mass companions (with a modal mass ratio of  $q \sim 0.3$ ), while surveys of M dwarfs by FM92 and RG97 found a flat distribution and several recent surveys of brown dwarfs (e.g. Close et al. 2003; Burgasser et al. 2003; Bouy et al. 2003) found that their mass ratios are sharply peaked toward unity. By contrast, surveys of young associations have found that flat mass ratio distributions seem to dominate across a range of system masses, from  $\sim 2 M_{\odot}$  to at least as low as 0.5  $M_{\odot}$  (e.g. Kraus et al.

Primary	Secondary	$M_{prim} \ (M_{\odot})$	$M_{sec}$ $(M_{\odot})$	$q^{\mathrm{a}}$ $(M_s/M_p)$	r (AU
Known		( 0)	( 0)	( 0/ P)	( -
2M04554757 + 3028077	2M04554801 + 3028050	0.20	0.14	0.70	91
DH Tau	DI Tau	0.20 0.64+0.044	0.64 + (0.08)	1.06	2208
FS Tau	Haro 6-5B	$0.64 \pm 0.044$ $0.64 \pm 0.33$	0.04 + (0.03) 0.82	0.85	288
FV Tau	FV Tau/c	$0.04 \pm 0.03$ $0.82 \pm (0.62)$	0.32 0.45+0.33	0.54	1782
FZ Tau	FY Tau	$0.82 \pm (0.02)$ 0.72	$0.43 \pm 0.33$ 0.64	0.34	2490
GG Tau Aab	GG Tau Bab	$0.72 \pm 0.60$	0.04 0.14+0.044	0.89	1505
GK Tau	GG Tau Bab GI Tau		$0.14 \pm 0.044$ 0.82	1.09	190
HBC 352	HBC 353	0.72 + (0.027)	0.82	0.42	130
		2.26			
HBC 355	HBC 354	1.2	1.2	1.00	$91 \\ 45$
HN Tau A	HN Tau B	0.82	0.22	0.27	-
HP Tau-G2	HP Tau	2.49	0.94	0.38	308
HP Tau-G2	HP Tau-G3	2.49	0.72 + (0.10)	0.33	146
HV Tau AB	HV Tau C	0.50+(0.31)	0.77	0.95	54
J1-4872 Aab	J1-4872 Bab	0.64 + 0.64	0.57 + 0.57	0.89	49
LkHa332-G1	LkHa332-G2	0.57 + (0.57)	0.60 + 0.45	0.92	375
MHO-Tau-1	MHO-Tau-2	0.45	0.45	1.00	57
UX Tau AC	UX Tau Bab	1.20 + 0.40	0.50 + (0.40)	0.56	84
UZ Tau Aab	UZ Tau Bab	0.57 + (0.16)	0.50 + 0.40	1.23	51
V710 Tau A	V710 Tau B	0.60	0.50	0.83	43
V773 Tau	2M04141188 + 2811535	1.20 + 0.94 + 0.60 + (0.58)	0.09	0.027	339
V807 Tau	GH Tau	0.82 + 0.50 + (0.50)	0.50 + 0.50	0.55	315
V928 Tau	CFHT-Tau-7	0.60 + (0.60)	0.12	0.10	264
V955 Tau	LkHa332-G2	$0.74 \pm 0.45$	0.60 + 0.45	0.88	152
XZ Tau	HL Tau	0.50 + 0.33	0.82	0.99	338
RXJ1558.1-2405A	RXJ1558.1-2405B	0.95 + (0.14)	0.13 + (0.03)	0.15	263
RXJ1604.3-2130A	RXJ1604.3-2130B	1.12	0.49 + (0.36)	0.76	235
ScoPMS 052	RXJ1612.6-1859	$1.35 \pm 0.49$	0.60	0.33	276
UScoJ160428.4-190441	UScoJ160428.0-19434	0.36 + (0.36)	0.24	0.33	141
UScoJ160611.9-193532 A	UScoJ160611.9-193532 B	0.13 + 0.13	0.13	0.50	156
UScoJ160707.7-192715	UScoJ160708.7-192733	0.49 + (0.08)	0.24	0.42	340
UScoJ160822.4-193004	UScoJ160823.2-193001	0.60	0.68	1.13	195
UScoJ160900.7-190852	UScoJ160900.0-190836	0.68	0.13	0.19	274
UScoJ161010.4-194539	UScoJ161011.0-194603	0.36	0.13	0.36	371
New	0.00010101110 101000	0.00	0110	0100	0.1
2M04414565+2301580 A <sup>b</sup>	2M04414565+2301580 B	0.40	0.027	0.07	179
JH112 A	JH112 B	0.72	0.22	0.31	95
V710 Tau AB	V710 Tau C	0.60+0.50	0.40	0.36	405
GSC06213-01459 A	GSC06213-01459 B	0.87	(0.17)	0.19	400
GSC 06785-00476 A	GSC 06785-00476 B	1.51	(0.17) (0.20)	0.13	91
GSC 06784-00997 A	GSC 06783-00470 B GSC 06784-00997 B	0.60		0.13	691
			(0.05)		
RXJ1555.8-2512 A	RXJ1555.8-2512 B	1.65	0.43	0.26	129
RXJ1602.8-2401B	RXJ1602.8-2401B	0.95	(0.11)	0.12	104
2M16075796-2040087 A <sup>b</sup>	2M16075796-2040087 B	0.7	0.074	0.10	312
2М16151239-2420091 А <sup>ь</sup>	2M16151239-2420091 B	0.24	0.074	0.31	260
ScoPMS042b A	ScoPMS042b B	0.36	(0.05)	0.14	66
ScoPMS048 A	ScoPMS048 B	1.12 + 0.24	(1.06)	0.78	44
2M16065937-2033047 A <sup>b</sup>	2M16065937-2033047 B	0.49	0.43	0.88	168
UScoJ161031.9-191305 A	UScoJ161031.9-191305 B	0.77	(0.033)	0.043	82
USco80 Aab <sup>b</sup>	USco80 B	0.36 + (0.36)	0.24	0.33	177

TABLE 9 Binary Properties

NOTE. — Masses for all members with known spectral types were estimated using the mass-SpT relations described in Section 3.5, while masses in parentheses (for sources without spectral types) were estimated using the estimated mass of the system primary and the measured flux ratio. The references for these flux ratios are listed in Tables 1 and 3. Our model-dependent masses are uncertain to  $\sim 20\%$ , and the mass ratios and projected separations have typical uncertainties of  $\sim 10\%$ . Finally, some hierarchical multiple systems have mass ratios q > 1, where the combined mass for all components of B is higher than that of A. We preserve the existing naming scheme for continuity, but will invert this mass ratio during our analysis (Section 5) to reflect that B is the most massive component.

a For hierarchical multiple systems, we computed the mass ratio by summing the individual stellar masses in all sub-components of the wide "primary" and "secondary".

"primary" and "secondary". <sup>b</sup> Several newly-identified companions appear to be more massive than the known member, suggesting that the known member is the binary secondary. In cases where the known member had a generic name (i.e. USco80), we have appropriated that name for the new member to avoid name proliferation in the literature. For systems with coordinate-based names, we have used the 2MASS name of the new member to avoid confusion over coordinates.

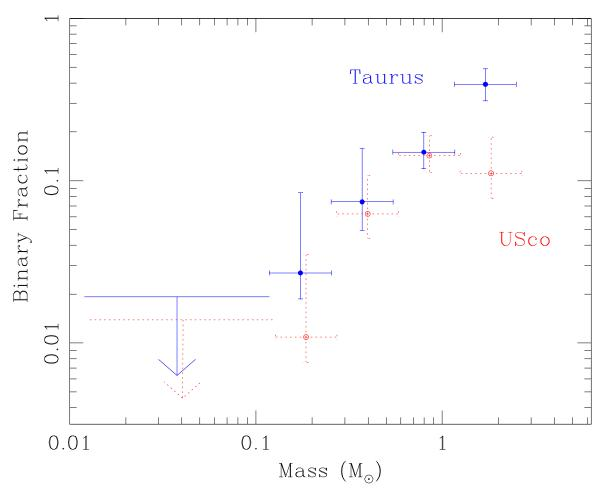


FIG. 6.— Wide binary frequency as a function of primary mass. The overall binary frequency declines with mass, reaching upper limits of ~1-2% for the substellar regime ( $M \lesssim 0.1 M_{\odot}$ ). The binary frequency for high-mass stars (1.15-2.50  $M_{\odot}$ ) is significantly higher in Taurus than in Upper Sco, but otherwise, the binary frequencies are not significantly different.

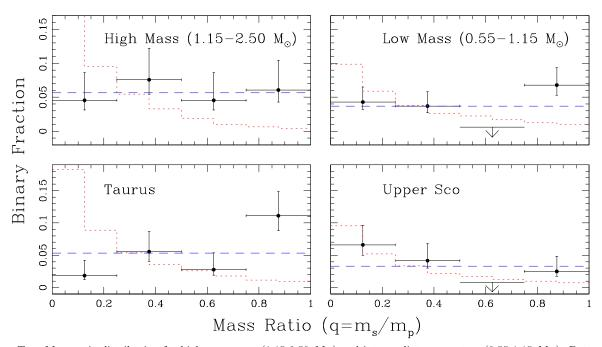
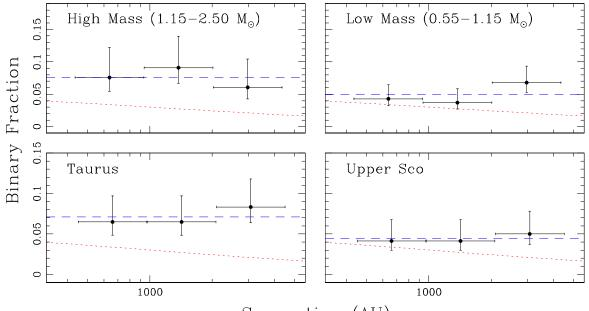


FIG. 7.— Top: Mass ratio distribution for high-mass stars  $(1.15-2.50 \ M_{\odot})$  and intermediate-mass stars  $(0.55-1.15 \ M_{\odot})$ . Bottom: Mass ratio distribution for Taurus and Upper Sco when the two mass ranges are combined  $(0.55-2.50 \ M_{\odot})$ . The lowest bin is incomplete at  $q \leq 0.02-0.04$ , but this should not affect our results because companions with such extreme mass ratios do not seem to form often (e.g. Kraus et al. 2008). In each case, we also plot the expected distribution if the companions were drawn randomly from an IMF (red dotted line) or from a constant distribution (blue dashed line) with the same frequency. The IMF does not produce a satisfactory fit for most cases, but a constant distribution does. Finally, we also note that the shape of the IMF distribution varies between subsamples, depending on the masses of the primary stars that make up those subsamples. The first IMF bin for the high-mass subsample is 24%; we truncated the plot at 17% in order to improve resolution for the other bins and the intermediate-mass subsample.



# Separation (AU)

FIG. 8.— Separation distributions for the same four subsamples plotted in Figure 7. We also plot the log-normal separation distribution found by DM91 for field solar-mass stars, normalized to the DM91 binary frequency (red dotted line), and a log-constant distribution normalized to the same binary frequency as that subsample (blue dashed line). The DM91 distribution underpredicts the overall binary frequency for high-mass stars and Taurus, and even the expected trend (declining frequency with increasing separation) does not match with the data. The log-constant distribution produces a better fit in all cases. Even if we renormalize the DM91 function to our binary frequency, it still does not fit our intermediate-mass or Upper Sco subsamples.

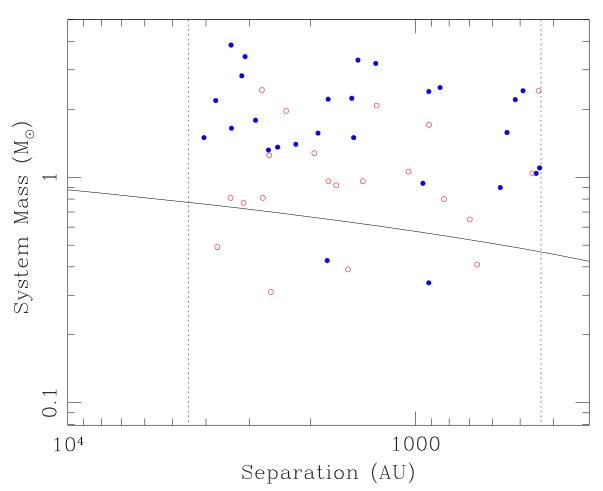


FIG. 9.— Total system mass as a function of separation for all of our wide binary systems in Taurus (blue filled circles) and Upper Sco (red open circles). We also show the empirical "maximum separation limit" observed in the field by Reid et al. (2001) and Burgasser et al. (2003) (solid line) and the separation limits of our survey (dotted lines). Six pairs with masses of  $\gtrsim 0.3$ -0.4  $M_{\odot}$  exceed the empirical mass-separation limit, suggesting that it might not be a primordial feature for these higher-mass systems. However, we found no wide binary systems with total masses of  $\lesssim 0.3 M_{\odot}$ , suggesting that there is a genuine primordial paucity of wide low-mass systems.

2008 for Upper Sco), though a distribution biased toward unity seems to be universal among the lowest-mass stars and brown dwarfs (Kraus et al. 2006; Ahmic et al. 2007).

In Figure 7, we plot the mass ratio distribution for four subsets of our sample. In the top panels, we show the distribution spanning both associations for the highest-mass bin (1.15-2.50  $M_{\odot}$ ) as compared to the intermediatemass bin  $(0.55-1.15 M_{\odot})$ , while in the bottom panels, we show the distribution for both mass bins as determined individually in Taurus and Upper Sco. We also show two possible mass ratio distributions: a flat distribution and a distribution where companions are randomly drawn from the IMF. We adopted our IMF from the spectroscopic membership surveys of Upper Sco by Preibisch et al. (1998, 2002) and Slesnick et al. (2006a); this function is defined as a broken power law (Scalo 1998; Kroupa 2002):  $\Psi(M) = dN/dM \propto M^{-\alpha}$ , where  $\alpha = -2.8$  for  $0.6 < M < 2.5 M_{\odot}, \ \alpha = -0.9 \text{ for } 0.15 < M < 0.6$  $M_{\odot}$ , and  $\alpha = -0.6$  for  $0.02 < M < 0.15 M_{\odot}$ . This broken power law mass function is roughly equivalent to the continuous log-normal mass function that has also been suggested (Miller & Scalo 1979; Chabrier 2001). Several other possible mass ratio distributions have been suggested, including a truncated Gaussian (DM91) and a log-normal distribution (Kraus et al. 2008), but the first has been largely discounted by now and the latter does not differ significantly from a flat distribution given our sample size. The wider array of possible mass ratio distributions has been summarized and weighed by Kouwenhoven et al. (2009), but our sample size does not allow most of the fine distinctions found in that paper.

We have found that drawing companions from the IMF produces a very poor fit in most cases; a one-sample Kolmogorov-Smirnov test finds a normalized maximum difference D (with respect to the model) of  $D_H = 0.53$ for the high-mass subset (1.15-2.50  $M_{\odot}$ ),  $D_L = 0.40$  for the intermediate-mass subset  $(0.55-1.15 M_{\odot}), D_T = 0.57$ for the Taurus subset, and  $D_U = 0.21$  for the Upper Sco subset. The first three results all imply disagreement at  $P \gtrsim 99\%$ , but the Upper Sco subset (which is smallest, N = 16) is not inconsistent (P <80%). The flat distribution yields  $D_H = 0.17, D_L = 0.27, D_T = 0.33$ , and  $D_U = 0.42$ , respectively, or confidence values of P < 80%,  $P \sim 90\%$ ,  $P \sim 99\%$ , and  $P \sim 99\%$ . The goodness of fit for the Upper Sco subsample is significantly worse than for the IMF-derived distribution, but the others all have better goodness of fit (though the low-mass and Taurus results still indicate disagreement).

Our results for Taurus and for both mass ranges are similiar to those that we reported for close binaries in Upper Sco (Kraus et al. 2008), with similar-mass companions typically over-represented compared to the IMF. Our results for wide binaries in Upper Sco show little evidence of this trend, but the sample is also smaller than for Taurus. We also note that among the low-mass subsample, Taurus binaries have predominantly similar masses (9/12 with q > 0.75) while Upper Sco binaries tend to have low-mass secondaries (6/11 with q < 0.25). Dividing the sample this finely reduces the significance of our results even further, especially since most of the solartype stars in Upper Sco remain unidentified and the current census could be subject to some unknown bias, but this difference in the mass ratio distributions presents an intriguing hint of an environmental effect. As a whole,

though, our results argue against a mechanism that forms binaries via random pairing, including their formation in entirely separate cloud cores. Our results also suggest that the masses of binary companions could be selected via a similar process across a wide range of separations, given that the mass ratio distribution is mostly similar at separations spanning 5 to 5000 AU.

Finally, we note that this distribution could be replicated by forming wide binaries out of small-N clusters, since dynamical interactions could force out the lowermass members and leave the two highest-mass members as a bound pair. However, other features of pre-main sequence stars place strict limits on the amount of dynamical sculpting in these early groups. Most young stars in this mass range have disks at ages of 1-2 Myr, including many wide binary components (e.g. Furlan et al. 2006; Scholz et al. 2006), which suggests that they have not been involved in any energetic interactions. Also, many lower-mass stars ( $M \sim 0.4$ -0.7  $M_{\odot}$ ) are found in binaries with separations of 10-500 AU (e.g. Kraus et al. 2008), and few such binaries would survive in a dynamically active environment. These observations seem to suggest that a dynamical solution can not simultaneously satisfy all of the data.

## 5.3. The Separation Distribution of Wide Binaries

Finally, the binary parameter that varies most distinctly among field systems is the separation distribution. DM91 found that G dwarfs have a mean separation of  $\sim 30$  AU and some systems are as wide as  $\sim 10^4$  AU, while the recent substellar surveys have found a mean separation of  $\sim 4$  AU and very few systems wider than 20 AU, and the M dwarf surveys of FM92 and RG97 seem to suggest intermediate properties. Our results for smaller separations in Upper Sco (Kraus et al. 2008) are not strongly indicative because that survey spanned the peak of the DM91 distribution (where it is approximately flat in log-separation), but it appears that there is no significant difference in the separation distribution between 0.5 and 2  $M_{\odot}$  across a range of 5-500 AU. In Figure 8, we plot the separation distribution of our sample of wide binary systems, spanning separations of 500-5000 AU, as well as the separation distribution suggested by DM91 (a log-normal function) and a log-constant distribution. As for Figure 7, we compare our high-mass and intermediate-mass samples (top) and our Taurus and Upper Sco samples (bottom).

In all cases, it appears that the companion frequency increases or is flat with increasing separation. When we test the log-constant distribution with a one-sample Kolmogorov-Smirnov test, we typically find good agreement with normalized maximum cumulative differences of  $D_H = 0.16$ ,  $D_L = 0.19$ ,  $D_T = 0.14$ , and  $D_U = 0.11$  for the high-mass, low-mass, Taurus, and Upper Sco subsets. In all cases, the confidence level is <85%. This is not unexpected; our results for two-point correlation functions indicate that the separation distribution function is approximately log-flat out to even larger separations (~20,000 AU; Kraus & Hillenbrand 2008). Kouwenhoven et al. (2007) also reported that the log-flat separation distribution produces a satisfactory fit for higher-mass binaries in Sco-Cen.

When we test the DM91 separation distribution with a one-sample Kolmogorov-Smirnov test, we find results

that are less consistent, but not necessarily inconsistent:  $D_H = 0.23, D_L = 0.28, D_T = 0.22, \text{ and } D_U = 0.19.$  The high-mass, Taurus, and Upper Sco subsamples are not inconsistent (P < 85%), but the low-mass sample disagrees at  $P \sim 96\%$ . However, given our results for two-point correlation functions that support the log-flat distribution conclusively at larger separations, we find it preferable to the log-normal distribution. We also note that the DM91 distribution is independently normalized by the DM91 binary frequency, and K-S tests ignore the binary frequencies by implicitly renormalizing them to the same value. It is illustrative to preserve this normalizing them to the same value. It is illustrative to preserve this normalization by using a  $\chi^2$  test. We found fit parameters of  $\chi^2_H = 15.7$ for the high-mass subset,  $\chi^2_L = 11.6$  for the low-mass subset,  $\chi^2_T = 19.2$  for the Taurus subset, and  $\chi^2_U = 6.5$ for the Upper Sco subset. The high-mass and Taurus subsets disagree at very high confidence ( $\geq 99.9\%$ , while the low-mass subset disagrees at  $P \sim 99\%$  and the Upper Sco subset disagrees at  $P \sim 90\%$ . We therefore confirm the well-known result that the DM91 binary frequency is less than the binary frequency for these young stellar populations, indicating that binary companions are overabundant with respect to the field (e.g. Ghez et al. 1994; Kouwenhoven et al. 2007).

The presence of a log-flat primordial separation distribution suggests that the field separation distribution may be a result of post-natal dynamical evolution. The stars in these associations should escape to the field with no further sculpting, and the dynamical simulations of Weinberg et al. (1987) suggest that the field stellar density is too low to affect binaries closer than  $\sim 10^4$  AU. However, it has been suggested that many (or perhaps even most) stars are born in much denser clusters (Lada & Lada 2003), though there are also arguments to the contrary (Adams & Myers 2001). If this model is true, then the majority of stars could linger in a relatively high-density environment for up to several Gyr. Observations suggest that the cluster environment is typically dense enough to remove most of the binaries with separations of  $\gtrsim 100$  AU (e.g. Praesepe, Patience et al. 2002; Coma Ber, Kraus et al., in prep).

Therefore, the field population almost certainly represents a mix of binary populations, a suggestion discussed by Kroupa (1998) and Kroupa et al. (1999). Those stars which are born in T associations and OB associations enter the field almost immediately, with their wide binary population nearly intact. In contrast, stars that form in clusters are stripped of their outer binary companions, with the degree of stripping depending on the density of the cluster environment, the density evolution over time, and the elapsed time until a typical star is tidally removed and joins the field (Kroupa et al. 2001; Kroupa & Bouvier 2003). A survey of wide binary systems in young clusters like the ONC or IC348 should directly reveal this sculpting process, but the crowded environment makes it difficult to distinguish bound binary systems from chance alignments (e.g. Simon 1997; Köhler et al. 2006).

We must add a caveat that the primordial multiplicity of dense clusters is still not well-constrained for wide separations, especially at  $\gtrsim 500$  AU where it is impossible to distinguish bound companions from chance alignments. The absence of wide binary systems in open clusters does not necessarily indicate that they form and are disrupted; a primordial deficiency of wide binary systems could also explain the data. Studies of the ONC by Köhler et al. (2006) and Reipurth et al. (2007) find that the binary frequency at smaller separations ( $\sim 60-$ 600 AU) is a factor of  $\gtrsim 2$  lower than in Taurus-Auriga and Sco-Cen, though low number statistics forced their measurements to span a wide range of primary masses that might not be equally represented in the surveys of closer associations. Köhler et al. further suggest that there is little evidence of a density dependence between the core and halo of the ONC, arguing against a dynamical origin of the lower binary frequency. However, the larger sample studied by Reipurth et al. shows a steep decrease in the separation distribution at  $\sim 225$  AU that is most pronounced in the cluster core, indicating a possible signature of dynamical disruption for wider binary systems. In addition, both of these results depend on the membership census of the ONC (e.g. Jones & Walker 1988; Hillenbrand 1997), which is still uncertain for many candidates.

The most compelling argument for an environmental difference in the primordial binary properties was set forth by Durisen & Sterzik (1994) and Sterzik et al. (2003), who predicted that regions with a higher gas temperature should have a binary separation distribution that is biased to smaller values. One source of this heating could be nearby high-mass stars, which would naturally predict the absence of high-mass binary systems in dense clusters with numerous OB stars. However, feedback from these high-mass stars should dispel the natal gas and shut down star formation, so delicate timing would be required in order for this effect to play a significant role. An indirect test of the primordial binary properties was attempted by Kroupa et al. (1999) by using N-body simulations to evolve several candidate proto-ONC clusters forward to the present day. They concluded that in order to fit the current dynamical state, a binary frequency lower than in Taurus-Auriga was required. However, they only tested six model populations, so their simulation results could include significant degeneracy between choices of parameters. There have also been numerous observational advances in the past decade, and the simulated results of Kroupa et al. should be confronted with these new findings.

Finally, if the separation distribution is truly log-flat for Taurus and Upper Sco, then there is at most a moderate decrement with respect to the binary separation distribution at smaller separations. Our previous highresolution imaging survey of Upper Sco (Kraus et al. 2008) found that for separations of 5-500 AU and primary masses of 0.5-2.0  $M_{\odot}$ , the binary frequency is  $19^{+3}_{-2}\%$  per decade of separation. In our wide binary sample spanning 500-5000 AU, the corresponding frequencies are  $23^{+6}_{-4}\%$  for the high-mass subsample,  $15^{+3}_{-2}\%$  for the low-mass subsample,  $21^{+4}_{-3}\%$  for the Taurus subsample, and  $13_{-3}^{+4}\%$  for the Upper Sco subsample. A comprehensive multiplicity survey of Taurus will be required to place these statistics in context, but we find it intriguing that the binary frequency is so similar across three decades of separation (or 9 decades of mean density in the original cloud core). Either a single binary formation process operates across the full range of length scales, or several binary formation processes all yield similar frequencies.

## 5.4. Unusually Wide Binary Systems

As we described above, the separation distribution in the field seems to be strongly mass-dependent. Field surveys also suggest an empirical relation between the total mass of a system and its maximum possible separation, where the relation is logarithmic in the solarmass regime (log  $a_{max} = 3.3M_{tot} + 1.1$  if  $M_{tot} \gtrsim 0.3 M_{\odot}$ ; Reid et al. 2001) and quadratic in the low-mass regime ( $a_{max} = 1400M_{tot}^2$  if  $M_{tot} \lesssim 0.3 M_{\odot}$ ; Burgasser et al. 2003). This relation also provides a good working definition for what might be considered an "unusually wide" binary system; many such systems have been reported in nearby star-forming regions, but the absence of a rigorous definition has led to much confusion regarding their true uniqueness.

Our results suggest that the binary frequency is strongly mass-dependent for young stars, but the form of the separation distribution may not change significantly. If the field  $a_{max}$ - $M_{tot}$  relation is genuinely primordial, then our separation-limited (500-5000 AU) sample should include no binary systems with masses of  $M_{tot} \lesssim 0.5 \ M_{\odot}$  and a limited range of separations for  $0.5 \lesssim M_{tot} \lesssim 0.8 \ M_{\odot}$ . However, if the field star population (which mostly forms in clusters) is sculpted by post-natal dynamical interactions in those clusters, then these limits might not be present in our sample.

In Figure 9, we plot the projected separation and total mass of each of the systems in our survey, plus the empirical  $a_{max}$ - $M_{tot}$  relation observed in the field. As we noted in the previous section, there is a genuine paucity of wide systems among the lowest-mass members, so any additional systems discovered with  $M_{tot} \lesssim 0.3 \ M_{\odot}$  should be considered genuinely "unusual". However, we see six intermediate-mass systems that seem to exceed this limit, and no evidence of an outer envelope. Our sample includes six systems that all have a total mass of  $\sim 0.3-0.4$  $M_{\odot}$ , and even they seem to span the full separation range of our survey. Some of these systems could be chance alignments of two low-mass stars, but this number must be small because there are none among the least-massive third of our sample  $(M \leq 0.3 M_{\odot})$ . Based on our analysis of the associations' two-point correlation functions (Kraus & Hillenbrand 2008), we expect  $\leq 2$  chance alignments in Upper Sco and  $\leq 1$  chance alignments in Taurus for all unassociated pairs of members with  $M < 0.4 M_{\odot}$ , whereas we actually observe four and two, respectively. We would also expect chance alignments to be concentrated at the largest separations, not distributed evenly in logarithmic separation, and to include more pairs with a total mass  $< 0.3 M_{\odot}$ .

Our survey shows that in a dynamically unevolved population like Taurus or Upper Sco,  $6^{+3}_{-2}\%$  (Taurus 2/31, USco 4/65) of all single stars or binary systems with a total mass of  $0.25 < M < 0.50 M_{\odot}$  have a companion with a projected separation of 500–5000 AU. As a result, at least this many systems exceed the field  $M_{tot}$ - $a_{max}$  limit. By contrast, <0.4% (Taurus 0/89, USco 0/167) of all binary systems or single stars with a total mass of <0.25  $M_{sun}$  have such a wide companion. The first result implies that the field  $M_{tot}$ - $a_{max}$  relation is another consequence of dynamical sculpting for the majority of field stars that form in dense clusters. Systems with lower binding energy are more prone to disruption in a dense environ-

ment, so high-mass systems can maintain wider binary components than their lower-mass brethren. However, dynamical sculpting can not explain the sharp paucity of primordial wide systems below  $M_{tot} \sim 0.3 \ M_{\odot}$ , or that wide systems seem to decline rapidly in frequency below  $M_{tot} \sim 0.7{-}0.8 \ M_{\odot}$ . This result could indicate a critical mass limit for large-scale fragmentation of a collapsing cloud core.

## 6. SUMMARY

In this paper, we have presented an astrometric and spectroscopic followup campaign to confirm the youth and association of a complete sample of wide binary companions to intermediate- and low-mass stars  $(2.5>M_{prim}>0.02~M_{\odot})$ . Our survey found fifteen new wide binary companions with separations of 3-30" (~500–5000 AU), 3 in Taurus and 12 in Upper Sco, raising the total number of such systems to 49. Our survey should be complete for all companions with masses  $M_{sec}\gtrsim15$ -20  $M_{Jup}$  and mass ratios  $q\gtrsim0.02$ -0.04.

In some respects, this wide binary population conforms to expectations from field multiplicity surveys; highermass stars have a higher frequency of wide binary companions, and there is a marked paucity of wide binary systems near and below the substellar regime. However, this wide binary population also deviates significantly from other established properties of field binary systems. The separation distribution appears to be nearly log-flat across a very wide range of separations (5-5000 AU), and the mass ratio distribution seems more biased toward similar-mass companions than would be expected for an IMF-shaped distribution or from the field G-dwarf distribution. Finally, the maximum binary separation also shows markedly different behavior, with no evidence of a mass-dependent separation limit for system masses  $\geq 0.3$  $M_{\odot}$  and abrupt cessation of any wide binary formation (for separations  $\gtrsim 500$  AU) below this limit.

We attribute these differences to the post-natal dynamical sculpting that occurs for most field systems. All of the systems in our sample, which come from unbound low-density associations, will escape to the field without further dynamical evolution. However, most stars seem to form in denser clusters; even if a wide binary population forms for these stars, it will most likely be stripped before the stars can escape into the field. This explanation suggests that the properties of wide binary systems in the field are not representative of their formation process.

Finally, we note that wide (~500-5000 AU) binary systems with total masses of  $\leq 0.3 M_{\odot}$  appear to be very rare at all ages, suggesting that any system in this range of parameter space is indeed "unusually wide". However, additional followup is required to determine the true total mass of a system, as there are many hierarchical multiple systems (e.g. USco80 and UScoJ160611.9-193533) that could masquerade as "unusually wide low-mass binaries" until AO and radial velocity surveys discover their higher-order multiplicity.

We thank Russel White and Michael Ireland for several helpful discussions regarding wide binary formation, Cathy Slesnick and Greg Herczeg for discussions regarding the interpretation of young star spectra, and Brian

Cameron and Stan Metchev for discussions of astrometric precision and accuracy in AO imaging. We also thank the referee for a prompt and insightful report. Finally, we thank the Keck LGSAO team for their efforts in developing and supporting a valuable addition to the observatory. ALK was supported by a NASA Origins grant to LAH. This work makes use of data products from 2MASS, which is a joint project of the University of Massachusetts and the IPAC/Caltech, funded by NASA and the NSF. This work also makes use of data products from the DENIS project, which has been partly funded by the SCIENCE and the HCM plans of the European Commission under grants CT920791 and CT940627. Finally, our research has made use of the USNOFS Image and Cata-

- Adams, F. & Myers, P. 2001, ApJ, 553, 744
- Ahmic, M., Jayawardhana, R., Brandeker, A., Scholz, A., van Kerkwijk, M., Delgado-Donate, E., & Froebrich, D. 2007, ApJ, 671, 2074
- Allen, L. & Strom, S. 1995, AJ, 109, 1379
- Ardila, D., Martín, E., & Basri, G. 2000, AJ, 120, 479
- Baraffe, I., Chabrier, G., Allard, F. & Hauschildt, P.H. 1998, A&A, 337, 403
- Bate, M., Clarke, C., & McCaughrean, M. 1998, MNRAS, 297, 1163
- Bessell, M. & Brett, J. 1988, PASP, 100, 1134
- Boden, A. et al. 2007, ApJ, 670, 1214
- Bonnarel, F. et al. 2000, A&AS,143, 33
- Bouy, H., Brandner, W., Martín, E., Delfosse, X., Allard, F., & Basri, G. 2003, AJ, 126, 1526
- Bouy, H., Huelamo, N., Martín, E., Barrado y Navascues, D., Sterzik, M., & Pantin, E. 2007, A&A, 463, 641
- Briceno, C., Hartmann, L., Stauffer, J., & Martín, E. 1998, AJ, 115, 2074
- Burgasser, A., Kickpatrick, J.D., Reid, I.N., Brown, M., Miskey, C., & Gizis, J. 2003, ApJ, 125, 850
- Caballero, J., Martín, E., Dobbie, P., & Barrado y Navascues, D. 2006, A&A, 460, 635
- Cameron, P.B., Britton, M., & Kulkarni, S. 2009, AJ, 137, 83
- Cameron, P.B. 2008, PhDT
- Carpenter, J. 2001, AJ, 121, 2851
- Chabrier, G. 2001, ApJ, 554, 1274
- Chauvin, G., Lagrange, A., Dumas, C., Zuckerman, B., Mouillet, D., Song, I., Beuzit, J., & Lowrance, P. 2004, A&A, 425, 29
- Close, L., Siegler, N., Freed, M., & Biller, B. 2003, ApJ, 587, 407
- Close, L. et al. 2007, ApJ, 660, 1492
- Correia, S., Zinnecker, H., Ratzka, Th., & Sterzik, M. 2006, A&A, 459, 909
- de Zeeuw, P., Hoogerwerf, R., de Bruijne, J., Brown, A., & Blaauw, A. 1999, AJ, 117, 354
- Deacon, N. & Hambly, N. 2007, A&A, 468, 163
- Duchene, G., Monin, J.-L., Bouvier, J., & Menard, F. 1999, A&A, 351, 954
- Duquennoy, A. & Mayor, M. 1991, A&A, 248, 485
- Durisen, R. & Sterzik, M. 1994, A&A, 286, 84
- Elmegreen, B. 2008, ApJ, 672, 1006
- Epchtein, N. et al. 1999, A&A, 349, 236
- Fischer, D. & Marcy, G. 1993, ApJ, 396, 178
- Frink, S., Roser, S, Neuhauser, R., & Sterzik, M. 1997, A&A, 325, 613
- Furlan, E. et al. 2006, ApJS, 165, 568
- Ghez, A., Neugebauer, G., & Matthews, K. 1993, AJ, 106, 2005
- Ghez, A. et al. 2008, ApJ, 689, 1044 Gomez, M., Hartmann, L., Kenyon, S., & Hewett, R. 1993, AJ,
- 105, 1927
- Guenther, E., Esposito, M., Mundt, R., Covino, E., Alcala, J., Cusano, F., & Stecklum, B. 2007, A&A, 467, 1147
- Hambly, N. et al. 2001, MNRAS, 326, 1279
- Hartigan, P., Strom, K., & Strom, S. 1994, ApJ, 427, 961
- Hartigan, P. & Kenyon, S. 2003, ApJ, 583, 334
- Hewett, P. 1982, MNRAS, 201, 867
- Hillenbrand, L. 1997, AJ, 113, 1733

logue Archive operated by the USNO, Flagstaff Station (http://www.nofs.navy.mil/data/fchpix/).

Some of the data presented herein were obtained at the W.M. Keck Observatory, which is operated as a scientific partnership between Caltech, the University of California, and NASA. The observatory was made possible by the generous financial support of the W.M. Keck Foundation. The authors also wish to recognize and acknowledge the very significant cultural role and reverence that the summit of Mauna Kea has always had within the indigenous Hawaiian community. We are most fortunate to have the opportunity to conduct observations from this mountain.

# Hale, KeckII, CTIO:2MASS, FLWO:2MASS

#### REFERENCES

- Hillenbrand, L. & Hartmann, L. 1998, ApJ, 492, 540
- Hillenbrand, L. & White, R. 2004, ApJ, 604, 741
- Itoh, Y. et al. 2005, ApJ, 620, 984
- Jayawardhana, R. & Ivanov, V. 2006, Science, 313, 1279
- Jones, B. & Walker, M. 1988, AJ, 95, 1755
- Kenyon, S. & Hartmann, L. 1995, ApJS, 101, 117
- Kim, S., Figer, D., Lee, M., & Oh, S. 2005, PASP, 117, 445
- Kiminki, D. et al. 2007, ApJ, 664, 1102
- Köhler, R. et al. 2000, A&A, 356, 541
- Köhler, R., Petr-Gotzens, M., McCaughrean, M., Bouvier, J., Duchêne, G., Quirrenbach, A., & Zinnecker, H. 2006, A&A, 458, 461
- Kouwenhoven, M.B.N., Brown, A.G.A., & Kaper, L. 2007, A&A, 464, 581
- Kouwenhoven, M.B.N., Brown, A.G.A., Goodwin, S.P., Portegies Zwart, S.F., & Kaper, L. 2009, A&A, 493, 979
- Kraus, A. & Hillenbrand, A. 2007, ApJ, 662, 413 (KH07a)
- Kraus, A. & Hillenbrand, A. 2007, ApJ, 664, 1167
- Kraus, A., Ireland, M., Martinache, F., & Lloyd, J. 2008, ApJ, in press
- Kroupa, P. 1998, MNRAS, 298, 231
- Kroupa, P., Petr, M., & McCaughrean, M. 1999, New Astronomy, 4.495
- Kroupa, P., Aarseth, S., & Hurley, J. 2001, MNRAS, 321, 699
- Kroupa, P. 2002, Science, 295, 82
- Kroupa, P. & Bouvier, J. 2003, /mnras, 346, 343
- Kunkel, M. 1999, PhDT
- Lada, J. & Lada, E. 2003, ARA&A, 41, 57
- Larson, R. 1995, MNRAS, 272, 213
- Leinert, Ch. et al. 1993, A&A, 278, 129
- Luhman, K. & Rieke, G. 1998, ApJ, 497, 354
- Luhman, K. 1999, ApJ, 525, 466
- Luhman, K. 2000, ApJ, 544, 1044
- Luhman, K., Stauffer, J., Muench, Al, Rieke, G., Lada, E.,
- Bouvier, J., & Lada, C. 2003, ApJ, 593, 1093 Luhman, K. 2004, ApJ, 617, 1216
- Luhman, K. et al. 2006a, ApJ, 649, 894
- Luhman, K., Whitney, B., Meade, M., Babler, B., Indebetouw, R., Bracker, S., & Churchwell, E. 2006b, ApJ, 647, 1180
- Luhman, K. 2006, ApJ, 645, 676
- Luhman, K., Allers, K., Jaffe, D., Cushing, M., Williams, K., Slesnick, C., & Vacca, W. 2007, ApJ, 659, 1629 MacConnell, D., Wing, R., & Costa, E. 1992, AJ, 104, 821
- Martín, E., Dougados, C., Magnier, E., Menard, F., Magazzu, A., Cuillandre, J., & Delfosse, X. 2001, ApJ, 561, 195
- Martín, E., Delfosse, X., & Guieu, S. 2004, AJ, 127, 449
- Massarotti, A., Latham, D., Torres, G., Brown, R., &
- Oppenheimer, B. 2005, AJ, 129, 2294
- Massey, P., Strobel, K., Barnes, J., & Anderson, E. 1988, ApJ, 328, 315
- Metchev, S. 2005, PhD
- thesis(http://etd.caltech.edu/etd/available/etd-08262005-160055/) Miller, G. & Scalo, J. 1979, ApJS, 41, 513
- Monet, D. et al. 2003, AJ, 125, 984
- Oke, B. & Gunn, J. 1982, PASP, 94, 586
- Padgett, D. et al. 2006, BAAS, 209, 3016
- Patience, J. et al. 2002, AJ, 123, 1570

- Peebles, J. 1980, The Large Scale Structure of the Universe (Princeton: Princeton Univ. Press)
- Prato, L., Simon, M., Mazeh, T., McLean, I., Norman, D., & Zucker, S. 2002a, ApJ, 569, 863
- Prato, L., Simon, M., Mazeh, T., Zucker, S., & McLean, I. 2002b, ApJ, 579, 99
- Prato, L. 2007, ApJ, 657, 338
- Preibisch, T., Guenther, E., Zinnecker, H., Sterzik, M., Frink, S., & Roeser, S. 1998, A&A, 333, 619
- Preibisch, T. et al. 2001, AJ, 121, 1040 Preibisch, T. et al. 2002, AJ, 124, 404
- Reid, I.N. & Gizis, J. 1997, AJ, 113, 2246
- Reid, I., Gizis, J., Kirkpatrick, J., & Koerner, D. 2001, AJ, 121, 489
- Reipurth, B., Guimarães, M., Connelley, M., & Bally, J. 2007, AJ, 134, 2272
- Salim, S. & Gould, A. 2003, ApJ, 582, 1011
- Scalo, J. 1998, in APS Conf. Ser. 142, The Stellar Initial Mass
- Function, ed. G. Gilmore & D. Howell (San Francisco:ASP), 201 Scholz, A., Jayawardhana, R., & Wood, K. 2006, ApJ, 645, 1498
- Simon, M. et al. 1995, ApJ, 443, 625
- Simon, M., Holfeltz, S., Taff, L. 1996, ApJ, 469, 890
- Simon, M. 1997, ApJ, 482, 81
- Simon, M., Dutrey, A., & Guilloteau, S. 2000, ApJ, 545, 1034
- Sirianni, M., Nota, A., De Marchi, G., Leitherer, C., & Clampin, M. 2002, ApJ, 579, 275
- Skrutskie, M. et al. 2006, AJ, 131, 1163

- Slesnick, C., Hillenbrand, L., & Carpenter, J. 2004, ApJ, 610, 1045
- Slesnick, C., Carpenter, J., & Hillenbrand, L. 2006a, AJ, 131, 3016
- Slesnick, C., Carpenter, J., Hillenbrand, L., & Mamajek, E.
- 2006b, AJ, 132, 2665 Stapelfeldt, K., Menard, F., Watson, A., Krist, J., dougados, C.,
- Padgett, D., & Brandner, W. 2003, ApJ, 589, 410 Steffen, A. et al. 2001, AJ, 122, 997
- Sterzik, M., Durisen, R., & Zinnecker, H. 2003, A&A, 411, 91
- Stetson, P. 1987, PASP, 99, 191
- Strom, K. & Strom, S. 1994, ApJ, 424, 237
- Torres-Dodgen, A. & Weaver, W.B. 1993, PASP, 105, 693
- Torres, R., Loinard, L., Mioduszewski, A., & Rodriguez, L. 2007, ApJ, 671, 1813
- Walter, F., Vrba, F., Mathieu, R., Brown, A., & Myers, P. 1994, AJ, 107, 692
- Weinberg, M., Shapiro, S., & Wasserman, I. 1987, ApJ, 312, 367
- White, R., Ghez, A., Reid, I.N., & Schultz, G. 1999, ApJ, 520, 811
- White, R. & Ghez, A. 2001, ApJ, 556, 265
- White, N. & Wing, R. 1978, ApJ, 222, 209
- Wing, R. 1971, Late-Type Stars, Ed. G. W. Lockwood & H. M. Dyck. Kitt Peak National Observatory, 554, 145
- Wizinowich, P. et al. 2006, PASP, 118, 297
- Zuckerman, B., Song, I., & Bessell, M. 2004, ApJ, 613, 65

Table 1. Astrometric Data

Known Member	Candidate Companion	Epoch (JD-2400000)	$_{(\mathrm{mas})}^{\mathrm{Sep}}$	PA (deg)	Ref
		· /	× ,	( 0)	
		New			
2M04080782+2807280	2M04080771+2807373	54069	$9508 \pm 15$	$351.15 \pm 0.02$	Keck-NGS
DG Tau	2M04270370+2606067	54434	$16322 \pm 29$	$235.35 \pm 0.11$	Palomar-NGS
GSC 06213-00306	GSC 06213-00306 B	54187	$3213\pm2$	$306.3 \pm 0.02$	Keck-NGS
GSC 06784-00997	2M16101888-2502325	54188	$4896 \pm 2$	$241.24 \pm 0.02$	Keck-NGS
GSC 06785-00476	2M15410726-2656254	54198	$6270 \pm 10$	$82.65 \pm 0.1$	Palomar-NGS
RXJ 1555.8-2512	2M15554839-2512174	54198	$8877 \pm 14$	$319.73 \pm 0.1$	Palomar-NGS
RXJ 1555.8-2512	2M15554788-2512172	54198	$14524 \pm 23$	$299.27 \pm 0.1$	Palomar-NGS
SCH161511.15-242015.56	2M16151239-2420091	54188	$17885 \pm 22$	$70.24 {\pm} 0.07$	Keck-LGS
SCH161825.01-233810.68	2M16182365-2338268	54199	$24510 \pm 50$	$229.87 {\pm} 0.12$	Palomar-Seeir
USco80	2M15583621-2348018	54188	$12274 \pm 23$	$15.59 {\pm} 0.04$	Keck-LGS
		Archival			
2M04080782 + 2807280	$2\mathrm{M}04080771{+}2807373$	35403	$7850{\pm}200$	$353.2{\pm}1.5$	USNOB B1
2M04080782 + 2807280	2M04080771 + 2807373	48896	$8620 \pm 200$	$351.0 \pm 1.3$	USNOB B2
2M04080782 + 2807280	2M04080771 + 2807373	50781	$9432 \pm 70$	$351.0 {\pm} 0.4$	2MASS H
2M04080782 + 2807280	2M04080771 + 2807373	50781	$9420 \pm 70$	$350.7 \pm 0.4$	2MASS J
2M04080782 + 2807280	2M04080771 + 2807373	50781	$9416 \pm 70$	$351.7 {\pm} 0.4$	2MASS K
2M04161885 + 2752155	2M04161754 + 2751534	35403	$28630 \pm 200$	$215.9 \pm 0.4$	USNOB R1
2M04161885 + 2752155	2M04161754 + 2751534	47827	$28000 \pm 200$	$218.3 \pm 0.4$	USNOB R2
2M04161885 + 2752155	2M04161754 + 2751534	48896	$27760 \pm 200$	$217.5 \pm 0.4$	USNOB B2
2M04161885 + 2752155	2M04161754 + 2751534	50337	$27970 \pm 200$	$218.7 \pm 0.4$	USNOB I2
2M04161885 + 2752155	2M04161754 + 2751534	50782	$28063 \pm 70$	$218.3 \pm 0.1$	2MASS H
2M04161885 + 2752155	2M04161754 + 2751534	50782	$28033 \pm 70$	$218.3 \pm 0.1$	2MASS J
2M04213460 + 2701388	2M04213331 + 2701375	33626	$17540 \pm 200$	$263.3 \pm 0.7$	USNOB R1
2M04213460 + 2701388	2M04213331+2701375	47888	$16970 \pm 200$	$265.6 \pm 0.7$	USNOB B2
2M04213460 + 2701388	2M04213331 + 2701375	49636	$10010\pm 200$ $17460\pm 200$	$266.1 \pm 0.7$	USNOB R2
2M04213460 + 2701388	2M04213331 + 2701375 2M04213331 + 2701375	40000 50071	$17400\pm 200$ $17400\pm 200$	$265.6 \pm 0.7$	USNOB I2
2M04213460 + 2701388	2M04213331 + 2701375 2M04213331 + 2701375	50782	$17400\pm 200$ $17317\pm 70$	$265.6 \pm 0.2$	2MASS H
2M04213460 + 2701388 2M04213460 + 2701388	2M04213331+2701375 2M04213331+2701375	50782	$17051 \pm 70$ $17051 \pm 70$	$265.0\pm0.2$ $265.7\pm0.2$	2MASS J
2M04213400+2701388 2M04213460+2701388	2M04213331+2701375 2M04213331+2701375	50782 50782	$17031\pm70$ $17124\pm70$	$266.2 \pm 0.2$	2MASS J 2MASS K
CFHT-Tau-21	2M04213331+2701373 2M04221757+2654364	33626	$17124 \pm 70$ 23760 ± 200	$151.0\pm0.5$	USNOB B1
CFHT-Tau-21 CFHT-Tau-21	2M04221757 + 2654364 2M04221757 + 2654364	33626	$23700\pm200$ $23700\pm200$	$151.0\pm0.5$ $151.5\pm0.5$	USNOB R1
CFHT-Tau-21 CFHT-Tau-21	2M04221757 + 2654364 2M04221757 + 2654364	33020 47888	$23700\pm 200$ $23360\pm 200$	$151.5 \pm 0.5$ $152.2 \pm 0.5$	USNOB RI USNOB B2
CFHT-Tau-21 CFHT Tau-21	2M04221757+2654364	49636	$22950\pm200$	$151.8 \pm 0.5$	USNOB R2
CFHT-Tau-21	2M04221757+2654364	50071	$23320\pm200$	$152.3 \pm 0.5$	USNOB I2
CFHT-Tau-21	2M04221757+2654364	50782	$23315 \pm 70$	$152.1 \pm 0.2$	2MASS H
CFHT-Tau-21	2M04221757+2654364	50782	$23327 \pm 70$	$152.0 \pm 0.2$	2MASS J
CFHT-Tau-21	2M04221757+2654364	50782	$23244 \pm 70$	$152.3 \pm 0.2$	2MASS K
CFHT-Tau-7	2M04321713+2421556	33626	$22890 \pm 300$	$206.0 \pm 0.8$	USNOB B1
CFHT-Tau-7	2M04321713 + 2421556	33626	$22340 \pm 200$	$205.6 \pm 0.5$	USNOB R1
CFHT-Tau-7	2M04321713 + 2421556	47888	$22190 \pm 200$	$206.8 \pm 0.5$	USNOB B2
CFHT-Tau-7	2M04321713 + 2421556	49636	$22230 \pm 200$	$206.3 \pm 0.5$	USNOB R2
CFHT-Tau-7	2M04321713 + 2421556	50071	$21910{\pm}200$	$206.7 \pm 0.5$	USNOB I2
CFHT-Tau-7	2M04321713 + 2421556	50783	$21770 \pm 70$	$207.2 \pm 0.2$	2MASS H
CFHT-Tau-7	2M04321713 + 2421556	50783	$21797 \pm 70$	$207.2 \pm 0.2$	2MASS J

Table 1—Continued

$\begin{array}{c ccccccccccccccccccccccccccccccccccc$	Known Member	Candidate Companion	Epoch (JD-2400000)	Sep (mas)	PA (deg)	Ref
DG Tau         2M04270370+2606067         50783         16494±70         234.3±0.2         2MASS H           DG Tau         2M04270370+2606067         50783         16595±70         235.3±0.2         2MASS J           DG Tau         2M04144741+2812219         35403         26270±200         240.3±0.4         USNOB R1           FO Tau         2M04144741+2812219         47827         26100±200         250.3±0.4         USNOB R2           FO Tau         2M04144741+2812219         50781         2660±200         250.3±0.4         USNOB R2           FO Tau         2M04144741+2812219         50781         2660±200         241.3±0.4         USNOB R1           FO Tau         2M04144741+2812219         50781         26661±70         250.8±0.2         2MASS K           FW Tau         2M04292887+2616483         33626         12740±200         241.4±0.9         USNOB R1           FW Tau         2M04292887+2616483         36783         1220±70         246.3±0.9         USNOB R2           FW Tau         2M04292887+2616483         50783         1220±70         241.4±0.9         USNOB R2           FW Tau         2M04292887+2616483         50783         1220±70         246.45.3         2MASS K           GM Aur         2M04292887+26	CEHT Tou 7	2M0/221712+2/21556	50783	$21736 \pm 70$	207 4+0 2	2MASS K
$\begin{array}{llllllllllllllllllllllllllllllllllll$						
$\begin{array}{llllllllllllllllllllllllllllllllllll$						
$\begin{array}{llllllllllllllllllllllllllllllllllll$						
$\begin{array}{llllllllllllllllllllllllllllllllllll$						
$\begin{array}{llllllllllllllllllllllllllllllllllll$						
$\begin{array}{llllllllllllllllllllllllllllllllllll$						
$\begin{array}{llllllllllllllllllllllllllllllllllll$						
FO Tau         2M0414471+2812219         50781         26461±70         250.8±0.2         2MASS K           FW Tau         2M04292887+2616483         33626         1270±200         241.4±0.9         USNOB B1           FW Tau         2M04292887+2616483         33626         1270±200         241.1±0.9         USNOB B2           FW Tau         2M04292887+2616483         4788         12260±200         245.9±0.9         USNOB R2           FW Tau         2M04292887+2616483         50783         12246±70         247.0±0.3         2MASS H           FW Tau         2M04292887+2616483         50783         12209±70         246.6±0.3         2MASS K           GM Aur         2M04551015+3021333         35106         29090±200         201.4±0.4         USNOB R1           GM Aur         2M04551015+302133         50458         28301±70         202.1±0.1         2MASS H           GM Aur         2M04551015+302133         50844         28301±70         202.1±0.1         2MASS H           GM Aur         2M04551015+302133         50844         28295±70         202.1±0.1         2MASS K           GM Aur         2M0455015+302133         50844         28301±70         102.1±0.1         2MASS K           GM Aur         2M04560252+3020503 </td <td></td> <td></td> <td></td> <td></td> <td></td> <td></td>						
FW Tau         2M04292887+2616483         33626         12740±200         241.4±0.9         USNOB B1           FW Tau         2M04292887+2616483         33626         12720±200         241.1±0.9         USNOB R1           FW Tau         2M04292887+2616483         47888         12206±200         245.9±0.9         USNOB R2           FW Tau         2M04292887+2616483         49636         12340±200         246.3±0.9         USNOB R2           FW Tau         2M04292887+2616483         50783         12200±70         246.7±0.3         2MASS H           FW Tau         2M04292887+2616483         50783         12209±70         246.6±0.3         2MASS K           GM Aur         2M04551015+3021333         35106         29409±200         201.4±0.4         USNOB R1           GM Aur         2M04551015+302133         50458         28360±200         202.2±0.4         USNOB R2           GM Aur         2M04551015+302133         50844         28295±70         202.1±0.1         2MASS K           GM Aur         2M04551015+302133         50444         28295±70         202.1±0.1         2MASS J           GM Aur         2M0455015+302133         51462         28370±200         202.0±0.4         USNOB R2           HBC 427         2M0456025						
FW Tau2M04292887+26164833362612720±200241.1±0.9USNOB R1FW Tau2M04292887+26164834788812260±200245.9±0.9USNOB B2FW Tau2M04292887+26164835078312246±70247.0±0.32MASS HFW Tau2M04292887+2616483507831220±70246.6±0.32MASS JFW Tau2M04292887+2616483507831220±70246.6±0.32MASS JFW Tau2M0429287+2616483507831220±70246.6±0.32MASS KGM Aur2M04551015+30213333510629470±200200.9±0.4USNOB B1GM Aur2M04551015+3021333504582860±200202.2±0.4USNOB R1GM Aur2M04551015+30213335084428301±70202.1±0.12MASS JGM Aur2M04551015+3021333508442829±70202.1±0.12MASS JGM Aur2M04551015+3021333508442829±70202.1±0.12MASS JGM Aur2M04551015+3021333508442829±70202.1±0.12MASS JGM Aur2M04551015+30213335146228370±200156.8±0.9USNOB R2HBC 4272M04560252+30205035010112010±200155.5±1USNOB R1HBC 4272M04560252+30205035084414930±70154.5±0.32MASS HHBC 4272M04560252+30205035084414930±70154.5±0.32MASS HHBC 4272M04560252+30205035084414930±70154.5±0.32MASS HHBC 4272M04560252+302050350844 <td></td> <td></td> <td></td> <td></td> <td></td> <td></td>						
FW Tau2M04292887+26164834788812260±200245.9±0.9USNOB B2FW Tau2M04292887+26164835078312240±200246.3±0.9USNOB R2FW Tau2M04292887+26164835078312200±70246.7±0.32MASS JFW Tau2M04292887+2616483507831220±70246.6±0.32MASS JFW Tau2M04292887+26164835078312229±70246.6±0.32MASS KGM Aur2M04551015+30213333510629470±200200.9±0.4USNOB B1GM Aur2M04551015+3021333504582860±200202.2±0.4USNOB R1GM Aur2M04551015+30213335084428289±70202.1±0.12MASS HGM Aur2M04551015+3021333508442829±70202.1±0.12MASS HGM Aur2M04551015+3021333508442829±70202.1±0.12MASS HGM Aur2M04551015+3021333508442829±70202.1±0.12MASS KGM Aur2M04551015+30213335146228370±200202.0±0.4USNOB R2HBC 4272M04560252+30205035010112010±200155.5±1USNOB R2HBC 4272M04560252+3020503504414930±70154.5±0.32MASS HHBC 4272M04560252+30205035084414930±70154.5±0.32MASS HHBC 4272M04560252+30205035084414930±70154.5±0.32MASS HHBC 4272M04560252+30205035084414930±70154.5±0.32MASS HHBC 4272M04560252+302050350844<						
FW Tau2M04292887+26164834963612340±200246.3±0.9USNOB R2FW Tau2M04292887+26164835078312200±70246.7±0.32MASS HFW Tau2M04292887+26164835078312200±70246.6±0.32MASS KGM Aur2M04551015+30213333510629470±200200.9±0.4USNOB B1GM Aur2M04551015+3021333510629090±200201.4±0.4USNOB R1GM Aur2M04551015+30213335045828360±200202.2±0.4USNOB I2GM Aur2M04551015+30213335084428301±70202.1±0.12MASS JGM Aur2M04551015+30213335084428289±70202.1±0.12MASS JGM Aur2M04551015+30213335084428289±70202.1±0.12MASS KGM Aur2M04551015+30213335146228370±200202.0±0.4USNOB R2HBC 4272M04560252+30205035010112010±200158.6±1.1USNOB R1HBC 4272M04560252+30205035010112010±200156.8±0.9USNOB B2HBC 4272M04560252+30205035084414930±70154.5±0.32MASS JHBC 4272M04560252+30205035084414930±70154.3±0.32MASS JHBC 4272M04560252+30205035084414930±70154.3±0.32MASS JHBC 4272M04560252+30205035084414930±70154.3±0.32MASS JHBC 4272M04560252+30205035084414930±200341.2±0.6USNOB R2IM385+25502M04413842+255644						
FW Tau $2M04292887 + 2616483$ $50783$ $12246\pm70$ $247.0\pm0.3$ $2MASS H$ FW Tau $2M04292887 + 2616483$ $50783$ $12200\pm70$ $246.7\pm0.3$ $2MASS J$ FW Tau $2M04292887 + 2616483$ $50783$ $12229\pm70$ $246.6\pm0.3$ $2MASS K$ GM Aur $2M04551015 + 3021333$ $35106$ $29900\pm200$ $200.9\pm0.4$ USNOB B1GM Aur $2M04551015 + 3021333$ $50166$ $29900\pm200$ $201.4\pm0.4$ USNOB R1GM Aur $2M04551015 + 3021333$ $50458$ $28360\pm200$ $202.2\pm0.4$ USNOB I2GM Aur $2M04551015 + 3021333$ $50444$ $2829170$ $202.1\pm0.1$ $2MASS H$ GM Aur $2M04551015 + 3021333$ $50844$ $28295\pm70$ $202.1\pm0.1$ $2MASS J$ GM Aur $2M04551015 + 3021333$ $50844$ $28295\pm70$ $202.1\pm0.1$ $2MASS K$ GM Aur $2M04551015 + 3021333$ $50844$ $28295\pm70$ $202.1\pm0.1$ $2MASS K$ GM Aur $2M04551015 + 3021333$ $51662$ $28370\pm200$ $202.0\pm0.4$ USNOB R2HBC 427 $2M04560252 + 3020503$ $50101$ $12010\pm200$ $155.5\pm11$ USNOB R1HBC 427 $2M04560252 + 3020503$ $50458$ $12330\pm200$ $156.8\pm0.9$ USNOB R2HBC 427 $2M04560252 + 3020503$ $50844$ $14934\pm70$ $154.5\pm0.3$ $2MASS H$ HBC 427 $2M04560252 + 3020503$ $50844$ $14930\pm70$ $154.5\pm0.3$ $2MASS H$ HBC 427 $2M04560252 + 3020503$ $50844$ $14930\pm70$ $154.5\pm0.3$ $2MAS$						
FW Tau2M04292887+2616483507831220±70246.7±0.32MASS JFW Tau2M04292887+26164835078312229±70246.6±0.32MASS KGM Aur2M04551015+30213333510629470±200200.9±0.4USNOB B1GM Aur2M04551015+30213335516629470±200201.4±0.4USNOB R1GM Aur2M04551015+30213335045828360±200202.2±0.4USNOB R1GM Aur2M04551015+3021333508442839±70202.1±0.12MASS JGM Aur2M04551015+30213335084428295±70202.1±0.12MASS JGM Aur2M04551015+30213335146228370±200202.0±0.4USNOB R2HBC 4272M04560252+30205033510610440±200158.6±1.1USNOB R2HBC 4272M04560252+30205035010112010±200155.5±1USNOB B2HBC 4272M04560252+30205035084414930±70154.5±0.32MASS JHBC 4272M04560252+30205035084414934±70154.3±0.32MASS JHBC 4272M04560252+30205035084414934±70154.3±0.32MASS JHBC 4272M04560252+30205035084414934±70154.3±0.32MASS JHBC 4272M04560252+3020503508441493±70154.3±0.32MASS JHBC 4272M04560252+3020503508441493±70154.3±0.32MASS JHBC 4272M04560252+3020503508441493±70154.3±0.6USNOB R2I04385+25502M04413842+256448<						
FW Tau2M04292887+26164835078312229±70246.6±0.32MASS KGM Aur2M04551015+30213333510629470±200200.9±0.4USNOB B1GM Aur2M04551015+30213335045828360±200202.2±0.4USNOB I2GM Aur2M04551015+30213335084428301±70202.1±0.12MASS HGM Aur2M04551015+30213335084428289±70202.1±0.12MASS JGM Aur2M04551015+30213335084428295±70202.1±0.12MASS JGM Aur2M04551015+30213335146228370±200202.0±0.4USNOB R2HBC 4272M04560252+30205033510610440±200158.6±1.1USNOB R1HBC 4272M04560252+30205035010112010±200155.5±1USNOB B2HBC 4272M04560252+30205035044414930±70154.5±0.32MASS HHBC 4272M04560252+30205035084414930±70154.5±0.32MASS HHBC 4272M04560252+3020503508441493±70154.5±0.32MASS HHBC 4272M04560252+3020503508441493±70154.5±0.32MASS KHBC 4272M04560252+3020503508441493±70154.5±0.32MASS KHBC 4272M04560252+3020503508441493±70154.5±0.32MASS KHBC 4272M04560252+3020503508441493±70154.5±0.32MASS KHBC 4272M04560252+3020503508441493±70154.5±0.32MASS KHBC 4272M04560252+3020503508						
GM Aur2M04551015+30213333510629470±200200.9±0.4USNOB B1GM Aur2M04551015+30213333510629090±200201.4±0.4USNOB R1GM Aur2M04551015+30213335045828360±200202.2±0.4USNOB I2GM Aur2M04551015+30213335084428301±70202.1±0.12MASS HGM Aur2M04551015+30213335084428289±70202.1±0.12MASS JGM Aur2M04551015+30213335084428295±70202.1±0.12MASS KGM Aur2M04551015+30213335146228370±200202.0±0.4USNOB R2HBC 4272M04560252+30205035101610440±200158.6±1.1USNOB R1HBC 4272M04560252+30205035010112010±200155.5±1USNOB B2HBC 4272M04560252+30205035084414930±70154.5±0.32MASS HHBC 4272M04560252+3020503508441493±70154.6±0.32MASS JHBC 4272M04560252+3020503508441493±70154.5±0.32MASS JHBC 4272M04560252+3020503508441493±70154.5±0.32MASS JHBC 4272M04560252+30205035084414930±70155.7±1USNOB R2IM385+25502M0413842+25564483362618030±200341.2±0.6USNOB R1I04385+25502M04413842+25564484829618240±200341.8±0.6USNOB R2I04385+25502M04413842+25564485136118890±200342.4±0.6USNOB R1I04385+25502M0441						
GM Aur2M04551015+30213333510629090±200201.4±0.4USNOB R1GM Aur2M04551015+30213335045828360±200202.2±0.4USNOB I2GM Aur2M04551015+30213335084428301±70202.1±0.12MASS HGM Aur2M04551015+30213335084428295±70202.1±0.12MASS JGM Aur2M04551015+30213335084428295±70202.1±0.12MASS KGM Aur2M04551015+30213335146228370±200202.0±0.4USNOB R2HBC 4272M04560252+30205033510610440±200158.6±1.1USNOB R1HBC 4272M04560252+30205035010112010±200155.5±1USNOB B2HBC 4272M04560252+30205035045812330±200156.8±0.9USNOB I2HBC 4272M04560252+30205035084414930±70154.5±0.32MASS JHBC 4272M04560252+30205035084414933±70154.6±0.32MASS JHBC 4272M04560252+30205035084414973±70154.3±0.32MASS KHBC 4272M04560252+30205035084414973±70154.3±0.32MASS KHBC 4272M04560252+30205035146211970±200155.7±1USNOB R2104385+25502M04413842+25564483362618030±200341.2±0.6USNOB R2104385+25502M04413842+25564485033618890±200342.4±0.6USNOB R2104385+25502M04413842+25564485110118971±70343.4±0.22MASS H104385+25502						
GM Aur2M04551015+30213335045828360±200202.2±0.4USNOB I2GM Aur2M04551015+30213335084428301±70202.1±0.12MASS HGM Aur2M04551015+30213335084428295±70202.1±0.12MASS JGM Aur2M04551015+30213335084428295±70202.1±0.12MASS KGM Aur2M04551015+30213335146228370±200202.0±0.4USNOB R2HBC 4272M04560252+30205033510610440±200158.6±1.1USNOB R2HBC 4272M04560252+30205035010112010±200155.5±1USNOB B2HBC 4272M04560252+30205035045812330±200156.8±0.9USNOB I2HBC 4272M04560252+30205035084414930±70154.5±0.32MASS HHBC 4272M04560252+30205035084414934±70154.3±0.32MASS JHBC 4272M04560252+30205035084414973±70154.3±0.32MASS KHBC 4272M04560252+30205035146211970±200155.7±1USNOB R2104385+25502M04413842+25564483362618030±200341.2±0.6USNOB R2104385+25502M04413842+25564485033618890±200342.4±0.6USNOB R2104385+25502M04413842+25564485110118893±70343.4±0.22MASS H104385+25502M04413842+25564485110118901±70343.1±0.22MASS H104385+25502M04413842+2564485110118971±70343.2±0.22MASS H104385+2550 <td></td> <td></td> <td></td> <td></td> <td></td> <td></td>						
GM Aur2M04551015+30213335084428301±70202.1±0.12MASS HGM Aur2M04551015+30213335084428289±70202.1±0.12MASS JGM Aur2M04551015+30213335084428295±70202.1±0.12MASS KGM Aur2M04551015+30213335146228370±200202.0±0.4USNOB R2HBC 4272M04560252+30205033510610440±200158.6±1.1USNOB R1HBC 4272M04560252+30205035010112010±200155.5±1USNOB B2HBC 4272M04560252+30205035045812330±200156.8±0.9USNOB I2HBC 4272M04560252+30205035084414930±70154.5±0.32MASS HHBC 4272M04560252+30205035084414934±70154.6±0.32MASS JHBC 4272M04560252+30205035084414973±70154.3±0.32MASS JHBC 4272M04560252+30205035084414973±70154.3±0.32MASS KHBC 4272M04560252+30205035146211970±200155.7±1USNOB R2I04385+25502M04413842+25564483362618030±200341.2±0.6USNOB R2I04385+25502M04413842+25564484789218970±200343.1±0.6USNOB R2I04385+25502M04413842+25564485033618890±200342.4±0.6USNOB R2I04385+25502M04413842+2556448511011893±70343.4±0.22MASS JI04385+25502M04413842+25564485110118901±70343.1±0.22MASS JI04385+2550 <td></td> <td></td> <td></td> <td></td> <td></td> <td></td>						
GM Aur2M04551015+30213335084428289±70202.1±0.12MASS JGM Aur2M04551015+30213335084428295±70202.1±0.12MASS KGM Aur2M04551015+30213335146228370±200202.0±0.4USNOB R2HBC 4272M04560252+30205033510610440±200158.6±1.1USNOB R1HBC 4272M04560252+30205035010112010±200155.5±1USNOB B2HBC 4272M04560252+30205035045812330±200156.8±0.9USNOB I2HBC 4272M04560252+30205035084414930±70154.5±0.32MASS HHBC 4272M04560252+30205035084414934±70154.6±0.32MASS JHBC 4272M04560252+30205035084414973±70154.3±0.32MASS KHBC 4272M04560252+30205035146211970±200155.7±1USNOB R2I04385+25502M04413842+25564483362618030±200341.2±0.6USNOB R2I04385+25502M04413842+25564484789218970±200343.1±0.6USNOB R2I04385+25502M04413842+25564485033618890±200342.4±0.6USNOB R2I04385+25502M04413842+2556448511011893±70343.4±0.22MASS HI04385+25502M04413842+25564485110118971±70343.2±0.22MASS KI04385+25502M04413842+25564485110118971±70343.2±0.22MASS KIS Tau2M0433467+26094473362628530±200258.4±0.4USNOB R1						
GM Aur2M04551015+30213335084428295±70202.1±0.12MASS KGM Aur2M04551015+30213335146228370±200202.0±0.4USNOB R2HBC 4272M04560252+30205033510610440±200158.6±1.1USNOB R1HBC 4272M04560252+30205035010112010±200155.5±1USNOB B2HBC 4272M04560252+3020503504581230±200156.8±0.9USNOB I2HBC 4272M04560252+30205035084414930±70154.5±0.32MASS HHBC 4272M04560252+30205035084414934±70154.6±0.32MASS JHBC 4272M04560252+30205035084414973±70154.3±0.32MASS KHBC 4272M04560252+30205035084414973±70155.7±1USNOB R2I04385+25502M04413842+25564483362618030±200341.2±0.6USNOB R1I04385+25502M04413842+25564484789218970±200343.1±0.6USNOB R2I04385+25502M04413842+2564485033618890±200342.4±0.6USNOB R2I04385+25502M04413842+2564485110118893±70343.4±0.22MASS HI04385+25502M04413842+2564485110118901±70343.1±0.22MASS JI04385+25502M04413842+2564485110118901±70343.2±0.22MASS JI04385+25502M04413842+2564485110118971±70343.2±0.22MASS JI04385+25502M04413842+2564485110118971±70343.2±0.22MASS JI04385+						
GM Aur2M04551015+30213335146228370±200202.0±0.4USNOB R2HBC 4272M04560252+30205033510610440±200158.6±1.1USNOB R1HBC 4272M04560252+30205035010112010±200155.5±1USNOB B2HBC 4272M04560252+3020503504581230±200156.8±0.9USNOB I2HBC 4272M04560252+30205035084414930±70154.5±0.32MASS HHBC 4272M04560252+30205035084414934±70154.6±0.32MASS JHBC 4272M04560252+30205035084414973±70154.3±0.32MASS KHBC 4272M04560252+30205035084414973±70154.3±0.32MASS KHBC 4272M04560252+30205035146211970±200155.7±1USNOB R2104385+25502M04413842+25564483362618030±200341.2±0.6USNOB R1104385+25502M04413842+25564484789218970±200343.1±0.6USNOB R2104385+25502M04413842+2564485033618890±200342.4±0.6USNOB R2104385+25502M04413842+2564485110118893±70343.4±0.22MASS H104385+25502M04413842+2564485110118901±70343.1±0.22MASS J104385+25502M04413842+2564485110118901±70343.2±0.22MASS J104385+25502M04413842+2564485110118971±70343.2±0.22MASS J104385+25502M04413842+2564485110118971±70343.2±0.22MASS J10438						
HBC 427 $2M04560252+3020503$ $35106$ $10440\pm200$ $158.6\pm1.1$ USNOB R1HBC 427 $2M04560252+3020503$ $50101$ $12010\pm200$ $155.5\pm1$ USNOB B2HBC 427 $2M04560252+3020503$ $50458$ $12330\pm200$ $156.8\pm0.9$ USNOB I2HBC 427 $2M04560252+3020503$ $50458$ $14930\pm70$ $154.5\pm0.3$ $2MASS H$ HBC 427 $2M04560252+3020503$ $50844$ $14934\pm70$ $154.6\pm0.3$ $2MASS J$ HBC 427 $2M04560252+3020503$ $50844$ $14973\pm70$ $154.3\pm0.3$ $2MASS K$ HBC 427 $2M04560252+3020503$ $50844$ $14973\pm70$ $154.3\pm0.3$ $2MASS K$ HBC 427 $2M04560252+3020503$ $51462$ $11970\pm200$ $155.7\pm1$ USNOB R2 $104385+2550$ $2M0413842+2556448$ $33626$ $18030\pm200$ $341.2\pm0.6$ USNOB R2 $104385+2550$ $2M04413842+2556448$ $47892$ $18970\pm200$ $341.8\pm0.6$ USNOB R2 $104385+2550$ $2M04413842+2556448$ $50336$ $18890\pm200$ $342.4\pm0.6$ USNOB I2 $104385+2550$ $2M04413842+2556448$ $51101$ $18971\pm70$ $343.4\pm0.2$ $2MASS J$ $104385+2550$ $2M04413842+2556448$ $51101$ $18971\pm70$ $343.2\pm0.2$ $2MASS J$ $104385+2550$ $2M04413842+2556448$ $51101$ $18971\pm70$ $343.2\pm0.2$ $2MASS J$ $104385+2550$ $2M04413842+256448$ $51101$ $18971\pm70$ $343.2\pm0.2$ $2MASS J$ $104385+2550$ $2M04413842+256448$ $51101$ $18971\pm70$ $34$						
HBC 4272M04560252+30205035010112010±200155.5±1USNOB B2HBC 4272M04560252+30205035045812330±200156.8±0.9USNOB I2HBC 4272M04560252+30205035084414930±70154.5±0.32MASS HHBC 4272M04560252+30205035084414934±70154.6±0.32MASS JHBC 4272M04560252+30205035084414973±70154.3±0.32MASS KHBC 4272M04560252+30205035146211970±200155.7±1USNOB R2I04385+25502M04413842+25564483362618030±200341.2±0.6USNOB R1I04385+25502M04413842+25564484789218970±200343.1±0.6USNOB R2I04385+25502M04413842+2564485033618890±200342.4±0.6USNOB R2I04385+25502M04413842+2564485110118893±70343.4±0.22MASS HI04385+25502M04413842+2564485110118901±70343.1±0.22MASS JI04385+25502M04413842+2564485110118901±70343.2±0.22MASS JI04385+25502M04413842+2564485110118971±70343.2±0.22MASS JI04385+25502M04413842+2564485110118971±70343.2±0.22MASS JI04385+25502M04413842+2564485110118971±70343.2±0.22MASS JI04385+25502M04413842+2564485110118971±70343.2±0.22MASS JI04385+25502M04413842+2564485110118971±70343.2±0.22MASS K <t< td=""><td></td><td></td><td></td><td></td><td></td><td></td></t<>						
HBC 4272M04560252+30205035045812330±200156.8±0.9USNOB I2HBC 4272M04560252+30205035084414930±70154.5±0.32MASS HHBC 4272M04560252+30205035084414934±70154.6±0.32MASS JHBC 4272M04560252+30205035084414973±70154.3±0.32MASS KHBC 4272M04560252+30205035146211970±200155.7±1USNOB R2I04385+25502M04413842+25564483362618030±200341.2±0.6USNOB R1I04385+25502M04413842+25564484789218970±200343.1±0.6USNOB R2I04385+25502M04413842+25564485033618890±200342.4±0.6USNOB R2I04385+25502M04413842+25564485110118893±70343.4±0.22MASS HI04385+25502M04413842+25564485110118901±70343.1±0.22MASS HI04385+25502M04413842+2564485110118971±70343.2±0.22MASS JI04385+25502M04413842+2564485110118971±70343.2±0.22MASS JI04385+25502M04413842+2564485110118971±70343.2±0.22MASS JI04385+25502M04413842+2564485110118971±70343.2±0.22MASS JI04385+25502M04413842+2564485110118971±70343.2±0.22MASS JI04385+25502M04413842+2564485110118971±70343.2±0.22MASS KIS Tau2M0433467+26094473362628530±200258.4±0.4USNOB R1 <td></td> <td></td> <td></td> <td></td> <td></td> <td></td>						
HBC 427 $2M04560252+3020503$ $50844$ $14930\pm70$ $154.5\pm0.3$ $2MASS$ HHBC 427 $2M04560252+3020503$ $50844$ $14934\pm70$ $154.6\pm0.3$ $2MASS$ JHBC 427 $2M04560252+3020503$ $50844$ $14973\pm70$ $154.6\pm0.3$ $2MASS$ KHBC 427 $2M04560252+3020503$ $50844$ $14973\pm70$ $155.7\pm1$ $USNOB$ R2 $104385+2550$ $2M04413842+2556448$ $33626$ $18030\pm200$ $341.2\pm0.6$ $USNOB$ R1 $104385+2550$ $2M04413842+2556448$ $47892$ $18970\pm200$ $341.2\pm0.6$ $USNOB$ R2 $104385+2550$ $2M04413842+2556448$ $48296$ $18240\pm200$ $341.8\pm0.6$ $USNOB$ R2 $104385+2550$ $2M04413842+2556448$ $50336$ $18890\pm200$ $342.4\pm0.6$ $USNOB$ R2 $104385+2550$ $2M04413842+2556448$ $51101$ $18893\pm70$ $343.4\pm0.2$ $2MASS$ H $104385+2550$ $2M04413842+2556448$ $51101$ $18971\pm70$ $343.2\pm0.2$ $2MASS$ J $104385+2550$ $2M04413842+2556448$ $51101$ $18971\pm70$ $343.2\pm0.2$ $2MASS$ J $104385+2550$ $2M04413842+256448$ $51101$ $18971\pm70$ $343.2\pm0.2$ $2MASS$ J $104385+2550$ $2M04413842+256448$ $51101$ $18971\pm70$ $343.2\pm0.2$ $2MASS$ K $1S$ Tau $2M04333467+2609447$ $33626$ $28530\pm200$ $258.4\pm0.4$ USNOB R1						
HBC 427 $2M04560252+3020503$ $50844$ $14934\pm70$ $154.6\pm0.3$ $2MASS J$ HBC 427 $2M04560252+3020503$ $50844$ $14973\pm70$ $154.3\pm0.3$ $2MASS K$ HBC 427 $2M04560252+3020503$ $51462$ $11970\pm200$ $155.7\pm1$ USNOB R2 $104385+2550$ $2M04413842+2556448$ $33626$ $18030\pm200$ $341.2\pm0.6$ USNOB R1 $104385+2550$ $2M04413842+2556448$ $47892$ $18970\pm200$ $343.1\pm0.6$ USNOB R2 $104385+2550$ $2M04413842+2556448$ $48296$ $18240\pm200$ $341.8\pm0.6$ USNOB R2 $104385+2550$ $2M04413842+2556448$ $50336$ $18890\pm200$ $342.4\pm0.6$ USNOB I2 $104385+2550$ $2M04413842+2556448$ $51101$ $18893\pm70$ $343.4\pm0.2$ $2MASS H$ $104385+2550$ $2M04413842+2556448$ $51101$ $18901\pm70$ $343.1\pm0.2$ $2MASS J$ $104385+2550$ $2M04413842+2556448$ $51101$ $18971\pm70$ $343.2\pm0.2$ $2MASS K$ $104385+2550$ $2M04413842+2556448$ $51101$ $18971\pm70$ $343.2\pm0.2$ $2MASS K$ $104385+2550$ $2M04413842+2556448$ $51101$ $18971\pm70$ $343.2\pm0.2$ $2MASS K$ $1S Tau$ $2M0433467+2609447$ $33626$ $28530\pm200$ $258.4\pm0.4$ USNOB R1						
HBC 427 $2M04560252+3020503$ $50844$ $14973\pm70$ $154.3\pm0.3$ $2MASS$ KHBC 427 $2M04560252+3020503$ $51462$ $11970\pm200$ $155.7\pm1$ USNOB R2 $I04385+2550$ $2M04413842+2556448$ $33626$ $18030\pm200$ $341.2\pm0.6$ USNOB R1 $I04385+2550$ $2M04413842+2556448$ $47892$ $18970\pm200$ $343.1\pm0.6$ USNOB R2 $I04385+2550$ $2M04413842+2556448$ $48296$ $18240\pm200$ $341.8\pm0.6$ USNOB R2 $I04385+2550$ $2M04413842+2556448$ $50336$ $18890\pm200$ $342.4\pm0.6$ USNOB I2 $I04385+2550$ $2M04413842+2556448$ $51101$ $18893\pm70$ $343.4\pm0.2$ $2MASS$ H $I04385+2550$ $2M04413842+2556448$ $51101$ $18901\pm70$ $343.1\pm0.2$ $2MASS$ J $I04385+2550$ $2M04413842+2556448$ $51101$ $18971\pm70$ $343.2\pm0.2$ $2MASS$ J $I04385+2550$ $2M04413842+2556448$ $51101$ $18971\pm70$ $343.2\pm0.2$ $2MASS$ K $IS$ Tau $2M0433467+2609447$ $33626$ $28530\pm200$ $258.4\pm0.4$ USNOB R1						
HBC 4272M04560252+30205035146211970±200155.7±1USNOB R2I04385+25502M04413842+25564483362618030±200341.2±0.6USNOB R1I04385+25502M04413842+25564484789218970±200343.1±0.6USNOB R2I04385+25502M04413842+25564484829618240±200341.8±0.6USNOB R2I04385+25502M04413842+25564485033618890±200342.4±0.6USNOB I2I04385+25502M04413842+25564485110118893±70343.4±0.22MASS HI04385+25502M04413842+25564485110118901±70343.1±0.22MASS JI04385+25502M04413842+25564485110118971±70343.2±0.22MASS JI04385+25502M04413842+2564485110118971±70343.2±0.22MASS KIS Tau2M0433467+26094473362628530±200258.4±0.4USNOB R1						
I04385+25502M04413842+25564483362618030±200341.2±0.6USNOB R1I04385+25502M04413842+25564484789218970±200343.1±0.6USNOB B2I04385+25502M04413842+25564484829618240±200341.8±0.6USNOB R2I04385+25502M04413842+25564485033618890±200342.4±0.6USNOB I2I04385+25502M04413842+25564485110118893±70343.4±0.22MASS HI04385+25502M04413842+25564485110118901±70343.1±0.22MASS HI04385+25502M04413842+25564485110118901±70343.2±0.22MASS JI04385+25502M04413842+25564485110118971±70343.2±0.22MASS KIS Tau2M0433467+26094473362628530±200258.4±0.4USNOB R1						
I04385+25502M04413842+25564484789218970±200343.1±0.6USNOB B2I04385+25502M04413842+25564484829618240±200341.8±0.6USNOB R2I04385+25502M04413842+25564485033618890±200342.4±0.6USNOB I2I04385+25502M04413842+25564485110118893±70343.4±0.22MASS HI04385+25502M04413842+25564485110118901±70343.1±0.22MASS JI04385+25502M04413842+25564485110118971±70343.2±0.22MASS JI04385+25502M04413842+25564485110118971±70343.2±0.22MASS KIS Tau2M0433467+26094473362628530±200258.4±0.4USNOB R1						
I04385+25502M04413842+25564484829618240±200341.8±0.6USNOB R2I04385+25502M04413842+25564485033618890±200342.4±0.6USNOB I2I04385+25502M04413842+25564485110118893±70343.4±0.22MASS HI04385+25502M04413842+25564485110118901±70343.1±0.22MASS JI04385+25502M04413842+25564485110118971±70343.2±0.22MASS JI04385+25502M04413842+25564485110118971±70343.2±0.22MASS KIS Tau2M0433467+26094473362628530±200258.4±0.4USNOB R1						
I04385+25502M04413842+25564485033618890±200342.4±0.6USNOB I2I04385+25502M04413842+25564485110118893±70343.4±0.22MASS HI04385+25502M04413842+25564485110118901±70343.1±0.22MASS JI04385+25502M04413842+25564485110118971±70343.2±0.22MASS KI04385+25502M04433467+26094473362628530±200258.4±0.4USNOB R1						
I04385+2550         2M04413842+2556448         51101         18893±70         343.4±0.2         2MASS H           I04385+2550         2M04413842+2556448         51101         18901±70         343.1±0.2         2MASS J           I04385+2550         2M04413842+2556448         51101         18901±70         343.2±0.2         2MASS J           I04385+2550         2M04413842+2556448         51101         18971±70         343.2±0.2         2MASS K           IS Tau         2M0433467+2609447         33626         28530±200         258.4±0.4         USNOB R1						
I04385+2550       2M04413842+2556448       51101       18901±70       343.1±0.2       2MASS J         I04385+2550       2M04413842+2556448       51101       18971±70       343.2±0.2       2MASS K         IS Tau       2M04333467+2609447       33626       28530±200       258.4±0.4       USNOB R1						
I04385+2550         2M04413842+2556448         51101         18971±70         343.2±0.2         2MASS K           IS Tau         2M04333467+2609447         33626         28530±200         258.4±0.4         USNOB R1						
IS Tau 2M04333467+2609447 33626 28530±200 258.4±0.4 USNOB R1						
IS Tau 2M04333467+2609447 50071 28590±200 261.0±0.4 USNOB I2						
IS Tau 2M04333467+2609447 50783 28649±70 261.7±0.1 2MASS H						
IS Tau 2M04333467+2609447 50783 28781±70 261.7±0.1 2MASS J						
IS Tau 2M04333467+2609447 50783 28724±70 261.6±0.1 2MASS K						
ScoPMS048         ScoPMS 048 B         49910 $3429\pm9$ $192.3\pm0.2$ Köhler et al. (2)	500PM5048	500PM5 048 B	49910	3429±9	$192.3 \pm 0.2$	Köhler et al. $(2000)$

Table	1	Continued
Table	<b>T</b>	Commutu

Known Member	Candidate Companion	Epoch (JD-2400000)	$\frac{\mathrm{Sep}}{\mathrm{(mas)}}$	$\begin{array}{c} \mathrm{PA} \\ \mathrm{(deg)} \end{array}$	Ref
ScoPMS048	ScoPMS 048 B	50693	$3410{\pm}10$	$192.6 {\pm} 0.2$	Massarotti et al. (2005)
ScoPMS048	ScoPMS 048 B	51297	$3335 \pm 70$	$190.9 \pm 1.2$	2MASS H
ScoPMS048	ScoPMS 048 B	51297	$3387 \pm 70$	$192.5 \pm 1.2$	2MASS J
ScoPMS048	ScoPMS 048 B	51297	$3509 \pm 70$	$191.7 \pm 1.1$	2MASS K
ScoPMS048	ScoPMS 048 B	54252	$3419 \pm 6$	$192.58 {\pm} 0.10$	Kraus et al. (2008)
V710 Tau AB	2M04315968 + 1821305	35452	$27580 {\pm} 200$	$102.7 \pm 0.4$	USNOB B1
V710 Tau AB	2M04315968 + 1821305	35452	$27720 \pm 200$	$102.8 {\pm} 0.4$	USNOB R1
V710 Tau AB	2M04315968 + 1821305	48541	$27740 \pm 200$	$102.4 \pm 0.4$	USNOB R2
V710 Tau AB	2M04315968 + 1821305	48653	$27440 {\pm} 200$	$102.2 \pm 0.4$	USNOB B2
V710 Tau AB	2M04315968 + 1821305	50051	$27780 {\pm} 200$	$101.9 \pm 0.4$	USNOB I2
V710 Tau AB	2M04315968 + 1821305	51872	$27481 \pm 70$	$101.8 {\pm} 0.1$	2MASS H
V710 Tau AB	2M04315968+1821305	51872	$27604 \pm 70$	$102.1 \pm 0.1$	2MASS J
V710 Tau AB	2M04315968+1821305	51872	$27508 \pm 70$	$102.3 \pm 0.1$	2MASS K
GSC 06213-00306	GSC 06213-00306 B	51297	$3161 \pm 70$	$305.4{\pm}1.3$	2MASS H
GSC 06213-00306	GSC 06213-00306 B	51297	$3176 \pm 70$	$306.1 \pm 1.3$	2MASS J
GSC 06213-00306	GSC 06213-00306 B	51297	$3193 \pm 70$	$305.1 \pm 1.3$	2MASS K
GSC 06213-00306	GSC 06213-00306 B	54252	$3210\pm 5$	$306.46 {\pm} 0.10$	Kraus et al. (2008)
GSC 06784-00997	2M16101888-2502325	50998	$4899 \pm 70$	$240.6 \pm 0.8$	2MASS H
GSC 06784-00997	2M16101888-2502325	50998	$4943 \pm 70$	$240.8 {\pm} 0.8$	2MASS J
GSC 06784-00997	2M16101888-2502325	50998	$4884 \pm 70$	$238.9 {\pm} 0.8$	2MASS K
GSC 06785-00476	2M15410726-2656254	51305	$6267 \pm 70$	$82.0 {\pm} 0.6$	2MASS H
GSC 06785-00476	2M15410726-2656254	51305	$6327 \pm 70$	$82.0 \pm 0.6$	2MASS J
GSC 06785-00476	2M15410726-2656254	51305	$6328 \pm 70$	$82.4 \pm 0.6$	2MASS K
GSC 06785-00476	2M15410726-2656254	52836	$6261 \pm 18$	$82.1 \pm 0.2$	Metchev (2005)
RXJ 1555.8-2512	2M15554788-2512172	51306	$14620 \pm 70$	$298.5 \pm 0.3$	2MASS H
RXJ 1555.8-2512	2M15554839-2512174	51306	$8853 \pm 70$	$319.3 \pm 0.5$	2MASS H
RXJ 1555.8-2512	2M15554788-2512172	51306	$14563 \pm 70$	$298.4 \pm 0.3$	2MASS J
RXJ 1555.8-2512	2M15554839-2512174	51306	$8842 \pm 70$	$319.0 \pm 0.5$	2MASS J
RXJ 1555.8-2512	2M15554788-2512172	51306	$14647 \pm 70$	$298.3 \pm 0.3$	2MASS K
RXJ 1555.8-2512	2M15554839-2512174	51306	$8846 \pm 70$	$319.1 \pm 0.5$	2MASS K
RXJ 1555.8-2512	2M15554839-2512174	51662	$8830 \pm 70$	$319.2 \pm 0.5$	DENIS
RXJ 1555.8-2512	2M15554788-2512172	51662	$14398 \pm 70$	$299.1 \pm 0.3$	DENIS
RXJ 1558.8-2512	2M15585415-2512407	34834	$11820 \pm 200$	$134.8 \pm 1$	USNOB B1
RXJ 1558.8-2512	2M15585415-2512407	34834	$11290\pm 200$	$134.1\pm1$	USNOB R1
RXJ 1558.8-2512	2M15585415-2512407	42925	$11390 \pm 200$	$132.8 \pm 1$	USNOB B2
RXJ 1558.8-2512	2M15585415-2512407	50997	$11383 \pm 70$	$130.1 \pm 0.4$	2MASS H
RXJ 1558.8-2512	2M15585415-2512407	50997	$11308 \pm 70$	$130.1 \pm 0.1$	2MASS J
RXJ 1558.8-2512	2M15585415-2512407	50997	$11457 \pm 70$	$129.6 \pm 0.4$	2MASS K
RXJ 1558.8-2512	2M15585415-2512407	51759	$11401\pm10$ $11230\pm70$	$129.8 \pm 0.4$	DENIS
RXJ 1602.8-2401B	2M16025116-2401502	50215	$6990 \pm 70$	$351.5 \pm 0.6$	DENIS
RXJ 1602.8-2401B	2M16025116-2401502	50998	$7262 \pm 70$	$353.5 \pm 0.6$	2MASS H
RXJ 1602.8-2401B	2M16025116-2401502	50998	$7202\pm70$ $7230\pm70$	$353.2 \pm 0.6$	2MASS J
RXJ 1602.8-2401B	2M16025116-2401502	50998	$7230\pm70$ $7214\pm70$	$351.6 \pm 0.6$	2MASS K
RXJ 1602.8-2401B	2M16025116-2401502	54252	$7214\pm70$ $7253\pm14$	$353.56 \pm 0.11$	Kraus et al. $(2008)$
SCH160758.50-203948.90	2M16075693-2039424	33447	$23080\pm200$	$282.5 \pm 0.5$	USNOB R1

Table 1—Continued

Known Member	Candidate Companion	Epoch	Sep	PA	Ref
		(JD-2400000)	(mas)	(deg)	
SCH160758.50-203948.90	2M16075693-2039424	42958	$24290 \pm 200$	$283.6 {\pm} 0.5$	USNOB B2
SCH160758.50-203948.90	2M16075693-2039424	46244	$22870\pm200$	$284.9 \pm 0.5$	USNOB I2
SCH160758.50-203948.90	2M16075693-2039424	48338	$23880 \pm 200$	$284.7 \pm 0.5$	USNOB R2
SCH160758.50-203948.90	2M16075693-2039424	50932	$22990\pm70$	$285.4 \pm 0.2$	DENIS
SCH160758.50-203948.90	2M16075693-2039424	51297	$23240\pm70$	$285.1 \pm 0.2$ $285.1 \pm 0.2$	2MASS H
SCH160758.50-203948.90	2M16075693-2039424 2M16075693-2039424	51297	$23240\pm10$ $22816\pm70$	$285.6 \pm 0.2$	2MASS J
SCH160758.50-203948.90	2M16075693-2039424	51297	$22704 \pm 70$	$285.4 \pm 0.2$	2MASS K
SCH161511.15-242015.56	2M16151239-2420091	49479	$17950 \pm 200$	$69.2 \pm 0.6$	USNOB I2
SCH161511.15-242015.56	2M16151239-2420091	50218	$17810\pm200$	$70.0\pm0.2$	DENIS
SCH101011.15-242010.50 SCH161511.15-242015.56	2M16151239-2420091 2M16151239-2420091	50998	$18002\pm70$	$69.7 \pm 0.2$	2MASS H
SCH161511.15-242015.56	2M16151239-2420091	50998	$17896 \pm 70$	$69.6 \pm 0.2$	2MASS J
SCH101011.15-242015.56	2M16151239-2420091 2M16151239-2420091	50998	$18037 \pm 70$	$70.0\pm0.2$	2MASS K
SCH101011.10-242010.00 SCH161825.01-233810.68	2M16182365-2338268	42928	$24810 \pm 200$	$10.0\pm0.2$ 227.9 $\pm0.5$	USNOB B2
SCH101025.01-233810.68	2M16182365-2338268	48340	$25260 \pm 200$	$227.0\pm0.0$ $228.1\pm0.5$	USNOB R2
SCH101025.01-233810.68	2M16182365-2338268	49479	$25200\pm 200$ $25150\pm 200$	$228.4 \pm 0.5$	USNOB I2
SCH101025.01-233810.68	2M16182365-2338268	51297	$24823 \pm 70$	$220.4\pm0.0$ $229.1\pm0.2$	2MASS H
SCH101025.01-233810.68	2M16182365-2338268	51297	$24695\pm70$ $24695\pm70$	$229.1 \pm 0.2$ $229.0 \pm 0.2$	2MASS J
SCH101025.01-233810.08 SCH161825.01-233810.68	2M16182365-2338268	51297	$24033\pm70$ $24783\pm70$	$229.0\pm0.2$ $229.0\pm0.2$	2MASS 5 2MASS K
SCH101025.01-233810.68	2M16182365-2338268	51341	$24760\pm70$ 24760±70	$229.0\pm0.2$ $229.1\pm0.2$	DENIS
SCH162135.91-235503.41	2M16213638-2355283	45180	$26300\pm200$	$165.5 \pm 0.4$	USNOB 12
SCH162135.91-235503.41	2M16213638-2355283	49076	$26080 \pm 200$ $26080 \pm 200$	$165.0 \pm 0.4$ $165.0 \pm 0.4$	USNOB R2
SCH162135.91-235503.41	2M16213638-2355283	49070 50200	$25760 \pm 70$	$165.0 \pm 0.4$ $165.4 \pm 0.2$	DENIS
SCH102135.91-235503.41	2M16213638-2355283	50547	$25630\pm70$	$165.4 \pm 0.2$ $165.5 \pm 0.2$	DENIS
SCH162135.91-235503.41	2M16213638-2355283	51297	$25630 \pm 10$ $25644 \pm 70$	$165.2 \pm 0.2$ $165.2 \pm 0.2$	2MASS H
SCH162135.91-235503.41	2M16213638-2355283	51297	$25631\pm70$	$165.1 \pm 0.2$	2MASS J
SCH162135.91-235503.41	2M16213638-2355283	51297	$25031\pm70$ $25440\pm70$	$163.1\pm0.2$ $164.9\pm0.2$	2MASS 5 2MASS K
ScoPMS042b	2M16213033-2303283 2M16102177-1904021	50140	$4604 \pm 11$	$6.5 \pm 0.1$	Köhler et al. (2000)
ScoPMS042b	2M16102177-1904021	51297	$4623 \pm 70$	$6.5 \pm 0.9$	2MASS H
ScoPMS042b	2M16102177-1904021	51297	$4575 \pm 70$	$5.8 \pm 0.9$	2MASS J
ScoPMS042b	2M16102177-1904021	51297	$4578 \pm 70$	$6.0 \pm 0.9$	2MASS K
ScoPMS042b	2M16102177-1904021	54256	$4612\pm2$	$6.84 \pm 0.02$	Kraus et al. $(2008)$
USco80	2M15583621-2348018	34834	$12270\pm200$	$16.0 \pm 0.9$	USNOB R1
USco80	2M15583621-2348018	42925	$12690 \pm 200$	$16.8 \pm 0.9$	USNOB B2
USco80	2M15583621-2348018	48340	$12000\pm 200$ $12140\pm 200$	$14.5 \pm 0.9$	USNOB R2
USco80	2M15583621-2348018	49479	$11590 \pm 200$	$15.9 \pm 1$	USNOB I2
USco80	2M15583621-2348018	51296	$12288 \pm 70$	$15.0 \pm 0.3$	2MASS H
USco80	2M15583621-2348018	51296	$12239\pm70$	$14.9 \pm 0.3$	2MASS J
USco80	2M15583621-2348018	51296	$12253\pm70$	$15.2 \pm 0.3$	2MASS K
USco80	2M15583621-2348018	51759	$12230\pm70$	$15.2 \pm 0.3$	DENIS
UScoJ160245.4-193037	2M16024735-1930294	33447	$25800 \pm 200$	$71.2 \pm 0.4$	USNOB R1
UScoJ160245.4-193037	2M16024735-1930294	42958	$26730\pm200$	$71.2 \pm 0.1$ $71.7 \pm 0.4$	USNOB B2
UScoJ160245.4-193037	2M16024735-1930294	46244	$27450\pm200$	$72.3 \pm 0.4$	USNOB I2
UScoJ160245.4-193037	2M16024735-1930294	48338	$27450\pm200$	$72.6 \pm 0.4$	USNOB R2
UScoJ160245.4-193037	2M16024735-1930294	50215	$27780\pm70$	$72.8 \pm 0.1$	DENIS
UScoJ160245.4-193037	2M16024735-1930294	50990	$28207 \pm 70$	$73.0 \pm 0.1$	2MASS H
	0020000000				

Table 1—Continued

Known Member	Candidate Companion	Epoch (JD-2400000)	Sep (mas)	PA (deg)	Ref
UScoJ160245.4-193037	2M16024735-1930294	50990	$28179 \pm 70$	$72.9 {\pm} 0.1$	2MASS J
UScoJ160245.4-193037	2M16024735-1930294	50990	$28128 \pm 70$	$72.9 \pm 0.1$	2MASS K
UScoJ160700.1-203309	2M16065937 - 2033047	33447	$11780 {\pm} 200$	$292.9 \pm 1$	USNOB B1
UScoJ160700.1-203309	2M16065937 - 2033047	33447	$11400 \pm 200$	$292.7 \pm 1$	USNOB R1
UScoJ160700.1-203309	2M16065937 - 2033047	42958	$11990 \pm 200$	$291.9 \pm 1$	USNOB B2
UScoJ160700.1-203309	2M16065937 - 2033047	46244	$11020 \pm 200$	$292.9 \pm 1$	USNOB I2
UScoJ160700.1-203309	2M16065937 - 2033047	48338	$11120 \pm 200$	$291.4 \pm 1$	USNOB R2
UScoJ160700.1-203309	2M16065937 - 2033047	50174	$11750 \pm 70$	$293.0 {\pm} 0.3$	DENIS
UScoJ160700.1-203309	2M16065937 - 2033047	51297	$11787 \pm 70$	$292.8 {\pm} 0.3$	2MASS H
UScoJ160700.1-203309	2M16065937 - 2033047	51297	$11829 \pm 70$	$292.4 \pm 0.3$	2MASS J
UScoJ160700.1-203309	2M16065937 - 2033047	51297	$11806 {\pm} 70$	$292.8 {\pm} 0.3$	2MASS K
UScoJ160700.1-203309	2M16065937 - 2033047	51688	$11800 {\pm} 70$	$292.8 {\pm} 0.3$	DENIS
UScoJ160936.5-184800	2M16093658-1847409	33447	$19740 {\pm} 200$	$358.2 {\pm} 0.6$	USNOB B1
UScoJ160936.5-184800	2M16093658-1847409	33447	$19140 {\pm} 200$	$357.9 {\pm} 0.6$	USNOB R1
UScoJ160936.5-184800	2M16093658-1847409	42958	$19510 {\pm} 200$	$0.5 {\pm} 0.6$	USNOB B2
UScoJ160936.5-184800	2M16093658-1847409	46244	$19350 {\pm} 200$	$1.1 {\pm} 0.6$	USNOB I2
UScoJ160936.5-184800	2M16093658-1847409	48338	$19740 {\pm} 200$	$1.4{\pm}0.6$	USNOB R2
UScoJ160936.5-184800	2M16093658-1847409	50216	$19950{\pm}70$	$2.0{\pm}0.2$	DENIS
UScoJ160936.5-184800	2M16093658-1847409	51115	$20040 \pm 70$	$2.6{\pm}0.2$	DENIS
UScoJ160936.5-184800	2M16093658-1847409	51297	$19934{\pm}70$	$2.3{\pm}0.2$	2MASS H
UScoJ160936.5-184800	2M16093658-1847409	51297	$19980{\pm}70$	$2.2 \pm 0.2$	2MASS J
UScoJ160936.5-184800	2M16093658 - 1847409	51297	$19913{\pm}70$	$1.9{\pm}0.2$	2MASS K
UScoJ161031.9-191305	2M16103232 - 1913085	51297	$5872 \pm 70$	$112.6{\pm}0.7$	2MASS H
UScoJ161031.9-191305	2M16103232 - 1913085	51297	$5762 \pm 70$	$114.1 {\pm} 0.7$	2MASS J
UScoJ161031.9-191305	2M16103232 - 1913085	51297	$5965 \pm 70$	$113.6 {\pm} 0.7$	2MASS K
UScoJ161031.9-191305	2M16103232-1913085	54253	$5820\pm9$	$114.01 {\pm} 0.10$	Kraus et al. $(2008)$