Magnetic fluctuation power near proton temperature anisotropy instability thresholds in the solar wind

S. D. Bale,* J. C. Kasper,† G. G. Howes,‡ E. Quataert,§ C. Salem,¶ and D. Sundkvist¶ (Dated: October 31, 2018)

The proton temperature anisotropy in the solar wind is known to be constrained by the theoretical thresholds for pressure anisotropy-driven instabilities. Here we use approximately 1 million independent measurements of gyroscale magnetic fluctuations in the solar wind to show for the first time that these fluctuations are enhanced along the temperature anisotropy thresholds of the mirror, proton oblique firehose, and ion cyclotron instabilities. In addition, the measured magnetic compressibility is enhanced at high plasma beta ($\beta_{\parallel} \gtrsim 1$) along the mirror instability threshold but small elsewhere, consistent with expectations of the mirror mode. The power in this frequency (the 'dissipation') range is often considered to be driven by the solar wind turbulent cascade, an interpretation which should be qualified in light of the present results. In particular, we show that the short wavelength magnetic fluctuation power is a strong function of collisionality, which relaxes the temperature anisotropy away from the instability conditions and reduces correspondingly the fluctuation power.

PACS numbers: 96.50.Ci, 52.35.Ra, 95.30.Qd

The physical processes that regulate the expansion of the super-Alfvénic solar wind into space include adiabatic particle motion, plasma instabilities, and binary particle collisions. As the wind expands, plasma density n_p and magnetic field |B| decrease radially. The Chew-Goldberger-Low (CGL) relations [1] predict that the plasma ions should become anisotropic in the sense of $T_{\parallel} > T_{\perp}$ if the particle motion is adiabatic and collisionless; here T is the ion temperature parallel and perpendicular to the background magnetic field. However, Coulomb collisions and pressure-anisotropy instabilities act to pitch-angle scatter the plasma back towards isotropy [2]. At 1 AU, the most probable value of the proton temperature anisotropy is $T_{\perp}/T_{\parallel} \approx 0.89$ (see Figure 1, top panel below). If CGL were valid, this would imply a proton temperature anisotropy of $T_{\perp}/T_{\parallel} \geq 200$ at 5 solar radii.

The same pressure-anisotropy instabilities that operate in the solar wind are believed to operate in other low-collisionality astrophysical plasmas, including clusters of galaxies [3] and some accretion disks onto black holes [4, 5]. In the latter environment, these instabilities not only modify the thermodynamics of the plasma (as in the solar wind), but they also play a crucial dynamical role, regulating the anisotropic stress that helps transport angular momentum, allowing accretion to proceed.

Growth of ion temperature anisotropy instabilities has been studied in a (relatively collisional) laboratory device, where isotropization and magnetic fluctuations were observed corresponding to the Alfvén ion cyclotron instability [6]. Similar results were obtained in the solar wind at 1 AU [7] (for T_{\perp}/T_{\parallel}) and solar wind speeds greater than 600 km/s), suggesting that the proton cyclotron instability plays a role. Both mirror mode and ion cyclotron anisotropy instabilities appear to be active in the terrestrial magnetosheath, inferred from observed constraints on the temperature anisotropy [8, 9].

More recently, Kasper et al. [10] used measurements by the SWE instrument [11] on the Wind spacecraft to show that the solar wind proton temperature anisotropy T_{\perp}/T_{\parallel} is constrained with respect to proton parallel beta $\beta_{\parallel}(=n_pk_bT_{\parallel}/B^2)$ in a way that is consistent with expectations of the proton firehose instability (for $T_{\perp}/T_{\parallel} < 1$). Hellinger et al. (2006) compared linear instability calculations with the measured anisotropies (from this same dataset) and found that the constraints on the observed anisotropies were best described by the mirror instability (in contrast to previous results [7]) for the case of perpendicular anisotropy $(T_{\perp}/T_{\parallel} > 1)$ and the oblique firehose instability for parallel anisotropy $(T_{\perp}/T_{\parallel} < 1)$. An instability threshold can be derived by calculating marginal stability (in practice $\gamma = 10^{-3}\omega_{ci}$) for values of β_{\parallel} [12].

$$\frac{T_{\perp}}{T_{\parallel}} = 1 + \frac{a}{(\beta_{\parallel} - \beta_0)^b} \tag{1}$$

Equation (1) generalizes previous results [7, 13] and constrains the Wind/SWE observations for values of a, b, and β_0 corresponding to the mirror and oblique firehose instabilities (coefficients are given below).

Here we use experiments on the Wind spacecraft to show the first direct correspondence of the measured wave power to the anisotropy-driven instabilities. Wind was launched in 1994 and has spent long intervals in the solar wind, often near the first Lagrange point upstream

^{*}Physics Department and Space Sciences Laboratory, University of California, Berkeley

 $^{^\}dagger Harvard\text{-}Smithsonian$ Center for Astrophysics, Cambridge

 $^{^{\}ddagger} \mbox{Department}$ of Physics and Astronomy, University of Iowa, Iowa City

[§]Physics Department and Astronomy Department, University of California, Berkeley

[¶]Space Sciences Laboratory, University of California, Berkeley

of the Earth. The data set spans the time interval Nov. 21, 1994 to Nov. 12, 2004 and includes 1,026,112 independent measurements of solar wind plasma and magnetic field. Proton density n_p , velocity \vec{v}_{sw} , and temperature are measured by the Faraday cup instrument of SWE (Solar Wind Experiment) [11]. Both the parallel proton temperature T_{\parallel} and perpendicular temperature T_{\perp} are computed by comparison with the average magnetic field direction. The Magnetic Field Investigation (MFI) is used to measure the solar wind magnetic field [14] at either 22 vectors/s or 11 vectors/s depending on telemetry mode and averaged to 3 second intervals; we denote this 3 second average data as \vec{B} . The vector rms fluctuation field during the 3 second average interval is denoted as $\delta \vec{B}$. Each fluctuation field measurement δB is rotated into a coordinate system defined by the average field direction B, so that we have both the compressive component δB_{\parallel} and the shear component $\delta B_{\perp} (= (\delta B_{\perp,1}^2 + \delta B_{\perp,2}^2)^{1/2})$. We then define the magnetic compressibility as $\delta B_{\parallel}^2/(\delta B_{\parallel}^2 + \delta B_{\perp}^2)$ [15]. The magnetic field is an rms measurement over the bandwidth $\Delta f = (0.3 - 5.5) \text{ Hz}$, or (0.3 - 11) Hz in high TM mode. Since the magnetic fluctuation spectrum falls as $f^{-5/3}$ (or steeper) at these frequencies, the power in this bandwidth is dominated by the lowest measured frequency $f_0 \approx 0.3$ Hz. Since it is believed that $k_{\perp} \gg k_{\parallel}$ [16], the natural frequencies of the turbulence are all much lower (i.e. $f_0 \gg f_{ci}$) and Taylor's hypothesis applies ($\omega = kv_{sw}$). Therefore the measured power at $f_0 \approx 0.3$ Hz corresponds to power at wavenumber $k\rho_i \approx (f_0/f_{ci})(v_{th}/v_{sw})$. The distribution (in our data) of this parameter is sharply peaked at $k\rho_i \approx 0.56$ with a half-width of 0.32; therefore these measurements correspond to magnetic fluctuation power at $k\rho_i \approx 0.56 \pm 0.32$.

The upper panel of Figure 1 shows the distribution of measurements of proton temperature anisotropy $(T_{\perp}/T_{\parallel})$ against parallel proton plasma beta β_{\parallel} ; this distribution shows the striking signatures of the regulation of the anisotropy by instabilities. These proton measurements are a subset of those used by Kasper et al.[10]; here we include only proton measurements at times when there also exist good measurements of $\delta \vec{B}$. Dotted lines (on all four panels) show the instability thresholds for the mirror instability at $T_{\perp}/T_{\parallel} > 1$ (equation 1 with $(a, b, \beta_0) = (0.77, 0.76, -0.016)$ and the oblique firehose instability at T_{\perp}/T_{\parallel} < 1(equation 1 with (a,b,β_0) = (-1.4, 1.0, -0.11)) [12]. The second panel of Figure 1 shows the average measured amplitude of the magnetic fluctuations $|\delta \vec{B}|/|\vec{B}|$ in the space of $(\beta_{\parallel}, T_{\perp}/T_{\parallel})$, as in the upper panel. A general trend of enhanced fluctuations with larger β_{\parallel} is clearly visible. Furthermore, the fluctuation amplitude is enhanced along both the mirror/IC (for $T_{\perp}/T_{\parallel} > 1$) and oblique firehose $(T_{\perp}/T_{\parallel} < 1)$ thresholds. This is strong evidence that these instabilities are excited here and act to isotropize the plasma; this is the principal result of this study. The third panel of Figure 1 shows the magnetic compressibility

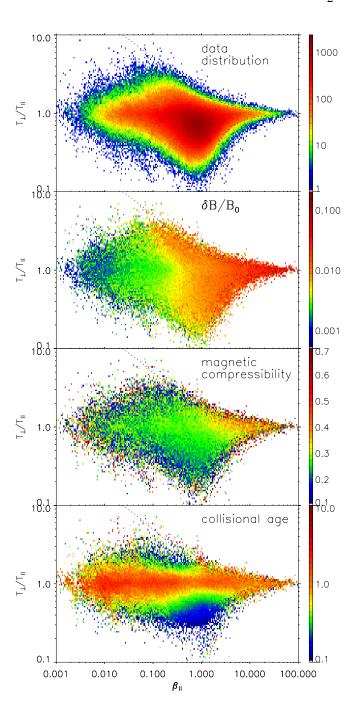


FIG. 1: The distribution of proton temperature anisotropy $(T_{\perp}/T_{\parallel})$ measurements with respect to the parallel plasma beta β_{\parallel} (upper panel) is constrained by the oblique proton firehose instability threshold (lower dotted line) and the mirror instability threshold (upper dotted line). In the second panel, the magnetic fluctuation amplitude $|\delta B|/|B|$ is shown to be enhanced along the instability thresholds and overall at high β_{\parallel} where the thresholds converge. The third panel shows magnetic compressibility $\delta B_{\parallel}^2/(\delta B_{\parallel}^2 + \delta B_{\perp}^2)$, which is enhanced at high β_{\parallel} (>1) along the mirror threshold, as expected for the mirror instability. The lower panel shows the 'collisional age', which is largest around $T_{\perp}/T_{\parallel} \approx 1$ suggesting that isotropy results largely from Coulomb collisions. Anisotropic plasma is relatively collisionless.

 $\delta B_{\parallel}^2/(\delta B_{\parallel}^2 + \delta B_{\parallel}^2)$, which is enhanced to values of ~ 0.3 for compressive solar wind $(T_{\perp}/T_{\parallel} > 1)$ with $\beta_{\parallel} \gtrsim 1$, as would be expected for the mirror instability. The compressibility becomes smaller for β_{\parallel} < 1, which is consistent with the Alfvén ion cyclotron mode, however the power continues to be bounded by the mirror threshold. Linear mirror instability calculations [15] for $T_{\perp}/T_{\parallel} > 1$ predict values of the magnetic compressibility between 0.8 and 1, therefore our measurements suggest a mixture of waves. Furthermore, it is interesting to note that the typical value of the magnetic compressibility away from the thresholds is small ~ 0.1 , in contrast to theories which suggest evolution of the MHD cascade to the (compressive) magnetosonic/whistler branch at short wavelengths [17]. The bottom panel of Figure 1 shows the average collisional 'age' in each $(\beta_{\parallel}, T_{\perp}/T_{\parallel})$ bin; the collisional age τ is defined as $\tau = \nu_{pp} L/v_{sw}$, the Coulomb protonproton collision frequency ν_{pp} multiplied by the transit time from the Sun to 1 AU and is an estimate of the number of binary collisions in each plasma parcel during transit from the Sun to the spacecraft. It is interesting, however obvious, that the more collisional plasma is more isotropic; away from $T_\perp/T_\parallel\approx 1$ the plasma is relatively collisionless. It has been shown recently [18] that collisional age organizes solar wind instabilities better than the traditional distinction of 'fast' and 'slow' wind.

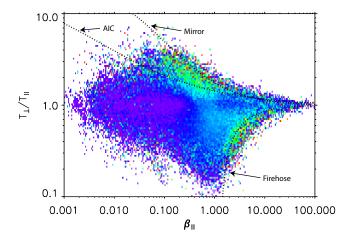


FIG. 2: The magnitude of magnetic fluctuations $|\delta B|$ averaged into bins of T_{\perp}/T_{\parallel} vs β_{\parallel} . Enhanced power exists well away from the thresholds, as expected. The regions of enhanced δB corresponds to the enhanced proton heating in Liu et al (2006).

Figure 2 shows the magnetic fluctuations data $|\delta B|$ unnormalized by B_0 . Linear instability thresholds associate with the mirror, ion cyclotron (AIC), and oblique firehose instabilities [12] are overlaid. It is interesting to note that, as found by Hellinger et al [12], the oblique firehose and the mirror instabilities appear to constrain the observed distribution of data, not the ion cyclotron nor parallel firehose instabilities (in spite of a larger growthrate);

this may be because both the mirror and oblique firehose are non-propagating instabilities. The regions of enhanced magnetic fluctuations, near the mirror and oblique firehose thresholds also correspond to measurements of enhanced proton temperature published elsewhere [19]. It is unclear if this indicates plasma heating due to anisotropy instabilities, in addition to pitch-angle scattering, or if the 'younger' (less collisional) plasma is merely hotter than average.

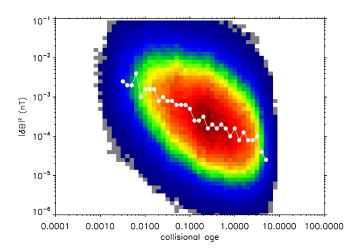


FIG. 3: Magnetic fluctuation amplitude $|\delta B|^2$ as a function of the collisional age; the white dots are the most likely value of $|\delta B|^2$ in each age bin. Magnetic fluctuations near the proton gyroradius $(k\rho\approx 1/2)$ are suppressed in more collisional plasma. Coulomb collisions maintain the isotropy of the protons, which then remain far from the instability thresholds. Note that this corresponds to a factor of 100 suppression of magnetic power δB^2 over the full range of collisionality.

Figure 3 shows histograms of the fluctuation amplitude squared $|\delta B|^2$ in bins of collisional age; the white dots show the most probable value. The overall magnetic fluctuation power δB^2 is a function of the collisional age, with the magnetic power weaker by a factor of ~ 100 for more collisional plasma. This effect is a proxy for the temperature anisotropy: collisional plasma is more isotropic and, therefore, further from the instability thresholds. This underscores the important point that the power spectral density (PSD) of magnetic fluctuation power near 1 Hz in the solar wind is modified by these local instabilities. Previous studies of the PSD of short wavelength solar wind turbulence have not accounted for this and should be reexamined [20, 21, 22, 23, 24]. If the $|\delta B|^2$ values in Figure 3 are divided by the measurement bandwidth (approximately 5-10 Hz depending on sample rate), they can be compared to power spectral density (PSD) measurements published previously (over the bandwidth of 0.3 to 11 Hz), noting that the power is dominated by the amplitude at the lowest frequencies (0.3 Hz). A log-log fit to the most probable values in Figure 3 gives a relationship $|\delta B|^2 \approx 10^{-4} \tau^{-0.57}$, where $\tau = \nu_{pp} \ L/v_{sw}$ is the collisional age.

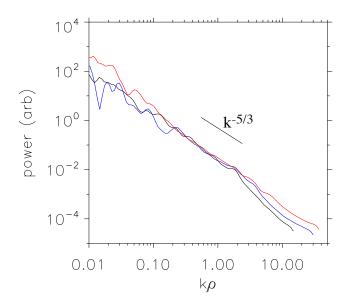


FIG. 4: Wavelet power spectra of magnetic fluctuations at three different time intervals corresponding to perpendicular anisotropy $T_\perp/T_\parallel=2.2,~\beta_\parallel=0.2$ (red trace), parallel anisotropy $T_\perp/T_\parallel=0.5,~\beta_\parallel=1.9$ (blue trace) and isotropic protons $T_\perp/T_\parallel=1,~\beta_\parallel=0.7$ (black trace). The spectra are plotted against $k\rho$ and have been scaled to the same average value over the interval $k\rho\in(0.2,1.0)$, as described in the text. A solid black line with scaling $k^{-5/3}$ is shown. The interval above $k\rho\approx1/2$ corresponds to the statistical data shown in Figures 1 and 2.

Figure 4 shows wavelet power spectral density for 3distinct time intervals; these spectra are shown plotted against $k\rho_i$ assuming Taylor's hypothesis ($\omega = kv_{sw}$) and using the local values of v_{sw}, v_{th} , and ω_{ci} and scaling the spectra to have similar power over the range $k\rho_i \in (0.2, 1.0)$. The black trace in Figure 4 shows the magnetic power from an interval of isotropic plasma $(T_{\perp}/T_{\parallel}, \beta_{\parallel}) \approx (1, 0.7)$, the red trace is data from an interval of perpendicular anisotropy $(T_{\perp}/T_{\parallel}, \beta_{\parallel}) \approx (2.2, 0.2),$ and the blue trace from an interval of parallel anisotropy $(T_{\perp}/T_{\parallel},\beta_{\parallel}) \approx (0.5,1.9)$. Although wavenumbers below $k\rho_i \approx 0.2$ are aliased by the Morlet wavelet transform and are unreliable. The inertial range, where the power is proportional to $k^{-5/3}$ (shown by a solid black line in Figure 4), can be made to agree, the nature of the short wavelength spectrum above $k\rho_i \approx 1$ varies between spectra. While this result is not statistical, nor is it surprising given the clear organization of the magnetic fluctuation power in Figure 1, it begs a reexamination of 'dissipation range' turbulence. Future observational studies of turbulent dissipation and secondary (kinetic Alfvén wave) cascades should attempt to understand the role of these local instabilities, which may confuse the interpretation of solar wind magnetic power spectra.

- G. Chew, M. Goldberger, and F. Low, Proc R Soc Lon Ser-A 236, 112 (1956).
- [2] A. Eviatar and M. Schulz, Planet Space Sci 18, 321 (1970).
- [3] A. Schekochihin, S. Cowley, R. Kulsrud, G. Hammett, and P. Sharma, Astrophys J 629, 139 (2005).
- [4] P. Sharma, G. Hammett, E. Quataert, and J. Stone, Astrophys J 637, 952 (2006).
- [5] P. Sharma, E. Quataert, G. W. Hammett, and J. M. Stone, Astrophys J 667, 714 (2007).
- [6] E. Scime, P. Keiter, M. Balkey, R. Boivin, J. Kline, M. Blackburn, and S. Gary, Phys Plasmas 7, 2157 (2000).
- [7] S. Gary, R. Skoug, J. Steinberg, and C. Smith, Geophys Res Lett 28, 2759 (2001).
- [8] B. Anderson, S. Fuselier, S. Gary, and R. Denton, J Geophys Res 99, 5877 (1994).
- [9] T. Phan, D. Larson, R. Lin, J. McFadden, K. Anderson, C. Carlson, R. Ergun, S. Ashford, M. McCarthy, G. Parks, et al., Geophys Res Lett 23, 1279 (1996).
- [10] J. C. Kasper, A. Lazarus, and S. Gary, Geophys Res Lett 29, 1839 (2002).
- [11] K. Ogilvie, Space Sci Rev 71, 55 (1995).
- [12] P. Hellinger, P. M. Travnciek, J. C. Kasper, and

- A. Lazarus, Geophys Res Lett 33, L09101 (2006).
- [13] S. Gary and M. Lee, J Geophys Res **99**, 11297 (1994).
- [14] R. Lepping, Space Sci Rev **71**, 207 (1995).
- [15] D. Krauss-Varban, N. Omidi, and K. Quest, J Geophys Res 99, 5987 (1994).
- [16] P. Goldreich and S. Sridhar, Astrophys J 438, 763 (1995).
- [17] S. P. Gary, S. Saito, and H. Li, Geophys Res Lett 35, L02104 (2008).
- [18] J. C. Kasper, A. J. Lazarus, and S. P. Gary, Phys Rev Lett 101, 261103 (2008).
- [19] Y. Liu, J. Richardson, J. W. Belcher, and J. C. Kasper, J Geophys Res 111, A01102 (2006).
- [20] R. Leamon, C. Smith, N. Ness, and H. Wong, J Geophys Res 104, 22331 (1999).
- [21] S. D. Bale, P. J. Kellogg, F. S. Mozer, T. S. Horbury, and H. Reme, Phys Rev Lett 94, 215002 (2005).
- [22] O. Alexandrova, V. Carbone, P. Veltri, and L. Sorriso-Valvo, Astrophys J 674, 1153 (2008).
- [23] T. S. Horbury, M. Forman, and S. Oughton, Phys Rev Lett 101, 175005 (2008).
- [24] J. J. Podesta, Astrophys J 698, 986 (2009).