Hafnium binary alloys from experiments and first principles

Ohad Levy^{1,2}, Gus L. W. Hart³, and Stefano Curtarolo^{1,*}

¹Department of Mechanical Engineering and Materials Science

and Department of Physics, Duke University Durham, NC 27708

²Department of Physics, NRCN, P.O.Box 9001, Beer-Sheva, Israel

³Department of Physics and Astronomy, Brigham Young University, Provo UT 84602

 * corresponding author, e-mail: stefano@duke.edu

(Dated: October 24, 2018)

Despite the increasing importance of hafnium in numerous technological applications, experimental and computational data on its binary alloys is sparse. In particular, data is scant on those binary systems believed to be phase separating. We performed a comprehensive study of 44 hafnium binary systems with alkali metals, alkaline earths, transition metals and metals, using high-throughput first principles calculations. These computations predict novel unsuspected compounds in six binary systems previously believed to be phase separating. They also predict a few unreported compounds in additional systems and indicate that some reported compounds may actually be unstable at low temperatures. We report the results for the following systems: AgHf, AlHf, AuHf, BaHf^{*}, BeHf, BiHf, CaHf^{*}, CdHf, CoHf, CrHf, CuHf, FeHf, GaHf, HfHg, HfIn, HfIr, HfK^{*}, HfLa^{*}, HfLi^{*}, HfMg, HfMn, HfMo, HfNa^{*}, HfNb^{*}, HfNi, HfOs, HfPb, HfPd, HfPt, HfRe, HfRh, HfRu, HfSc, HfSn, HfSr^{*}, HfTa^{*}, HfTc, HfTi, HfTi, HfV^{*}, HfW, HfY^{*}, HfZn, and HfZr

(* = systems in which the *ab initio* method predicts that no compounds are stable).

High-throughput (HT) calculations of material properties based on density functional theory (DFT) have been developed in recent years for theoretically guided material discovery and improvement [1, 2, 3, 4, 5, 6, 7, 8]. These calculations give insights into trends in alloy properties and indicate possible existence of hitherto unobserved compounds. In this paper we apply the HT approach to a comprehensive screening of hafnium intermetallic binary alloys. This choice is motivated by the wide array of technological applications of hafnium alloys in contrast with their scant theoretical discussion in the literature.

Hafnium is primarily used in the control and safety mechanisms of nuclear reactors, because of its high crosssection for neutron absorption and its high corrosion resistance [9]. Hafnium cladding of nuclear fuel rods is expected to be an important element in the design of future advanced reactors [10]. Hafnium is used extensively as an alloving element in nickel-, niobium-, and tantalumbased superalloys, which are designed to withstand high temperatures and pressures. It is an important addition to some titanium, tungsten and molybdenum alloys, where it forms second-phase dispersions (with carbon) that improve material strength under extreme conditions [9, 11]. Hafnium alloys are also used in medical implants and devices, due to their biocompatibility and corrosion resistance (see for example [12]). Nickeltitanium-hafnium allovs exhibit shape memory behavior with high martensitic transformation temperatures and good mechanical properties [13]. Hafnium is added to aluminum-magnesium-scandium alloys, widely used in aerospace applications, to increase their strength following high temperature thermomechanical processing [14]. Some intermetallic compounds of Hf and the transition metals Fe, Co, Pd and Pt have been investigated as hydrogen-storage materials because of their capability to form hydrides with high hydrogen to metal ratios at room temperature [15].

Hafnium oxide based compounds have recently found wide application replacing silicon oxide as high-k dielectrics in the production of integrated circuits [16]. This has motivated a few first principles studies of the dielectric properties of hafnium silicates (see for example [17]). Perovskite alkaline metal hafnates (e.g. CaHfO₃, BaHfO₃ and SrHfO₃) have been investigated for various optical and electronic applications as well as substrates for perovskite superconductor films, due to their high stability in the fabrication process of such films and their small crystallographic mismatch (see e.g. [18]). Although zirconium has been tried as a cheaper substitute for hafnium, in most of these applications only hafnium produces the desired properties [9].

Despite this wealth of existing and potential applications, computational studies of hafnium compounds are few. In most of these studies, just a few specific structures have been investigated [19, 20, 21, 22, 23, 24, 25, 26, 27, 28, 29, 30, 31, 32, 33, 34]. In only three cases, Al-Hf, Cu-Hf and Hf-Nb [19, 35, 36, 37], have a large number of structures been examined. In the Al-Hf system, the energies of 22 intermetallic structures have been calculated. four of which are ground states and constitute the convex hull of the system [35, 36] (The convex hull connects all of the ground states on a concentration vs. enthalpy diagram. The enthalpies of all other structures lie above the tie lines between the ground states. Thermodynamically, the convex hull represents the Gibbs free energy of the alloy at zero temperature [4]). In the Cu-Hf system, energies of 28 structures have been calculated and

four identified as ground states [37]. In both cases, differences have been found between the phase diagrams based on calorimetric measurements and the calculated ground states. In contrast, positive formation enthalpies were calculated for 13 Hf-Nb intermetallic structures [19], in agreement with experimental observations that the system is phase-separating.

In several systems, the stability of a few competing structures have been examined but the complete convex hull of the intermetallic system has not been addressed. These include the ground state properties of five different structures of Hf_3Mo , HfMo and $HfMo_3$ [20] and the three Laves phases of HfCr₂ [21], HfFe₂ [22, 23], $HfV_2[23, 24]$ and $HfMn_2[25]$. Single specific structures of Hf₂Fe [26, 27], Hf₂Co [28], HfB₂ [29, 30, 31], Hf₂Ni [32], HfTe₅ [33], HfRu, HfRh, HfIr and HfPt [34] have also been studied. Some of these compounds were studied because they are used in hyperfine field measurements by the time dependent perturbed angular correlation (TD-PAC) technique, for which 183 Hf is an excellent probe, that can be easily compared to first principles calculations of the local electric field gradient in the vicinity of the probe.

In this paper we report a comprehensive computational study of the low temperature stability of 44 hafnium binary systems; hafnium combined with alkali metals, the alkaline earths, transition metals and metals. We apply the *ab initio* formation energy criterion which has been shown to be reliable for binary systems [3, 4, 38]. The calculations were performed using the high-throughput framework AFLOW [4, 39], employing *ab initio* calculations of the energies with the VASP software [40]. We used projector augmented waves (PAW) pseudopotentials [41] and the exchange-correlation functionals parameterized by Perdew, Burke and Ernzerhof [42] for the generalized gradient approximation (GGA). The energies were calculated at zero temperature and pressure, with spin polarization, and without zero-point motion or lattice vibrations. All crystal structures were fully relaxed (cell volume and shape and the basis atom coordinates inside the cell). Numerical convergence to about 1 meV/atom was ensured by a high energy cutoff (40%) higher than the highest energy cutoff for the pseudopotentials of the components) and dense 6000 k-pointMonkhorst-Pack meshes. For each system, we calculated the energies of all the ground state structures reported in Refs. [43] and [44] and about 200 additional crystal structures. In addition to the 176 structures described in [4] these included the prototypes A5, A6, A7, A11, B20, TII, ThIn, LiB-MS1/2 [45, 46], Au₄Zr, Ca₇Ge, NbNi₈(Pt₈Ti), Ga₂Hf, W₅Si₃, V₄Zn₅, Ni₇Zr₂, C36 and the complete set of hcp-superstructures [47] with up to four atoms per cell.

Some of our results deviate from experimental data [43, 44]. Table I is a summary of the alloy systems addressed in this study. On the first column, the alloying metals are ordered according to their Mendeleev number

(or Pettifor's chemical scale) [48, 49]. The reported experimental compounds (or lack thereof) are shown in the second column and the calculated ones in the third column. The compounds are presented with their structure Strukturbericht designation or prototype in parentheses (unspecified or unknown structures are denoted as Unk.). Some of the predicted phases (marked by an asterisk) have structures for which no prototype is known and no Strukturbericht designation have been given. These new prototypes are described in Table II. Appearance of two structures in the third column indicates their degeneracy. The fourth column gives the calculated energies of the structures identified on the convex hull of each binary system (3rd column). Energies of reported structures (2nd column) that are found to lie above the convex hull (missing in the 3rd column) are indicated in parentheses. In cases where the reported and calculated structures of a compound are different, or two non-degenerate structures are reported, the energy difference between them is indicated in square parentheses. The calculated convex hulls of all the compound forming systems are shown in Figs. (1)-(3).

In Table I there are 16 systems that are reported in the literature as phase separating, i.e. having no compounds. 13 of these systems are grouped together at the top of the table. It is not surprising to see this same behavior in a block of the table, because the systems are listed by Pettifor's Mendeleev number [49]. The other three systems reported to be phase-separating, Hf-Mg, Hf-Tl and Hf-Pb, are scattered in the lower rows of the table. In these three cases, our calculations show that they are in fact compound forming, essentially complementing the general trend implied by the Pettifor chemical scale. Stable structures are also found in the binary systems of Hf with Ti and Zr (sharing the IVB column of the periodic table) and Sc. In five of the six systems predicted to be compound forming (excluding Hf-Pb) the pure elements have a hcp crystal structure and only disordered hcp solid solutions have been reported for their binary alloys with hafnium over the entire range of concentrations. The calculations indicate, however, that in four of them stable compounds that are not hcp-based superstructures should exist at low temperatures. Only in the Hf-Sc system, the new compounds are predicted to have a hcp based structure. Three of these metals have very high melting temperatures and the available experimental data on their alloys is also limited to high temperatures (above 700°C, 800°C, 1000°C for Ti, Zr and Sc, respectively [43, 44]. No data is available for Hf-Mg, Hf-Tl and Hf-Pb alloys.

TABLE I: Compounds observed in experiments or predicted by *ab initio* calculations in metallic binary alloys of Hf. Structure Strukturbericht designation or prototype are in parentheses (Unk. denotes unknown structures). New prototypes are marked by \star and described in Table II. More than one structure may have been reported (2nd column) or found with degenerate energies (3rd column). ΔH are the formation enthalpies of the compounds in the present study; parentheses denote reported structures (2nd column) that lie above the convex hull (missing in the 3rd column). Square parentheses denote energy differences between experimentally observed and calculated structures or two reported non-degenerate structures.

	Compoun	ds	ΔH	Au	Au
	Experiments [43, 44]	Calculations	meV/at		
K,Na	-	-	lile () de		
Li,Ba	_	-			
Sr,Ca,Y	_	_			
Sc	_	Hf_5Sc^{\star}	-10		
		Hf_3Sc^*	-10		
La	-	-		Ac	A
\mathbf{Zr}	-	$HfZr_2(C32)$	-22	Ag	
Ti	-	$HfTi_2(C32)$	-11	Cu	A
Nb,Ta	-	-		Ou	
V	$HfV_2(C15)$	-	(31)		
Mo	$HfMo_2(C15)$	$HfMo_2(C15)$	-170		
W	$HfW_2(C15)$	$HfW_2(C15)$	-171		C
\mathbf{Cr}	$HfCr_2(C15, C36)$	$HfCr_2(C15)$	-120[+6]	Mg	
Tc	2(0,0)	$Hf_3Tc(Mo_3Ti^* [4])$	-269	Hg	H
		$Hf_2Tc(C49)$	-357	Cd	-
	HfTc(B2)	HfTc(B2)	-482	Ju	C
	$HfTc_2(C14)$	$HfTc_2(C14)$	-362	Zn	E
Re	- /	$Hf_3Re(Mo_3Ti^* [4])$	-200	211	1 ¹ .
	HfRe (Unk.) [44]	5 (¹ 5 [-])			
	$Hf_{21}Re_{25}(Re_{25}Zr_{21})$ [43]	$Hf_{21}Re_{25}(Re_{25}Zr_{21})$	-407		
	$HfRe_2(C14)$	$HfRe_2(C14)$	-394		
	$\mathrm{Hf}_{5}\mathrm{Re}_{24}(\mathrm{Ti}_{5}\mathrm{Re}_{24})$	$\mathrm{Hf}_{5}\mathrm{Re}_{24}(\mathrm{Ti}_{5}\mathrm{Re}_{24})$	-252	Be	
Mn	$HfMn_2(C14, C36)$	$HfMn_2(C14)$	-268[+4]		I
	$Hf_2Mn(NiTi_2)$		(-109)		
Fe		$Fe_5Hf(C15_b)$	-178		
	$Fe_2Hf(C14, C15)$	$Fe_2Hf(C15)$	-354[+14]		
		FeHf(B2)	-331	Tl	
	$FeHf_2(NiTi_2)$		(-189)	In	
Os	${\rm Hf_{54}Os_{17}(Hf_{54}Os_{17})}$		(-319)		
	$\mathrm{Hf}_{2}\mathrm{Os}(\mathrm{NiTi}_{2})$		(-429)		
	HfOs(B2)	HfOs(B2)	-707	Al	
	$HfOs_2(C14)$		(-402)		
Ru	HfRu(B2)	HfRu(B2)	-819		
	HfRu ₂ (Unk.)				
\mathbf{Co}	$\mathrm{Co_7Hf_2(Ni_7Zr_2)}$		(-219)		
	$Co_2Hf(C15)$	$Co_2Hf(C14)$	-374[+3]		
	CoHf(B2)	CoHf(B33)	-401[+12]		
	$CoHf_2(NiTi_2)$	$CoHf_2(C37)$	-314[+23]		
\mathbf{Ir}	$Hf_2Ir(NiTi_2)$	$Hf_2Ir(C37)$	-750[+31]		<u> </u>
	$Hf_5Ir_3(D8_8 [43], Ir_5Zr_3 [44])$	$\mathrm{Hf}_{5}\mathrm{Ir}_{3}(\mathrm{Ir}_{5}\mathrm{Zr}_{3})$	-814[+14]	Ga	
	HfIr (Unk.)	HfIr(B27)	-949		
		$\mathrm{HfIr}_{2}(\mathrm{Ga}_{2}\mathrm{Hf})$	-872		
	$\mathrm{HfIr}_{3}(\mathrm{L1}_{2})$	$\mathrm{HfIr}_{3}(\mathrm{L1}_{2})$	-800	1	
Rh	$Hf_2Rh(NiTi_2)$	$\mathrm{Hf}_{2}\mathrm{Rh}(\mathrm{Cu}\mathrm{Zr}_{2})$	-632[+12]		
Rh	$\begin{array}{c} \mathrm{Hf_{2}Rh(NiTi_{2})} \\ \mathrm{HfRh(B2)} \end{array}$	$\begin{array}{c} Hf_{2}Rh(CuZr_{2})\\ HfRh(B27) \end{array}$	-632[+12] -899[+30]		
Rh	$\begin{array}{c} \mathrm{Hf_{2}Rh(NiTi_{2})} \\ \mathrm{HfRh(B2)} \\ \mathrm{Hf_{3}Rh_{5}(Ge_{3}Rh_{5})} \end{array}$	$\begin{array}{c} Hf_2Rh(CuZr_2)\\ HfRh(B27)\\ Hf_3Rh_5(Ge_3Rh_5) \end{array}$	-632[+12] -899[+30] -928		
	$\begin{array}{c} Hf_2Rh(NiTi_2)\\ HfRh(B2)\\ Hf_3Rh_5(Ge_3Rh_5)\\ HfRh_3(L1_2) \end{array}$	$\begin{array}{c} Hf_{2}Rh(CuZr_{2})\\ HfRh(B27) \end{array}$	-632[+12] -899[+30] -928 -762	Pb	
Rh Ni	$\begin{array}{c} \mathrm{Hf_2Rh(NiTi_2)}\\ \mathrm{HfRh(B2)}\\ \mathrm{Hf_3Rh_5(Ge_3Rh_5)}\\ \mathrm{HfRh_3(L1_2)}\\ \mathrm{Hf2_Ni(C16)} \end{array}$	$\begin{array}{c} \mathrm{Hf_2Rh(CuZr_2)}\\ \mathrm{HfRh(B27)}\\ \mathrm{Hf_3Rh_5(Ge_3Rh_5)}\\ \mathrm{HfRh_3(L1_2)} \end{array}$	$\begin{array}{c} -632[+12] \\ -899[+30] \\ -928 \\ -762 \\ \\ (-345) \end{array}$		
	$\begin{array}{c} Hf_2Rh(NiTi_2)\\ HfRh(B2)\\ Hf_3Rh_5(Ge_3Rh_5)\\ HfRh_3(L1_2)\\ Hf_2Ni(C16)\\ HfNi(CrB [43], TII [44])\\ \end{array}$	$\begin{array}{c} Hf_2Rh(CuZr_2)\\ HfRh(B27)\\ Hf_3Rh_5(Ge_3Rh_5) \end{array}$	$\begin{array}{c} -632[+12] \\ -899[+30] \\ -928 \\ -762 \\ \hline (-345) \\ -542[+20] \end{array}$	Pb Sn	
	$\begin{array}{c} Hf_2Rh(NiTi_2) \\ HfRh(B2) \\ Hf_3Rh_5(Ge_3Rh_5) \\ HfRh_3(L1_2) \\ Hf_2Ni(C16) \\ HfNi(CrB [43], TlI [44]) \\ Hf_9Ni_{11}(Zr_9Pt_{11}) \end{array}$	$\begin{array}{c} \mathrm{Hf_2Rh(CuZr_2)}\\ \mathrm{HfRh(B27)}\\ \mathrm{Hf_3Rh_5(Ge_3Rh_5)}\\ \mathrm{HfRh_3(L1_2)} \end{array}$	$\begin{array}{c} -632[+12] \\ -899[+30] \\ -928 \\ -762 \\ \hline (-345) \\ -542[+20] \\ (-461) \end{array}$		
	$\begin{array}{c} Hf_2Rh(NiTi_2) \\ HfRh(B2) \\ Hf_3Rh_5(Ge_3Rh_5) \\ HfRh_3(L1_2) \\ Hf_2Ni(C16) \\ HfNi(CrB [43], TII [44]) \\ Hf_9Ni_{11}(Zr_9Pt_{11}) \\ Hf_7Ni_{10}(Zr_7Ni_{10}) \end{array}$	$\begin{array}{c} \mathrm{Hf_2Rh(CuZr_2)}\\ \mathrm{HfRh}(\mathrm{B27})\\ \mathrm{Hf_3Rh_5}(\mathrm{Ge_3Rh_5})\\ \mathrm{HfRh_3}(\mathrm{L1_2})\\ \end{array}\\ \end{array}$	-632[+12] -899[+30] -928 -762 (-345) -542[+20] (-461) (-520)		
	$\begin{array}{c} Hf_2Rh(NiTi_2) \\ HfRh(B2) \\ Hf_3Rh_5(Ge_3Rh_5) \\ HfRh_3(L1_2) \\ Hf_2Ni(C16) \\ HfNi(CrB [43], TII [44]) \\ Hf_9Ni_{11}(Zr_9Pt_{11}) \\ Hf_7Ni_{10}(Zr_7Ni_{10}) \\ HfNi_3(BaPb_3) \end{array}$	$\begin{array}{c} \mathrm{Hf_2Rh(CuZr_2)}\\ \mathrm{HfRh(B27)}\\ \mathrm{Hf_3Rh_5(Ge_3Rh_5)}\\ \mathrm{HfRh_3(L1_2)} \end{array}$	-632[+12] -899[+30] -928 -762 (-345) -542[+20] (-461) (-520) -545[+4]	Sn	
	$\begin{array}{c} Hf_2Rh(NiTi_2) \\ HfRh(B2) \\ Hf_3Rh_5(Ge_3Rh_5) \\ HfRh_3(L1_2) \\ Hf_2Ni(C16) \\ HfNi(CrB [43], TII [44]) \\ Hf_9Ni_{11}(Zr_9Pt_{11}) \\ Hf_7Ni_{10}(Zr_7Ni_{10}) \\ HfNi_3(BaPb_3) \\ Hf_2Ni_7(Ni_7Zr_2) \\ \end{array}$	$\begin{array}{c} \mathrm{Hf_2Rh(CuZr_2)}\\ \mathrm{HfRh}(\mathrm{B27})\\ \mathrm{Hf_3Rh_5}(\mathrm{Ge_3Rh_5})\\ \mathrm{HfRh_3}(\mathrm{L1_2})\\ \end{array}\\ \end{array}$	$\begin{array}{c} -632[+12] \\ -899[+30] \\ -928 \\ -762 \\ \hline (-345) \\ -542[+20] \\ (-461) \\ (-520) \\ -545[+4] \\ (-470) \end{array}$		
	$\begin{array}{c} Hf_2Rh(NiTi_2) \\ HfRh(B2) \\ Hf_3Rh_5(Ge_3Rh_5) \\ HfRh_3(L1_2) \\ Hf_2Ni(C16) \\ HfNi(CrB [43], TII [44]) \\ Hf_9Ni_{11}(Zr_9Pt_{11}) \\ Hf_7Ni_{10}(Zr_7Ni_{10}) \\ HfNi_3(BaPb_3) \end{array}$	$\begin{array}{c} \mathrm{Hf_2Rh(CuZr_2)}\\ \mathrm{HfRh}(\mathrm{B27})\\ \mathrm{Hf_3Rh_5}(\mathrm{Ge_3Rh_5})\\ \mathrm{HfRh_3}(\mathrm{L1_2})\\ \end{array}\\ \end{array}$	-632[+12] -899[+30] -928 -762 (-345) -542[+20] (-461) (-520) -545[+4]	Sn	

	$HfPt_{3}(L1_{2}, D0_{24})$	$\mathrm{HfPt}_{3}(\mathrm{D0}_{24})$	-1100[+3]
		$\mathrm{HfPt}_8(\mathrm{Pt}_8\mathrm{Ti})$	-528
\mathbf{Pd}	$Hf_2Pd(C11_b [43], CuZr_2 [44])$	$\mathrm{Hf}_{2}\mathrm{Pd}(\mathrm{C11}_{b},\mathrm{CuZr}_{2})$	-527
	HfPd (Unk.)	HfPd(B33)	-682
	Hf_3Pd_4 (Unk.)		
	$\mathrm{HfPd}_{2}(\mathrm{C11}_{b})$	$\mathrm{HfPd}_2(\mathrm{C11}_b)$	-817
	$\mathrm{HfPd}_{3}(\mathrm{D0}_{24},\mathrm{L1}_{2})$	$HfPd_3(D0_{24})$	-879[+11]
		$\mathrm{HfPd}_{5}(\mathrm{HfPd}_{5}^{\star})$	-635
		$\mathrm{HfPd}_{8}(\mathrm{Pt}_{8}\mathrm{Ti})$	-430
Au	Au_5Hf [43], $Au_{4.2}Hf_{0.8}$ [44](D1 _a)		(-407)
	$Au_4Hf(Au_4Zr,D1_a)$	$Au_4Hf(Au_4Zr)$	-414
	$Au_3Hf(D0_a)$	$Au_3Hf(D0_a)$	-483
	$Au_2Hf(C11_b)$	$\operatorname{Au_2Hf}(\operatorname{C11}_b)$	-565
		$\mathrm{Au}_{4}\mathrm{Hf}_{3}(\mathrm{Cu}_{4}\mathrm{Ti}_{3})$	-563
	$Au_{10}Hf_7$ (Unk.)		
	AuHf(B11)	AuHf(B11)	-545
A	$\frac{\text{AuHf}_2(\text{C11}_b \text{ [43], CuZr}_2 \text{ [44]})}{\text{AuHf}_2(\text{D11})}$	$\operatorname{AuHf}_2(\operatorname{C11}_b, \operatorname{CuZr}_2)$	-440
Ag	AgHf(B11)	AgHf(B11)	-119 -122
Cu	$AgHf_2(C11_b [43], CuZr_2 [44])$	$AgHf_2(C11_b, CuZr_2)$	
Uu	$Cu_{51}Hf_{14}(Ag_{51}Gd_{14})$	$Cu_5Hf(C15_b)$	-129 (139)
	$\operatorname{Cu}_{8}\operatorname{Hf}_{3}(\operatorname{Cu}_{8}\operatorname{Hf}_{3})$	$Cu_8Hf_3(Cu_8Hf_3)$	-173
	$Cu_{10}Hf_7(Ni_{10}Zr_7)$	$Cu_{10}Hf_7(Ni_{10}Zr_7)$	-175
	$CuHf_2(C11_b [43], CuZr_2 [44])$	$\operatorname{CuHf}_2(\operatorname{Cl1}_b, \operatorname{CuZr}_2)$	-166
Mg	-	HfMg(CdTi)	-7
Hg	$Hf_2Hg(C11_b [43], CuZr_2 [44])$	$Hf_2Hg(C11_b, CuZr_2)$	-120
Cd	CdHf(B11 [43], CdTi [44])	CdHf(CdTi, B11)	-88
	$CdHf_2(C11_b [43], CuZr_2 [44])$	$CdHf_2(\beta 1)$	-87[+18]
Zn	$Hf_2Zn(C11_b [43], CuZr_2 [44])$	$Hf_2Zn(C11_b, CuZr_2)$	-175
	HfZn ₂ (C36 [43], C15 [44])	$HfZn_2(CaIn_2)$	-233[+18]
	$HfZn_3$ (Unk.)	$HfZn_3(YCd_3)$	-204
	$HfZn_5 (Unk.)$		
	$HfZn_{22}(Zn_{22}Zr)$	$HfZn_{22}(Zn_{22}Zr)$	-43
Be	$Be_{13}Hf(D2_3)$	$Be_{13}Hf(D2_3)$	-173
	$Be_{17}Hf_2(Th_2Ni_{17},Th_2Zn_{17})$	$Be_{17}Hf_2(Th_2Zn_{17})$	-223[+485]
		2(211)	==0[+100]
	${ m Be}_5{ m Hf}({ m D}2_d)$	$\operatorname{Be}_{5}\operatorname{Hf}(\mathrm{D2}_{d})$	-226
	$\frac{\mathrm{Be}_{5}\mathrm{Hf}(\mathrm{D2}_{d})}{\mathrm{Be}_{2}\mathrm{Hf}(\mathrm{C32})}$		-226 (-166)
	${ m Be}_5{ m Hf}({ m D}2_d)$	$\operatorname{Be}_{5}\operatorname{Hf}(\operatorname{D2}_{d})$	-226 (-166) (-75)
Tl	$\frac{\mathrm{Be}_{5}\mathrm{Hf}(\mathrm{D2}_{d})}{\mathrm{Be}_{2}\mathrm{Hf}(\mathrm{C32})}$	$\operatorname{Be}_{5}\operatorname{Hf}(\mathrm{D}2_{d})$ $\operatorname{Hf}_{2}\operatorname{Tl}(\beta_{2})$	-226 (-166) (-75) -2
Tl In	$\begin{array}{c} \operatorname{Be_5Hf}(\operatorname{D2}_d)\\ \operatorname{Be_2Hf}(\operatorname{C32})\\ \operatorname{BeHf}(\operatorname{TII})\\ \end{array}$	$\operatorname{Be}_{5}\operatorname{Hf}(\operatorname{D2}_{d})$	-226 (-166) (-75) -2 -145
	$\begin{array}{c} \operatorname{Be_5Hf}(\operatorname{D2}_d)\\ \operatorname{Be_2Hf}(\operatorname{C32})\\ \operatorname{BeHf}(\operatorname{TII})\\ \end{array}$	$\frac{\mathrm{Hf}_{2}\mathrm{Tl}(\beta_{2})}{\mathrm{Hf}_{3}\mathrm{In}(\mathrm{L1}_{2})}$	-226 (-166) (-75) -2 -145 (-160)
In	$\begin{array}{c} \operatorname{Be_5Hf}(\mathrm{D2}_d)\\ \operatorname{Be_2Hf}(\mathrm{C32})\\ \operatorname{BeHf}(\mathrm{TII})\\ -\\ \\ \\ \\ \\ \operatorname{HfIn}(\mathrm{L1}_0)\\ \operatorname{Hf_3In_4}(\mathrm{In_4Ti_3}) \end{array}$	$\begin{array}{c} \operatorname{Be_5Hf}(\mathrm{D}2_d)\\ \\ \\ \hline \\ \\ \\ \\ \\ \\ \\ \\ \\ \\ \\ \\ \\ \\ \\ \\$	-226 (-166) (-75) -2 -145 (-160) -285
	$\begin{array}{c} Be_{5}Hf(D2_{d})\\ Be_{2}Hf(C32)\\ BeHf(TII)\\ \\ \\ \\ \\ \\ \\ \\ \\ \\ \\ \\ \\ \\ \\ \\ \\ \\ \\$	$\begin{array}{c} \operatorname{Be_5Hf}(\mathrm{D2}_d)\\ \\ \hline \\ Hf_2\mathrm{Tl}(\beta_2)\\ \\ Hf_3\mathrm{In}(\mathrm{L1}_2)\\ \\ \\ Hf_3\mathrm{In}_4(\mathrm{In}_4\mathrm{Ti}_3)\\ \\ \\ \mathrm{Al}_3\mathrm{Hf}(\mathrm{D0}_{23}) \end{array}$	-226 (-166) (-75) -2 -145 (-160) -285 -356[+9]
In	$\begin{array}{c} Be_{5}Hf(D2_{d})\\ Be_{2}Hf(C32)\\ BeHf(TII)\\ \\ \\ \\ \\ \\ \\ \\ \\ \\ \\ \\ \\ \\ \\ \\ \\ \\ \\$	$\begin{array}{c} \operatorname{Be_5Hf}(\mathrm{D}2_d)\\ \\ \\ \hline \\ \\ \\ \\ \\ \\ \\ \\ \\ \\ \\ \\ \\ \\ \\ \\$	$\begin{array}{c} -226 \\ (-166) \\ (-75) \\ \hline \\ -2 \\ -145 \\ (-160) \\ -285 \\ \hline \\ -356[+9] \\ -415 \end{array}$
In	$\begin{array}{c} Be_{5}Hf(D2_{d})\\ Be_{2}Hf(C32)\\ BeHf(TII)\\ \\ \\ \\ \\ \\ \\ \\ \\ \\ \\ \\ \\ \\ \\ \\ \\ \\ \\$	$\begin{array}{c} \operatorname{Be_5Hf}(\mathrm{D2}_d)\\ \\ \hline \\ Hf_2\mathrm{Tl}(\beta_2)\\ \\ Hf_3\mathrm{In}(\mathrm{L1}_2)\\ \\ \\ Hf_3\mathrm{In}_4(\mathrm{In}_4\mathrm{Ti}_3)\\ \\ \\ \mathrm{Al}_3\mathrm{Hf}(\mathrm{D0}_{23}) \end{array}$	$\begin{array}{c} -226 \\ (-166) \\ (-75) \\ \hline \\ -2 \\ -145 \\ (-160) \\ -285 \\ \hline \\ -356[+9] \\ -415 \\ (-398) \end{array}$
In	$\begin{array}{c} Be_{5}Hf(D2_{d})\\ Be_{2}Hf(C32)\\ BeHf(TII)\\ \\ \\ \\ \\ \\ \\ \\ \\ \\ \\ \\ \\ \\ \\ \\ \\ \\ \\$	$\begin{array}{c} \operatorname{Be_5Hf}(\mathrm{D2}_d)\\ \\ \hline \\ Hf_2\mathrm{Tl}(\beta_2)\\ \\ Hf_3\mathrm{In}(\mathrm{L1}_2)\\ \\ \\ Hf_3\mathrm{In}_4(\mathrm{In}_4\mathrm{Ti}_3)\\ \\ \\ \mathrm{Al}_3\mathrm{Hf}(\mathrm{D0}_{23}) \end{array}$	$\begin{array}{c} -226 \\ (-166) \\ (-75) \\ \hline \\ -2 \\ -145 \\ (-160) \\ -285 \\ \hline \\ -356[+9] \\ -415 \end{array}$
In	$\begin{array}{c} Be_{5}Hf(D2_{d})\\ Be_{2}Hf(C32)\\ BeHf(TII)\\ \\ \\ \\ \\ \\ \\ \\ \\ \\ \\ \\ \\ \\ \\ \\ \\ \\ \\$	$\begin{array}{c} \operatorname{Be_5}\operatorname{Hf}(\operatorname{D2}_d)\\\\ \hline\\ \operatorname{Hf_2}\operatorname{Tl}(\beta_2)\\\\ \operatorname{Hf_3}\operatorname{In}(\operatorname{L1}_2)\\\\ \\ \operatorname{Hf_3}\operatorname{In}_4(\operatorname{In}_4\operatorname{Ti}_3)\\\\ \\ \operatorname{Al_3}\operatorname{Hf}(\operatorname{D0}_{23})\\\\ \\ \operatorname{Al_2}\operatorname{Hf}(\operatorname{C14}) \end{array}$	$\begin{array}{c} -226 \\ (-166) \\ (-75) \\ \hline \\ -2 \\ -145 \\ (-160) \\ -285 \\ \hline \\ -356[+9] \\ -415 \\ (-398) \\ (-380) \end{array}$
In	$\begin{array}{c} Be_{5}Hf(D2_{d})\\ Be_{2}Hf(C32)\\ BeHf(TII)\\ \\ \\ \\ \\ \\ \\ \\ \\ \\ \\ \\ \\ \\ \\ \\ \\ \\ \\$	$\begin{array}{c} \operatorname{Be_5}\operatorname{Hf}(\operatorname{D2}_d)\\\\ \hline\\ \operatorname{Hf_2}\operatorname{Tl}(\beta_2)\\\\ \operatorname{Hf_3}\operatorname{In}(\operatorname{L1}_2)\\\\ \\ \operatorname{Hf_3}\operatorname{In}_4(\operatorname{In}_4\operatorname{Ti}_3)\\\\ \\ \operatorname{Al_3}\operatorname{Hf}(\operatorname{D0}_{23})\\\\ \\ \operatorname{Al_2}\operatorname{Hf}(\operatorname{C14}) \end{array}$	$\begin{array}{c} -226 \\ (-166) \\ (-75) \\ \hline -2 \\ -145 \\ (-160) \\ -285 \\ \hline -356[+9] \\ -415 \\ (-398) \\ (-380) \\ -374 \\ \end{array}$
In	$\begin{array}{c} Be_{5}Hf(D2_{d})\\ Be_{2}Hf(C32)\\ BeHf(TII)\\ \\ \\ \\ \\ \\ \\ \\ \\ \\ \\ \\ \\ \\ \\ \\ \\ \\ \\$	$\begin{array}{c} \operatorname{Be_5}\operatorname{Hf}(\operatorname{D2}_d)\\\\ \hline\\ \operatorname{Hf_2}\operatorname{Tl}(\beta_2)\\\\ \operatorname{Hf_3}\operatorname{In}(\operatorname{L1}_2)\\\\ \\ \operatorname{Hf_3}\operatorname{In}_4(\operatorname{In}_4\operatorname{Ti}_3)\\\\ \\ \operatorname{Al_3}\operatorname{Hf}(\operatorname{D0}_{23})\\\\ \\ \operatorname{Al_2}\operatorname{Hf}(\operatorname{C14}) \end{array}$	$\begin{array}{c} -226 \\ (-166) \\ (-75) \\ \hline \\ -2 \\ -145 \\ (-160) \\ -285 \\ \hline \\ -356 [+9] \\ -415 \\ (-398) \\ (-380) \\ -374 \\ (-314) \end{array}$
In	$\begin{array}{c} Be_{5}Hf(D2_{d})\\ Be_{2}Hf(C32)\\ BeHf(TII)\\ \\ \\ \\ \\ \\ \\ \\ \\ \\ \\ \\ \\ \\ \\ \\ \\ \\ \\$	$\begin{array}{c} \operatorname{Be_5}\operatorname{Hf}(\operatorname{D2}_d)\\\\ \hline\\ \operatorname{Hf_2}\operatorname{Tl}(\beta_2)\\\\ \operatorname{Hf_3}\operatorname{In}(\operatorname{L1}_2)\\\\ \\ \operatorname{Hf_3}\operatorname{In}_4(\operatorname{In}_4\operatorname{Ti}_3)\\\\ \\ \operatorname{Al_3}\operatorname{Hf}(\operatorname{D0}_{23})\\\\ \\ \operatorname{Al_2}\operatorname{Hf}(\operatorname{C14}) \end{array}$	$\begin{array}{c} -226 \\ (-166) \\ (-75) \\ \hline -2 \\ -145 \\ (-160) \\ -285 \\ \hline -356[+9] \\ -415 \\ (-398) \\ (-380) \\ -374 \\ (-314) \\ (-277) \end{array}$
In	$\begin{array}{c} Be_{5}Hf(D2_{d})\\ Be_{2}Hf(C32)\\ BeHf(TII)\\ \\ \\ \\ \\ \\ \\ \\ \\ \\ \\ \\ \\ \\ \\ \\ \\ \\ \\$	$\begin{array}{c} \operatorname{Be_5}\operatorname{Hf}(\operatorname{D2}_d)\\\\ \hline\\ \operatorname{Hf_2}\operatorname{Tl}(\beta_2)\\\\ \operatorname{Hf_3}\operatorname{In}(\operatorname{L1}_2)\\\\ \\ \operatorname{Hf_3}\operatorname{In}_4(\operatorname{In}_4\operatorname{Ti}_3)\\\\ \\ \operatorname{Al_3}\operatorname{Hf}(\operatorname{D0}_{23})\\\\ \\ \operatorname{Al_2}\operatorname{Hf}(\operatorname{C1}_4)\\\\ \\ \operatorname{Al_3}\operatorname{Hf}_4(\operatorname{Al_3}\operatorname{Zr}_4) \end{array}$	$\begin{array}{c} -226 \\ (-166) \\ (-75) \\ \hline -2 \\ -145 \\ (-160) \\ -285 \\ \hline -356[+9] \\ -415 \\ (-398) \\ (-380) \\ -374 \\ (-314) \\ (-277) \\ (-252) \\ -224 \\ \hline (-382) \end{array}$
In	$\begin{array}{c} Be_{5}Hf(D2_{d})\\ Be_{2}Hf(C32)\\ BeHf(TII)\\ \\ \\ \\ \\ \\ \\ \\ \\ \\ \\ \\ \\ \\ \\ \\ \\ \\ \\$	$\begin{array}{c} \operatorname{Be_5}\operatorname{Hf}(\operatorname{D2}_d)\\\\ \hline\\ \operatorname{Hf_2}\operatorname{Tl}(\beta_2)\\\\ \operatorname{Hf_3}\operatorname{In}(\operatorname{L1}_2)\\\\ \\ \operatorname{Hf_3}\operatorname{In}_4(\operatorname{In}_4\operatorname{Ti}_3)\\\\ \\ \operatorname{Al_3}\operatorname{Hf}(\operatorname{D0}_{23})\\\\ \\ \operatorname{Al_2}\operatorname{Hf}(\operatorname{C1}_4)\\\\ \\ \operatorname{Al_3}\operatorname{Hf}_4(\operatorname{Al_3}\operatorname{Zr}_4)\\\\ \\ \\ \operatorname{AlHf_3}(\operatorname{L1}_2) \end{array}$	$\begin{array}{c} -226 \\ (-166) \\ (-75) \\ \hline -2 \\ -145 \\ (-160) \\ -285 \\ -356[+9] \\ -415 \\ (-398) \\ (-380) \\ -374 \\ (-314) \\ (-277) \\ (-252) \\ -224 \\ \hline (-382) \\ (-456) \\ \end{array}$
In	$\begin{array}{c} Be_{5}Hf(D2_{d})\\ Be_{2}Hf(C32)\\ BeHf(TII)\\ \\ \\ \\ \\ \\ \\ \\ \\ \\ \\ \\ \\ \\ \\ \\ \\ \\ \\$	$\begin{array}{c} \operatorname{Be_5}\operatorname{Hf}(\operatorname{D2}_d)\\\\ \hline\\ \operatorname{Hf_2}\operatorname{Tl}(\beta_2)\\\\ \operatorname{Hf_3}\operatorname{In}(\operatorname{L1}_2)\\\\ \\ \operatorname{Hf_3}\operatorname{In}_4(\operatorname{In}_4\operatorname{Ti}_3)\\\\ \\ \operatorname{Al_3}\operatorname{Hf}(\operatorname{D0}_{23})\\\\ \\ \operatorname{Al_2}\operatorname{Hf}(\operatorname{C1}_4)\\\\ \\ \operatorname{Al_3}\operatorname{Hf}_4(\operatorname{Al_3}\operatorname{Zr}_4) \end{array}$	$\begin{array}{c} -226 \\ (-166) \\ (-75) \\ \hline \\ -2 \\ -145 \\ (-160) \\ -285 \\ \hline \\ -356[+9] \\ -415 \\ (-398) \\ (-380) \\ -374 \\ (-314) \\ (-277) \\ (-252) \\ -224 \\ \hline \\ (-382) \\ (-456) \\ -664 \\ \end{array}$
In	$\begin{array}{c} Be_{5}Hf(D2_{d})\\ Be_{2}Hf(C32)\\ BeHf(TII)\\\\\hline\\\\\\\\\\\\\\\\\\\\\\\\\\\\\\\\\\\\\\\\\\\\\\\\\\\\\\\\\\\\\\\\\\$	$\begin{array}{c} \operatorname{Be_5}\operatorname{Hf}(\operatorname{D2}_d)\\\\ \hline\\ \operatorname{Hf_2}\operatorname{Tl}(\beta_2)\\\\ \operatorname{Hf_3}\operatorname{In}(\operatorname{L1}_2)\\\\ \\ \operatorname{Hf_3}\operatorname{In}_4(\operatorname{In}_4\operatorname{Ti}_3)\\\\ \\ \operatorname{Al_3}\operatorname{Hf}(\operatorname{D0}_{23})\\\\ \\ \operatorname{Al_2}\operatorname{Hf}(\operatorname{C1}_4)\\\\ \\ \operatorname{Al_3}\operatorname{Hf}_4(\operatorname{Al_3}\operatorname{Zr}_4)\\\\ \\ \\ \operatorname{AlHf_3}(\operatorname{L1}_2) \end{array}$	$\begin{array}{c} -226 \\ (-166) \\ (-75) \\ \hline \\ -2 \\ -145 \\ (-160) \\ -285 \\ \hline \\ -356[+9] \\ -415 \\ (-398) \\ (-380) \\ -374 \\ (-314) \\ (-277) \\ (-252) \\ -224 \\ \hline \\ (-382) \\ (-456) \\ -664 \\ (-519) \\ \end{array}$
In	$\begin{array}{c} Be_{5}Hf(D2_{d})\\ Be_{2}Hf(C32)\\ BeHf(TII)\\ \\ \\ \\ \\ \\ \\ \\ \\ \\ \\ \\ \\ \\ \\ \\ \\ \\ \\$	$\begin{array}{c} {\rm Be_{5}Hf(D2_{d})} \\ \\ \hline \\ {\rm Hf_{2}Tl(\beta_{2})} \\ {\rm Hf_{3}In(L1_{2})} \\ \\ {\rm Hf_{3}In_{4}(In_{4}Ti_{3})} \\ \\ {\rm Al_{3}Hf(D0_{23})} \\ {\rm Al_{2}Hf(C14)} \\ \\ {\rm Al_{3}Hf_{4}(Al_{3}Zr_{4})} \\ \\ \\ {\rm AlHf_{3}(L1_{2})} \\ \\ \\ {\rm Ga_{3}Hf_{2}(Al_{3}Zr_{2})} \end{array}$	$\begin{array}{c} -226 \\ (-166) \\ (-75) \\ \hline \\ -2 \\ -145 \\ (-160) \\ -285 \\ \hline \\ -356[+9] \\ -415 \\ (-398) \\ (-398) \\ (-380) \\ -374 \\ (-314) \\ (-277) \\ (-252) \\ -224 \\ \hline \\ (-382) \\ (-456) \\ -664 \\ (-519) \\ (-495) \\ \end{array}$
In	$\begin{array}{c} Be_{5}Hf(D2_{d})\\ Be_{2}Hf(C32)\\ BeHf(TII)\\ \\ \\ \\ \\ \\ \\ \\ \\ \\ \\ \\ \\ \\ \\ \\ \\ \\ \\$	$\begin{array}{c} {\rm Be_{5}Hf(D2_{d})} \\ \\ \hline \\ {\rm Hf_{2}Tl(\beta_{2})} \\ {\rm Hf_{3}In(L1_{2})} \\ \\ {\rm Hf_{3}In_{4}(In_{4}Ti_{3})} \\ \\ {\rm Al_{3}Hf(D0_{23})} \\ {\rm Al_{3}Hf(C14)} \\ \\ {\rm Al_{3}Hf_{4}(Al_{3}Zr_{4})} \\ \\ \\ {\rm Al_{3}Hf_{4}(Al_{3}Zr_{4})} \\ \\ \\ {\rm AlHf_{3}(L1_{2})} \\ \\ \\ {\rm Ga_{3}Hf_{2}(Al_{3}Zr_{2})} \\ \\ \\ {\rm Ga_{3}Hf_{5}(D8_{8})} \end{array}$	$\begin{array}{c} -226 \\ (-166) \\ (-75) \\ \hline \\ -2 \\ -145 \\ (-160) \\ -285 \\ \hline \\ -356[+9] \\ -415 \\ (-398) \\ (-398) \\ (-380) \\ -374 \\ (-314) \\ (-277) \\ (-252) \\ -224 \\ \hline \\ (-382) \\ (-456) \\ -664 \\ (-519) \\ (-495) \\ -445 \\ \end{array}$
In Al Ga	$\begin{array}{c} Be_{5}Hf(D2_{d})\\ Be_{2}Hf(C32)\\ BeHf(TII)\\ \\ \\ \\ \\ \\ \\ \\ \\ \\ \\ \\ \\ \\ \\ \\ \\ \\ \\$	$\begin{array}{c} {\rm Be_{5}Hf(D2_{d})} \\ \\ \hline \\ {\rm Hf_{2}Tl(\beta_{2})} \\ {\rm Hf_{3}In(L1_{2})} \\ \\ {\rm Hf_{3}In_{4}(In_{4}Ti_{3})} \\ \\ {\rm Al_{3}Hf(D0_{23})} \\ {\rm Al_{2}Hf(C14)} \\ \\ {\rm Al_{3}Hf_{4}(Al_{3}Zr_{4})} \\ \\ \\ {\rm Al_{3}Hf_{4}(Al_{3}Zr_{4})} \\ \\ \\ {\rm AlHf_{3}(L1_{2})} \\ \\ \\ {\rm Ga_{3}Hf_{2}(Al_{3}Zr_{2})} \\ \\ \\ {\rm Ga_{3}Hf_{5}(D8_{8})} \\ \\ \\ {\rm GaHf_{2}(C16)} \end{array}$	$\begin{array}{c} -226 \\ (-166) \\ (-75) \\ \hline \\ -2 \\ -145 \\ (-160) \\ -285 \\ \hline \\ -356[+9] \\ -415 \\ (-398) \\ (-398) \\ (-380) \\ -374 \\ (-314) \\ (-277) \\ (-252) \\ -224 \\ \hline \\ (-382) \\ (-456) \\ -664 \\ (-519) \\ (-495) \\ -445 \\ -404 \\ \end{array}$
In	$\begin{array}{c} Be_{5}Hf(D2_{d})\\ Be_{2}Hf(C32)\\ BeHf(TII)\\ \\ \\ \\ \\ \\ \\ \\ \\ \\ \\ \\ \\ \\ \\ \\ \\ \\ \\$	$\begin{array}{c} {\rm Be_{5}Hf(D2_{d})} \\ \\ \hline \\ {\rm Hf_{2}Tl(\beta_{2})} \\ {\rm Hf_{3}In(L1_{2})} \\ \\ {\rm Hf_{3}In_{4}(In_{4}Ti_{3})} \\ \\ {\rm Al_{3}Hf(D0_{23})} \\ {\rm Al_{2}Hf(C14)} \\ \\ {\rm Al_{3}Hf_{4}(Al_{3}Zr_{4})} \\ \\ \\ {\rm Al_{3}Hf_{4}(Al_{3}Zr_{4})} \\ \\ \\ {\rm AlHf_{3}(L1_{2})} \\ \\ \\ {\rm Ga_{3}Hf_{2}(Al_{3}Zr_{2})} \\ \\ \\ {\rm Ga_{3}Hf_{5}(D8_{8})} \\ \\ \\ {\rm GaHf_{2}(C16)} \\ \\ \\ {\rm Hf_{5}Pb^{\star}} \end{array}$	$\begin{array}{c} -226 \\ (-166) \\ (-75) \\ \hline \\ -2 \\ -145 \\ (-160) \\ -285 \\ \hline \\ -356[+9] \\ -415 \\ (-398) \\ (-398) \\ (-380) \\ -374 \\ (-314) \\ (-277) \\ (-252) \\ -224 \\ \hline \\ (-382) \\ (-456) \\ -664 \\ (-519) \\ (-495) \\ -445 \\ -404 \\ \hline \\ -140 \\ \end{array}$
In Al Ga	$\begin{array}{c} Be_{5}Hf(D2_{d})\\ Be_{2}Hf(C32)\\ BeHf(TII)\\ \\ \\ \\ \\ \\ \\ \\ \\ \\ \\ \\ \\ \\ \\ \\ \\ \\ \\$	$\begin{array}{c} {\rm Be_{5}Hf(D2_{d})} \\ \\ \hline \\ {\rm Hf_{2}Tl(\beta_{2})} \\ {\rm Hf_{3}In(L1_{2})} \\ \\ {\rm Hf_{3}In_{4}(In_{4}Ti_{3})} \\ {\rm Al_{3}Hf(D0_{23})} \\ {\rm Al_{3}Hf(C14)} \\ \\ {\rm Al_{3}Hf_{4}(Al_{3}Zr_{4})} \\ \\ {\rm Al_{3}Hf_{4}(Al_{3}Zr_{4})} \\ \\ \\ {\rm Al_{3}Hf_{4}(Al_{3}Zr_{4})} \\ \\ \\ {\rm AlHf_{3}(L1_{2})} \\ \\ \\ {\rm Ga_{3}Hf_{2}(Al_{3}Zr_{2})} \\ \\ \\ {\rm Ga_{3}Hf_{5}(D8_{8})} \\ \\ \\ {\rm GaHf_{2}(C16)} \\ \\ \\ {\rm Hf_{5}Pb^{\star}} \\ \\ {\rm Hf_{5}Pb_{3}(W_{5}Si_{3})} \end{array}$	$\begin{array}{c} -226 \\ (-166) \\ (-75) \\ \hline \\ -2 \\ -145 \\ (-160) \\ -285 \\ \hline \\ -356[+9] \\ -415 \\ (-398) \\ (-398) \\ (-398) \\ (-380) \\ -374 \\ (-314) \\ (-277) \\ (-252) \\ -224 \\ \hline \\ (-382) \\ (-456) \\ -664 \\ (-519) \\ (-495) \\ -445 \\ -404 \\ \hline \\ -140 \\ -253 \\ \end{array}$
In Al Ga	$\begin{array}{c} Be_{5}Hf(D2_{d})\\ Be_{2}Hf(C32)\\ BeHf(TII)\\ &-\\ &-\\ \\ HfIn(L1_{0})\\ Hf_{3}In_{4}(In_{4}Ti_{3})\\ Al_{3}Hf(D0_{22} [43], D0_{23} [44])\\ Al_{3}Hf_{2}(Al_{3}Zr_{2})\\ Al_{3}Hf_{2}(Al_{3}Zr_{2})\\ AlHf(B33 [43], TII [44])\\ Al_{3}Hf_{4}(Al_{3}Zr_{4})\\ Al_{2}Hf_{3}(Al_{2}Zr_{3})\\ Al_{3}Hf_{5}(D8_{8})\\ AlHf_{2}(C16)\\ AlHf_{3} (Unk.)[44]\\ Ga_{3}Hf(D0_{22})\\ Ga_{2}Hf(Ga_{2}Hf)\\ Ga_{3}Hf_{2}(Al_{3}Zr_{2})\\ GaHf(InTh)\\ Ga_{10}Hf_{11}(Ge_{10}Ho_{11})\\ Ga_{3}Hf_{5}(D8_{8})\\ GaHf_{2}(C16)\\ -\\ \\ Hf_{5}Sn_{3}(D8_{8})\end{array}$	$\begin{array}{c} {\rm Be_{5}Hf(D2_{d})} \\ \\ \hline \\ {\rm Hf_{2}Tl(\beta_{2})} \\ \\ {\rm Hf_{3}In(L1_{2})} \\ \\ {\rm Hf_{3}In_{4}(In_{4}Ti_{3})} \\ \\ {\rm Al_{3}Hf(D0_{23})} \\ \\ {\rm Al_{3}Hf(D0_{23})} \\ \\ {\rm Al_{2}Hf(C14)} \\ \\ \\ {\rm Al_{3}Hf_{4}(Al_{3}Zr_{4})} \\ \\ \\ {\rm Al_{3}Hf_{4}(Al_{3}Zr_{4})} \\ \\ \\ {\rm Al_{3}Hf_{4}(Al_{3}Zr_{4})} \\ \\ \\ \\ {\rm Al_{3}Hf_{4}(Al_{3}Zr_{4})} \\ \\ \\ \\ {\rm Al_{3}Hf_{4}(Al_{3}Zr_{4})} \\ \\ \\ \\ \\ \\ {\rm Al_{3}Hf_{4}(Al_{3}Zr_{4})} \\ \\ \\ \\ \\ \\ \\ \\ \\ \\ \\ \\ \\ \\ \\ \\ \\ \\ $	$\begin{array}{c} -226 \\ (-166) \\ (-75) \\ \hline \\ -2 \\ -145 \\ (-160) \\ -285 \\ \hline \\ -356[+9] \\ -415 \\ (-398) \\ (-398) \\ (-380) \\ -374 \\ (-314) \\ (-277) \\ (-252) \\ -224 \\ \hline \\ (-382) \\ (-456) \\ -664 \\ (-519) \\ (-495) \\ -445 \\ -664 \\ \hline \\ (-519) \\ (-495) \\ -445 \\ -404 \\ \hline \\ -140 \\ -253 \\ \hline \\ -380 \\ \end{array}$
In Al Ga	$\begin{array}{c} Be_{5}Hf(D2_{d})\\ Be_{2}Hf(C32)\\ BeHf(TII)\\ &-\\ &-\\ \\ HfIn(L1_{0})\\ Hf_{3}In_{4}(In_{4}Ti_{3})\\ Al_{3}Hf_{0}Do_{23} \ [44])\\ Al_{3}Hf_{0}Do_{23} \ [44])\\ Al_{2}Hf(C14)\\ Al_{3}Hf_{2}(Al_{3}Zr_{2})\\ AlHf(B33 \ [43], TII \ [44])\\ Al_{3}Hf_{4}(Al_{3}Zr_{4})\\ Al_{2}Hf_{3}(Al_{2}Zr_{3})\\ Al_{3}Hf_{5}(D8_{8})\\ AlHf_{2}(C16)\\ AlHf_{3} \ (Unk.)[44]\\ Ga_{3}Hf_{2}(Al_{3}Zr_{2})\\ Ga_{2}Hf(Ga_{2}Hf)\\ Ga_{3}Hf_{2}(Al_{3}Zr_{2})\\ Ga_{4}Hf(InTh)\\ Ga_{10}Hf_{11}(Ge_{10}Ho_{11})\\ Ga_{3}Hf_{5}(D8_{8})\\ GaHf_{2}(C16)\\ -\\ \\ Hf_{5}Sn_{3}(D8_{8})\\ Hf_{5}Sn_{4}(Ga_{4}Ti_{5})\\ \end{array}$	$\begin{array}{c} {\rm Be_{5}Hf(D2_{d})} \\ \\ \hline \\ {\rm Hf_{2}Tl(\beta_{2})} \\ {\rm Hf_{3}In(L1_{2})} \\ \\ {\rm Hf_{3}In_{4}(In_{4}Ti_{3})} \\ {\rm Al_{3}Hf(D0_{23})} \\ {\rm Al_{3}Hf(C14)} \\ \\ {\rm Al_{3}Hf_{4}(Al_{3}Zr_{4})} \\ \\ {\rm Al_{3}Hf_{4}(Al_{3}Zr_{4})} \\ \\ \\ {\rm Al_{3}Hf_{4}(Al_{3}Zr_{4})} \\ \\ \\ {\rm AlHf_{3}(L1_{2})} \\ \\ \\ {\rm Ga_{3}Hf_{2}(Al_{3}Zr_{2})} \\ \\ \\ {\rm Ga_{3}Hf_{5}(D8_{8})} \\ \\ \\ {\rm GaHf_{2}(C16)} \\ \\ \\ {\rm Hf_{5}Pb^{\star}} \\ \\ {\rm Hf_{5}Pb_{3}(W_{5}Si_{3})} \end{array}$	$\begin{array}{c} -226 \\ (-166) \\ (-75) \\ \hline \\ -2 \\ -145 \\ (-160) \\ -285 \\ \hline \\ -356[+9] \\ -415 \\ (-398) \\ (-398) \\ (-398) \\ (-380) \\ -374 \\ (-314) \\ (-277) \\ (-252) \\ -224 \\ \hline \\ (-382) \\ (-456) \\ -664 \\ (-519) \\ (-495) \\ -445 \\ -664 \\ (-519) \\ (-495) \\ -445 \\ -404 \\ \hline \\ -140 \\ -253 \\ \hline \\ -380 \\ -396 \\ \end{array}$
In Al Ga	$\begin{array}{c} Be_{5}Hf(D2_{d})\\ Be_{2}Hf(C32)\\ BeHf(TII)\\ &-\\ &-\\ \\ HfIn(L1_{0})\\ Hf_{3}In_{4}(In_{4}Ti_{3})\\ Al_{3}Hf(D0_{22} \ [43], D0_{23} \ [44])\\ Al_{3}Hf(D0_{22} \ [43], D0_{23} \ [44])\\ Al_{2}Hf(C14)\\ Al_{3}Hf_{2}(Al_{3}Zr_{2})\\ AlHf(B33 \ [43], TII \ [44])\\ Al_{3}Hf_{4}(Al_{3}Zr_{4})\\ Al_{2}Hf_{3}(Al_{2}Zr_{3})\\ Al_{3}Hf_{5}(D8_{8})\\ AlHf_{2}(C16)\\ AlHf_{3} \ (Unk.)[44]\\ Ga_{3}Hf(D0_{22})\\ Ga_{2}Hf(Ga_{2}Hf)\\ Ga_{3}Hf_{2}(Al_{3}Zr_{2})\\ Ga_{4}Hf(InTh)\\ Ga_{10}Hf_{11}(Ge_{10}Ho_{11})\\ Ga_{3}Hf_{5}(D8_{8})\\ GaHf_{2}(C16)\\ -\\ \\ Hf_{5}Sn_{3}(D8_{8})\\ Hf_{5}Sn_{4}(Ga_{4}Ti_{5})\\ HfSn(B20)\\ \end{array}$	$\begin{array}{c} {\rm Be_{5}Hf(D2_{d})} \\ \\ \hline \\ {\rm Hf_{2}Tl(\beta_{2})} \\ {\rm Hf_{3}In(L1_{2})} \\ \\ {\rm Hf_{3}In_{4}(In_{4}Ti_{3})} \\ {\rm Al_{3}Hf(D0_{23})} \\ {\rm Al_{2}Hf(C14)} \\ \\ {\rm Al_{3}Hf_{4}(Al_{3}Zr_{4})} \\ \\ {\rm Al_{3}Hf_{4}(Al_{3}Zr_{4})} \\ \\ {\rm Al_{3}Hf_{4}(Al_{3}Zr_{4})} \\ \\ \\ \\ {\rm Al_{3}Hf_{4}(Al_{3}Zr_{4})} \\ \\ \\ \\ \\ {\rm Al_{3}Hf_{4}(Al_{3}Zr_{4})} \\ \\ \\ \\ \\ {\rm Al_{3}Hf_{5}(L1_{2})} \\ \\ \\ \\ \\ \\ \\ \\ \\ \\ \\ \\ \\ \\ \\ \\ \\ \\ $	$\begin{array}{c} -226 \\ (-166) \\ (-75) \\ \hline \\ -2 \\ \hline \\ -145 \\ (-160) \\ -285 \\ \hline \\ -356[+9] \\ -415 \\ (-398) \\ (-398) \\ (-380) \\ -374 \\ (-314) \\ (-277) \\ (-252) \\ -224 \\ \hline \\ (-382) \\ (-456) \\ -664 \\ (-519) \\ (-495) \\ -445 \\ -664 \\ \hline \\ (-519) \\ (-495) \\ -445 \\ -404 \\ \hline \\ -140 \\ -253 \\ \hline \\ -380 \\ -396 \\ (-270) \\ \end{array}$
In Al Ga Pb Sn	$\begin{array}{c} Be_{5}Hf(D2_{d})\\ Be_{2}Hf(C32)\\ BeHf(TII)\\ &-\\ &-\\ \\ HfIn(L1_{0})\\ Hf_{3}In_{4}(In_{4}Ti_{3})\\ Al_{3}Hf(D0_{22} \ [43], D0_{23} \ [44])\\ Al_{3}Hf(D0_{22} \ [43], D0_{23} \ [44])\\ Al_{3}Hf_{2}(Al_{3}Zr_{2})\\ AlHf(B33 \ [43], TII \ [44])\\ Al_{3}Hf_{2}(Al_{3}Zr_{2})\\ AlHf(B33 \ [43], TII \ [44])\\ Al_{3}Hf_{4}(Al_{3}Zr_{4})\\ Al_{2}Hf_{3}(Al_{2}Zr_{3})\\ Al_{3}Hf_{5}(D8_{8})\\ AlHf_{2}(C16)\\ AlHf_{3} \ (Unk.)[44]\\ Ga_{3}Hf(D0_{22})\\ Ga_{2}Hf(Ga_{2}Hf)\\ Ga_{3}Hf_{2}(Al_{3}Zr_{2})\\ GaHf(InTh)\\ Ga_{10}Hf_{11}(Ge_{10}Ho_{11})\\ Ga_{3}Hf_{5}(D8_{8})\\ GaHf_{2}(C16)\\ -\\ \\ Hf_{5}Sn_{3}(D8_{8})\\ Hf_{5}Sn_{4}(Ga_{4}Ti_{5})\\ HfSn(B20)\\ HfSn_{2}(C40)\\ \end{array}$	$\begin{array}{c} {\rm Be_{5}Hf(D2_{d})} \\ \\ \hline \\ {\rm Hf_{2}Tl(\beta_{2})} \\ {\rm Hf_{3}In(L1_{2})} \\ \\ {\rm Hf_{3}In(L1_{2})} \\ \\ {\rm Al_{3}Hf(D0_{23})} \\ {\rm Al_{2}Hf(C14)} \\ \\ {\rm Al_{3}Hf_{4}(Al_{3}Zr_{4})} \\ \\ {\rm Al_{3}Hf_{4}(Al_{3}Zr_{4})} \\ \\ {\rm Al_{3}Hf_{4}(Al_{3}Zr_{4})} \\ \\ \\ {\rm AlHf_{3}(L1_{2})} \\ \\ \\ {\rm Ga_{3}Hf_{2}(Al_{3}Zr_{2})} \\ \\ \\ {\rm Ga_{3}Hf_{5}(D8_{8})} \\ \\ {\rm GaHf_{2}(C16)} \\ \\ \\ {\rm Hf_{5}Pb^{*}} \\ \\ \\ {\rm Hf_{5}Pb_{3}(W_{5}Si_{3})} \\ \\ \\ {\rm Hf_{5}Sn_{3}(D8_{8})} \\ \\ \\ {\rm Hf_{5}Sn_{4}(Ga_{4}Ti_{5})} \\ \\ \\ \\ \\ {\rm HfSn_{2}(C40)} \end{array}$	$\begin{array}{c} -226 \\ (-166) \\ (-75) \\ \hline \\ -2 \\ -145 \\ (-160) \\ -285 \\ \hline \\ -356[+9] \\ -415 \\ (-398) \\ (-398) \\ (-398) \\ (-398) \\ (-398) \\ (-380) \\ -374 \\ (-314) \\ (-277) \\ (-252) \\ -224 \\ \hline \\ (-382) \\ (-456) \\ -664 \\ (-519) \\ (-495) \\ -445 \\ -664 \\ (-519) \\ (-495) \\ -445 \\ -404 \\ \hline \\ -140 \\ -253 \\ \hline \\ -380 \\ -396 \\ (-270) \\ -265 \\ \end{array}$
In Al Ga	$\begin{array}{c} Be_{5}Hf(D2_{d})\\ Be_{2}Hf(C32)\\ BeHf(TII)\\ &-\\ &-\\ \\ HfIn(L1_{0})\\ Hf_{3}In_{4}(In_{4}Ti_{3})\\ Al_{3}Hf(D0_{22} \ [43], D0_{23} \ [44])\\ Al_{3}Hf(D0_{22} \ [43], D0_{23} \ [44])\\ Al_{2}Hf(C14)\\ Al_{3}Hf_{2}(Al_{3}Zr_{2})\\ AlHf(B33 \ [43], TII \ [44])\\ Al_{3}Hf_{4}(Al_{3}Zr_{4})\\ Al_{2}Hf_{3}(Al_{2}Zr_{3})\\ Al_{3}Hf_{5}(D8_{8})\\ AlHf_{2}(C16)\\ AlHf_{3} \ (Unk.)[44]\\ Ga_{3}Hf(D0_{22})\\ Ga_{2}Hf(Ga_{2}Hf)\\ Ga_{3}Hf_{2}(Al_{3}Zr_{2})\\ Ga_{4}Hf(InTh)\\ Ga_{10}Hf_{11}(Ge_{10}Ho_{11})\\ Ga_{3}Hf_{5}(D8_{8})\\ GaHf_{2}(C16)\\ -\\ \\ Hf_{5}Sn_{3}(D8_{8})\\ Hf_{5}Sn_{4}(Ga_{4}Ti_{5})\\ HfSn(B20)\\ \end{array}$	$\begin{array}{c} {\rm Be_{5}Hf(D2_{d})} \\ \\ \hline \\ {\rm Hf_{2}Tl(\beta_{2})} \\ {\rm Hf_{3}In(L1_{2})} \\ \\ {\rm Hf_{3}In_{4}(In_{4}Ti_{3})} \\ {\rm Al_{3}Hf(D0_{23})} \\ {\rm Al_{2}Hf(C14)} \\ \\ {\rm Al_{3}Hf_{4}(Al_{3}Zr_{4})} \\ \\ {\rm Al_{3}Hf_{4}(Al_{3}Zr_{4})} \\ \\ {\rm Al_{3}Hf_{4}(Al_{3}Zr_{4})} \\ \\ \\ \\ {\rm Al_{3}Hf_{4}(Al_{3}Zr_{4})} \\ \\ \\ \\ \\ {\rm Al_{3}Hf_{4}(Al_{3}Zr_{4})} \\ \\ \\ \\ \\ {\rm Al_{3}Hf_{5}(L1_{2})} \\ \\ \\ \\ \\ \\ \\ \\ \\ \\ \\ \\ \\ \\ \\ \\ \\ \\ $	$\begin{array}{c} -226 \\ (-166) \\ (-75) \\ \hline \\ -2 \\ \hline \\ -145 \\ (-160) \\ -285 \\ \hline \\ -356[+9] \\ -415 \\ (-398) \\ (-398) \\ (-380) \\ -374 \\ (-314) \\ (-277) \\ (-252) \\ -224 \\ \hline \\ (-382) \\ (-456) \\ -664 \\ (-519) \\ (-495) \\ -445 \\ -664 \\ \hline \\ (-519) \\ (-495) \\ -445 \\ -404 \\ \hline \\ -140 \\ -253 \\ \hline \\ -380 \\ -396 \\ (-270) \\ \end{array}$

BiHf(B11)

 $BiHf_2^{\star}$

-182

-169

BiHf (Unk.)

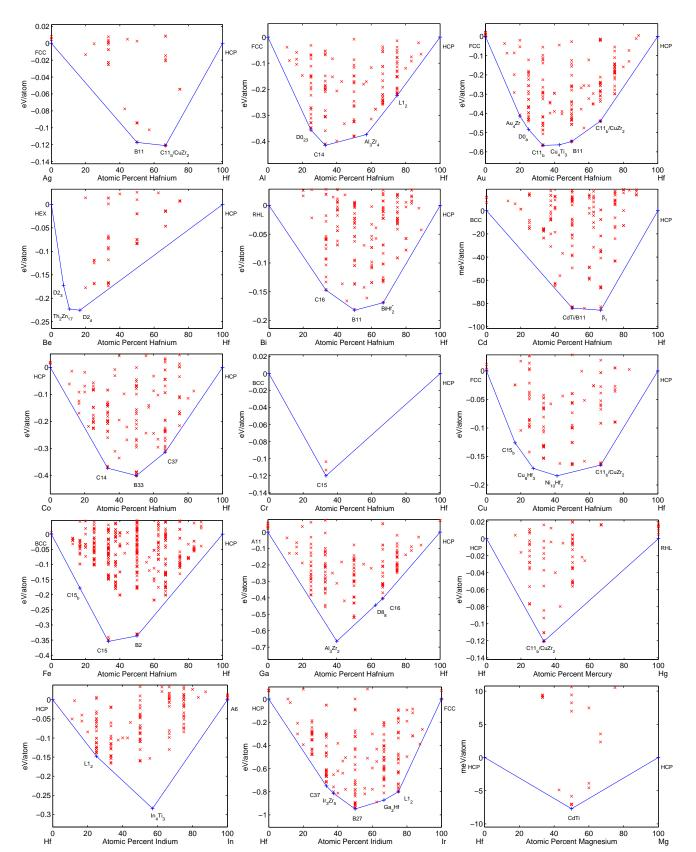


FIG. 1: Formation enthalpies of Ag-Hf, Al-Hf, Au-Hf, Be-Hf, Bi-Hf, Cd-Hf, Co-Hf, Au-Hf, Cu-Hf, Fe-Hf, Ga-Hf, Hf-Hg, Hf-In, Hf-Ir, and Hf-Mg alloys.

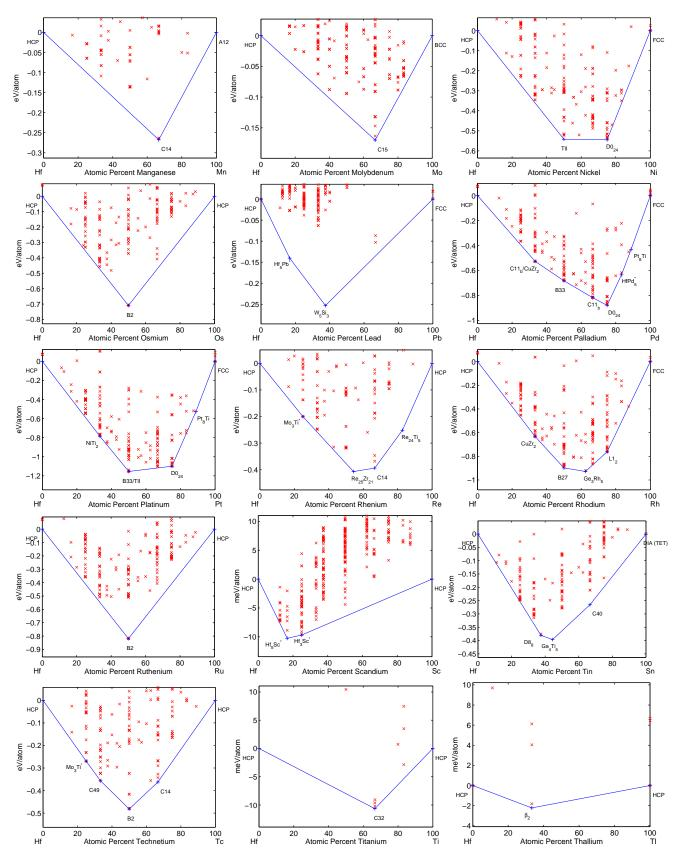


FIG. 2: Formation enthalpies of Hf-Mn, Hf-Mo, Hf-Ni, Hf-Os, Hf-Pb, Hf-Pd, Hf-Pt, Hf-Re, Hf-Rh, Hf-Ru, Hf-Sc, Hf-Sn, Hf-Tc, Hf-Ti, and Hf-Tl alloys.

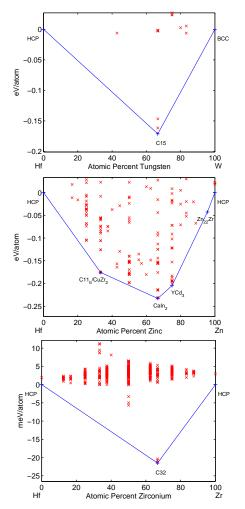


FIG. 3: Formation enthalpies of Hf-W, Hf-Zn, and Hf-Zr alloys.

Following these findings we carried out a more extensive HT search for additional stable structures in these six binary systems. This search included 137 fcc structures with up to six atoms per cell, 137 bcc structures with up to six atoms per cell and 333 hcp structures with up to eight atoms per cell (enumerated in Ref. 47). This search found lower energy structures in the Hf-Sc system but failed to improve on the findings of the smaller set search in the other five systems. This demonstrates the efficiency and reliability of the HT approach in finding phase-stability in binary systems, using a search base of about 200 structures per system. More extensive searches, on larger sets of derivative structures, seem to be useful only in cases where both elements and their compounds share a common parent lattice.

In contrast to the preceding examples, our calculations predict phase-separation in the Hf-V system, for which the compound HfV₂ has been reported at high temperatures (1000-1550 °C) [43, 44]. Calculations of possible structures of this compound show that the lowest energies, all positive, are obtained for C14, C36 and C15 in that order, whereas the structure reported in the literature is C15 [44]. This is in agreement with the calculation in Ref. 24 that also found C14 as the lowest energy structure of these three Laves phases for HfV₂. The compound HfV_2 reported in the literature is therefore unstable at low temperatures. The discrepancy between the computational result of C14 as the minimum energy structure (Hf atoms on the sites of a hexagonal diamond structure) and the observed high temperature C15 phase (Hf on the sites of a diamond structure) may be due to vibrational stabilization at high temperature. In fact, C15 is only 24 meV/atom above C14, and given that entropic differences between structures can be of the order of $0.1-1.0k_B$ per atom [50], very small energy differences between the experimentally observed structure and our ab initio results could be reversed at elevated temperature. The phenomenon is common, e.g. in Ref. 51 the vibrational entropy difference is shown to stabilize the θ -Al₂Cu (C16) phase over the competing Al₂Cu- θ' phase (distortion of θ_c -C1), which has the lowest energy and is, therefore, stable at low temperatures.

In agreement with experimental data, all the other transition metals, from columns VIB to IIB of the periodic table, have stable compounds with hafnium at low temperatures. The situation is especially simple for the VIB metals, chromium, molybdenum and tungsten, for which the calculations confirm the existence of a single compound HfM_2 with a C15 structure. Other Hf-Mo compounds for which *ab initio* calculations have been previously performed [20] are shown to be unstable. The Hf-Hg system also exhibits a single compound, Hf_2Hg , where the calculations confirm that the reported structures $C11_b$ [43] and $CuZr_2$ [44] are degenerate.

The calculations for the Fe-Hf system show the existence of a stable compound Fe₂Hf with a C15 structure, and the C14 structure just slightly less stable (14 meV/atom). This is consistent with the literature where the two structures have been reported [44] at temperatures above 600°C. However, in contrast to the available experimental data, the calculation shows that the compounds FeHF (B2 structure) and Fe_5Hf (C15_b) are also stable whereas the FeHf₂ compound, reported with a NiTi₂ structure, is unstable at low temperatures. Its formation energy is 35 meV/atom higher than the tie line $FeHf(B2) \leftrightarrow Hf(A3)$ and thus could decompose at temperatures lower than 100°C (Fig. 1). A similar behavior is found in the HfMn system where the C14 structure of $HfMn_2$ is found to be stable, with the C36 and C15 structures at slightly higher energies (4 and 5 meV/atom, respectively). The experimentally reported Hf_2Mn compound (NiTi₂ prototype), is again found to be unstable at low temperatures, at 30meV/atom above the $Hf(A3) \leftrightarrow HfMn_2(C14)$ tie line.

In the Hf-Ru and Hf-Os systems, a stable B2 structure of HfRu and HfOs is found in agreement with the experiments [44]. The compounds Hf_2Os , $Hf_{54}Os_{17}$ and HfOs₂ reported from experimental data are found to be unstable. No stable structure was found for the HfRu₂ compound, whose existence was suspected in some experiments [44]. In the Hf-Re system ref. [44] reports a $Hf_{21}Re_{25}$ compound (prototype $Re_{25}Zr_{21}$) whereas ref. [43] reports a HfRe compound of unspecified prototype. Our calculations confirm the existence of the $Hf_{21}Re_{25}$ compound but find no stable structure for HfRh. The lowest HfRh structure, B2, lies approximately 50meV/atom above the convex hull (Table I and Fig. 2). For the Co-Hf system, our calculations confirm the existence of the stable compounds Co_2Hf , CoHf and CoHf₂ at low temperatures, albeit with structures different from those reported in experiments. The reported Ni₇Zr₂ structure of Co₇Hf₂ lies above the convex hull (Table I and Fig. 1).

The Cu-Hf system is the only transition metal-hafnium system previously studied by *ab initio* methods, also using the VASP software but with different potentials than in our study (Vanderbilt-type ultrasoft pseudopotentials) [37]. 28 different compound structures have been calculated, of which four, Cu₅Hf, Cu₈Hf₃, Cu₁₀Hf₇ and CuHf₂ were identified as stable. Our calculations also indicate that these four compounds are stable. There is no experimental information about the sructure of Cu_5Hf [44]. We obtain the AuBe₅ structure in agreement with Ref. [37]. The CuZr₂ structure, reported in experiments for $CuHf_2$ [44], and not calculated in ref. [37] is degenerate with the reported $C11_b$ structure. The ground state convex hull is asymmetric and skewed towards the Cu side, in agreement with the general conclusions of Ref. [37] (Fig. 1). The Al-Hf system was studied using the same methodology [35]. The convex hull in this case is defined by four compounds $Al_3Hf(D0_{23})$, $Al_2Hf(C14)$, $Al_3Hf_4(Al_3Zr_4)$ and $AlHf_3(L1_2)$, with $Al_3Hf_2(Al_3Zr_2)$ and AlHf(B33) slightly above the convex hull. Our calculations reproduce these results and show in addition that the AlHf structure TII, reported in the experimental data but not studied in Ref. [35], is degenerate with B33. Other compounds reported for this system [44] are found to be significantly above the convex hull and should therefore be unstable at low temperatures (see Table I and Fig. 1).

Our HT study uncovers a few compounds on which no data is available in the experimental literature [43, 44] in the binary systems of Hf with Au, Bi, In, Pd, Pt, Re, and Tc. A few reported compounds are found to lie above the convex hull of their respective systems (Hf with Be, Ga, Ni and Sn) and are thus predicted to be unstable at low temperatures. (Table I)

In most cases where two structures are reported in the experimental literature, the calculations show that they are indeed degenerate or the energy differences are small, 30 meV/atom or less (square parentheses in Table I). In only two cases these structures differ considerably. The B2 structure of HfPt is 165meV/atom higher than the degenerate B33/TII groundstate. No phase diagram is available for the Hf-Pt system, but the experimenatal data indicates that the B2 structure might have been observed in a non-stoichiometric mixture [43]. The calculations seem to provide an indirect confirmation of this observation, showing that B2 is not a stable structure of the stoichiometric mixture. The Th₂Ni₁₇ structure of Be₁₇Hf₂ is 485meV/atom higher than the Th₂Zn₁₇ groundstate (sometimes also denoted as Be₁₇Nb₂ [43, 44]). As discussed in Ref. 43, it has not been determined whether Be₁₇Hf₂ consists of both forms or just one of them. The large energy difference obtained in our calculations indicates that one structure is much more likely than the other and the compound should consist exclusively of the Th₂Zr₁₇ prototype.

In conclusion, a systematic and comprehensive ab *initio* study of phase stability is carried out for the hafnium intermetallic systems. The total energies of about 200 intermetallic compounds have been calculated for 44 hafnium-metal systems and some interesting deviations from published experimental data were found. In particular, the calculations predict the existence of stable compounds in six hafnium intermetallic systems previously believed to be phase-separating. On the Pettifor chemical scale, three of these are isolated phaseseparating systems in a cluster of compound-forming ones, and the discrepency is likely due to lack of experimental data. Hence, these predictions nicely complement the trend indicated by the empirical scale. A few new compounds are predicted in binary systems of Hf and other metals, and some compounds reported in the literature are shown to be unstable at low temperatures.

A detailed understanding of Hf alloys is crucial for a better realization of its potential as an alloying agent in currently available applications and in developing new ones. The picture of Hf alloys that emerges from this study is quite different from that depicted by current experimental data. It should be emphasized that we consider the alloys to be in thermodynamical equilibrium, which can be difficult to reach at low temperatures due to slow kinetics. At higher temperatures, configurational disorder and vibrational entropic promotion might destabilize the predicted compounds. The theoretical predictions presented here should therefore motivate research for their experimental validation and provide useful guidance to future studies of these alloys.

We thank Wahyu Setyawan and Mike Mehl for fruitful discussions. Research supported by ONR (Grants N00014-07-1-0878, N00014-07-1-1085, N00014-09-1-0921) and NSF (DMR-0639822, DMR-0650406). We thank the Teragrid Partnership (Texas advanced Computing Center, TACC, MCA-07S005) and the Fulton Supercomputing Laboratory at Brigham Young University for computational support.

System	$\mathrm{Hf}_3\mathrm{Sc}^\star$	Hf_5Sc^{\star}	$\operatorname{BiHf}_2^{\star}$	Mo_3Ti^{\star}	$\mathrm{Hf}_{5}\mathrm{Pb}^{\star}$	$HfPd_5^{\star}$
Superlattice	HCP A_6B_2	HCP A_5B_1	HCP A_2B_4	BCC AB_3	FCC A_5B_1	none
				[4]		
Lattice	Orthorhombic	Hexagonal	Monoclinic	Orthorhombic	Tetragonal	Orthorhombic
Space Group	Cmcm #63	$P\bar{6}2m \ #189$	C2/m # 12	Immm $\#71$	P4/mmm~#123	Cmmm $#65$
Pearson symbol	oC16	hP6	mC12	oI8	tP6	oC12
Primitive						
vectors (cart.)						
\mathbf{a}_1/\mathbf{a}	(2, 0, 0)	$(3/2, \sqrt{3}/2, 0)$	(-1, 0, 0)	(3/2, 1/2, -1/2)	(1/2, 1/2, 0)	(-2.01059, 5.93236, 0)
\mathbf{a}_2/a	$(1, \sqrt{3}, 0)$	$(3/2, 3\sqrt{3}/2, 0)$	$(1/2, \sqrt{3}/2, \sqrt{8/3})$	(1/2, 3/2, 1/2)	(0, 3, 3)	(-2.01059, -5.93236, 0)
\mathbf{a}_3/a	$(0, 0, \sqrt{8/3})$	$(0, 0, \sqrt{8/3})$	$(0, \sqrt{3}, -\sqrt{8/3})$	(-1/2, -3/2, 1/2)	(1/2, 5/2, 3)	(0, 0, 4.02718)
Atomic						
positions (fract.)						
A 1	(0, 0, 0)	(0,0,0)	(0, 0, 0)	(0,0,0)	(0, 0, 0)	(0.02752, 0.97247, 0)
A 2	(0, 1/2, 0)	(0, 1/3, 0)	(7/18, 7/95/18)	-	(0, 1/6, 0)	-
A 3	(1/2, 0, 0)	(0, 2/3, 0)	-	-	(0, 1/3, 0)	-
A 4	(1/6, 1/6, 1/2)	(1/3, 0, 1/2)	-	-	(0, 1/2, 0)	-
A 5	$\left(1/6, 2/3, 1/2\right)$	(1/3, 1/3, 1/2)	-	-	(0, 2/3, 0)	-
A6	$\left(2/3,1/6,1/2\right)$	-	-	-	-	-
B 1	(1/2, 1/2, 0)	(1/3, 2/3, 1/2)	(1/3, 2/3, 2/3)	(1/4, 3/4, 1/2)	(0, 5/6, 0)	$\left(0.19430, 0.80569, 0.5\right)$
$\mathbf{B}2$	(2/3, 2/3, 1/2)	—	(2/3, 1/3, 1/3)	(1/2, 1/2, 0)	-	(0.36452, 0.63547, 0)
B 3	—	—	(13/18, 4/9, 17/18)	(3/4, 1/4, 1/2)	-	$\left(0.52795, 0.47204, 0.5\right)$
$\mathbf{B}4$	-	—	(1/18, 1/9, 11/18)	—	-	(0.69061, 0.30938, 0)
B 5	-	_	-	-	-	(0.86173, 0.13826, 0.5)
AFLOW label	"471"	"473"	"475"	"81"	"477"	"479"
[39]						

TABLE II: Geometry of new prototypes in our study. Positions are given as unrelaxed positions in the parent lattice.

- G. H. Jóhannesson, T. Bligaard, A. V. Ruban, H. L. Skriver, K. W. Jacobsen, and J. K. Nørskov, Phys. Rev. Lett. 88, 255506 (2002).
- [2] D. P. Stucke and V. H. Crespi, Nano Lett. 3, 1183 (2003).
- [3] S. Curtarolo, D. Morgan, K. Persson, J. Rodgers, and G. Ceder, Phys. Rev. Lett. **91**, 135503 (2003).
- [4] S. Curtarolo, D. Morgan, and G. Ceder, Calphad 29, 163 (2005).
- [5] C. C. Fischer, K. J. Tibbetts, D. Morgan, and G. Ceder, Nature Materials 5, 641 (2006).
- [6] G. J. Lewis, J. W. A. Sachtler, J. J. Low, D. A. Lesch, S. A. Faheem, P. M. Dosek, L. M. Knight, L. Halloran, C. M. Jensen, J. Yang, et al., J. Alloys Compound. 446-447, 355 (2007).
- [7] V. Ozolins, E. H. Majzoub, and C. Wolverton, Phys. Rev. Lett. 100, 135501 (2008).
- [8] C.Ortiz, O. Eriksson, and M. Klintenberg, Comput. Mater. Sci. 44, 1042 (2009).
- [9] S. D. Cramer and B. S. Covino, eds., ASM Handbook, vol. 13B (ASM International, Metals Park, Ohio, 2005), 10th ed.
- [10] J. Wallenius and D. Westlen, Ann. Nucl. Energy 35, 60 (2008).
- [11] R. H. Nielsen, in Ullman's Encyclopedia of Industrial Chemistry (VCH Verlagsgesellschaft mbH, 1989), vol. A12, pp. 559–569.

- [12] J. A. Davidson, Titanium molybdenum hafnium alloys for medical implants and devices, US Patent 5954724 (Sept.21, 1999).
- [13] X. L. Meng, Y. D. Fu, W. Cai, Q. F. Li, and L. C. Zhao, Phil. Mag. Lett. 89, 431 (2009).
- [14] M. T. Fernandes, Aluminum-magnesium-scandium alloys with hafnium, WO/2001/012868 (World Intelectual Property Organization, 2001).
- [15] A. Baudry, P. Boyer, L. P. Ferreira, S. W. Harris, S. Miraglia, and L. Pontonnier, J. Phys.: Conden. Matt. 4, 5025 (1992).
- [16] A. Callegari, P. Jamison, E. Carrier, S. Zafar, E. Gusev, V. Narayanan, C. D'Emic, D. Lacey, F. M. Feely, R. Jammy, et al., in *Electron Devices Meeting*, 2004. *IEDM Technical Digest. IEEE International* (IEEE, Piscataway, NJ, 2004), pp. 825–828.
- [17] C. A. Pignedoli, A. Curioni, and W. Andreoni, Phys. Rev. Lett. 98, 037602 (2007).
- [18] J. L. Zhang and J. E. Evetts, J. Mater. Sci. 29, 778 (1994).
- [19] G. Ghosh, A. van de Walle, M. Asta, and G. B. Olson, Calphad 26, 491 (2002).
- [20] L. T. Kong and B. X. Liu, J. Phys. Soc. Japan 74, 1766 (2005).
- [21] X. Q. Chen, W. Wolf, R. Podloucky, and P. Rogl, Phys. Rev. B 71, 174101 (2005).
- [22] J. Belosević-Cavor, V. Koteski, N. Novakovic, G. Concas,

F. Congiu, and G. Spano, Eur. Phys. J. B 50, 425 (2006).

- [23] C. Zhang, Z. Zhang, S. Wang, H. Li, J. Dong, N. Xing, Y. Guo, and W. Li, J. Alloys Compound. 448, 53 (2008).
- [24] A. Ormeci, F. Chu, J. m. Wills, T. E. Mitchell, R. C. Albers, D. J. Thoma, and S. P. Chen, Phys. Rev. B 54, 12753 (1996).
- [25] X. Q. Chen, W. Wolf, R. Podloucky, and P. Rogl, J. Alloys Compound. 383, 228 (2004).
- [26] M. V. Lalić, Z. S. Popović, and F. R.Vukajlović, J. Phys.: Conden. Matt. 11, 2513 (1999).
- [27] J. Belosević-Cavor, V. Koteski, G. Concas, B. Cekic, N. Novakovic, and G. Spano, J. Phys. Chem. Solids 66, 1815 (2005).
- [28] B. Cekić, N. Ivanović, V. Koteski, S. Koicki, and M. Manasijević, J. Phys.: Conden. Matt. 16, 3015 (2004).
- [29] X. Hao, Z. Wu, Y. Xu, D. Zhou, X. Liu, and J. Meng, J. Phys.: Conden. Matt. 19, 196212 (2007).
- [30] I. R. Shein and A. L.Ivanovskii, J. Phys.: Conden. Matt. 20, 415218 (2008).
- [31] X. Zhang, X. Luo, J. Han, J. Li, and W. Han, Comp. Mat. Sci. 44, 411 (2008).
- [32] M. V. Lalić, B. Cekić, Z. S. Popović, and F. R.Vukajlović, J. Phys.: Conden. Matt. 10, 6285 (1998).
- [33] M. W. Oh, B. S. Kima, S. D. Park, D. M. Weeb, and H. W. Lee, Solid State Comm. 146, 454 (2008).
- [34] X. Q. Chen and R. Podloucky, Calphad **30**, 266 (2006).
- [35] G. Ghosh and M. Asta, Acta Mat. 53, 3225 (2005).
- [36] G. Ghosh, A. van de Walle, and M. Asta, Acta Mat. 56, 3202 (2008).
- [37] G. Ghosh, Acta Mat. 55, 3347 (2007).
- [38] D. Morgan, G. Ceder, and S. Curtarolo, Meas. Sci. Tech-

nolog. 16, 296 (2005).

- [39] S. Curtarolo, G. L. W. Hart, W. Setyawan, R. V. Chepulskii, O. Levy, and D. Morgan, "AFLOW: software for high-throughput calculation of material properties", http://materials.duke.edu/aflow.html (2009).
- [40] G. Kresse and J. Hafner, Phys. Rev. B 47, 558 (1993).
- [41] P. E. Blochl, Phys. Rev. B 50, 17953 (1994).
- [42] J. P. Perdew, K. Burke, and M. Ernzerhof, Phys. Rev. Lett. 77, 3865 (1996).
- [43] T. B. Massalski, H. Okamoto, P. R. Subramanian, and L. Kacprzak, eds., *Binary alloy phase diagrams* (American Society for Metals, 1990).
- [44] P. Villars, M. Berndt, K. Brandenburg, K. Cenzual, J. Daams, F. Hulliger, T. Massalski, H. Okamoto, K. Osaki, A. Prince, et al., Journal of Alloys and Compounds 367, 293 (2004).
- [45] A. N. Kolmogorov and S. Curtarolo, Phys. Rev. B 73, 180501(R) (2006).
- [46] A. N. Kolmogorov and S. Curtarolo, Phys. Rev. B 74, 224507 (2006).
- [47] G. L. W. Hart and R. W. Forcade, Phys. Rev. B 77, 224115 (2008).
- [48] D. G. Pettifor, Sol. State Commun. **51**, 31 (1984).
- [49] D. G. Pettifor, J. Phys. C: Solid State Phys. 19, 285 (1986).
- [50] A. van de Walle and G. Ceder, Rev. Mod. Phys. 74, 11 (2002).
- [51] C. Wolverton and V. Ozoliņš, Phys. Rev. Lett. 86, 5518 (2001).