Particle Ratios as a Probe of the QCD Critical Temperature

J. Noronha-Hostler¹²³, H. Ahmad ², J. Noronha ⁴, and C. Greiner²

¹Frankfurt Institute for Advanced Studies (FIAS), Frankfurt am Main, Germany

²Institut für Theoretische Physik, Johann Wolfgang Goethe-Universität, Frankfurt am Main, Germany

³Helmholtz Research School, Frankfurt am Main, Germany and

⁴Department of Physics, Columbia University, 538 West 120th Street, New York, NY 10027, USA

(Dated: September 14, 2021)

We show how the measured particle ratios can be used to provide non-trivial information about the critical temperature of the QCD phase transition. This is obtained by including the effects of highly massive Hagedorn resonances on statistical models, which are used to describe hadronic yields. The inclusion of Hagedorn states creates a dependence of the thermal fits on the Hagedorn temperature, T_H , which is assumed to be equal to T_c , and leads to an overall improvement of thermal fits. We find that for Au+Au collisions at RHIC at $\sqrt{s_{NN}} = 200$ GeV the best square fit measure, χ^2 , occurs at $T_c \sim 176$ MeV and produces a chemical freeze-out temperature of 172.6 MeV and a baryon chemical potential of 39.7 MeV.

I. INTRODUCTION

Lattice QCD is the main non-perturbative theoretical tool used to probe bulk thermodynamics quantities of QCD such as its pressure, entropy density, and the speed of sound. The QCD phase transition at vanishing baryonic chemical potential is a (rapid) crossover where the thermodynamic quantities vary significantly near a critical temperature, whose value lies between 170 - 200 MeV. In fact, according to the Bielefeld-BNL/RIKEN-Columbia collaboration (RBC-Bielefeld) the critical temperature is around $T_c = 196 \text{ MeV}$ [1] (although recently it has been concluded that the range could be $T_c = 180 - 200 \text{ MeV}$ [2]) whereas the Budapest/Marseille/Wuppertal (BMW) collaboration has found a lower value $T_c = 176 \text{ MeV}$ [3]. Because the value of the critical temperature is vital to many phenomenological models of QCD, it is clearly important to find experimentally driven signals able to distinguish between these two critical temperature regions. We shall show in this Letter that thermal fits for the measured particle ratios in Au+Au collisions at $\sqrt{s_{NN}} = 200 \text{ GeV}$ at RHIC can be used to determine the critical temperature of the QCD phase transition at nonzero baryonic chemical potential as long as effects from highly massive Hagedorn resonances are included.

Thermal fits computed within statistical models are normally used to reproduce hadron yield ratios in heavy ion collisions [4, 5, 6, 7, 8, 9]. Thermal models computed at AGS, SIS, SPS, and RHIC energies can be used to construct a chemical freeze-out line in the QCD phase diagram [10]. For Au+Au collisions at RHIC at $\sqrt{s_{NN}}=200$ GeV, specifically, estimates for the chemical freeze-out temperature and baryon chemical potential range from $T_{ch}=155-169$ MeV and $\mu_b=20-30$ MeV [7, 8, 9].

Originally, it was thought that the chemical freezeout temperature and the critical temperature coincided. However, recent lattice results indicate a higher critical temperature, which leads to a difference of $\Delta T = 7-45$ MeV between T_c and T_{ch} . At SPS this difference was explained by allowing hadrons, especially exotic antibaryonic states, to be "born" out of chemical equilibrium at T_c and reach chemical equilibrium through multimesonic collisions [12, 13] because chemical equilibration times of binary collisions are too long [14]. At RHIC, multi-mesonic collisions are no longer adequate to explain chemical equilibration times [15, 16] and this has led some to believe that hadrons are "born" in chemical equilibrium [17, 18]. A way out of this scenario involving an overpopulation of pions and kaons has been suggested in [19]. Another solution that has provided very promising results is the inclusion of Hagedorn states, which are heavy resonances with an exponentially growing mass spectrum [20] that open up the phase space and help drive hadrons quickly into chemical equilibrium [21, 22, 23, 24]. When a reaction of the form $n\pi \leftrightarrow HS \leftrightarrow n\pi + X\bar{X}$ is used where $X\bar{X} = p\bar{p}, KK$, or $\Lambda\bar{\Lambda}$, hadrons are able to reach chemical equilibrium at about $T_{ch} \approx 160 \text{ MeV} [22, 23]$ using various lattice critical temperatures [23]. Moreover, it was shown that the K/π and $(B+B)/\pi$ ratios, where B=p+n, match RHIC data well [22].

Not only have Hagedorn states provided a mechanism for explaining the temperature difference between T_c and T_{ch} , but they have also been used to find a low η/s in the hadron gas phase [25], which nears the string theory bound $\eta/s = 1/(4\pi)$ [26]. Calculations of the trace anomaly including Hagedorn states also fits recent lattice results well and correctly describe the minimum of c_s^2 near the phase transition found on the lattice [25]. Furthermore, estimates for the bulk viscosity including Hagedorn states in the hadron gas phase indicate that ζ/s increases near T_c , which agrees with the general analysis done in [27].

Although Hagedorn's idea of an exponentially growing mass spectrum originated in the late 1960's, recent experimental results maintain an exponential mass spectrum albeit with a higher T_c [28]. Moreover, it has been recently shown in [29] that a Hagedorn spectrum does appear in QCD with a large number of colors. Moreover, thoughts on observing Hagedorn states in experiments

are given in [30] and their usage as a thermostat in [31]. A possible method for describing the cross sections of Hagedorn states was derived in [32].

Since Hagedorn states have been shown to affect the chemical equilibration times, thermodynamic properties, and transport coefficients of hadron resonance gases close to T_c it is natural to expect that they may also be relevant in the thermal description of particle ratios. Moreover, because Hagedorn states are dependent on the limiting Hagedorn temperature $T_H = T_c$, a relationship between the chemical freeze-out temperature and the critical temperature can be found by including Hagedorn states in thermal fits. This uniquely gives us the ability to distinguish between different critical temperature regions depending on the quality of the fit obtained using the statistical model.

II. MODEL

In this paper we use a grand-canonical model to describe the particle densities from which we can calculate the corresponding ratios as described in detail in [5]. We do not include any strangeness suppression factor or, in other words, we assume $\gamma_s = 1$. In order to calculate the baryonic chemical potential μ_b and the strange chemical potential μ_s we use the following conservation relation

$$0 = \frac{\sum_{i} n_i S_i}{\sum_{i} n_i B_i}, \tag{1}$$

which means that the total strangeness per baryon number is held at zero. There n_i is the density of the i^{th} particle that has a corresponding baryon number B_i and strangeness S_i .

Hagedorn states are included in our hadron resonance gas model via the exponentially increasing density of states

$$\rho(M) = \int_{M_0}^{M} \frac{A}{\left[m^2 + m_r^2\right]^{\frac{5}{4}}} e^{\frac{m}{T_H}} dm, \tag{2}$$

which follows from Hagedorn's original idea that you have an exponentially growing mass spectrum that has a limiting temperature, T_H . Close to T_H the Hagedorn states become increasingly relevant and heavier resonances are "formed" the closer you get to T_H . We use the particles from the particle date group up until $M_0 = 2$ GeV and then we use Hagedorn states above 2 GeV. Additionally, A is the Hagedorn state "degeneracy", M is the maximum mass, and $m_T = 500$ MeV, which is taken from [20, 28].

In this paper we use two different scenarios regarding T_H . First we assume that $T_H = T_c$, and then we consider the two different different lattice results for T_c : $T_c = 196$ MeV [1] and $T_c = 176$ MeV [3]. Futhermore, we take into account effects from repulsive interactions between the hadrons [33, 34] via the following excluded-volume

corrections [33]:

$$T = \frac{T^*}{1 - \frac{p_{pt}(T^*, \mu_b^*)}{4B}}$$

$$\mu_b = \frac{\mu_b^*}{1 - \frac{p_{pt}(T^*, \mu_b^*)}{4B}}$$

$$p_{xv}(T, \mu_b) = \frac{p_{pt}(T^*, \mu_b^*)}{1 - \frac{p_{pt}(T^*, \mu_b^*)}{4B}}$$

$$\varepsilon_{xv}(T, \mu_b) = \frac{\varepsilon_{pt}(T^*, \mu_b^*)}{1 + \frac{\varepsilon_{pt}(T^*, \mu_b^*)}{4B}}$$

$$n_{xv}(T, \mu_b) = \frac{n_{pt}(T^*, \mu_b^*)}{1 + \frac{\varepsilon_{pt}(T^*, \mu_b^*)}{4B}}.$$
(3)

Note that the system's temperature T, baryonic chemical potential μ_b as well as the thermodynamic functions (after volume corrections) are defined in terms of the quantities computed in the point particle (subscript pt) approximation (i.e., no volume corrections). Note that B is equivalent to an effective MIT bag constant and is taken as a parameter in our model.

In order to find the maximum M Hagedorn state masses and the degeneracy A, we fit our model to the thermodynamic properties of the lattice at zero chemical potential $\mu_b=0$. In the RBC-Bielefeld collaboration the thermodynamical properties are derived from $\varepsilon-3p$, which is what we fit in order to obtain the parameters for the Hagedorn states. In this case we set $T_H=196~{\rm MeV}$ and $A=0.5~{\rm GeV}^{3/2}$ and obtain $M=20~{\rm GeV}$ and $B=(340~{\rm MeV})^4$. For the BMW collaboration the energy density is fitted and we fix $T_H=176~{\rm MeV}$ and $A=0.5~{\rm GeV}^{3/2}$ and obtain $M=15~{\rm GeV}$ and $B=(250~{\rm MeV})^4$. Additionally, a discretized version of the resonance spectrum is considered, which is separated into mass bins of 100 MeV. Only mesonic, non-strange Hagedorn states are considered in our calculations.

In our model we do not just consider the direct number of hadrons but also the indirect number that comes from other resonances. For example, for pions we consider also the contribution from resonances such as ρ 's, ω 's etc. The number of indirect hadrons can be calculated from the branching ratios for each individual species in the particle data book [35]. Moreover, there is also a contribution from the Hagedorn states to the total number of pions, kaons, and so on as described in [22, 23]. Thus the total number of "effective" pions can be described by

$$\tilde{N}_{\pi} = N_{\pi} + \sum_{i} N_{i} \langle n_{i} \rangle \tag{4}$$

whereas the total number of "effective" protons, kaons, or lambdas (generalized as X) can be described by

$$\tilde{N}_X = N_X + \sum_i N_i \langle X_i \rangle \tag{5}$$

where $\langle X \rangle$ is the average number of X = p's, K's, or Λ 's. Here N is the total number of each species and $\langle n_i \rangle$ is the average number of pions that each Hagedorn state decays into.

To determine $\langle X \rangle$ we use the multiplicities in Fig. 2 of Ref. [21] from the microcanonical model in [36] such that

$$p = 0.058 m_i - 0.10$$

$$K^+ = 0.075 m_i + 0.047$$

$$\Lambda = 0.04 m_i - 0.07.$$
(6)

Clearly, they are all dependent on the mass of the i^{th} Hagedorn state. Of course, in principle, the branching ratios of potential Hagedorn states are not known. Future measurements of high exotic hadronic resonances can be used to obtain these ratios in the future. Following the principle of (maximum) missing information, we assume here that the branching ratios can be obtained from a microcanonical calculation. Such a description is, for instance, also appropriate for describing the annihilation of p and anti-p.

In order to get an idea of the quality of the thermal fits, we define χ^2 as

$$\chi^2 = \sum_i \frac{\left(R_i^{exp} - R_i^{therm}\right)^2}{\sigma_i^2} \tag{7}$$

where R_i^{therm} is our ratio of hadron yields calculated within our thermal model whereas R_i^{exp} is the experimentally measured value of the hadron yield with its corresponding error σ_i^2 . In this paper we look at only the experimental values at mid-rapidity and we used only the systematic error given by each respective experiment. We vary the temperature and μ_b according to the conservation laws in Eq. (1), in order to get the smallest χ^2 . We use the experimental data from both STAR [37] and PHENIX [38] for Au+Au collisions at RHIC at $\sqrt{s_{NN}}$ =200 GeV. Specifically, we observe the ratios: π^{-}/π^{+} , \bar{p}/p , K^{-}/K^{+} , K^{+}/π^{+} , p/π^{+} , and $(\Lambda + \bar{\Lambda})/\pi^{+}$. All of which are calculated by STAR [37]. However, only π^{-}/π^{+} , \bar{p}/p , K^{-}/K^{+} , K^{+}/π^{+} , p/π^{+} are given by PHENIX. Because there is such a difference between p/π^+ from PHENIX and STAR we choose only the value from STAR so that we can compare are results to [8] where they also exclude p/π^+ from PHENIX. It should be noted that Ref. [8] includes more ratios than we do such as multi-strange particles and resonances, which are not included in this paper. This is because the purpose of this paper is not to confirm their results, which have already been confirmed in [9], but rather to compare thermal fits that include the contribution of Hagedorn states and those that exclude them.

III. RESULTS

The following results are given for the minimal χ^2 for a given μ_b and T_{ch} . Initially, we found the thermal fit for a hadron gas excluding Hagedorn states, which is shown in Fig. 1. There $T_{ch}=160.4$ MeV, and $\mu_b=22.9$ MeV,

which gave $\chi^2 = 21.2$. Our resulting temperature and baryonic chemical potential are almost identical to that in [8] where $T_{ch} = 160.5$ and $\mu_b = 20$ MeV.

RHIC 200 GeV Au+Au

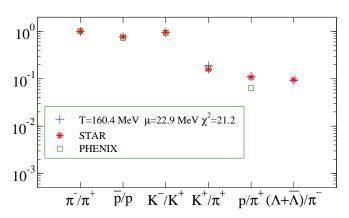


FIG. 1: Thermal fits for Au+Au collisions at RHIC at $\sqrt{s_{NN}}=200$ GeV when no Hagedorn states are present.

The inclusion of Hagedorn states is our primary interest. Starting with the fit for the RBC-Bielefeld collaboration, we obtain $T_{ch}=165.9$ MeV, $\mu_b=25.3$ MeV, and $\chi^2=20.9$, which is shown in Fig. 2. The χ^2 is actually slightly smaller than in Fig. 1. The contributions of the Hagedorn states to the total number of the various species at this temperature and chemical potential are shown in Tab. I.

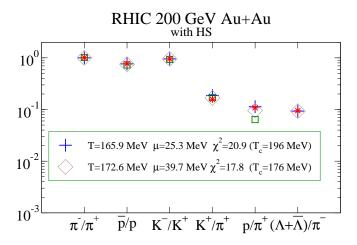


FIG. 2: Thermal fits including Hagedorn states for Au+Au collisions at RHIC at $\sqrt{s_{NN}}=200$ GeV.

When we consider the lattice results from BMW, which are at the lower end of the critical temperature spectrum where $T_c=176$ MeV, we find $T_{ch}=172.6$ MeV, $\mu_b=39.7$ MeV, and $\chi^2=17.8$. The lower critical temperature seems to have a significant impact on the thermal fit. The lower χ^2 is due to the larger contribution of Hagedorn states at at $T_{ch}=172.6$ MeV, which is much closer to T_c . The contributions of the Hagedorn states to the total

$T_c \text{ (MeV)}$	$A (\mathrm{GeV}^{3/2})$	M (GeV)	π 's	K's	p's	Λ 's
176	0.5		48.5%			
196	0.5	20	11.2%	10.5%	4.7%	6.2%
176	0.5	30	48.7%	41.6%	29.1%	41.2%
196	0.5	40	11.2%	10.5%	4.7%	6.2%
176	1.0	15	62.5%	56.0%	40.6%	53.4%
196	1.0	20	44.0%	38.9%	21.9%	30.3%

TABLE I: Contribution of the Hagedorn states to the total number of hadron species.

number of the various species at this temperature and chemical potential are about 30-50% as shown in Tab. I.

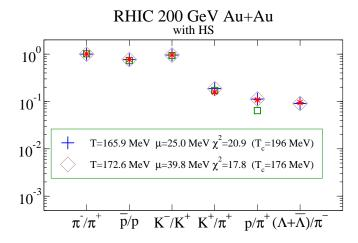


FIG. 3: Thermal fits including Hagedorn states for Au+Au collisions at RHIC at $\sqrt{s_{NN}}=200$ GeV when the maximum mass of the Hagedorn states is doubled.

The difference in the χ^2 's for BMW and RBC-Bielefeld collaboration is directly related to the contribution of Hagedorn states in the model. Because the RBC-Bielefeld critical temperature region is significantly higher than its corresponding chemical freeze-out temperature the contribution of the Hagedorn states is minimal at only 4-11% (see Tab. I.). To further prove this point we can vary the parameters that define the influence of Hagedorn states in the model. If, for instance, we double the maximum mass we see in Fig. 3 that our thermal fits are not affected. This effect arises the true limiting temperature after volume corrections is larger than the critical temperature [25]. The effects of changing the maximum mass are only seen at temperatures larger than the critical temperature, which are not considered in this study.

While the maximum mass does not affect the quality of the fit, the parameter A, which is essentially the degeneracy of the Hagedorn states, does. The results of this are shown in Fig. 4. If we double A then we find that the minimum χ^2 for $T_c=196$ MeV has dropped down to $\chi^2=18.4$, which is only slightly higher than the best fit for $T_c=176$ MeV in Fig. 2. This indicates that at

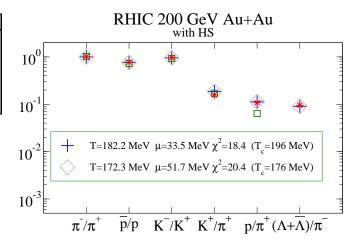


FIG. 4: Thermal fits including Hagedorn states for Au+Au collisions at RHIC at $\sqrt{s_{NN}}=200$ GeV when the degeneracy of the Hagedorn states is doubled.

$T_c \; (\mathrm{MeV})$	$A (\text{GeV}^{3/2})$	M (GeV)	$T_c \; (\mathrm{MeV})$	$\mu_b \; (\mathrm{MeV})$	χ^2
176	0.5	15	172.6	39.7	17.8
196	0.5	20	165.9	25.3	20.9
176	0.5	30	172.6	39.8	17.8
196	0.5	40	165.9	25.0	20.9
176	1.0	15	172.3	51.7	20.4
196	1.0	20	182.2	33.5	18.4

TABLE II: Comparison of the chemical freeze-out temperature, baryonic chemical potential, and χ^2 for various fits including Hagedorn states.

 $T_c=196$ MeV more Hagedorn states would be needed in order to get a better fit. However, we also see that for $T_c=176$ MeV and A=1.0 ${\rm GeV^{3/2}}$ that $\chi^2=20.4$. The reason for this is that there is an overpopulation of Hagedorn states. If we look at the contribution of Hagedorn states to the individual particle species we see that the optimal contribution of Hagedorn states is around $\approx 40\pm10\%$, which is what we get for the fits $T_c=176$ MeV, A=0.5 GeV^{3/2}, M=15 GeV and $T_c=196$ MeV, A=1.0 GeV^{3/2}, M=20 GeV as seen in Tab. I.

A summary of our results is seen in Tab. II. We find that the inclusion of Hagedorn states should not only provide a better fit but they also affect the chemical freeze-out temperature and the baryonic chemical potential. The more mesonic Hagedorn states are present the larger μ_b becomes. Furthermore, our fits also have higher T_{ch} 's than seen in the fit without the effects of Hagedorn states.

IV. CONCLUSIONS

In this paper we assumed that the particle ratios measured in Au+Au collisions at RHIC at $\sqrt{s_{NN}}=200$ GeV admit a purely statistical description at chemical freeze-out. Our results for thermal fits without Hagedorn

states concur well with other thermal fit models [8] where the chemical freeze-out temperature $(T_{ch} = 160.4 \text{ MeV})$ is almost identical and the baryonic chemical potential $(\mu_b = 22.9 \text{ MeV})$ is only slightly larger. The thermal fit with the known particles in the particle data group provides a decent fit with $\chi^2 = 21.2$. However, the inclusion of Hagedorn states provides an even better fit to the experimental data. In fact, we find $\chi^2 = 17.8$, $T_{ch} = 172.6$ MeV, and $\mu_b = 39.7$ MeV for the BMW collaboration while for the RBC-Bielefeld collaboration we obtained $\chi^2=20.9,\,T_{ch}=165.9$ MeV, and $\mu_b=20.9$ MeV. This provides further evidence [22, 23, 24, 25] that Hagedorn states should be included in a description of hadronic matter near T_c . Since the chemical freeze-out temperature was found to increase from 160 MeV to roughly 165 MeV (RBC-Bielefeld) or 172 MeV (BMW) when including Hagedorn states, this exemplifies the degree of uncertainty in extracting chemical freeze-out thermodynamical parameters by means of such thermal analyzes.

Furthermore, because Hagedorn states provide a bridge between the chemical freeze-out temperature and the critical temperature, we were able to make a qualified statement about which critical temperature region is more appropriate according to the quality of the thermal fits. We find that lower critical temperature regions are favored because more Hagedorn states are present close to the chemical freeze-out temperature and that a substantial number of Hagedorn states (i.e. a contribution of about 40% to the total particle numbers) are needed

in order to provide the best fit to the hadron yield ratios.

A lower χ^2 can be obtained for the higher critical temperature region when we double the degeneracy of the Hagedorn states, which would lead to a mismatch between our thermodynamic quantities and those computed on the lattice (recall that the parameters that define the exponential spectrum in this case are obtained by fitting the results of the RBC-Bielefeld collaboration at $\mu_b = 0$). As we can see from Tab. II a change in the parameters even when they are doubled still gives a better fit than the thermal fits without Hagedorn states because a contribution of Hagedorn states as small as 4-11% still contribute enough to lower χ^2 . Therefore, this reconfirms the importance of including Hagedorn states in the hadron gas phase and, consequently, in the computation of thermal fits. Moreover, our results indicate that hadronization and chemical equilibration do not need to occur at the same temperature in order to explain RHIC data.

V. ACKNOWLEDGMENTS

J.N. acknowledges support from US-DOE Nuclear Science Grant No. DE-FG02-93ER40764. This work was supported by the Helmholtz International Center for FAIR within the framework of the LOEWE program (Landes-Offensive zur Entwicklung Wissenschaftlichokonomischer Exzellenz) launched by the State of Hesse.

- M. Cheng et al., Phys. Rev. D 77, 014511 (2008).
- [2] A. Bazavov et al., arXiv:0903.4379 [hep-lat].
- [3] Y. Aokia et al., arXiv:hep-lat/0510084v2.

- A. Kisiel, T. Taluc, W. Broniowski and W. Florkowski, Comput. Phys. Commun. 174, 669 (2006) .
- [5] C. Spieles, H. Stoecker and C. Greiner, Eur. Phys. J. C 2, 351 (1998)

- [6] B. Schenke and C. Greiner, J. Phys. G 30, 597 (2004).
- [7] P. Braun-Munzinger, D. Magestro, K. Redlich and J. Stachel, Phys. Lett. B 518, 41 (2001); W. Florkowski, W. Broniowski and M. Michalec, Acta Phys. Polon. B 33, 761 (2002); W. Broniowski and W. Florkowski, Phys. Rev. C 65, 064905 (2002); M. Kaneta and N. Xu, arXiv:nucl-th/0405068; J. Adams et al. [STAR Collaboration], Nucl. Phys. A 757, 102 (2005).
- [8] A. Andronic, P. Braun-Munzinger and J. Stachel, Nucl. Phys. A 772, 167 (2006).
- [9] J. Manninen and F. Becattini, Phys. Rev. C 78, 054901 (2008).
- [10] P. Braun-Munzinger and J. Stachel, Nucl. Phys. A 638, 3 (1998); J. Cleymans and K. Redlich, Phys. Rev. Lett. 81, 5284 (1998); Phys. Rev. C 60, 054908 (1999); J. Cleymans, J. Phys. G 35, 044017 (2008); J. Cleymans, R. Sahoo, D. K. Srivastava and S. Wheaton, Eur. Phys. J. ST 155, 13 (2008) J. Cleymans, R. Sahoo, D. P. Mahapatra, D. K. Srivastava and S. Wheaton, Phys. Lett. B 660, 172 (2008); J. Cleymans, H. Oeschler, K. Redlich and S. Wheaton, J. Phys. G 32, S165 (2006).
- [11] N. Armesto et al., J. Phys. G 35, 054001 (2008).
- [12] R. Rapp and E. V. Shuryak, Phys. Rev. Lett. 86 (2001) 2980.
- [13] C. Greiner, AIP Conf. Proc. **644**, 337 (2003); Heavy Ion Phys. **14**, 149 (2001); C. Greiner and S. Leupold, J. Phys. G **27**, L95 (2001).
- [14] P. Koch, B. Muller and J. Rafelski, Phys. Rept. 142, 167

^[4] P. Braun-Munzinger, K. Redlich and J. Stachel, arXiv:nucl-th/0304013; P. Braun-Munzinger, J. Stachel, J. P. Wessels and N. Xu, Phys. Lett. B 344, 43 (1995); Phys. Lett. B 365, 1 (1996); J. Cleymans, D. Elliott, A. Keranen and E. Suhonen, Phys. Rev. C 57, 3319 (1998); J. Cleymans, H. Oeschler and K. Redlich, Phys. Rev. C 59, 1663 (1999); R. Averbeck, R. Holzmann, V. Metag and R. S. Simon, Phys. Rev. C 67, 024903 (2003); P. Braun-Munzinger, I. Heppe and J. Stachel, Phys. Lett. B 465, 15 (1999). J. Cleymans, H. Satz, E. Suhonen and D. W. von Oertzen, Phys. Lett. B 242, 111 (1990); J. Cleymans and H. Satz, Z. Phys. C 57, 135 (1993); F. Becattini, M. Gazdzicki and J. Sollfrank, Eur. Phys. J. C 5, 143 (1998); F. Becattini, J. Cleymans, A. Keranen, E. Suhonen and K. Redlich, Phys. Rev. C 64, 024901 (2001); G. Torrieri and J. Rafelski, Phys. Lett. B 509, 239 (2001); G. Torrieri, S. Steinke, W. Broniowski, W. Florkowski, J. Letessier and J. Rafelski, Comput. Phys. Commun. 167, 229 (2005); S. Wheaton and J. Cleymans, Comput. Phys. Commun. 180, 84 (2009):

- (1986).
- [15] J. I. Kapusta and I. Shovkovy, Phys. Rev. C 68 (2003) 014901; J. I. Kapusta, J. Phys. G 30 (2004) S351.
- [16] P. Huovinen and J. I. Kapusta, Phys. Rev. C 69 (2004) 014902.
- [17] R. Stock, Phys. Lett. B 456, 277 (1999).
- [18] U. Heinz and G. Kestin, arXiv:nucl-th/0612105.
- [19] P. Braun-Munzinger, J. Stachel and C. Wetterich, Phys. Lett. B 596 (2004) 61.
- [20] R. Hagedorn, Nuovo Cim. Suppl. 6 311 (1968); Nuovo Cim. Suppl. 3, 147 (1965).
- [21] C. Greiner et al. J. Phys. G 31, S725 (2005).
- [22] J. Noronha-Hostler, C. Greiner and I. A. Shovkovy, Phys. Rev. Lett. 100, 252301 (2008).
- [23] J. Noronha-Hostler, C. Greiner and I. A. Shovkovy, to appear.
- [24] J. Noronha-Hostler, C. Greiner and I. A. Shovkovy, Eur. Phys. J. ST 155, 61 (2008); arXiv:nucl-th/0703079.
- [25] J. Noronha-Hostler, J. Noronha and C. Greiner, arXiv:0811.1571 [nucl-th].
- [26] P. Kovtun, D. T. Son and A. O. Starinets, Phys. Rev. Lett. 94, 111601 (2005).
- [27] D. Kharzeev and K. Tuchin, JHEP **0809**, 093 (2008);
 F. Karsch, D. Kharzeev and K. Tuchin, Phys. Lett. B **663**, 217 (2008).

- [28] W. Broniowski, W. Florkowski and L. Y. Glozman, Phys. Rev. D 70, 117503 (2004).
- [29] T. D. Cohen, arXiv:0901.0494 [hep-th].
- [30] K. A. Bugaev, V. K. Petrov and G. M. Zinovjev, arXiv:0801.4869 [hep-ph]; K. A. Bugaev, V. K. Petrov and G. M. Zinovjev, arXiv:0812.2189 [nucl-th].
- [31] L. G. Moretto, L. Phair, K. A. Bugaev and J. B. Elliott, PoS C POD2006 (2006) 037;
 L. G. Moretto, K. A. Bugaev, J. B. Elliott and L. Phair, arXiv:nucl-th/0601010; arXiv:hep-ph/0511180.
- [32] S. Pal and P. Danielewicz, Phys. Lett. B 627, 55 (2005).
- [33] J. I. Kapusta and K. A. Olive, Nucl. Phys. A 408, 478 (1983).
- [34] D. H. Rischke, M. I. Gorenstein, H. Stoecker and W. Greiner, Z. Phys. C 51, 485 (1991).
- [35] S. Eidelman et al. Phys. Lett. B **592**, 1 (2004).
- [36] F. M. Liu, K. Werner and J. Aichelin, Phys. Rev. C 68 (2003) 024905; F. M. Liu, et. al., J. Phys. G 30 (2004) S589; Phys. Rev. C 69 (2004) 054002.
- [37] O. Y. Barannikova [STAR Collaboration], arXiv:nucl-ex/0403014; J. Adams et al. [STAR Collaboration], Nucl. Phys. A 757, 102 (2005).
- [38] S. S. Adler et al. [PHENIX Collaboration], Phys. Rev. C 69, 034909 (2004).