Energy- and flux-budget turbulence closure model for stably stratified flows. Part II: the role of internal gravity waves

S. S. Zilitinkevich^{1,2,3}, T. Elperin⁴, N. Kleeorin⁴, V. L'vov⁵ and I. Rogachevskii⁴

¹Finnish Meteorological Institute, Helsinki, Finland

²Division of Atmospheric Sciences, University of Helsinki, Finland

³Nansen Environmental and Remote Sensing Centre / Bjerknes Centre for Climate Research, Bergen, Norway

⁴Pearlstone Centre for Aeronautical Engineering Studies, Department of Mechanical Engineering, Ben-Gurion University of the Negev, Beer-Sheva, Israel

⁵Department of Chemical Physics, Weizmann Institute of Science, Israel

Abstract

We advance our prior energy- and flux-budget (EFB) turbulence closure model for the stably stratified atmospheric flows and extend it accounting for additional vertical flux of momentum and additional productions of turbulent kinetic energy (TKE), turbulent potential energy (TPE) and turbulent flux of potential temperature due to large-scale internal gravity waves (IGW). For the stationary, homogeneous regime, the first version of the EFB model disregarding large-scale IGW yielded universal dependencies of the flux Richardson number, turbulent Prandtl number, energy ratios, and normalised vertical fluxes of momentum and heat on the gradient Richardson number, Ri. Due to the large-scale IGW, these dependencies lose their universality. The maximal value of the flux Richardson number (universal constant $\approx 0.2-0.25$ in the no-IGW regime) becomes strongly variable. In the vertically homogeneous stratification, it increases with increasing wave energy and can even exceed 1. In the heterogeneous stratification, when IGW propagate towards stronger stratification, the maximal flux Richardson number decreases with increasing wave energy, reaches zero and then becomes negative. In other words, the vertical flux of potential temperature becomes counter-gradient. IGW also reduce anisotropy of turbulence: in contrast to the mean wind shear, which generates only horizontal TKE, IGW generate both horizontal and vertical TKE. IGW also increase the share of TPE in the turbulent total energy (TTE = TKE + TPE). A well-known effect of IGW is their direct contribution to the vertical transport of momentum. Depending on the direction (downward or upward), IGW either strengthen or weaken the total vertical flux of momentum. Predictions from the proposed model are consistent with available data from atmospheric and laboratory experiments, direct numerical simulations and large-eddy simulations.

Key words: Internal gravity waves (IGW) Stable stratification Turbulence closure Turbulent energies Vertical turbulent fluxes Wave-induced transports

List of Symbols

 $A_z = E_z/E_K$ is the ratio of the vertical turbulent kinetic energy, E_z , to TKE, E_K

 $E = E_K + E_P$ is the total turbulent energy (TTE)

 $E_{K} = \frac{1}{2} \langle u_{i} u_{i} \rangle$ is the turbulent kinetic energy (TKE)

 E_i are the vertical (i = z) and horizontal (i = x, y) components of TKE

 $E_{\theta} = \frac{1}{2} \langle \theta^2 \rangle$ is the "energy" of potential temperature fluctuations

 E_p is the turbulent potential energy (TPE) given by Eq. (25)

 $E_{\rm W}$ is the IGW kinetic energy given by Eq. (16)

 \hat{E}_{z} is the dimensionless vertical TKE given by Eq. (70)

e is the vertical unit vector

 $e_w(\mathbf{k})$ is the energy spectrum of the ensemble of internal gravity waves (IGW) given by Eq. (17)

 $F_i = \langle u_i | \theta \rangle$ is the potential-temperature flux

 F_z is the vertical component of the potential-temperature flux

 F_i^W is the instantaneous potential temperature flux caused by the IGW-turbulence interaction given by Eq. (42)

 F_i^{WW} is F_i^W averaged over the period of IGW, given by Eq. (21)

 F_{θ}^{W} is a scale of the IGW contribution turbulent flux of potential temperature given by Eq. (57)

 \hat{E}_z is the dimensionless vertical potential-temperature flux given by Eq. (70)

 $f = 2\Omega \sin \varphi$ is the Coriolis parameter

G is a "wave-energy parameter" proportional to the normalized IGW kinetic energy, E_w , given by Eq. (50)

g is the acceleration due to gravity

H is the external height scale

 K_M is the eddy viscosity given by Eq. (79)

 K_H is the eddy conductivity given by Eq. (80)

k is the wave vector

 $k_{\alpha} = (k_x, k_y)$ is the horizontal wave vector with $k_h = \pm \sqrt{k_x^2 + k_y^2}$

 $k = \sqrt{k_z^2 + k_h^2}$ is the total wave number

L is the Monin-Obukhov length scale given by Eq. (5)

 L_w is the minimal wave length of the large-scale IGW

 l_z is the vertical turbulent length scale

N is the mean-flow Brunt-Väisälä frequency

P is the pressure

 P_0 is the reference value of P

 P^{W} is the pressure variation caused by IGW

p is the pressure fluctuation caused by turbulence

 $Pr = v/\kappa$ is the Prandtl number

 Pr_{T} is the turbulent Prandtl number given by Eq. (2)

Q is the dimensionless lapse rate given by Eq. (44)

 Q_{ij} are correlations between the pressure and the velocity-shear fluctuations, given by Eqs. (34), (63)

 \mathbf{r} is the radius-vector of the centre of the wave packet

Ri is the gradient Richardson number, Eq. (1)

- Ri_{f} is the flux Richardson number, Eq. (4)
- $\operatorname{Ri}_{f}^{\infty}$ is the limiting value of Ri_{f} in the flow without IGW (universal constant in the homogeneous sheared flow)

 $\operatorname{Ri}_{f}^{\max}$ is the limiting value of Ri_{f} in the presence of IGW (depends on the G and Q)

 $S = |\partial \mathbf{U} / \partial z|$ is the vertical shear of the horizontal mean wind

T is the absolute temperature

 T_0 is the reference value of the absolute temperature

 $t_T = l_z E_z^{-1/2}$ is the turbulent dissipation time scale

 t_{τ} is the effective dissipation time scale

 $\mathbf{V}^{W} = (V_{1}^{W}, V_{2}^{W}, V_{3}^{W})$ is the IGW velocity given by Eqs. (9)-(10)

 $V_0^W(\mathbf{k})$ is the IGW amplitude

 $\mathbf{U} = (U_1, U_2, U_3)$ is the mean wind velocity

u is the turbulent velocity

 Z_0 is the height of the IGW source

 $\beta = g / T_0$ is the buoyancy parameter

 $\gamma = c_p / c_v$ is the specific heats ratio

 ε_K , ε_{θ} , $\varepsilon_i^{(F)}$ and $\varepsilon_{ij}^{(\tau)}$ are the dissipation rates for E_K , E_{θ} , $F_i^{(F)}$ and τ_{ij}

 $\varepsilon_{\alpha_{3(\text{eff})}}$ ($\alpha = 1,2$) are the effective dissipation rates of the vertical turbulent fluxes of momentum

 κ is the temperature conductivity

 μ is the exponent of the energy spectrum of the ensemble of IGW

 ν is the kinematic viscosity

 Φ_{K} , Φ_{θ} and Φ_{F} are the third-order moments representing turbulent fluxes of E_{K} , E_{θ} and F_{i} φ is the latitude

 Π^{W} is the IGW production of TKE given by Eq. (49)

 Π_i^w is the IGW production of the vertical (i = z) and horizontal (i = x, y) components of TKE given by Eqs. (52)-(53)

 Π_{θ}^{W} is the IGW production of E_{θ} given by Eq. (56)

 $\Pi_E^W = \Pi^W + \Pi_\theta^W \beta^2 N^{-2}$ is the IGW production of TTE

 Π_F^W is the IGW production of the flux of potential temperature given by Eq. (58)

- $\Pi^{W}_{\tau\alpha}$ is the IGW production of the non-diagonal components of the Reynolds stresses, $\tau_{\alpha3}$, given by Eq. (61)
- τ_{ii} are the Reynolds stresses characterising the turbulent flux of momentum
- $\tau_{\alpha 3}$ ($\alpha = 1,2$) are the components of the Reynolds stresses characterising the vertical turbulent flux of momentum
- τ is the modulus of (τ_{13}, τ_{23})
- τ_{ii}^{W} are the instantaneous Reynolds stresses caused by IGW, given by Eq. (41)
- τ_{ij}^{WW} are the Reynolds stresses caused by IGW averaged over the period of IGW given by Eqs. (21), (43)
- ρ_0 is the density
- Θ is the potential temperature
- Θ^{W} is the IGW potential temperature given by Eq. (11)
- θ is the turbulent fluctuation of potential temperature
- Ω_i is the Earth's rotation vector parallel to the polar axis
- ω is the frequency of IGW

1. Introduction

Internal gravity waves (IGW) in relation to atmospheric and oceanic turbulence have been a subject of intense research [e.g., monographs: Beer (1974), Gossard and Hooke (1975), Baines (1995), Nappo (2002); and review papers: Garrett and Munk (1979), Fritts and Alexander (2003), Thorpe (2004), Staquet and Sommeria (2002)]. In the atmosphere, IGW are present at scales ranging from meters to kilometers, and are measured by direct probing or remote sensing using radars and lidars (Chimonas, 1999; Fritts and Alexander 2003).

The sources of IGW are: strong wind shears, flows over topography, convective and other localscale motions underlying the stably stratified layer (Wurtele et al., 1996; Fritts and Alexander, 2003), geostrophic adjustment of unbalanced flows in the vicinity of jet streams and frontal systems, and wave-wave interactions (Staquet and Sommeria, 2002; Fritts and Alexander, 2003). The IGW propagation is complicated by variable wind and density profiles causing refraction, reflection, focusing, and ducting.

IGW contribute to the energy and momentum transport, the turbulence production and eventually enhance mixing. The dual nature of fluctuations representing both turbulence and waves in stratified flows has been recognised, e.g., by Jacobitz et al. (2005). The role of waves and the need for their inclusion in turbulence closure models has been discussed by Jin et al. (2003) and Baumert and Peters (2004, 2009). Baumert and Peters (2004) included an additional negative term in the TKE budget equation: the rate of transfer of TKE into potential energy of wave-like motions (highly irregular short internal waves coexisting with turbulent eddies); and postulated that with increasing stability these motions dominate random velocity and buoyancy fluctuations and suppress vertical mixing [see also Umlauf and Burchard (2005)]. Parameterization of mixing

in the deep ocean due to short IGW was considered by Polzin (2004a, 2004b). Finnigan and Einaudi (1981), Einaudi et al. (1984), Finnigan et al. (1984), Finnigan (1988, 1999), Einaudi and Finnigan (1993) analyzed the budgets of the wave kinetic energy and the wave temperature variance. They found significant buoyant production of the wave energy despite the strong static stability and energy transfer from waves to turbulence.

In the present paper we focus on the wave-induced vertical flux of momentum and the generation of turbulent kinetic energy (TKE), turbulent potential energy (TPE) and turbulent flux of potential temperature due to large-scale IGW in the context of an energetically consistent "energy- and flux-budget" (EFB) turbulence closure model for the stably stratified flows (Zilitinkevich et al., 2007, 2008). The model is designed for typical stably stratified atmospheric flows, characterised by the vertical shear $S = |\partial \mathbf{U}/\partial z|$ of the horizontal mean wind $\mathbf{U} = (U_1, U_2, 0)$, and is based on the budget equations for the key second moments: TKE, TPE, and the vertical turbulent fluxes of the momentum and the buoyancy (proportional to the potential temperature). It takes into account the non-gradient correction to the down-gradient formulation for the vertical turbulent flux of buoyancy, and employs the concept of total turbulent energy (TTE = TKE + TPE). It is a model without a critical Richardson number permitting sustenance of turbulence by shear at any gradient Richardson number

$$\operatorname{Ri} = N^2 / S^2 \,. \tag{1}$$

Here, *N* is the Brunt-Väisälä frequency defined as $N^2 = \beta \partial \Theta / \partial z$, Θ is the mean potential temperature, $\beta = g / T_0$ is the buoyancy parameter, *g* is the acceleration of gravity, and T_0 is the reference value of the absolute temperature *T*. For the turbulent Prandtl number, defined as

$$\Pr_T = K_M / K_H, \tag{2}$$

where K_M and K_H are the eddy viscosity and eddy conductivity, the EFB model predicts the asymptotically linear dependence:

$$\Pr_T \propto \operatorname{Ri} \operatorname{at} \operatorname{Ri} \gg 1.$$
 (3)

In terms of the flux Richardson number, Ri_f , and the Obukhov length scale, L, defined as

$$\operatorname{Ri}_{f} = \frac{-\beta F_{z}}{\tau S},\tag{4}$$

$$L = \frac{\tau^{3/2}}{-\beta F_z},\tag{5}$$

where F_z is the vertical turbulent flux of potential temperature, and τ is the modulus of the vertical turbulent flux of momentum, Eq. (3) yields the following asymptotic formulae:

$$\operatorname{Ri}_{f} = \frac{\tau^{1/2}}{SL} \to \operatorname{Ri}_{f}^{\infty} \text{ at } \operatorname{Ri} \to \infty,$$
 (6)

where $\operatorname{Ri}_{f}^{\infty}$ is the maximal flux Richardson number. In the EFB closure, $\operatorname{Ri}_{f}^{\infty}$ is a universal constant ($\operatorname{Ri}_{f}^{\infty} < 1$) to be determined empirically. The model reveals a transitional interval, 0.1 < Ri < 1, separating the two turbulent regimes of essentially different nature: strong turbulence at Ri << 1 and weak turbulence which transports momentum but is much less efficient in transporting heat at Ri > 1.

Alternative new closure models with no Ri-critical also employ the TTE-budget equation but avoid the direct use of the budget equations for turbulent fluxes suggested by Mauritsen et al. (2007), and modification of their prior second-order turbulence closure by Canuto et al. (2008). L'vov et al. (2008) and L'vov and Rudenko (2008) have performed detailed analyses of the budget equations for the Reynolds stresses in the turbulent boundary layer (relevant to the strong turbulence regime) taking into consideration the dissipative effect of the horizontal heat flux explicitly, in contrast to Zilitinkevich et al. (2007) "effective-dissipation approximation". All three budget equations for TKE, TPE and TTE were considered earlier by Canuto and Minotti (1993), Elperin et al. (2002) and Cheng et al. (2002). The third-order vertical transports of TKE and TPE caused by IGW in the two-layer system, comprising the turbulence-dominated atmospheric boundary layer and the IGW-dominated free atmosphere, was included in a simple turbulence closure model by Zilitinkevich (2002).

2. Large-scale IGW in the stably stratified sheared flows

In the present paper we focus on the effect of large-scale IGW on the stably stratified turbulence and do not discuss small-scale IGW. Accordingly, we consider the IGW wavelength / periods much larger than the turbulence spatial / time scales. This allows us to treat the large-scale IGW with respect to turbulence as a kind of mean flows with random phases, and to neglect molecular dissipation of IGW. We also neglect the feedback effect of turbulence on IGW. At the low frequency part of the IGW spectra, we limit our analysis to frequencies essentially exceeding the Coriolis frequency, so that the IGW under consideration are not affected by the Coriolis parameter, $f = 2\Omega \sin \varphi$, where Ω_i is the Earth's rotation vector parallel to the polar axis $(|\Omega_i| \equiv \Omega = 0.76 \cdot 10^{-4} \text{ s}^{-1})$, and φ is the latitude.

The large-scale IGW are characterized by the wave-field velocity, $\mathbf{V}^{W} = (V_{1}^{W}, V_{2}^{W}, V_{3}^{W})$, and potential temperature, Θ^{W} , which satisfy the following equations (in the Boussinesq approximation for incompressible fluid):

$$\frac{\partial \mathbf{V}^{W}}{\partial t} = -\left(\mathbf{U}\cdot\nabla\right)\mathbf{V}^{W} - \nabla\left(\frac{P^{W}}{\rho_{0}}\right) + \beta \Theta^{W}\mathbf{e} - \left(\mathbf{V}^{W}\cdot\nabla\right)\mathbf{V}^{W}, \qquad (7)$$

$$\frac{\partial \Theta^{W}}{\partial t} = -\left(\mathbf{U} \cdot \nabla\right) \Theta^{W} - \frac{1}{\beta} \left(\mathbf{V}^{W} \cdot \mathbf{e}\right) N^{2} - \left(\mathbf{V}^{W} \cdot \nabla\right) \Theta^{W}, \qquad (8)$$

and the conditions of incompressibility: div $\mathbf{V}^W = 0$ and div $\mathbf{U} = 0$. Here, \mathbf{U} is the mean flow velocity, $\beta = g/T_0$ is the buoyancy parameter, $g = 9.81 \text{ m s}^{-1}$ is the acceleration due to gravity, P^W is the pressure caused by IGW, \mathbf{e} is the vertical unit vector, ρ_0 is the density of fluid, N is the Brunt-Väisälä frequency: $N^2 = \beta \partial \Theta / \partial z$, Θ is the potential temperature defined as $\Theta = T(P_0/P)^{1-1/\gamma}$, T is the absolute temperature, T_0 is its reference value, P is the pressure, P_0 is its reference value, and $\gamma = c_p / c_v = 1.41$ is the specific heats ratio.

We do not consider nonlinear wave-wave interactions. Consequently, we neglect in Eqs. (7) and (8) the nonlinear terms $(\mathbf{V}^{W} \cdot \nabla) \mathbf{V}^{W}$ and $(\mathbf{V}^{W} \cdot \nabla) \Theta^{W}$, and apply to Eq. (7) the 'curl' operator to exclude the pressure (P^{W}) term. The solution of the linearised equations (7) and (8) in the Fourier space reads:

$$V_{\alpha}^{W} = -\frac{k_{\alpha} k_{z}}{k_{h}^{2}} V_{0}^{W}(\mathbf{k}) \cos\left(\omega t - \mathbf{k} \cdot \mathbf{r}\right),$$

$$\alpha = 1, 2,$$
(9)

$$V_3^W \equiv V_z^W = V_0^W(\mathbf{k})\cos\left(\omega t - \mathbf{k} \cdot \mathbf{r}\right),\tag{10}$$

$$\Theta^{W} = -\frac{Nk}{\beta k_{h}} V_{0}^{W}(\mathbf{k}) \sin(\omega t - \mathbf{k} \cdot \mathbf{r})$$
(11)

(see, e.g., Turner 1973, Miropolsky 1981, Nappo 2002). Here, **k** is the wave vector; $k_{\alpha} = (k_x, k_y)$ is the horizontal wave vector, so that $k_h = \pm \sqrt{k_x^2 + k_y^2}$; and ω is the frequency of IGW:

$$\omega = \frac{k_h}{k} N + \mathbf{k} \cdot \mathbf{U}, \qquad (12)$$

where $k = \sqrt{k_z^2 + k_h^2}$ is the total wave number. The second term in Eq. (12) is caused by the Doppler shift due to the sheared mean wind velocity $\mathbf{U}(z)$. Equations (9)-(10) satisfy the condition of incompressibility of the wave velocity field.

Propagation of IGW in the stably stratified sheared flows in the approximation of geometrical optics is determined by the following equations in the Hamiltonian form:

$$\frac{\partial \mathbf{r}}{\partial t} = \frac{\partial \omega}{\partial \mathbf{k}},\tag{13}$$

$$\frac{\partial \mathbf{k}}{\partial t} = -\frac{\partial \omega}{\partial \mathbf{r}},\tag{14}$$

where **r** is the radius-vector of the centre of the wave packet, and **k** is the characteristic wavevector (see, e.g., Weinberg 1962). Since the Brunt-Väisälä frequency N(z) and the mean velocity $\mathbf{U}(z)$ are the functions only of the vertical coordinate, z, i.e., the only non-zero spatial derivative in Eq. (14) is $\partial \omega / \partial z$, Eqs. (12) and (14) yield $\mathbf{k}_h = \text{constant}$. For the Hamiltonian system of Eqs. (13)-(14), $d\omega / dt = 0$, and Eq. (12) yields

$$\frac{k_h}{k(z)}N(z) + \mathbf{k}\cdot\left(\mathbf{U}(z) - \mathbf{U}(Z_0)\right) = \frac{k_h}{k_0}N(Z_0), \qquad (15)$$

where Z_0 is the height of the IGW source, $k_0 = k(z = Z_0)$, and $\mathbf{k}_h(z) = \mathbf{k}_h(Z_0)$. We assume that the only source of the IGW is localised at $z = Z_0$ and neglect generation and dissipation of waves during their propagation in the atmosphere.

Equation (15) determining the z-dependence of $k(z) = \sqrt{k_z^2(z) + k_h^2}$ implies that the IGW vertical wave numbers, $k_z(z)$, change when the IGW propagates through the stably stratified sheared flow. For $Z_0 = 0$ (the IGW source is located at the surface), $k_z(z) = \sqrt{k^2(z) - k_h^2}$, and for $Z_0 = H$ (the IGW source is located at the upper boundary of the layer under consideration), $k_z(z) = -\sqrt{k^2(z) - k_h^2}$.

The IGW kinetic energy,

$$E_{W} \equiv \frac{1}{2} \int \left\langle \mathbf{V}_{W}^{2}(\mathbf{k}) \right\rangle_{W} d\mathbf{k} = \frac{1}{4} \int [V_{0}^{W}(\mathbf{k})]^{2} d\mathbf{k}, \qquad (16)$$

is related to the energy spectrum $e_w(\mathbf{k})$ of the ensemble of IGW: $E_w = \int [e_w(\mathbf{k})/2\pi k^2] d\mathbf{k}$, and $\langle ... \rangle_w$ denotes time average over a IGW period. Here, the integration in the **k** space over the angle θ between the axis *z* and the vector **k** is performed:

- from 0 to $\pi/2$ when the IGW source is located at the surface, and
- from $-\pi/2$ to 0, when the IGW source is located at the upper boundary of the layer.

Equations (9), (10) and (16) yield the expression for the wave amplitude: $[V_0^W(\mathbf{k})]^2 = (2k_h^2 / \pi k^4) e_W(\mathbf{k})$. We assume that the energy spectrum of the ensemble of IGW generated at the point Z_0 is isotropic and has the power-law form:

$$e_W(k_0) = (\mu - 1) E_W H^{-(\mu + 1)} k_0^{-\mu}, \qquad (17)$$

where $E_W = \int [e_W(\mathbf{k}_0)/2\pi k_0^2] d\mathbf{k}_0 = \int e_W(k_0) dk_0$. Observations give different values of the exponent μ from 1 to 4 (Fofonoff, 1969; Pochapsky, 1972; Garrett and Munk, 1979; Miropolsky, 1981; Nappo 2002; Fritts and Alexander 2003). The wave vector k_0 varies from H^{-1} to L_W^{-1} , where L_W is the minimal wave length of the large-scale IGW. It is assumed that L_W is much larger than the turbulence length scale but much smaller than the depth of fluid, H.

For simplicity we consider the power-law form, Eq. (17), of the energy spectrum of the ensemble of IGW. This standard assumption is supported by many experiments (e.g., Nappo 2002; Fritts and Alexander 2003; and references therein). Other forms of the energy spectrum would cause only minor changes in coefficients in the theoretical dependencies obtained below (in Sections 4-6) but would not change their form. The exponent μ is a free parameter, which must exceed unity and be less than 4 (see Nappo 2002; Fritts and Alexander 2003; and references therein). Variations in μ change only the coefficient on the r.h.s. of Eq. (43) for the IGW transport of momentum (see Section 4), and only weakly affect other theoretical dependencies.

3. Basic equations for turbulent flows accounting for large-scale IGW

We consider the large-scale IGW whose periods and wave lengths are much larger than the turbulent time and length scales. Therefore, although the IGW have random phases, the wave field interacts with the small-scale turbulence in the same way as the mean flow. We represent the total velocity as the sum of the mean-flow velocity, $\mathbf{U}(z)$, the wave-field velocity, \mathbf{V}^W , and the turbulent velocity, \mathbf{u} , and neglect the wave-wave interactions at large scales but take into account the turbulence-wave interactions. We limit our analysis to the flows, in which the vertical variations [along x_3 (or z) axis] of the mean wind velocity $\mathbf{U} = (U_1, U_2, U_3)$ and potential temperature Θ are much larger than the horizontal variations [along x_1, x_2 (or x, y) axes], so that the terms associated with the horizontal gradients in the budget equations for turbulent statistics can be neglected.

For typical atmospheric flows, the vertical scales (limited to the height scale of the atmosphere or the ocean: $H \sim 10^4$ m) are much smaller than the horizontal scales, so that the mean vertical velocity is much smaller than the horizontal velocity. To close the Reynolds equations in these conditions, we need only the vertical component, F_z , of the potential temperature flux and the

two components of the vertical turbulent flux of momentum which comprise the turbulent contributions, τ_{13} and τ_{23} , and the direct contributions of the large-scale IGW, τ_{1j}^{WW} and τ_{2j}^{WW} .

The mean-flow momentum equations and thermodynamic energy equation accounting for the large-scale IGW can be written as follows:

$$\frac{DU_1}{Dt} = f U_2 - \frac{1}{\rho_0} \frac{\partial P}{\partial x} - \frac{\partial \tau_{13}}{\partial z} - \frac{\partial \tau_{1j}^{WW}}{\partial x_j}, \qquad (18)$$

$$\frac{DU_2}{Dt} = -f U_1 - \frac{1}{\rho_0} \frac{\partial P}{\partial y} - \frac{\partial \tau_{23}}{\partial z} - \frac{\partial \tau_{2j}^{WW}}{\partial x_j}, \qquad (19)$$

$$\frac{D\Theta}{Dt} = -\frac{\partial F_z}{\partial z} - \frac{\partial F_j^{WW}}{\partial x_j} + J , \qquad (20)$$

where $D/Dt = \partial/\partial t + U_k \partial/\partial x_k$; $\tau_{ij} = \langle u_i u_j \rangle$; $F_i = \langle u_i \theta \rangle$; *t* is the time; ρ_0 is the mean density; *J* is the heating/cooling rate (J = 0 in adiabatic processes); *P* is the mean pressure; $\mathbf{u} = (u_1, u_2, u_3) = (u, \mathbf{v}, \mathbf{w})$ and θ are the velocity and potential-temperature fluctuations, respectively. The angle brackets $\langle ... \rangle$ denote the ensemble average over turbulent fluctuations. Besides the ensemble averaging, Eqs. (18)-(20) are averaged in time over the IGW period. This procedure is denoted by $\langle ... \rangle_W$. It implies that $\langle \cos(\omega t - \mathbf{k} \cdot \mathbf{r}) \rangle_W = \langle \sin(\omega t - \mathbf{k} \cdot \mathbf{r}) \rangle_W = 0$ and $\langle \cos^2(\omega t - \mathbf{k} \cdot \mathbf{r}) \rangle_W = 1/2$.

Direct effects of IGW on the mean flow are determined by the second-order moments

$$\tau_{\alpha j}^{WW} = \left\langle V_{\alpha}^{W} V_{j}^{W} \right\rangle_{W}, \qquad (21a)$$
$$\alpha = 1, 2,$$

$$F_{j}^{WW} = \left\langle V_{j}^{W} \Theta^{W} \right\rangle_{W}, \qquad (21b)$$

determining the wave-induced fluxes of momentum and potential temperature. In the linear theory, IGW do not transfer heat (so that $F_j^{WW} = 0$) but transfer momentum (e.g., Nappo, 2002). Accordingly, we neglect F_j^{WW} but account for $\tau_{\alpha j}^{WW}$ (see Section 3.2).

The budget equations for the turbulent kinetic energy (TKE), $E_K = \frac{1}{2} \langle u_i u_i \rangle$, the squared potential temperature fluctuations, $E_\theta = \frac{1}{2} \langle \theta^2 \rangle$, and the potential-temperature flux, $F_i = \langle u_i \theta \rangle$, accounting for large-scale IGW can be written as follows:

$$\frac{DE_{\kappa}}{Dt} + \frac{\partial \Phi_{\kappa}}{\partial z} = -\tau_{i3} \frac{\partial U_{i}}{\partial z} + \beta F_{z} - \varepsilon_{\kappa} - \left\langle \tau_{ij}^{W} \frac{\partial V_{i}^{W}}{\partial x_{j}} \right\rangle_{W} + \beta \left\langle V_{z}^{W} \Theta^{W} \right\rangle_{W}, \qquad (22)$$

$$\frac{DE_{\theta}}{Dt} + \frac{\partial \Phi_{\theta}}{\partial z} = -F_z \frac{\partial \Theta}{\partial z} - \varepsilon_{\theta} - \left\langle F_j^W \frac{\partial \Theta^W}{\partial x_j} \right\rangle_W, \tag{23}$$

$$\frac{DF_i}{Dt} + \frac{\partial}{\partial x_j} \Phi_{ij}^{(F)} = \beta_i \left\langle \theta^2 \right\rangle + \frac{1}{\rho_0} \left\langle \theta \nabla_i p \right\rangle - \tau_{i3} \frac{\partial \Theta}{\partial z} - F_j \frac{\partial U_i}{\partial x_j} - \varepsilon_i^{(F)} - \left\langle \tau_{ij}^w \frac{\partial \Theta^w}{\partial x_j} \right\rangle_w - \left\langle F_j^w \frac{\partial V_i^w}{\partial x_j} \right\rangle_w. \tag{24}$$

Recall that E_{θ} is proportional to the turbulent potential energy (TPE):

$$E_P = \frac{\beta^2}{N^2} E_\theta, \qquad (25)$$

so that Eq. (23) is equivalent to the budget equation for E_p .

As already mentioned, we are interested, first of all, in the vertical flux, $F_3 = F_z = \langle w\theta \rangle$, whose budget equation is

$$\frac{DF_{z}}{Dt} + \frac{\partial}{\partial z} \Phi_{F} = \beta \left\langle \theta^{2} \right\rangle + \frac{1}{\rho_{0}} \left\langle \theta \frac{\partial}{\partial z} p \right\rangle - \left\langle w^{2} \right\rangle \frac{\partial \Theta}{\partial z} - \varepsilon_{z}^{(F)} - \left\langle \tau_{j3}^{W} \frac{\partial \Theta^{W}}{\partial x_{j}} \right\rangle_{W} - \left\langle F_{j}^{W} \frac{\partial V_{z}^{W}}{\partial x_{j}} \right\rangle_{W}.$$
(26)

Accounting for IGW, the budget equation for the Reynolds stresses, $\tau_{ij} = \langle u_i u_j \rangle$, reads:

$$\frac{D\tau_{ij}}{Dt} + \frac{\partial}{\partial x_{k}} \Phi_{ijk}^{(\tau)} = -\tau_{ik} \frac{\partial U_{j}}{\partial x_{k}} - \tau_{jk} \frac{\partial U_{i}}{\partial x_{k}} + \beta \left(F_{j} \delta_{i3} + F_{i} \delta_{j3}\right) + Q_{ij} - \varepsilon_{ij}^{(\tau)} - \left\langle \tau_{ik}^{W} \frac{\partial V_{j}^{W}}{\partial x_{k}} \right\rangle_{W} - \left\langle \tau_{jk}^{W} \frac{\partial V_{i}^{W}}{\partial x_{k}} \right\rangle_{W}.$$
(27)

Hence, the budget equations for the non-diagonal, $\tau_{\alpha3}$, and diagonal, $\tau_{\alpha\alpha} = 2E_{\alpha}$, components of the Reynolds stresses, $\tau_{ij} = \langle u_i u_j \rangle$, can be written as follows:

$$\frac{D\tau_{\alpha3}}{Dt} + \frac{\partial}{\partial z}\Phi_{\alpha}^{(\tau)} = -\left\langle \mathbf{w}^{2}\right\rangle \frac{\partial U_{\alpha}}{\partial z} + \beta F_{\alpha} + Q_{\alpha3} - \varepsilon_{\alpha3}^{(\tau)} - \left\langle \tau_{\alpha j}^{W}\frac{\partial V_{z}^{W}}{\partial x_{j}}\right\rangle_{W} - \left\langle \tau_{j3}^{W}\frac{\partial V_{\alpha}^{W}}{\partial x_{j}}\right\rangle_{W}, \quad (28)$$

$$\frac{DE_{\alpha}}{Dt} + \frac{\partial}{\partial z} \Phi_{\alpha}^{(\tau)} = -\tau_{\alpha 3} \frac{\partial U_{\alpha}}{\partial z} + \frac{1}{2} Q_{\alpha \alpha} - \varepsilon_{\alpha \alpha}^{(\tau)} - \left\langle \tau_{\alpha j}^{W} \frac{\partial V_{\alpha}^{W}}{\partial x_{j}} \right\rangle_{W},$$
(29)

$$\frac{DE_z}{Dt} + \frac{\partial}{\partial z} \Phi_z^{(\tau)} = \beta F_z + \frac{1}{2} Q_{33} - \varepsilon_{33}^{(\tau)} - \left\langle \tau_{j3}^W \frac{\partial V_z^W}{\partial x_j} \right\rangle_W, \tag{30}$$

where $\beta_i = \beta e_i$; $\mathbf{e} = (e_1, e_2, e_3)$ is the vertical unit vector; $\tau_{\alpha 3} = \langle u_{\alpha} w \rangle$ ($\alpha = 1, 2$) are the two components of the vertical turbulent flux of momentum, and $F_{\alpha} = \langle u_{\alpha} \theta \rangle$ are the horizontal fluxes of potential temperature ($\alpha = 1, 2$). In Eq. (29) we do not apply the summation convention for the double Greek indices.

The terms Φ_K , Φ_{θ} in Eqs. (22)-(23) are the third-order moments determining turbulent fluxes of E_K and E_{θ} :

$$\mathbf{\Phi}_{\kappa} = \frac{1}{\rho_0} \langle p \mathbf{u} \rangle + \frac{1}{2} \langle u^2 \mathbf{u} \rangle + \mathbf{\Phi}_{\kappa}^{W} , \qquad (31a)$$

and its z-component is

$$\Phi_{\kappa} = \frac{1}{\rho_0} \langle p | \mathbf{w} \rangle + \frac{1}{2} \langle \mathbf{u}^2 | \mathbf{w} \rangle + \Phi_{\kappa}^{W}, \qquad (31b)$$

$$\mathbf{\Phi}_{\theta} = \frac{1}{2} \left\langle \theta^2 \mathbf{u} \right\rangle + \mathbf{\Phi}_{\theta}^{W} \quad , \tag{31c}$$

and its z-component is

$$\Phi_{\theta} = \frac{1}{2} \left\langle \theta^2 | \mathbf{w} \right\rangle + \Phi_{\theta}^{W}; \qquad (31d)$$

where the terms marked with the superscript "W" denote the wave-driven turbulent fluxes of E_{K} and E_{θ} .

The terms $\Phi_{ij}^{(F)}$, $\Phi_F = \Phi_{33}^{(F)}$, $\Phi_{ijk}^{(\tau)}$ and $\Phi_{\alpha}^{(\tau)}$ in Eqs. (24)-(30) are the third-order moments representing the fluxes of fluxes:

$$\Phi_{ij}^{(F)} = \frac{1}{2\rho_0} \langle p \theta \rangle \,\delta_{ij} + \langle u_i \, u_j \,\theta \rangle + \Phi_{ij}^{(FW)}, \qquad (32a)$$

$$\Phi_{33}^{(F)} = \Phi_{\rm F} = \frac{1}{2\rho_0} \langle p \theta \rangle + \langle w^2 \theta \rangle + \Phi_{33}^{(FW)}, \qquad (32b)$$

$$\Phi_{ijk}^{(\tau)} = \left\langle u_i u_j u_k \right\rangle + \frac{1}{\rho_0} \left(\left\langle p u_i \right\rangle \delta_{jk} + \left\langle p u_j \right\rangle \delta_{ik} \right) + \Phi_{ijk}^{(\tau W)} , \qquad (33a)$$

$$\Phi_i^{(\tau)} = \Phi_{i33}^{(\tau)} = \left\langle u_i \mathbf{w}^2 \right\rangle + \frac{1}{\rho_0} \left\langle p \, u_i \right\rangle + \Phi_i^{(\tau W)};$$
(33b)

where the terms marked with the superscript "(W)" denote the wave-driven turbulent fluxes of fluxes; and Q_{ij} are correlations between the fluctuations of the pressure, p, and the velocity shears:

$$Q_{ij} = \frac{1}{\rho_0} \left\langle p \left(\frac{\partial u_i}{\partial x_j} + \frac{\partial u_j}{\partial x_i} \right) \right\rangle.$$
(34)

The terms ε_K , $\varepsilon_{ij}^{(\tau)}$, ε_{θ} and $\varepsilon_i^{(F)}$ are determined by the following formulas:

$$\varepsilon_{K} = \nu \left\langle \frac{\partial u_{i}}{\partial x_{k}} \frac{\partial u_{i}}{\partial x_{k}} \right\rangle , \qquad (35a)$$

$$\varepsilon_{ij}^{(\tau)} = 2\nu \left\langle \frac{\partial u_i}{\partial x_k} \frac{\partial u_j}{\partial x_k} \right\rangle , \qquad (35b)$$

$$\varepsilon_{\theta} = -\kappa \langle \theta \Delta \theta \rangle, \tag{36a}$$

$$\varepsilon_{i}^{(F)} = -\kappa \left(\left\langle u_{i} \Delta \theta \right\rangle + \Pr \left\langle \theta \Delta u_{i} \right\rangle \right), \tag{36b}$$

where ν is the kinematic viscosity, κ is the temperature diffusivity, and $Pr = \nu/\kappa$ is the Prandtl number.

The diagonal terms, $\varepsilon_{11}^{(\tau)}$, $\varepsilon_{22}^{(\tau)}$, $\varepsilon_{33}^{(\tau)}$, ε_{K} (the sum of $\varepsilon_{ii}^{(\tau)}$), ε_{θ} , and $\varepsilon_{i}^{(F)}$, representing the dissipation rates for $\tau_{\alpha\alpha}$, E_{K} , E_{θ} and $F_{i}^{(F)}$, respectively, are expressed using the Kolmogorov (1941) hypothesis:

$$\varepsilon_{K} = \frac{E_{K}}{C_{K} t_{T}}, \qquad (37a)$$

$$\varepsilon_{\alpha\alpha}^{(\tau)} = \frac{\tau_{\alpha\alpha}}{C_K t_T}, \qquad (37b)$$

$$\varepsilon_{\theta} = \frac{E_{\theta}}{C_{P} t_{T}}, \qquad (37c)$$

$$\varepsilon_i^{(F)} = \frac{F_i}{C_F t_T},\tag{37d}$$

where t_T is the turbulent dissipation time scale; C_K , C_P and C_F are dimensionless constants; and the summation convention is not applied to the double Greek indices.

In the budget equations for the vertical turbulent fluxes of momentum, $\tau_{\alpha3}$ ($\alpha = 1,2$), the terms $\varepsilon_{\alpha3}^{(\tau)}$ dependent on the molecular viscosity are usually small, whereas the contributions of the terms βF_{α} and $Q_{\alpha3}$ to dissipation are overwhelming. Following Zilitinkevich et al. (2007), we introduce the Reynolds-stress "effective dissipation rates":

$$\varepsilon_{\alpha3(\text{eff})} \equiv \varepsilon_{\alpha3}^{(\tau)} - \beta F_{\alpha} - Q_{\alpha3}, \qquad (38)$$
$$\alpha = 1, 2;$$

and, by analogy with Eq. (37), apply to them the closure hypothesis:

$$\varepsilon_{\alpha3(\text{eff})} = \frac{\tau_{\alpha3}}{t_{\tau}} = \frac{\tau_{\alpha3}}{C_{\tau} t_{T}},$$
(39)

where t_{τ} is the effective dissipation time scale, and C_{τ} is a dimensionless coefficient accounting for the difference between t_{τ} and t_{T} . The turbulent dissipation time scale, t_{T} , is expressed through the vertical turbulent length scale, l_{z} , and the kinetic energy of the vertical velocity fluctuations:

$$t_T = \frac{l_z}{E_z^{1/2}} . (40)$$

Equations (18)-(20) and (22)-(30) are obtained by averaging over the ensemble of turbulent fluctuations and over the period of large-scale IGW. These equations in a general form without the IGW terms can be found, e.g., in Kaimal and Finnigan (1994), Kurbatsky (2000), Cheng et al. (2002) and Canuto and Minotti (1993). Equation (22) is presented in Einaudi and Finnigan (1993). Hereafter we restrict our analysis to the effects of IGW on the second order statistics and leave the IGW third order moments (the fluxes of energies and the fluxes of momentum and heat fluxes) for further study.

The IGW terms in the above equations include the wave-field velocity and temperature, V_i^W and Θ^W , specified by Eqs. (9)-(11); and the instantaneous Reynolds stresses, τ_{ij}^W , and turbulent flux

of potential temperature, F_i^W , caused by the IGW-turbulence interaction. We determine τ_{ij}^W approximately – subtracting Eq. (27) from the ensemble-averaged equation for τ_{ij} but not averaged over the IGW period, assuming that $\omega t_T \ll 1$ and $\varepsilon_i^{(\tau)} = \tau_{ij}^W / (C_\tau t_T)$, and omitting the terms quadratic in wave amplitude, which do not contribute to the correlations $\langle \tau_{ij}^W (\partial V_i^W / \partial x_j) \rangle_W$ and $\langle \tau_{ij}^W (\partial \Theta^W / \partial x_j) \rangle_W$:

$$\tau_{ij}^{W} \approx -C_{\tau} t_{T} \left(\tau_{ik} \frac{\partial V_{j}^{W}}{\partial x_{k}} + \tau_{jk} \frac{\partial V_{i}^{W}}{\partial x_{k}} \right).$$
(41)

Similarly, we determine F_i^W also approximately – subtracting Eq. (24) from the ensembleaveraged equation for F_i but not averaged over the IGW period, assuming that $\omega t_T \ll 1$ and $\varepsilon_i^{(F)} = F_i^W / (C_F t_T)$, and omitting the terms quadratic in wave amplitude, which do not contribute to the correlations $\langle F_j^W (\partial V_i^W / \partial x_j) \rangle_W$ and $\langle F_j^W (\partial \Theta^W / \partial x_j) \rangle_W$:

$$F_i^W \approx -C_F t_T \left(\tau_{ij} \frac{\partial \Theta^W}{\partial x_j} + \tau_{i3}^W \frac{\partial \Theta}{\partial z} + F_j \frac{\partial V_i^W}{\partial x_j} \right).$$
(42)

Concrete effects of IGW on turbulence are considered in next sections.

4. The effects of large-scale IGW on the turbulent transports and energies

4.1. THE IGW TRANSPORT OF MOMENTUM

For simplicity, we consider the stationary, homogeneous regime of turbulence, neglect the effect of the Earth rotation, and assume that the mean wind velocity is directed along the *x*-axis: $\mathbf{U} = (U,0,0)$. Using Eqs. (9) and (10) for the IGW velocity field, Eq. (17) for the IGW energy spectrum, and assuming that $|U(z) - U(Z_0)| \ll L_W N(Z_0)$, integration over the spectrum of the IGW vertical flux of momentum, $\tau_{\alpha 3}^{WW}(\mathbf{k}_0) = -k_{\alpha} k_z(k_0) e_W(k_0) / [\pi k_0^2 k^2(k_0)]$, in **k**-space yields:

$$\tau_{\alpha3}^{WW} = \left\langle V_{\alpha}^{W} V_{z}^{W} \right\rangle_{W} = \int \tau_{\alpha3}^{WW} (\mathbf{k}_{0}) d \mathbf{k}_{0}$$
$$= \pm \frac{\Gamma[U(Z_{0}) - U(z)]}{3N(z) H} [(Q+4)E(Q) - (Q+2)K(Q)]E_{W}, \qquad (43)$$

where Q is the dimensionless lapse rate:

$$Q = \left[\frac{N(z)}{N(Z_0)}\right]^2.$$
(44)

The coefficient Γ is expressed through the exponent μ in the power-law energy spectrum of IGW, namely, for $1 < \mu < 2$:

$$\Gamma = \frac{\mu - 1}{2 - \mu} \left(\frac{H}{L_w}\right)^{2 - \mu},\tag{45a}$$

for $\mu = 2$:

$$\Gamma = \ln\left(\frac{H}{L_w}\right),\tag{45b}$$

for $2 < \mu$:

$$\Gamma = \frac{\mu - 1}{\mu - 2},\tag{45c}$$

where $K(Q) = \int_{0}^{\pi/2} (1 - Q^{-1} \sin^2 \theta)^{-1/2} d\theta$ and $E(Q) = \int_{0}^{\pi/2} (1 - Q^{-1} \sin^2 \theta)^{1/2} d\theta$ are the complete elliptic integrals of the first and the second types, respectively. Plus or minus signs in Eq. (43) correspond to the cases when the IGW sources are located at the lower $(Z_0 = 0)$ or upper $(Z_0 = H)$ boundaries, respectively. The condition, $|U(z) - U(Z_0)| << L_W N(Z_0)$, is introduced to simplify further derivations and results, which otherwise become too cumbersome. This assumption is not principal and can be relaxed. At large Q, the integrals are $K(Q) = E(Q) \approx \pi/2$ and Eq. (43) reads:

$$\tau_{\alpha3}^{WW} \approx \pm \frac{\pi}{3} \frac{\Gamma[U(z) - U(Z_0)]}{N(z)H} E_W.$$
(46)

When the IGW sources are located at the lower boundary ($Z_0 = 0$) and IGW are generated by the interaction of the flow with mountains or hills, $\tau_{\alpha3}^{WW}$ is negative so that IGW transport momentum downward and increase the total downward momentum flux, $\tau_{\alpha3} + \tau_{\alpha3}^{WW}$ (where $\tau_{\alpha3}^{WW} < 0$ and $\tau_{\alpha3} < 0$). This known mechanism is called "wave drag" (e.g., Nappo, 2002). When the IGW sources are located at the upper boundary ($Z_0 = H$), e.g., when IGW propagating in the free atmosphere are trapped by the stably stratified atmospheric boundary layer (ABL), IGW transport

momentum upwards ($\tau_{\alpha3}^{WW} > 0$) because $U(z) < U(Z_0)$. Then the vertical flux of the momentum $\tau_{\alpha3}^{WW}$ is subtracted from the turbulent flux, $\tau_{\alpha3} < 0$, and the total vertical flux of momentum reduces. These effects can be parameterized using Eq. (43).

4.2. THE IGW PRODUCTION OF TURBULENT ENERGIES AND TURBULENT FLUX OF POTENTIAL TEMPERATURE

The IGW contribution to the production of TKE, E_{K} , is

$$\Pi^{W} = -\left\langle \tau_{ij}^{W} \frac{\partial V_{i}^{W}}{\partial x_{j}} \right\rangle_{W} = \int \Pi^{W}(\mathbf{k}_{0}) d\,\mathbf{k}_{0}, \qquad (47)$$

where $\Pi^{W}(\mathbf{k}_{0})$ is the production of E_{K} in **k**-space, caused by the diagonal components of the tensor τ_{ik} :

$$\Pi^{W}(\mathbf{k}_{0}) = C_{\tau} t_{T} \tau_{jk} k_{j} k_{k} \frac{e_{W}(k_{0})}{\pi k_{0}^{2}} = 2C_{\tau} t_{T} \left(E_{z} k_{z}^{2}(k_{0}) + E_{x} k_{x}^{2} + E_{y} k_{y}^{2} \right) \frac{e_{W}(k_{0})}{\pi k_{0}^{2}}.$$
(48)

Integration over k yields

$$\Pi^{W} = \frac{4C_{\tau}}{3} E_{z}^{1/2} l_{z} S^{2} G\left[\frac{1}{A_{z}} + 3(Q-1)\right],$$
(49)

where $A_z = E_z/E_K$ is ratio of the vertical kinetic energy to TKE; *G* is a dimensionless "waveenergy parameter" proportional to the normalized IGW kinetic energy, E_W :

$$G = \frac{E_W}{S^2 H^2} \frac{\mu - 1}{3 - \mu} \left(\frac{H}{L_W}\right)^{3 - \mu} .$$
 (50)

In further analysis we assume that the wave lengths are much shorter than the basic depth scale: $L_w \ll H$.

The IGW contribution to the production of the vertical component of TKE, E_z , is

$$\Pi_{z}^{w} = -\left\langle \tau_{j3}^{w} \frac{\partial V_{z}^{w}}{\partial x_{j}} \right\rangle_{w} = \int \Pi_{z}^{w}(\mathbf{k}_{0}) d \mathbf{k}_{0}, \qquad (51)$$

where $\Pi_z^W(\mathbf{k}_0) = \Pi^W(\mathbf{k}_0)k_h^2/k^2$ is the production of E_z in **k**-space. Integration over **k** in Eq. (51) yields

$$\Pi_{z}^{W} = \frac{8C_{\tau}}{3} E_{z}^{1/2} l_{z} S^{2} G \left[1 + \frac{2}{5Q} (A_{z}^{-1} - 3) \right].$$
(52)

The IGW contribution to the productions of the longitudinal, E_x , and the transverse, E_x , components of TKE are

$$\Pi_{x}^{W} = \Pi_{y}^{W} = \frac{1}{2} \left(\Pi^{W} - \Pi_{z}^{W} \right) = \frac{2C_{z}}{3} E_{z}^{1/2} l_{z} S^{2} G \left[3Q - 2 + (A_{z}^{-1} - 3) \left(1 - \frac{4}{5Q} \right) \right].$$
(53)

The IGW contribution to the production of $E_{\theta} = \frac{1}{2} \left\langle \theta^2 \right\rangle$ is

$$\Pi_{\theta}^{W} = -\left\langle F_{j}^{W} \frac{\partial \Theta^{W}}{\partial x_{j}} \right\rangle_{W} = \int \Pi_{\theta}^{W}(\mathbf{k}_{0}) \, d \, \mathbf{k}_{0}, \qquad (54)$$

where

$$\Pi_{\theta}^{W}(\mathbf{k}_{0}) = 2C_{F} t_{T} \frac{N^{2}(z)}{\beta^{2}} \left(E_{z} k_{z}^{2}(k_{0}) + E_{x} k_{x}^{2} + E_{y} k_{y}^{2} \right) \frac{e_{W}(k_{0})}{\pi k_{0}^{2}},$$
(55)

and C_F is an empirical dimensionless constant. Here, we take into account that only diagonal components of the tensor τ_{jk} contribute to $\Pi^W_{\theta}(\mathbf{k}_0)$ (similarly to the production of E_K). Integration in Eq. (54) in **k**-space yields

$$\Pi^{W}_{\theta} = F^{W}_{\theta} \frac{N^{2}(z)}{\beta} \quad , \tag{56}$$

where F_{θ}^{W} is the wave induced turbulent flux of potential temperature:

$$F_{\theta}^{W} = \frac{4C_{F}}{3\beta} E_{z}^{1/2} l_{z} S^{2} G \Big[A_{z}^{-1} + 3(Q-1) \Big].$$
(57)

Note that the vertical flux of potential temperature is negative (downward), which is the reason for the negative production (see Eq. (56)). The IGW contribution to the production of E_{θ} is affected by F_{θ}^{W} , which in its turn is affected by E_{θ} .

In order to determine the direct effect of IGW on F_{θ}^{W} , we take into account that $\langle V_{i} \Theta^{W} \rangle_{W} = 0$, which yields $\langle \tau_{ij}^{W} \frac{\partial \Theta^{W}}{\partial x_{j}} \rangle_{W} = 0$. Then, using Eq. (52), the term $\langle F_{j}^{W} (\partial V_{z}^{W} / \partial x_{j}) \rangle_{W}$ describing the production of F_{z} in Eq. (26), can be written as follows:

$$\Pi_{F}^{W} = -\left\langle F_{j}^{W} \frac{\partial V_{z}^{W}}{\partial x_{j}} \right\rangle_{W} = -C_{F} \Pi_{33}^{W} \frac{l_{z}}{E_{z}^{1/2}} \frac{N^{2}(z)}{\beta}$$
$$= -\frac{8C_{F}C_{\tau}}{3} l_{z}^{2} S^{2} G \left[1 + \frac{2}{5Q} (A_{z}^{-1} - 3) \right] \frac{N^{2}}{\beta}.$$
(58)

The production of the non-diagonal components of the Reynolds stresses, $\tau_{\alpha 3}$, caused by IGW is

$$\Pi_{\tau\alpha}^{W} = -\left\langle \tau_{\alpha j}^{W} \frac{\partial V_{z}^{W}}{\partial x_{j}} \right\rangle_{W} - \left\langle \tau_{j3}^{W} \frac{\partial V_{\alpha}^{W}}{\partial x_{j}} \right\rangle_{W} = \int \Pi_{\tau\alpha}^{W}(\mathbf{k}_{0}) d\,\mathbf{k}_{0}, \qquad (59)$$

where

$$\Pi^{W}_{\tau\alpha}(\mathbf{k}_{0}) = -2C_{\tau} t_{T} \tau_{ij} \frac{k_{i} k_{j} k_{\alpha} k_{z}}{k^{2} (k_{0})} \frac{e_{W}(k_{0})}{\pi k_{0}^{2}}.$$
(60)

Here we take into account that only diagonal components of the tensor τ_{jk} contribute to $\Pi^{W}_{\tau\alpha}(\mathbf{k}_{0})$. Using Eq. (17) and integrating in **k**-space in equation (59) yields:

$$\Pi_{\tau\alpha}^{W} = -\frac{8C_{\tau}}{3} \tau_{\alpha 3} \frac{l_z S^2}{E_z^{1/2}} G\left(1 - \frac{4}{5Q}\right).$$
(61)

Finally, the production of the total turbulent energy (TTE) $E = E_K + E_P$ caused by IGW is

$$\Pi_E^W = \Pi^W + \Pi_\theta^W \frac{\beta^2}{N^2} \quad . \tag{62}$$

Consequently, IGW contribute to the production of both TKE and TPE, in contrast to the mean shear, which contributes only to the TKE production.

5. Turbulence closures with and without IGW for the steady state regime

5.1. THE BACKGROUND ENERGY- AND FLUX-BUDGET (EFB) CLOSURE MODEL

In this section we present a refined version of the EFB turbulence closure model (Zilitinkevich et al., 2007). The latter employed the same equations as Eqs. (22)-(30) but without the IGW terms (marked in the present paper with the superscript "W"). Zilitinkevich et al. (2007) assumed that the dissipation constant for the kinetic and potential energies were equal ($C_p = C_K$) and had to admit that the ratio $C_{\tau} = t_{\tau}/t_T$ depends on Ri. Our analysis of the experimental data revealed that this assumption was not quite correct:

- the dissipation constants are different: $C_P/C_K = 0.72$,
- accounting for this difference, the coefficient C_{τ} turns into a universal (independent of Ri) constant.

This leads to essentially simplified EFB closure model – with $C_P \neq C_K$ but $C_\tau = \text{constant}$, and yields a very simple formula for the eddy viscosity: $K_M = 2C_\tau E_z^{1/2} l_z$.

Note that principally the same result, $K_M (E_z^{1/2} l_z)^{-1} = \text{constant}$, has been derived from quite rigorous analysis of the budget equations for the Reynolds stresses in **k**-space based on the τ -approximation (Elperin et. al., 2002, 2006).

In order to better fit the EFB model to the available observational data on the vertical anisotropy, Zilitinkevich et al. (2007) proposed a modified formulation of the Rotta (1951) return-to-isotropy hypothesis. Considering the IGW-turbulence interaction, we now recognise that the apparent deviations from the Rotta hypothesis are caused by the effect of IGW. Therefore, it is only natural to retain the universally recognised classical formulation whereby the sum of the terms $\sum Q_{ii} = \sum \rho_0^{-1} \langle p \partial u_i / \partial x_i \rangle$ in Eqs. (28)-(30) is zero because of the continuity equation $(\sum \partial u_i / \partial x_i = 0)$, so that $Q_{\alpha\alpha}$ describe the energy transfer from the high energy to the lower energy components:

$$Q_{\alpha\alpha} = -\frac{2C_r}{3C_K t_T} (3E_\alpha - E_K), \qquad (63)$$

where C_r is a dimensionless constant accounting for the difference between the relaxation (return to isotropy) and dissipation time scales.

The terms $\beta \langle \theta^2 \rangle$ and $\rho_0^{-1} \langle \theta \partial p / \partial z \rangle$ in the budget equation (26) for the vertical turbulent flux of potential temperature play very important role. Zilitinkevich et al. (2007) showed that $\rho_0^{-1} \langle \theta \partial p / \partial z \rangle$ is negative and scales as $\beta \langle \theta^2 \rangle$, which yields the formula:

$$\beta \left\langle \theta^2 \right\rangle + \rho_0^{-1} \left\langle \theta \, \partial p \, / \, \partial z \right\rangle = \, C_\theta \, \beta \left\langle \theta^2 \right\rangle, \tag{64}$$

where $C_{\theta} < 1$ is an empirical constant. We retain this approximation in the present study.

On these grounds we afford different values of C_P and C_K and essentially simplify the original EFB model setting C_r = const and using the standard return-to isotropy formulation, Eq. (63).

5.2. THE EFB+IGW CLOSURE MODEL

Now we generalise the refined EFB closure model (Section 5.1) considering the budget equations (22)-(30) with the IGW terms determined by Eqs. (49), (52), (56)-(58). To demonstrate the role of IGW, we compare the two version of the closure – with and without IGW – *in the steady-state regime of turbulence*, when the left hand sides (l.h.s.) of all budget equations are zero, so that the model reduces to a system of algebraic equations. We focus on the turbulent energies and fluxes and leave the problem of determining the vertical turbulent length scale, l_z , for a separate study. In further derivations we basically follow Zilitinkevich et al. (2007) but introduce the changes indicated in Section 5.1 and include the effects of IGW presented in Sections 3 and 4.

In the steady state, the system of equations (22)- (23), (26), (28) and (30) reads:

$$-\tau_{i3}\frac{\partial U_i}{\partial z} + \beta F_z - \frac{E_K}{C_K t_T} + \Pi^W = 0,$$
(65)

$$-F_z \frac{N^2}{\beta} - \frac{E_\theta}{C_P t_T} + \Pi_\theta^W = 0, \qquad (66)$$

$$2C_{\theta}\beta E_{\theta} - 2E_{z}\frac{N^{2}}{\beta} - \frac{F_{z}}{C_{F}t_{T}} + \Pi_{F}^{W} = 0, \qquad (67)$$

$$-2E_{z}\frac{\partial U_{\alpha}}{\partial z} - \frac{\tau_{\alpha 3}}{C_{\tau}} + \Pi^{W}_{\tau \alpha} = 0, \qquad (68)$$

$$\beta F_{z} - \frac{C_{r}}{3C_{K}t_{T}}(3E_{z} - E_{K}) - \frac{E_{z}}{C_{K}t_{T}} + \Pi_{z}^{W} = 0,$$
(69)

where the productions, Π^W , Π^W_z , Π^W_θ , Π^W_F and $\Pi^W_{\tau\alpha}$, are determined by Eqs. (49), (52), (56), (58) and (61).

In the steady state, Equations (65)-(69) specify the turbulent energies and the vertical turbulent fluxes as dependent on the turbulent length scale, l_z , and the following dimensionless external parameters:

- gradient Richardson number Ri, Eq. (1),
- wave-energy parameter G, Eq. (50),
- lapse rate parameter Q, Eq. (44), characterising the IGW refraction.

A remarkable feature of this system is that l_z drops out from the equations specifying the dimensionless parameters of turbulence¹, so that the latter are determined as universal functions of Ri, G and Q, without any knowledge about l_z . In particular, for the dimensionless vertical TKE \hat{E}_z , the vertical flux of potential temperature \hat{F}_z and the energy ratio A_z defined as

$$\hat{E}_z = \frac{E_z}{(S l_z)^2},\tag{70a}$$

$$\hat{F}_{z} = \frac{-\beta F_{z}}{E_{z}^{1/2} l_{z} S^{2}} , \qquad (70b)$$

$$A_z \equiv \frac{E_z}{E_K},\tag{70c}$$

the system reduces to the following three algebraic equations:

$$\hat{E}_{z} - \frac{2C_{K}C_{r}C_{\tau}}{3(1+C_{r})} \left\{ 1 - \left(1 + \frac{3}{C_{r}}\right)\frac{\hat{F}_{z}}{2C_{\tau}} + G\left[\frac{1}{3A_{z}}\left(1 + \frac{12}{5C_{r}Q}\right) + Q - 1 + \frac{2}{C_{r}}\left(1 - \frac{6}{5Q}\right)\right] \right\} = 0 \quad (71)$$

$$A_{z} - \frac{\hat{E}_{z}}{2C_{K}C_{\tau}} \left(1 - \frac{\hat{F}_{z}}{2C_{\tau}} + \frac{2G}{3} \left(A_{z}^{-1} + 3(Q-1) \right) \right)^{-1} = 0,$$
(72)

$$G\left[\frac{1}{A_{z}}\left(\frac{2C_{\tau}}{5Q}-C\right)+C_{\tau}\left(1-\frac{6}{5Q}\right)-3C(Q-1)\right]+\frac{3\hat{E}_{z}}{4C_{F}}\left[1-\hat{F}_{z}\left(\frac{1}{2C_{F}}\operatorname{Ri}+\frac{C_{\theta}C_{P}}{\hat{E}_{z}}\right)\right]=0,\quad(73)$$

where $C = C_{\theta} C_{K}$. The system of algebraic equations (71)-(73) determines the three functions:

$$\hat{E}_z = \hat{E}_z(\operatorname{Ri}, G, Q), \qquad (74a)$$

$$\vec{F}_z = \vec{F}_z(\operatorname{Ri}, G, Q), \qquad (74b)$$

$$A_z = A_z(\operatorname{Ri}, G, Q), \tag{74c}$$

¹ This result is very favourable. It allows us to fully separate the problems of the energy and flux budgets (considered in this paper) and the vertical turbulent length scale, l_z (to be considered later).

which can be found numerically. Other important dimensionless parameters of turbulence are expressed through \hat{E}_z , \hat{F}_z and A_z :

$$\operatorname{Ri}_{f} = \frac{-\beta F_{z}}{\tau S} = \frac{\hat{F}_{z}}{2C_{\tau}} \left[1 + \frac{8C_{\tau}^{2}}{3\hat{E}_{z}} G\left(1 - \frac{4}{5Q}\right) \right],$$
(75)

$$\left(\frac{\tau}{E_{K}}\right)^{2} = \left(\frac{\tau_{13}^{2} + \tau_{23}^{2}}{E_{K}}\right) = \frac{\hat{E}_{z}}{C_{K}^{2}} \left(1 - \frac{\hat{F}_{z}}{2C_{\tau}} + \frac{2G}{3} \left(A_{z}^{-1} + 3(Q-1)\right)\right)^{-2} \left[1 + \frac{8C_{\tau}^{2}}{3\hat{E}_{z}} G\left(1 - \frac{4}{5Q}\right)\right]^{-2}, \quad (76)$$

$$\frac{F_z^2}{E_K E_\theta} = \frac{2C_\tau A_z}{C_P \operatorname{Pr}_T} \left[1 + \frac{4C_F}{3\hat{F}_z} G\left(A_z^{-1} + 3(Q-1)\right) \right]^{-1},$$
(77)

$$\frac{E_p}{E_K} = \frac{C_P}{2C_\tau C_K} \left[\hat{F}_z + \frac{4C_F}{3} G\left(A_z^{-1} + 3(Q-1)\right) \right] \left(1 - \frac{\hat{F}_z}{2C_\tau} + \frac{2G}{3} \left(A_z^{-1} + 3(Q-1)\right) \right)^{-1} .$$
(78)

In contrast with Eqs. (76)-(78), the vertical turbulent fluxes of momentum and potential temperature essentially depend on l_z :

$$\tau_{\alpha 3} = -K_M \,\frac{\partial U_\alpha}{\partial z},\tag{79a}$$

$$K_{M} = 2C_{\tau} E_{z}^{1/2} l_{z} \left[1 + \frac{8C_{\tau}^{2}}{3\hat{E}_{z}} G\left(1 - \frac{4}{5Q} \right) \right]^{-1},$$
(79b)

$$F_z = -K_H \frac{\partial \Theta}{\partial z}, \qquad (80a)$$

$$K_H = \frac{K_M \operatorname{Ri}_f}{\operatorname{Ri}},\tag{80b}$$

where Ri_{f} is determined by Eq. (75).

At Ri << 1, the above dimensionless parameters have precisely the same asymptotic limits as in our new EFB closure without IGW:

$$\operatorname{Pr}_{T} \to \operatorname{Pr}_{T}^{(0)} = \frac{C_{\tau}}{C_{F}} , \qquad (81)$$

$$A_z \to A_z^{(0)} = \frac{C_r}{3(1+C_r)}$$
, (82)

$$\left(\frac{\tau}{E_K}\right)^2 \to \frac{2C_{\tau}A_z^{(0)}}{C_K} , \qquad (83)$$

$$\frac{F_z^2}{E_K E_\theta} \to \frac{2C_F A_z^{(0)}}{C_P}, \qquad (84)$$

where the superscript "(0)" denotes $Ri \rightarrow 0$.

6. Comparison of the EFB+IGW model with empirical data

Zilitinkevich et al. (2007) assumed that $C_p = C_K$ and determined the empirical coefficients C_r , C_K , C_F , C_τ (in *op. cit.* designated by Ψ_τ), and C_θ by comparison of results from the model with data from field and laboratory experiments, large-eddy simulations (LES) and direct numerical simulations (DNS) related to the asymptotic regimes at Ri << 1 and Ri >> 1. For Ri <<< 1 they employed, in particular, the following estimates: $A_z^{(0)} = 1/6$ [after laboratory experiments on the wall-bounded turbulence (L'vov et al., 2006) and DNS (Moser et al., 1999)], $(\tau/E_K)^{(0)} = 0.26$ and $[F_z^2(E_K E_\theta)^{-2}]^{(0)} = 0.11$ (after their own comparative analyses of different data). The superscript (0) in the above notations means "at Ri << 1".

As already mentioned, we basically follow Zilitinkevich et al. (2007) but no longer assume that $C_P = C_K$. Then using the well established empirical values of the turbulent Prandtl number, $\Pr_T^{(0)} = 0.8$, and the von Karman constant, $k_u = 0.4$, in the wall law $dU/dz = \tau^{1/2} (k_u z)^{-1}$ for the neutrally stratified surface layer (where $l_z \sim z$), the four constants are immediately obtained:

$$C_r = 3A_z^{(0)}(1 - 3A_z^{(0)})^{-1} = 1,$$
(85)

$$C_{K} = k_{u} \left(A_{z}^{(0)}\right)^{1/2} \left[\left(\tau / E_{K}\right)^{(0)} \right]^{3/2} = 1.2,$$
(86)

$$C_{\tau} = C_K (2A_z^{(0)})^{-1} (\tau^2 / E_K^2)^{(0)} = 0.25,$$
(87)

$$C_F = C_{\tau} / \Pr_T^{(0)} = 0.31,$$
 (88)

where we used Eqs. (81)-(84). Note that these estimates employ only data for neutrally stratified flows and therefore are equally relevant to the EFB and the EFB+IGW models because the IGW effects diminish at Ri << 1.

The maximal flux Richardson number for the flow without IGW, $\operatorname{Ri}_{f}^{*}$, and the ratio C_{p}/C_{K} can be roughly estimated using Eq. (7) in Zilitinkevich et al. (2008) which is derived from the budget equations for the kinetic and potential turbulent energies:

$$\frac{E_P}{E} = \frac{(C_P/C_K) \text{Ri}_f}{1 + (C_P/C_K - 1) \text{Ri}_f}.$$
(89)

Using the following values for the parameters $\operatorname{Ri}_{f}^{\infty} = 0.2$ and $(E_{P}/E)^{\infty} = 0.15$ (see the thick solid line in Fig. 5 representing a median for different kinds of empirical data), and Eq. (89) we obtained that

$$C_P/C_K = 0.72$$
 . (90)

Because of lack of better data, we consider this value of C_P/C_K , relevant to the regime without IGW.

It remains to determine the constant C_{θ} in Eq. (67). In the EFB closure without IGW, it is expressed through the limiting values of the energy ratio, A_z , and the flux Richardson number, Ri_f , at $\operatorname{Ri} \to \infty$. Then, adopting reasonable values, $\operatorname{Ri}_f^{\infty} = 0.2$ and $A_z^{\infty} = 0.056$, for the regime without IGW (solid lines in Figures 2-5 based on the DNS, LES and lab experiments presumably unaffected by IGW), we obtain

$$C_{\theta} = \frac{A_z^{\infty}}{\operatorname{Ri}_f^{\infty}} \left(1 - \operatorname{Ri}_f^{\infty}\right) = 0.31, \tag{91}$$

where the superscripts "(0)" and " ∞ " denote "at Ri = 0" and "at Ri $\rightarrow \infty$ ", respectively.

Typical atmospheric values of the wave-energy parameter G, Eq. (50), and the lapse rate parameter Q, Eq. (44), determining the effects of IGW in our closure model, are estimated as follows. The first parameter, G, is obviously non-negative and in the Earth's troposphere could vary from zero (in the absence of waves) to about 10 - in the layers with strong wave activity. In the stratosphere G could be much larger, and IGW could become the major source of turbulence.

Since the IGW are trapped by the strongly stratified layers, we consider $N(z) \ge N(Z_0)$, that is $Q \ge 1$. Furthermore, the static stability of the troposphere varies only slightly around typical value of the Brunt-Väisälä frequency $N \approx 10^{-2} \text{ s}^{-1}$. Therefore, the reasonable estimates for the orographically generated IGW are: $N(z) \approx N(Z_0) \approx 10^{-2} \text{ s}^{-1}$, and $Q = [N(z)/N(Z_0)]^2 \approx 1$. In the alternative case, when IGW propagating in the free troposphere are trapped by the stronger stratified long-lived stable PBL, where $N^2 \approx 5(\beta F_z/\tau)^2 \text{ s}^{-2}$ (e.g., Zilitinkevich and Esau, 2007), Q

could be a few times larger. A reasonable meteorological range of the lapse rate parameter is $1 < Q < 5. \label{eq:Q}$

In the EFB+IGW model the maximal flux Richardson number $\operatorname{Ri}_{f}^{\max} \equiv (\lim \operatorname{Ri}_{f} \operatorname{at} \operatorname{Ri} \to \infty)$ is no longer a universal constant. Its variations are controlled by the counteraction of the direct and indirect mechanisms of generation of the turbulent flux of potential temperature by IGW, namely, by the two terms on the right hand side (r.h.s.) of Eq. (26): "direct": $\Pi_{F}^{w} = -\langle F_{j}^{w}(\partial V_{z}^{w}/\partial x_{j}) \rangle_{w}$ and "indirect", caused by the temperature fluctuations: $C_{\theta}\beta\langle\theta^{2}\rangle = \beta\langle\theta^{2}\rangle + \rho_{0}^{-1}\langle\theta(\partial p/\partial z)\rangle$ [where $\langle\theta^{2}\rangle$ satisfies Eq. (23)]. As shown in Figure 1, $\operatorname{Ri}_{f}^{\max}$ with increasing *G* increases at $1 \leq Q < 1.02$, and decreases at Q > 1.03. Note that the maximal flux Richardson number $\operatorname{Ri}_{f}^{\max}$ at Q> 1.03 reaches zero at some value of *G* (dependent on *Q*). For larger *G* the vertical flux of potential temperature becomes positive, that is counter-gradient. This looks surprising, but in fact is only natural. Indeed, IGW generate the potential temperature fluctuations, which in turn generate the upward (positive) contribution to the flux of potential temperature (cf. the above "indirect" mechanism). When the "indirect" share of the flux becomes larger than the "direct" share, the resulting flux changes the sign and becomes positive in spite of the stable stratification.

Figures 2-5 show empirical data on the Ri-dependences of the turbulent Prandtl number, Pr_T , flux Richardson number, Ri_f , energy-flux ratios, $(E_K/\tau)^2$ and $(E_K E_\theta)/F_z^2$, and energy ratios A_z and E_P/E together with theoretical curves plotted after the EFB model (heavy solid lines) and the EFB+IGW model for different *G* and *Q*. Since at Ri < 0.25, large-scale IGW practically do not affect turbulence, the model predictions accounting for IGW are plotted in Figs. 2-5 only for Ri > 0.25.

Recall that we consider the simplest version of our closure model relevant to the stationary homogeneous regime of turbulence (with no non-local sources of turbulent energies or turbulent fluxes). On the contrary, most of available empirical data represent vertically (and in some cases also horizontally) heterogeneous flows, controlled (besides Ri, G and Q) by additional, practically unavailable parameters. In this context, empirical Ri dependencies of Pr_T , Ri_f , $(\tau/E_K)^2$, $F_z^2/(E_K E_\theta)$, A_z and $E_P E_K^{-1}$ demonstrated by Mauritsen and Svensson (2007) and Zilitinkevich et al. (2007; 2008) are encouraging.

Below we attempt to more accurately determine empirical constants of the model. For this purpose, we rule out data suspicious for strong heterogeneity, and limit our analyses to meteorological data of Kondo et al. (1978), Bertin et al. (1997), Banta et al. (2002), Poulos et al. (2002), Uttal et al. (2002) and Mahrt and Vickers (2005); laboratory data of Strang and Fernando (2001), Rehmann and Koseff (2004) and Ohya (2001); LES data of (Esau 2004) and Zilitinkevich et al. (2008); and DNS data of Stretch et al. (2001).

Empirical Ri-dependencies of the turbulent Prandtl number, \Pr_T , and flux Richardson number, Ri_f, are shown in Figure 2 together with the two kinds of theoretical curves: heavy solid lines calculated neglecting IGW for Ri_f[∞] = 0.2; and bunches of thin lines calculated accounting for IGW (for different *G* and *Q*) in the interval Ri ≥ 0.25. The latter cover the range of variability of presented data, which allows us to at least partially attribute the spread of data to the IGW mechanisms. The same format is used to show the energy to flux ratios: $(E_K / \tau)^2$ and $(E_K E_{\theta})/F_z^2$ in Figure 3; the energy ratios: $A_z = E_z/E_K$ and E_P/E in Figures 4 and 5.

With increasing G, the theory predicts that $(E_K/\tau)^2$ and $(E_K E_\theta)/F_z^2$ increase and A_z decreases. This looks only natural: in contrast to the mean shear, generating only horizontal velocity fluctuations, IGW generate both horizontal and vertical fluctuations and directly contribute to A_z . Similarly, the energy ratio, E_P/E , increases with increasing G due to direct generation of turbulent potential energy by IGW. It is worth mentioning that Figure 3b reveals the linear asymptote: $(E_K E_\theta)/F_z^2 \sim \text{Ri}$ at Ri >> 1.

7. Concluding remarks

In the stably stratified atmospheric and oceanic flows, large-scale IGW directly perform vertical transport of momentum and contribute the TKE and TPE generation. Furthermore, the mean squared potential temperature fluctuation, $\langle \theta^2 \rangle$ proportional to the TPE, essentially controls generation of the vertical turbulent flux of potential temperature, which is why this flux is also affected by IGW.

In contrast to the mean shear, which directly generates only the horizontal component of TKE, large-scale IGW generate all three TKE components: E_x , E_y and E_z , and therefore essentially reduce anisotropy, that is increase the parameter $A_z = E_z/E_K$. This effect is especially pronounced in very stable stratification and quite probably represents the key source of a very large scatter in empirical plots of A_z versus Ri.

Furthermore, large-scale IGW generate both kinetic and potential turbulent energies and, as a rule, increase the share of the potential energy. Consequently, the maximal flux Richardson number ($\operatorname{Ri}_{f}^{\max}$ attainable at $\operatorname{Ri} \to \infty$) is no longer a universal constant ($\operatorname{Ri}_{f}^{\infty}$) as it was in the EFB model, but a variable parameter essentially dependent on both the IGW energy parameter *G*, Eq. (50), and the lapse rate parameter *Q*, Eq. (44). At different *Q*, this effect causes larger as well as smaller values of $\operatorname{Ri}_{f}^{\max}$ (see Figure 1).

At Q < 1.03, the theory leaves room for the values of $\operatorname{Ri}_{f}^{\max}$ exceeding 1 – obviously impossible in the stationary homogeneous flows without IGW, but observed in some experiments. On the

contrary, at Q > 1.03 and sufficiently large values of the wave energy parameter, G, the maximal flux Richardson number, $\operatorname{Ri}_{f}^{\max}$, reaches zero and then becomes negative, which means that the vertical flux of potential temperature, F_z , becomes positive, in spite of $\beta \partial \Theta / \partial z \equiv N^2 > 0$. The point is that IGW directly produce potential temperature fluctuations, which in turn produce the upward contribution to F_z . When it exceeds the contribution due to the potential temperature gradient, the resulting flux changes the sign and becomes counter-gradient.

When the sources of IGW are located at the lower boundary of the air flow ($Z_0 = 0$), in particular, when IGW are generated by the flow interaction with mountains or hills, the vertical flux of momentum caused by IGW, $\tau_{\alpha3}^{WW}$, is negative and contributes to the total (turbulent + wave induced) flux: $\tau_{\alpha3} + \tau_{\alpha3}^{WW} < 0$. This known mechanism is called "wave drag" (e.g., Nappo, 2002).

When the source of IGW is located at the upper boundary of a strongly stratified atmospheric boundary layer trapping the IGW from the free atmosphere, Z_0 can be identified with the boundary-layer height. Then the velocity difference $U(z) - U(Z_0)$ is negative; and the wave-induced vertical flux of momentum, $\tau_{\alpha3}^{WW}$, determined by Eq. (43) is oriented upwards: $\tau_{\alpha3}^{WW} > 0$. It follows that $\tau_{\alpha3}^{WW}$ counteracts the ordinary vertical turbulent flux of momentum, $\tau_{\alpha3} < 0$; so that the total momentum flux and therefore the level of turbulence in the ABL diminish.

To the best of our knowledge, the above mentioned IGW mechanism leading to the countergradient heat transfer at large positive gradient Richardson numbers, as well as the upward transfer of momentum and consequent weakening of the boundary-layer turbulence by trapped IGW, have not been considered until present. The trapped-wave effect could form the basis for dangerous air pollution events and is therefore of practical interest.

It goes without saying that the above unexpected theoretical predictions call for empirical verification. Empirical constants of our turbulence closure model, the most important of which is $\operatorname{Ri}_{f}^{\infty}$, also need to be more carefully determined from field and laboratory experiments, DNS and LES.

Acknowledgements

This work has been supported by the EC FP7 projects ERC PBL-PMES (No. 227915) and MEGAPOLI (No. 212520), and the Israel Science Foundation governed by the Israel Academy of Sciences (grant No. 259/07).

References

- Baines, P. G., 1995: *Topographic Effects in Stratified Flows*. Cambridge Univ. Press, New York, 482 pp.
- Banta, R. M., Newsom, R.K., Lundquist, J. K., Pichugina, Y. L., Coulter, R. L., and Mahrt, L., 2002: Nocturnal low-level jet characteristics over Kansas during CASES-99, *Boundary-Layer Meteorol.*, **105**, 221–252.
- Baumert, H., Peters, H., 2004: Turbulence closure, steady state, and collapse into waves. *J. Phys. Oceanogr.*, **34**, 505–512.
- Baumert, H., Peters, H., 2009: Turbulence closure: turbulence, waves and the wave-turbulence transition Part 1: Vanishing mean shear. *Ocean Sci.*, **5**, 47-58.
- Beer, T., 1974: Atmospheric Waves. Wiley, New York, 300 pp.
- Bertin, F., Barat, J., and Wilson, R., 1997: Energy dissipation rates, eddy diffusivity, and the Prandtl number: An in situ experimental approach and its consequences on radar estimate of turbulent parameters, *Radio Science*, **32**, 791-804.
- Canuto, V. M. and Minotti, F., 1993: Stratified turbulence in the atmosphere and oceans: a new sub-grid model. *J. Atmos. Sci.* **50**, 1925-1935.
- Canuto, V. M., Cheng, Y., Howard, A .M., and Esau I. N., 2008: Stably stratified flows: a model with no Ri(cr). *J. Atmos. Sci.* **65**, 2437-2447
- Cheng, Y., Canuto, V. M. and Howard, A. M., 2002: An improved model for the turbulent PBL. *J. Atmosph. Sci.*, **59**, 1550-1565.
- Chimonas, G., 1999: Steps, waves and turbulence in the stably stratified planetary boundary layer. *Boundary-Layer Meteorology*, **90**, 397–421.
- Churchill, S. W., 2002: A reinterpretation of the turbulent Prandtl number. *Ind. Eng. Chem. Res.*, **41**, 6393 -6401.
- Einaudi, F., and Finnigan, J. J., 1993: Wave-turbulence dynamics in the stably stratified boundary layer. *J. Atmosph. Sci.*, **50**, 1841-1864.
- Einaudi, F., Finnigan, J. J., and Fua, D., 1984: Gravity wave turbulence interaction in the presence of a critical level. J. Atmosph. Sci., 41, 661-667.
- Elperin, T., Kleeorin, N. and Rogachevskii, I., 1996: Isotropic and anisotropic spectra of passive scalar fluctuations in turbulent fluid flow. *Phys. Rev. E*, **53**, 3431-3441.
- Elperin, T., Kleeorin, N., Rogachevskii, I., and Zilitinkevich, S., 2002: Formation of large-scale semi-organized structures in turbulent convection. *Phys. Rev. E*, **66**, 066305 (1-15).
- Elperin, T., Kleeorin, N., Rogachevskii, I., and Zilitinkevich, S., 2006: Turbulence and coherent structures in geophysical convection. *Boundary-layer Meteorol.* **119**, 449-472.
- Esau, I., 2004: Simulation of Ekman boundary layers by large eddy model with dynamic mixed sub-filter closure, *Environmental Fluid Mech.*, **4**, 273-303.
- Finnigan, J. J., 1988: Kinetic energy transfer between internal gravity waves and turbulence. J. Atmosph. Sci., 45, 486-505.
- Finnigan, J. J., 1999: A note on wave-turbulence interaction and the possibility of scaling the very stable boundary layer. *Boundary-Layer Meteorology*, **90**, 529-539.
- Finnigan, J. J., and Einaudi, F., 1981: The interaction between an internal gravity wave and the planetary boundary layer. Part II: Effect of the wave on the turbulence structure. *Quart. J. Roy. Met. Soc.* 107, 807-832.

- Finnigan, J. J., Einaudi, F., and Fua, D., 1984: The interaction between an internal gravity wave and turbulence in the stably-stratified nocturnal boundary layer. J. Atmosph. Sci., 41, 2409-2436.
- Fofonoff, N. P., 1969: Spectral characteristics of internal waves in the ocean. *Deep-Sea Res.* 16, 58-71.
- Foken, T., 2006: 50 years of the Monin–Obukhov similarity theory. *Boundary-Layer Meteorology*, **119**, 431-447.
- Fritts, D. C., and M. J. Alexander, 2003: Gravity wave dynamics and effects in the middle atmosphere, *Rev. Geophys.*, **41**, 1003, 1-64.
- Garrett, C., and Munk, W., 1979: Internal waves in the ocean. *Annu. Rev. Fluid Mech*, **11**, 339–369.
- Gossard, E. E., and Hooke, W. H., 1975: Waves in the Atmosphere, Elsevier, New York, 456 pp.
- Jacobitz, F. G., Rogers, M. M., and Ferziger, J. H., 2005: Waves in stably stratified turbulent flow, *J. Turbulence*, **6**, 1-12.
- Jin, L. H., So, R. M. C., and Gatski, T. B., 2003: Equilibrium states of turbulent homogeneous buoyant flows, *J. Fluid Mech.*, **482**, 207-233.
- Kaimal, J. C., and Fennigan, J. J., 1994: *Atmospheric Boundary Layer Flows*. Oxford University Press, New York, 289 pp.
- Kolmogorov, A. N., 1941: Energy dissipation in locally isotropic turbulence. *Doklady AN SSSR*, **32**, No.1, 19-21.
- Kondo, J., Kanechika, O., and Yasuda, N. 1978 Heat and momentum transfer under strong stability in the atmospheric surface layer. *J. Atmos. Sci.*, **35**, 1012-1021.
- Kurbatsky, A. F., 2000: Lectures on Turbulence. Novosibirsk State University Press, Novosibirsk, 118 pp.
- L'vov, V. S., Pomyalov, A., Procaccia I., and Zilitinkevich, S. S., 2006: Phenomenology of wall bounded Newtonian turbulence. *Phys. Rev.*, **E 73**, 016303 1-13.
- L'vov, V. S., Procaccia, I., and Rudenko, O., 2008: Turbulent fluxes in stably stratified boundary layers. *Physica Scripta*, **T132**, 014010 1-15.
- L'vov, V. S., and Rudenko, O., 2008: Equations of motion and conservation laws in a theory of stably stratified turbulence. *Physica Scripta*, **T132**, 014009 1-5.
- Mahrt, L., and Vickers, D., 2005: Boundary layer adjustment over small-scale changes of surface heat flux. *Boundary-Layer Meteorol.*, **116**, 313-330.
- Mauritsen, T., and Svensson, G., 2007: Observations of stably stratified shear-driven atmospheric turbulence at low and high Richardson numbers. J. Atmos. Sci., 64, 645-655.
- Mauritsen, T., Svensson, G., Zilitinkevich, S.S., Esau, I., Enger, L., and Grisogono, B., 2007: A total turbulent energy closure model for neutrally and stably stratified atmospheric boundary layers, J. Atmos. Sci., 64, 4117–4130
- Miropolsky, Yu. Z., 1981: Dynamics of Internal Gravity Waves in the Ocean. Gidrometeoizdat, Leningrad, 302 pp. (Translation in English published in 2006).
- Moser, R. G., Kim, J., and Mansour, N. N., 1999: Direct numerical simulation of turbulent channel flow up to Re = 590. *Phys. Fluids*, **11**, 943-945.
- Nappo, C. J., 2002: An Introduction to Atmospheric Gravity Waves. Academic Press, London, 276 pp.
- Ohya, Y., 2001: Wind-tunnel study of atmospheric stable boundary layers over a rough surface, *Boundary-Layer Meteorol.*, **98**, 57-82.

- Pochapsky, H., 1972: Internal waves and turbulence in the deep ocean. J. Phys. Oceanogr., 2, 96-103.
- Polzin, K., 2004a: A heuristic description of internal wave dynamics. J. Phys. Oceanogr., 34, 214–230.
- Polzin, K., 2004b: Idealized solutions for the energy balance of the fine scale internal wave field. *J. Phys. Oceanogr.*, **34**, 231–246.
- Poulos, G. S., Blumen, W., Fritts, D. C., Lundquist, J. K., Sun, J., Burns, S. P., Nappo, C., Banta, R., Newsom, R., Cuxart, J., Terradellas, E., Balsley B., and Jensen, M., 2002: CASES-99: A Comprehensive Investigation of the Stable Nocturnal Boundary Layer, *Bull. Amer. Meteorol. Soc.*, 83, 555-581.
- Rehmann, C. R., Koseff, J. R., 2004: Mean potential energy change in stratified grid turbulence *Dynamics of Atmospheres and Oceans*, **37**, 271–294.
- Rotta, J. C., 1951: Statistische theorie nichthomogener turbulenz, Z. Physik, 129, 547-572.
- Staquet, C., and Sommeria, J., 2002: Internal gravity waves: From instabilities to turbulence, *Annu. Rev. Fluid Mech.* **34**, 559–593.
- Strang, E. J., and Fernando, H. J. S., 2001: Vertical mixing and transports through a stratified shear layer. *J. Phys. Oceanogr.*, **31**, 2026-2048.
- Stretch, D. D., Rottman, J. W., Nomura, K. K., and Venayagamoorthy, S. K., 2001: Transient mixing events in stably stratified turbulence, In: 14th Australasian Fluid Mechanics Conference, Adelaide, Australia, 10-14 December 2001.
- Thorpe, S. A., 2004: Recent developments in the study of ocean turbulence, *Annu. Rev. Earth Planet. Sci.*, **32**, 91–109.
- Turner, J. S., 1973: Buoyancy effects in fluids. Cambridge University Press, Cambridge, pp. 431
- Umlauf, L. and Burchard, H., 2005: Second-order turbulence closure models for geophysical boundary layers. A review of recent work. *Continental Shelf Research*, **25**, 725-827.
- Uttal, T., Curry, J. A., McPhee, M. G., Perovich, D. K. and 24 other co-authors, 2002: Surface Heat Budget of the Arctic Ocean, *Bull. Amer. Meteorol. Soc.*, **83**, 255-276.
- Weinberg, S., 1962: Eikonal method in magnetohydrodynamics, *Phys. Rev.*, **126**, 1899-1909.
- Wurtele, M. G., Sharman, R. D., Datta A., 1996: Atmospheric lee waves. *Annu. Rev. Fluid Mech.* **28**, 429–476.
- Zilitinkevich, S., 2002: Third-order transport due to internal waves and non-local turbulence in the stably stratified surface layer. *Quart. J. Roy. Met. Soc.* **128**, 913-925.
- Zilitinkevich, S., and Esau, I., 2007: Similarity theory and calculation of turbulent fluxes at the surface for the stably stratified atmospheric boundary layers. *Boundary-Layer Meteorol.* 125, 193-296.
- Zilitinkevich, S. S., Elperin, T., Kleeorin, N., Rogachevskii, I. 2007: Energy- and flux budget (EFB) turbulence closure model for stably stratified flows. Part I: Steady-state, homogeneous regimes. *Boundary-Layer Meteorol.* **125**, 167-192.
- Zilitinkevich, S. S., Elperin, T., Kleeorin, N., Rogachevskii, I., Esau, I., Mauritsen, T., Miles, M., 2008: Turbulence energetics in stably stratified geophysical flows: strong and weak mixing regimes. *Quart. J. Roy. Met. Soc.* **134**, 793-799.

Figure captions

Figure 1. Maximal values $\operatorname{Ri}_{f}^{\max}$ (attainable at $\operatorname{Ri} \to \infty$) of the flux Richardson number, $\operatorname{Ri}_{f} = -\beta F_{z}(\tau S)^{-1}$, as functions of the wave energy parameter, *G*, Eq. (50), for different values of the lapse rate parameter, *Q*, Eq. (44).

Figure 2. Ri-dependences of (a) turbulent Prandtl number, $Pr_T = K_M / K_H$, and (b) flux Richardson number, Ri_f . Data points show *meteorological observations*: slanting black triangles (Kondo et al., 1978), snowflakes (Bertin et al., 1997); *laboratory experiments*: black circles (Strang and Fernando, 2001), slanting crosses (Rehmann and Koseff, 2004), diamonds (Ohya, 2001); *LES*: triangles (Zilitinkevich et al., 2008); and *DNS*: five-pointed stars (Stretch et al., 2001). Curves are plotted after our model (with $Ri_f^{\infty} = 0.2$): thick solid lines for the no-IGW regime (G = 0); thin dashed-dotted lines for Q = 1 and G = 5; dashed lines for Q = 1 and G = 0.3; dotted lines for Q = 1.5 and G = 0.2.

Figure 3. Same as in Figure 2 but for the energy to flux ratios: (a) $(E_K/\tau)^2$ and (b) $(E_K E_\theta)/F_z^2$. Data points show *meteorological observations*: squares [CME = Carbon in the Mountains Experiment, Mahrt and Vickers (2005)], circles [SHEBA = Surface Heat Budget of the Arctic Ocean, Uttal et al. (2002)], overturned triangles [CASES-99 = Cooperative Atmosphere-Surface Exchange Study, Poulos et al. (2002), Banta et al. (2002)]; *laboratory experiments*: diamonds (Ohya, 2001); and *LES*: triangles (Zilitinkevich et al. (2008). Thick solid lines show the no-IGW version of the model (G = 0). Other lines are in Fig. 3a: thin dashed-dotted lines for Q = 1 and G = 0.5, thin solid lines for Q = 1.5 and G = 0.3, dotted lines for Q = 1.5 and G = 0.2; and in Fig. 3b: thick dashed lines for Q = 1 and G = 0.1, thin dashed-dotted lines for Q = 1.5 and G = 0.1, thin dashed-dotted lines for Q = 1.5 and G = 0.1, thin dashed-dotted lines for Q = 1.5 and G = 0.1, thin dashed-dotted lines for Q = 1.5 and G = 0.05.

Figure 4. Same as in Figures 2 and 3 but for the energy ratio $A_z = E_z/E_K$ with additional DNS data of Stretch et al. (2001) shown by five-pointed stars. The theoretical curve for the no-IGW regime (G = 0) is shown by the thick solid line; other theoretical curves are: thin dashed-dotted, for Q = 1 and G = 5; thick dashed, for Q = 1 and G = 1; thick dashed-dotted, for Q = 1 and G = 0.05; thin dotted, for Q = 1 and G = 0.05; thin dashed, for Q = 1.5 and G = 0.3; thick dotted, for Q = 1.5 and G = 0.2.

Figure 5. The ratio of the potential to total turbulent energies, E_P/E , versus the gradient Richardson number, Ri. Data points show *meteorological observations*: overturned triangles [CASES-99 = Cooperative Atmosphere-Surface Exchange Study, Poulos et al. (2002), Banta et al. (2002)]; *laboratory experiments*: diamonds (Ohya, 2001); and *LES*: triangles (Zilitinkevich et al. (2008). Curves are plotted after our model with $\operatorname{Ri}_{f}^{\infty} = 0.2$: thick solid line for the no IGW

regime (G = 0); thin dashed-dotted line for Q = 1 and G = 5; thick dashed line for Q = 1 and G = 1; thick dashed-dotted line for Q = 1 and G = 0.5; thin dashed line for Q = 1 and G = 0.1; thin solid line for Q = 1.5 and G = 0.3; dotted line for Q = 1.5 and G = 0.2.

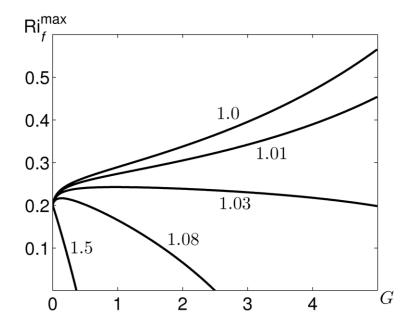


Figure 1.

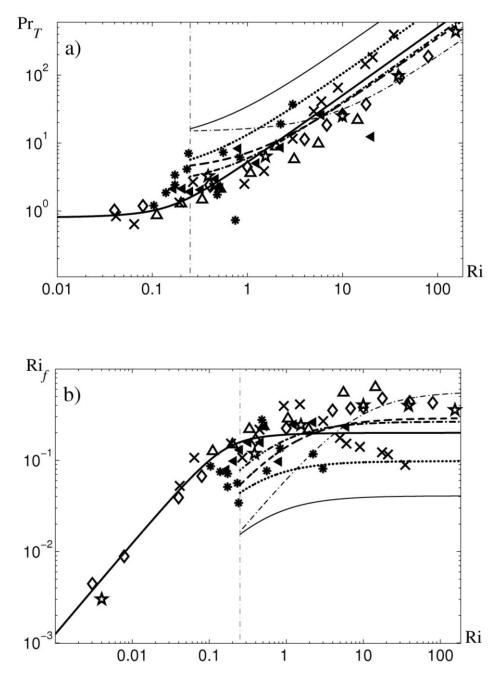
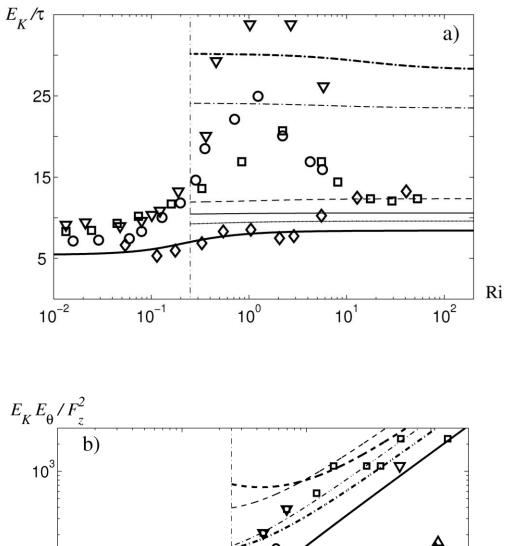


Figure 2.



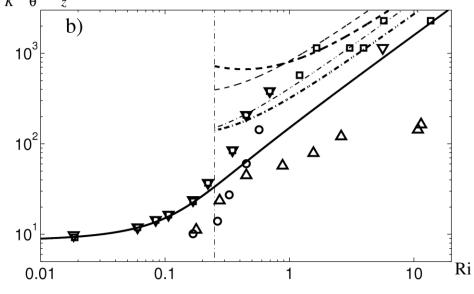


Figure 3.

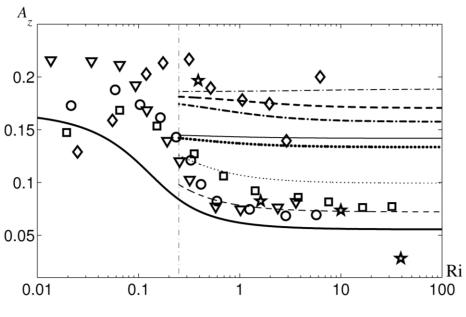


Figure 4

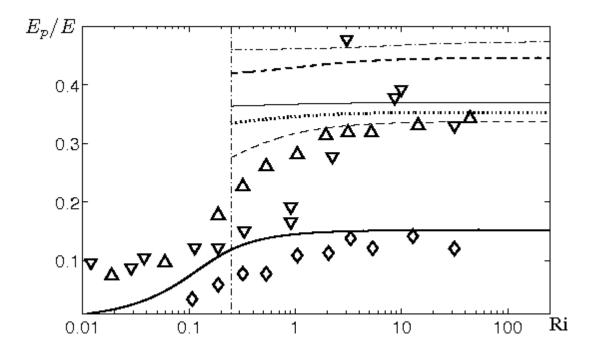


Figure 5