Many-body theory for angular resolved photoelectron spectra of metal clusters

Andrey V. Solov'yov*

Frankfurt Institute for Advanced Studies, Ruth-Moufang-Str. 1, D-60438 Frankfurt am Main, Germany

Roman G. Polozkov and Vadim K. Ivanov[†] St. Petersburg State Polytechnical University, Politekhnicheskaya 29, Saint-Petersburg 195251, Russia[‡] (Dated: November 1, 2018)

Angular resolved photoelectron spectra of metal clusters have been experimentally measured for the first time only recently [1]. These measurements have been performed systematically for sodium clusters in a broad range of cluster sizes. This work attracted a lot of attention and was reported practically at all major international cluster conferences because it revealed a very non-trivial behavior of the angular anisotropy parameter with respect to photon energy and provided a method for probing the angular momentum character of the valence orbitals of free nanoclusters. Initial attempts to explain these observations within single particle approximations fail completely [1]. In this Letter we present a consistent many-body theory for the description of angular resolved photoelectron spectra of metal clusters. Jellium model formalism is employed. Our calculations demonstrate the dominant role of the many-body effects in the formation of angular distributions of photoelectrons emitted from sodium clusters and are in a good agreement with experimental data reported in [1]. The concrete comparison of theory and experiment has been performed for the photoionization of Na_7^- and Na_{19}^- anions being characterized by the entirely closed shells of delocalized electrons.

PACS numbers: 36.40.-c,32.80.Gc,33.60.+q,36.40.Wa,

The problem of photoionization of metal clusters has been studied intensively during the last two decades, see e.g. [2] and references therein. During this period a number of important achievements have been made. Thus, the plasmon resonances have been observed in small metal clusters of nanometer size for different materials, e.g. Na, K, Mg, in fullerenes and in many other cases of study, for references see [2]. The structure of these plasmon resonances have been studied in detail. It was established that patterns of plasmon resonances in many cases are determined by the deformation parameter of the cluster. This result is very important because it provides a method of monitoring the cluster size and its shape. A comprehensive review of the results in this field can be found in [3].

The detail geometrical structure of mass selected clusters has been also studied by means of photoelectron spectroscopy and the density functional theory (DFT). Thus, for sodium cluster anions with up to 57 atoms the geometrical structures have been determined with high accuracy from the comparison of DFT calculations results with measured photoelectron spectra [4, 5].

The measurement of photoabsorption and photoionization of small mass selected clusters is not a trivial task. Until recently the measurement was fulfilled only for the total photoionization or photoabsorption cross sections of various cluster targets. In the recent work [1] the first measurement of angular resolved photoelectron spectra of sodium clusters has been reported. These experiments have been performed for negatively charged sodium ions (anions) in a broad range of cluster sizes $3 \leq N \leq 147$ [1]. These experiments allowed to probe the angular momenta of single electron orbitals in sodium metal clusters. In the work [1] it was also demonstrated that simple models based on single electron treatment of the photoionization process fail to describe the angular anisotropy of photoelectrons emitted in the process of photoionization of cluster anions.

In this Letter we present a consistent many-body theory for the description of angular resolved photoelectron spectra of metal clusters. As a case of study sodium cluster anions have been chosen. The Hartree-Fock (HF) approximation has been used as a single particle theoretical framework. Many-electron correlations have been accounted for within the Random Phase Approximation with Exchange (RPAE). The results of calculations allow one to conclude that many-electron correlations play the very essential role in the formation of angular distributions of photoelectrons in the process of photoionization of metal clusters. This effect is a consequence of the large dynamic polarizability of metal cluster targets, being entirely determined by many-electron correlations in the vicinity of the plasmon resonance frequencies. In this Letter we consider the most characteristic case of a spherically symmetric cluster target and apply the jellium model for the description of the photoionization process. This model proved to be well applicable for the description of electronic structure [8] and collision processes involving metal clusters and fullerenes [2, 3]. Cross sections of the collision processes are very sensitive to the correct accounting for many-electron correlations, see [2, 3] and references therein. In this Letter we limit our description by the cluster targets possessing the spherical symmetry, which corresponds to the case of the so-called magic clusters, i.e. clusters with the entirely closed electronic shells. For the concrete analysis and illustration we have chosen the Na_7^- and Na_{19}^- magic clusters.

Let us note here also that the angular anisotropy of photoelectrons emitted in the process of photoionization of atomic negative ions has been investigated in sufficient detail both theoretically and experimentally (see, for example, review [6]). It was demonstrated that the parameter of angular anisotropy β [7] is very sensitive to accounting for the manyelectron correlation effects. Thus, it is not a surprise the failure of single particle approaches reported in [1] for the case of the photoionization of cluster targets.

The characteristic features of small metallic clusters, like the shell structure of delocalized electrons or plasmon excitations, can be well understood in terms of quantum motion of the delocalised valence electrons moving in the field created by themselves and the positively charged ionic core [8]. This concept, known as the jellium model for metallic clusters, can be also utilized for the description of a metallic cluster anions.

In this work for the elucidation of the role of many-electron correlations in the formation of angular distributions of photoelectrons we have addressed to the most characteristic example. Thus, we considered the magic cluster anions possessing the spherical symmetry due to the entire closure of their electronic shells. In this case the complicated ionic structure can be reduced with the sufficient accuracy to the uniformed spherically symmetric positive charge distribution, named below also as ionic core.

Within the Hartree-Fock (HF) approximation the ground state many-electron wave function of the electronic subsystem is defined by the Slater determinant constructed of singleelectron wave functions $\varphi_i(\mathbf{x})$, being solutions of the system of coupled integral-differential equations:

$$(\hat{T} + \hat{U}_{core} + \hat{V}_{el})\varphi_i(\mathbf{x}) = \epsilon_i \,\varphi_i(\mathbf{x}),\tag{1}$$

where \hat{T} is the kinetic energy operator, \hat{U}_{core} is the potential of the ionic core and \hat{V}_{el} is

the electron-electron interaction including direct and exchange terms. The atomic system of units $|e| = m_e = \hbar = 1$ is used throughout the paper.

When calculating the ground state wave functions, the system of equations (1) should be treated as coupled and to be solved self-consistently. Each equation in (1) can be solved by an iterative procedure. The eigen-values of these equations are the single-electron energies ϵ_i . In a spherically symmetric field, the single electron wave functions in (1) can be expressed as $\varphi_{n_i,l_i,m_i}(\vec{r})$, where n_i, l_i, m_i are the principal, orbital, magnetic quantum numbers of the orbital i. This means that when neglecting the spin-orbital interaction the cluster electronic shells with quantum numbers nl consist of 2(2l + 1) electrons. For instance, in the case of Na_7^- and Na_{19}^- the electronic configurations of the ground state have the form: $1s^2 2p^6$ and $1s^2 2p^6 3d^{10} 2s^2$, respectively.

The wave function of a detached photoelectron can also be obtained from equation (1) as a solution with the fixed energy $\varepsilon = I_p + \omega$ obeying certain asymptotic behavior [9], where I_p is the ionization potential of the initial state and ω is the photon energy. The wave functions of excited states have been calculated both in the field of a "frozen" electronic cluster core with the created vacancy and with the entirely rearranged residual electronic structure of the cluster. The latter case corresponds to the situation of the so-called static rearrangement.

Within the dipole approximation the angular distribution of photoelectrons ionized from nl-state by linearly polarized light can be written in a well-known general form [7]:

$$\frac{d\sigma_{nl}(\omega)}{d\Omega} = \frac{\sigma_{nl}(\omega)}{4\pi} (1 + \beta_{nl}(\omega)P_2(\cos\theta)), \qquad (2)$$

where $\sigma_{nl}(\omega)$ is the total photoionization cross section from nl state, ω is the photon energy, $P_2(\cos \theta)$ is the Legendre polynomial of the second order, θ is the electron emission angle with respect to the polarization of the incident light. The angular asymmetry parameter β [7] in the single-electron approximation reads as [9]

$$\beta_{nl}(\omega) = \frac{1}{(d_{l-1}^2 + d_{l+1}^2)} [(l-1)d_{l-1}^2 + (l+2)d_{l+1}^2 - 6\sqrt{l(l+1)}d_{l-1}d_{l+1}\cos(\delta_{l+1} - \delta_{l-1})].$$
(3)

Here $\delta_{l\pm 1}$ is the phase of photoelectron, l is the orbital momentum of the ionized shell and $d_{l\pm 1}$ is the reduced dipole matrix element, which can be obtained from photoionization amplitude within the dipole approximation $\langle \epsilon l \pm 1 | \hat{d} | n l \rangle$ by the integration over angles and the summation over spin variables. In the length form it reads as

$$d_{l\pm 1} = (-1)^{l_{>}} \sqrt{l_{>}} \int_{0}^{\infty} P_{nl}(r) r P_{\epsilon l\pm 1}(r) dr,$$
(4)

where $P_{nl}(r)$ and $P_{\epsilon l \pm 1}(r)$ are the radial parts of initial and excited states wave functions, $l_{>} = l + 1$ for transitions $(l \rightarrow l + 1)$ and $l_{>} = l$ for the case of $(l \rightarrow l - 1)$.

There is a certain threshold value for the angular anisotropy parameter β in the cross section of photodetachment from negative ions [6]. For l > 1 it is equal to

$$\beta_{nl} \to \frac{l-1}{2l+1} \tag{5}$$

In the case l = 0 the β parameter is equal to 2.

Expression for the angular distribution of photoelectrons within consistent many-body theory accounting for many-electron correlations has been derived for the first time in [10]. In this formalism the reduced dipole matrix elements become complex. The expression for β becomes rather cumbersome and reads as [9]:

$$\beta_{nl}(\omega) = \frac{1}{(|D_{l-1}|^2 + |D_{l+1}|^2)} \{(l-1)|D_{l-1}|^2 + (l+2)|D_{l+1}|^2 + 6\sqrt{l(l+1)} \times \\ \times [(ReD_{l-1}ReD_{l+1} + ImD_{l-1}ImD_{l+1}) \times \\ \times \cos(\delta_{l+1} - \delta_{l-1}) - (ReD_{l-1}ImD_{l+1} - ReD_{l+1}ImD_{l-1}) \times \\ \times \sin(\delta_{l+1} - \delta_{l-1})]\}$$

$$(6)$$

where $D_{l\pm 1}$ are the complex reduced amplitudes obtained from the dipole matrix elements $\langle \epsilon l \pm 1 | \hat{D}(\omega) | n l \rangle$ being solutions of the RPAE equation. In the matrix form the RPAE equation reads as [9]:

$$\langle \epsilon l \pm 1 | \hat{D}(\omega) | n l \rangle = \langle \epsilon l \pm 1 | \hat{d} | n l \rangle + \\ + \left(\sum_{\substack{i_4 > F\\i_3 \le F}} - \sum_{\substack{i_3 > F\\i_4 \le F}} \right) \frac{\langle i_4 | \hat{D}(\omega) | i_3 \rangle \langle i_3, \epsilon l \pm 1 | \hat{U} | i_4, n l \rangle}{\omega - \epsilon_4 + \epsilon_3 + i\delta}$$
(7)

where indices i_3 and i_4 describe the virtual electron-hole excitations, the combined matrix element $\langle \hat{U} \rangle$ is a sum of the direct and the exchange Coulomb matrix elements $\langle \hat{V} \rangle$:

$$\langle i_3, \epsilon l \pm 1 | \hat{U} | i_4, n l \rangle =$$

= $\langle i_3, \epsilon l \pm 1 | \hat{V} | i_4, n l \rangle - \langle \epsilon l \pm 1, i_3 | \hat{V} | i_4, n l \rangle$ (8)

In calculations we take into account correlations between all possible transitions $nl \rightarrow \epsilon l \pm 1$.

Using the formalism presented above we have calculated the angular anisotropy parameter β for the photoionization cross section of the magic Na_7^- and Na_{19}^- cluster anions. Calculations have been performed in the single particle HF approximation and also with accounting for many-electron correlations.

In Fig. 1 we present comparison of the experimental data from [1] with the results of our calculations of angular anisotropy parameter β for the photoionization of 2p shell of the Na_7^- cluster performed in the single particle HF approximation. Different experimental dependencies A, B, C in Fig. 1 correspond to the photodetachment of p-electrons from different sublevels of the 2p-orbital arising due to its splitting by the crystalline field of the cluster. In the paper [1] there was also performed the calculation of the parameter β in a single-particle approximation with the use of the self-consistent Ekardt potential and additional accounting for the image-charge and dipole potentials. Our result here is based on Eq. (3) with the amplitudes being calculated using the HF wave functions. As it follows from Eq. (5) the threshold value of β for the p-photoelectrons should be equal to 0. From the results obtained it is clear that within a single-particle formalism it is neither impossible to derive the correct threshold value for β nor the overall correct behavior of $\beta(\omega)$ corresponding to the experimentally measured dependence.

In order to elucidate the role of many-electron correlations calculation of the angular anisotropy parameter β has been performed on the basis of the RPAE equation Eq. (6), from which the amplitudes $D_{l\pm 1}$ have been derived. In Fig. 2 the results of this calculation of β for the photoionization of Na_7^- cluster are presented and compared with the experimental results from [1]. Comparison of Figs. 1 and 2 demonstrates that accounting for manyelectron correlations leads to a qualitative change of behavior of the calculated dependence and thus the angular distribution of photoelectrons. Fig. 2 demonstrates also that the consistent many-body theory leads to the correct threshold value of the parameter β and

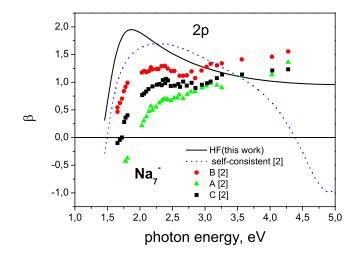


FIG. 1: Angular anisotropy parameter β for the photoionization cross section of the Na_7^- cluster versus photon energy; solid line is a result of the HF approach derived in this work; dotted line is a result of a single-particle approach used in [1]; A, B, C are the experimentally measured dependencies [1].

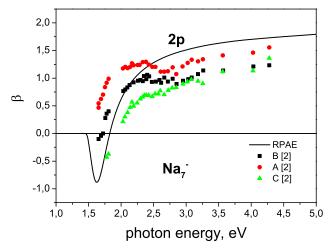


FIG. 2: Angular anisotropy parameter β for the photoionization cross section of the Na_7^- cluster versus photon energy; solid line is a result of the RPAE calculation accounting for many-electron correlations; A,B,C are the experimentally measured dependencies from [1].

improves substantially the agreement of theoretical results with experimental data.

A similar calculation and analysis of β have been performed for the photodetachment from the Na_{19}^- cluster anion. In this case we have calculated the wave functions for outgoing photoelectrons in the entirely rearranged electronic cluster core. In Fig. 3 we compare the obtained dependence $\beta(\omega)$ for the d-shell photoionization of the Na_{19}^- cluster. As in the case of the Na_7^- cluster different experimental dependencies B,C,D,E correspond to

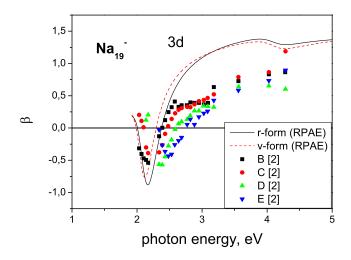


FIG. 3: Angular anisotropy parameter β for the photoionization cross section of the Na_{19}^- cluster versus energy of photon; solid and doted lines are the RPAE results; dependencies B,C,D,E are the experimental data [1].

the photoionization from the sublevels of the 3*d*-orbital splitted by the crystalline field of the cluster. Note that the calculated dependence of $\beta(\omega)$ on ω possesses a characteristic minimum in the vicinity of the threshold, which is well seen in the all experimental curves. A small deviation of the parameter β calculated using the length and the velocity form of the amplitudes $D_{l\pm 1}$ arises due to accounting for the electronic cluster core rearrangement in the static approximation. A small shift in ω of the calculated curves with respect to the experimental ones is a result of some deviation of the experimental value of I_p from the one calculated within the jellium model framework.

In this paper for the first time the consistent many-body theory has been applied to the calculation of the angular distributions of photoelectrons emitted the process of photoionization of metal clusters. The concrete analysis was performed for sodium cluster anions Na_7^- and Na_{19}^- possessing nearly spherical geometry arising due to the closure of all electronic shells of delocalized electrons. For these clusters we have calculated the parameter of angular anisotropy β of the photoionization cross sections. These calculations revealed the very important role of many-electron correlations in the formation of angular distributions of photoelectrons and explained the behavior of the angular anisotropy parameter $\beta(\omega)$ versus photon energy for sodium clusters recently measured in [1].

The next logical step of these investigations could be an extension of the formalism presented in this Letter for clusters with partially filled shells. This treatment is to be performed within the framework of the deformed jellium model [11]. The most detail description of the problem, of course, should take into account the detail geometrical structure of the ionic core. Also, for the accurate description of the near threshold behavior of the photoionization cross sections of negative ions one need to account for the effect of dynamical polarization of the electronic core, i.e. for the polarization of the electronic core by the outgoing electron, as well as the relaxation processes of the electronic core. This can be achieved by the method combining the Dyson equation method and RPAE [6, 12]. All these problems can be addressed for different type of metal clusters (Au, Ag, Mg, Al, K, Sr etc) and remain open for further investigations in this field.

We are thankful to Dr. Andrei Korol and Dr. Andrei Ipatov for helpful discussions.

- * URL: http://www.fias.uni-frankfurt.de/mbm/; Email address: solovyov@fias.uni-frankfurt.de; On leave from: A.F. Ioffe Physical-Technical Institute, St Petersburg, Russia
- [†] URL: http://www.physics.spbstu.ru
- [‡] Email address: ivanov@tuexph.stu.neva.ru
- C. Bartels, C. Hock, J. Huwer, R. Kuhnen, J. Schwobel, and B. von Issendorff, Science 323, 1323 (2009)
- [2] J.P. Connerade, A.V. Solov'yov (eds), Latest Advances in Atomic Clusters Collisions: Structure and Dynamics from the Nuclear to the Biological Scale, Imperial College Press, London, 2008; Latest Advances in Atomic Clusters Collisions: fission, fusion, electron, ion and photon impact, Imperial College Press, London, 2004
- [3] A.V. Solov'yov, International Journal of Modern Physics B19 (28) 4143 (2005)
- [4] M. Moseler, B. Huber, H. Hakkinen, U. Landman, G. Wrigge, M. Astruc Hoffmann and B. von Issendorff, Phys. Rev. B 68, 165413 (2003)
- [5] O. Kostko, B. Huber, M. Moseler and B. von Issendorff, Phys. Rev. Lett. 98 (4), 043401 (2007)
- [6] V. K. Ivanov, J. Phys. B: At. Mol. Opt. Phys. 32, R67 (1999)
- [7] J. Cooper and R.N. Zare, J.Chem.Phys. 48, 942 (1968); J.Chem.Phys. 49, 4252 (1968)
- [8] W. Ekardt (ed.), Metal clusters, (John Wiley, New York 1999).

- M.Ya. Amisia and L.V. Chernysheva, Automatic system of investigation of atoms, (Leningrad, Nauka, 1983)
- [10] M. Ya. Amusia, N.A. Cherepkov and L.V. Chernysheva, Phys. Lett. 40A, 15 (1972)
- [11] A.G. Lyalin, S. K. Semenov, A. V. Solov'yov, N. A. Cherepkov and W. Greiner, J. Phys. B: At. Mol. Opt. Phys. 33, 3653 (2000)
- [12] V.K. Ivanov, G.Yu. Kashenock, G.F. Gribakin, A.A. Gribakina, J.Phys.B: At.Mol.Opt.Phys. 29, 2669 (1996)