Search for Excited Quarks in ep Collisions at HERA

H1 Collaboration

Abstract

A search for excited quarks is performed using the full $e^{\pm}p$ data sample collected by the H1 experiment at HERA, corresponding to a total integrated luminosity of 475 pb⁻¹. The electroweak decays of excited quarks $q^* \rightarrow q\gamma$, $q^* \rightarrow qZ$ and $q^* \rightarrow qW$ with subsequent hadronic or leptonic decays of the W and Z bosons are considered. No evidence for first generation excited quark production is found. Mass dependent exclusion limits on q^* production cross sections and on the ratio f/Λ of the coupling to the compositeness scale are derived within gauge mediated models. These limits extend the excluded region compared to previous excited quark searches.

Accepted by Phys. Lett. B

F.D. Aaron^{5,49}, C. Alexa⁵, K. Alimujiang¹¹, V. Andreev²⁵, B. Antunovic¹¹, A. Asmone³³, S. Backovic³⁰, A. Baghdasaryan³⁸, E. Barrelet²⁹, W. Bartel¹¹, K. Begzsuren³⁵, A. Belousov²⁵, J.C. Bizot²⁷, V. Boudry²⁸, I. Bozovic-Jelisavcic², J. Bracinik³, G. Brandt¹¹, M. Brinkmann¹², V. Brisson²⁷, D. Bruncko¹⁶, A. Bunyatyan^{13,38}, G. Buschhorn²⁶, L. Bystritskaya²⁴, A.J. Campbell¹¹, K.B. Cantun Avila²², F. Cassol-Brunner²¹, K. Cerny³², V. Cerny^{16,47}, V. Chekelian²⁶, A. Cholewa¹¹, J.G. Contreras²², J.A. Coughlan⁶, G. Cozzika¹⁰, J. Cvach³¹, J.B. Dainton¹⁸, K. Daum^{37,43}, M. Deák¹¹, Y. de Boer¹¹, B. Delcourt²⁷, M. Del Degan⁴⁰, J. Delvax⁴, A. De Roeck^{11,45}, E.A. De Wolf⁴, C. Diaconu²¹, V. Dodonov¹³, A. Dossanov²⁶, A. Dubak^{30,46}, G. Eckerlin¹¹, V. Efremenko²⁴, S. Egli³⁶, A. Eliseev²⁵, E. Elsen¹¹, A. Falkiewicz⁷, P.J.W. Faulkner³, L. Favart⁴, A. Fedotov²⁴, R. Felst¹¹, J. Feltesse^{10,48}, J. Ferencei¹⁶, D.-J. Fischer¹¹, M. Fleischer¹¹, A. Fomenko²⁵, E. Gabathuler¹⁸, J. Gayler¹¹, S. Ghazaryan³⁸, A. Glazov¹¹, I. Glushkov³⁹, L. Goerlich⁷, N. Gogitidze²⁵, M. Gouzevitch¹¹, C. Grab⁴⁰, T. Greenshaw¹⁸, B.R. Grell¹¹, G. Grindhammer²⁶, S. Habib^{12,50}, D. Haidt¹¹, C. Helebrant¹¹, R.C.W. Henderson¹⁷, E. Hennekemper¹⁵, H. Henschel³⁹, M. Herbst¹⁵, G. Herrera²³, M. Hildebrandt³⁶, K.H. Hiller³⁹, D. Hoffmann²¹, R. Horisberger³⁶, T. Hreus^{4,44}, M. Jacquet²⁷, M.E. Janssen¹¹, X. Janssen⁴, V. Jemanov¹², L. Jönsson²⁰, A.W. Jung¹⁵, H. Jung¹¹, M. Kapichine⁹, J. Katzy¹¹, I.R. Kenyon³, C. Kiesling²⁶, M. Klein¹⁸, C. Kleinwort¹¹, T. Kluge¹⁸, A. Knutsson¹¹, R. Kogler²⁶, V. Korbel¹¹, P. Kostka³⁹, M. Kraemer¹¹, K. Krastev¹¹, J. Kretzschmar¹⁸, A. Kropivnitskaya²⁴, K. Krüger¹⁵, K. Kutak¹¹, M.P.J. Landon¹⁹, W. Lange³⁹, G. Laštovička-Medin³⁰, P. Laycock¹⁸, A. Lebedev²⁵, G. Leibenguth⁴⁰, V. Lendermann¹⁵, S. Levonian¹¹, G. Li²⁷, K. Lipka¹², A. Liptaj²⁶, B. List¹², J. List¹¹, N. Loktionova²⁵, R. Lopez-Fernandez²³, V. Lubimov²⁴, L. Lytkin¹³, A. Makankine⁹, E. Malinovski²⁵, P. Marage⁴, Ll. Marti¹¹, H.-U. Martyn¹, S.J. Maxfield¹⁸, A. Mehta¹⁸, A.B. Meyer¹¹, H. Meyer¹¹, H. Meyer³⁷, J. Meyer¹¹, V. Michels¹¹, S. Mikocki⁷, I. Milcewicz-Mika⁷, F. Moreau²⁸, A. Morozov⁹, J.V. Morris⁶, M.U. Mozer⁴, M. Mudrinic², K. Müller⁴¹, P. Murín^{16,44}, B. Naroska^{12,†}, Th. Naumann³⁹, P.R. Newman³, C. Niebuhr¹¹, A. Nikiforov¹¹, G. Nowak⁷, K. Nowak⁴¹, M. Nozicka¹¹, B. Olivier²⁶, J.E. Olsson¹¹, S. Osman²⁰, D. Ozerov²⁴, V. Palichik⁹, I. Panagoulias^{*l*,11,42}, M. Pandurovic², Th. Papadopoulou^{*l*,11,42}, C. Pascaud²⁷, G.D. Patel¹⁸, O. Pejchal³², E. Perez^{10,45}, A. Petrukhin²⁴, I. Picuric³⁰, S. Piec³⁹, D. Pitzl¹¹, R. Plačakytė¹¹, B. Pokorny¹², R. Polifka³², B. Povh¹³, T. Preda⁵, V. Radescu¹¹, A.J. Rahmat¹⁸, N. Raicevic³⁰, A. Raspiareza²⁶, T. Ravdandorj³⁵, P. Reimer³¹, E. Rizvi¹⁹, P. Robmann⁴¹, B. Roland⁴, R. Roosen⁴, A. Rostovtsev²⁴, M. Rotaru⁵, J.E. Ruiz Tabasco²², Z. Rurikova¹¹, S. Rusakov²⁵, D. Šálek³², D.P.C. Sankey⁶, M. Sauter⁴⁰, E. Sauvan²¹, S. Schmitt¹¹, C. Schmitz⁴¹, L. Schoeffel¹⁰, A. Schöning¹⁴, H.-C. Schultz-Coulon¹⁵, F. Sefkow¹¹, R.N. Shaw-West³, I. Sheviakov²⁵, L.N. Shtarkov²⁵, S. Shushkevich²⁶, T. Sloan¹⁷, I. Smiljanic², Y. Soloviev²⁵, P. Sopicki⁷, D. South⁸, V. Spaskov⁹, A. Specka²⁸, Z. Staykova¹¹, M. Steder¹¹, B. Stella³³, G. Stoicea⁵, U. Straumann⁴¹, D. Sunar⁴, T. Sykora⁴, V. Tchoulakov⁹, G. Thompson¹⁹, P.D. Thompson³, T. Toll¹², F. Tomasz¹⁶, T.H. Tran²⁷, D. Traynor¹⁹, T.N. Trinh²¹, P. Truöl⁴¹, I. Tsakov³⁴, B. Tseepeldorj^{35,51}, J. Turnau⁷, K. Urban¹⁵, A. Valkárová³², C. Vallée²¹, P. Van Mechelen⁴, A. Vargas Trevino¹¹, Y. Vazdik²⁵, S. Vinokurova¹¹, V. Volchinski³⁸, M. von den Driesch¹¹, D. Wegener⁸, Ch. Wissing¹¹, E. Wünsch¹¹, J. Žáček³², J. Zálešák³¹, Z. Zhang²⁷, A. Zhokin²⁴, T. Zimmermann⁴⁰, H. Zohrabyan³⁸, F. Zomer²⁷, and R. Zus⁵

¹ I. Physikalisches Institut der RWTH, Aachen, Germany^a

² Vinca Institute of Nuclear Sciences, Belgrade, Serbia

³ School of Physics and Astronomy, University of Birmingham, Birmingham, UK^b

⁴ Inter-University Institute for High Energies ULB-VUB, Brussels; Universiteit Antwerpen, Antwerpen; Belgium^c

- ⁵ National Institute for Physics and Nuclear Engineering (NIPNE), Bucharest, Romania
- ⁶ Rutherford Appleton Laboratory, Chilton, Didcot, UK^b
- ⁷ Institute for Nuclear Physics, Cracow, Poland^d
- ⁸ Institut für Physik, TU Dortmund, Dortmund, Germany^a
- ⁹ Joint Institute for Nuclear Research, Dubna, Russia
- ¹⁰ CEA, DSM/Irfu, CE-Saclay, Gif-sur-Yvette, France
- ¹¹ DESY, Hamburg, Germany
- ¹² Institut für Experimentalphysik, Universität Hamburg, Hamburg, Germany^a
- ¹³ Max-Planck-Institut für Kernphysik, Heidelberg, Germany
- ¹⁴ Physikalisches Institut, Universität Heidelberg, Heidelberg, Germany^a
- ¹⁵ Kirchhoff-Institut für Physik, Universität Heidelberg, Heidelberg, Germany^a
- ¹⁶ Institute of Experimental Physics, Slovak Academy of Sciences, Košice, Slovak Republic^f
- ¹⁷ Department of Physics, University of Lancaster, Lancaster, UK^b
- ¹⁸ Department of Physics, University of Liverpool, Liverpool, UK^b
- ¹⁹ Queen Mary and Westfield College, London, UK^b
- ²⁰ Physics Department, University of Lund, Lund, Sweden⁹
- ²¹ CPPM, CNRS/IN2P3 Univ. Mediterranee, Marseille, France
- ²² Departamento de Fisica Aplicada, CINVESTAV, Mérida, Yucatán, México^j
- ²³ Departamento de Fisica, CINVESTAV, México^j
- ²⁴ Institute for Theoretical and Experimental Physics, Moscow, Russia^k
- ²⁵ Lebedev Physical Institute, Moscow, Russia^e
- ²⁶ Max-Planck-Institut für Physik, München, Germany
- ²⁷ LAL, Univ Paris-Sud, CNRS/IN2P3, Orsay, France
- ²⁸ LLR, Ecole Polytechnique, IN2P3-CNRS, Palaiseau, France
- ²⁹ LPNHE, Universités Paris VI and VII, IN2P3-CNRS, Paris, France
- ³⁰ Faculty of Science, University of Montenegro, Podgorica, Montenegro^e
- ³¹ Institute of Physics, Academy of Sciences of the Czech Republic, Praha, Czech Republic^h
- ³² Faculty of Mathematics and Physics, Charles University, Praha, Czech Republic^h
- ³³ Dipartimento di Fisica Università di Roma Tre and INFN Roma 3, Roma, Italy
- ³⁴ Institute for Nuclear Research and Nuclear Energy, Sofia, Bulgaria^e
- ³⁵ Institute of Physics and Technology of the Mongolian Academy of Sciences, Ulaanbaatar, Mongolia
- ³⁶ Paul Scherrer Institut, Villigen, Switzerland
- ³⁷ Fachbereich C, Universität Wuppertal, Wuppertal, Germany
- ³⁸ Yerevan Physics Institute, Yerevan, Armenia
- ³⁹ DESY, Zeuthen, Germany
- ⁴⁰ Institut für Teilchenphysik, ETH, Zürich, Switzerlandⁱ
- ⁴¹ Physik-Institut der Universität Zürich, Zürich, Switzerlandⁱ

⁴² Also at Physics Department, National Technical University, Zografou Campus, GR-15773 Athens, Greece

- ⁴³ Also at Rechenzentrum, Universität Wuppertal, Wuppertal, Germany
- ⁴⁴ Also at University of P.J. Šafárik, Košice, Slovak Republic

⁴⁵ Also at CERN, Geneva, Switzerland

⁴⁶ Also at Max-Planck-Institut für Physik, München, Germany

⁴⁷ Also at Comenius University, Bratislava, Slovak Republic

⁴⁸ Also at DESY and University Hamburg, Helmholtz Humboldt Research Award

⁴⁹ Also at Faculty of Physics, University of Bucharest, Bucharest, Romania

⁵⁰ Supported by a scholarship of the World Laboratory Björn Wiik Research Project

⁵¹ Also at Ulaanbaatar University, Ulaanbaatar, Mongolia

 † Deceased

^a Supported by the Bundesministerium für Bildung und Forschung, FRG, under contract numbers 05 H1 1GUA /1, 05 H1 1PAA /1, 05 H1 1PAB /9, 05 H1 1PEA /6, 05 H1 1VHA /7 and 05 H1 1VHB /5

^b Supported by the UK Science and Technology Facilities Council, and formerly by the UK Particle Physics and Astronomy Research Council

^c Supported by FNRS-FWO-Vlaanderen, IISN-IIKW and IWT and by Interuniversity Attraction Poles Programme, Belgian Science Policy

^d Partially Supported by Polish Ministry of Science and Higher Education, grant PBS/DESY/70/2006

^e Supported by the Deutsche Forschungsgemeinschaft

^f Supported by VEGA SR grant no. 2/7062/27

^g Supported by the Swedish Natural Science Research Council

^h Supported by the Ministry of Education of the Czech Republic under the projects LC527,

INGO-1P05LA259 and MSM0021620859

^{*i*} Supported by the Swiss National Science Foundation

^j Supported by CONACYT, México, grant 48778-F

^k Russian Foundation for Basic Research (RFBR), grant no 1329.2008.2

¹ This project is co-funded by the European Social Fund (75%) and National Resources (25%)

- (EPEAEK II) - PYTHAGORAS II

1 Introduction

The three-family structure and mass hierarchy of the known fermions is one of the most puzzling characteristics of the Standard Model (SM) of particle physics. Attractive explanations are provided by models assuming a composite structure of quarks and leptons [1]. The existence of excited states of leptons and quarks is a natural consequence of these models and their discovery would be a convincing evidence of a new scale of matter. Electron¹-proton interactions at high energies provide the opportunity to search for excited states of first generation fermions. For instance, excited quarks (q^*) could be singly produced through the exchange of a γ or a Z boson.

In this paper a search for excited quarks using the complete $e^{\pm}p$ HERA collider data of the H1 experiment is presented. Electroweak decays of the excited quark into a SM quark and a gauge boson (γ , W and Z) are considered and both hadronic and leptonic decays of the W and Z bosons are analysed.

The data were recorded at an electron beam energy of 27.6 GeV and proton beam energies of 820 GeV or 920 GeV, corresponding to centre-of-mass energies \sqrt{s} of 301 GeV and 319 GeV, respectively. The total integrated luminosity of the data sample is 475 pb⁻¹. The data comprise 184 pb⁻¹ recorded in e^-p collisions and 291 pb⁻¹ in e^+p collisions, of which 35 pb⁻¹ were recorded at $\sqrt{s} = 301$ GeV. With more than a twelve-fold increase in statistics and a higher centre-of-mass energy, this analysis supersedes the result of previous searches for excited quarks at HERA by the H1 [2] and ZEUS [3] Collaborations and is complementary to exclusion limits obtained at the LEP collider [4] and at the Tevatron [5–8]. The analysis also complements searches for first generation excited neutrinos [9] and electrons [10] at HERA.

2 Phenomenology

In the present study a model [11–13] is considered in which excited fermions are assumed to have spin 1/2 and weak isospin 1/2. The left-handed and right-handed components of the excited fermions form weak iso-doublets F_L^* and F_R^* . Interactions between excited and ordinary fermions may be mediated by gauge bosons, as described by the effective Lagrangian [12, 13]:

$$\mathcal{L}_{int.} = \frac{1}{2\Lambda} \bar{F}_R^* \, \sigma^{\mu\nu} \left[g f \frac{\tau^a}{2} W_{\mu\nu}^a + g' f' \frac{Y}{2} B_{\mu\nu} + g_s f_s \frac{\lambda^a}{2} G_{\mu\nu}^a \right] \, F_L + h.c. \,. \tag{1}$$

Only the right-handed component of the excited fermions F_R^* is allowed to couple to light fermions F_L , in order to protect the light leptons from radiatively acquiring a large anomalous magnetic moment [14, 15]. The matrix $\sigma^{\mu\nu}$ is the covariant bilinear tensor, $W_{\mu\nu}^a$, $B_{\mu\nu}$ and $G_{\mu\nu}^a$ are the field-strength tensors of the SU(2), U(1) and SU(3)_C gauge fields, τ^a , Y and λ^a are the Pauli matrices, the weak hypercharge operator and the Gell-Mann matrices. The standard electroweak and strong gauge couplings are denoted by g, g' and g_s , respectively. The parameter Λ has units of energy and can be regarded as the compositeness scale which reflects the range

¹In this paper the term "electron" is used generically to refer to both electrons and positrons, unless otherwise stated.

of the new confinement force. The constants f, f' and f_s are coupling parameters associated with the three gauge groups and are determined by the yet unknown composite dynamics.

Following this model of gauge mediated interactions, excited quarks may be resonantly produced in ep collisions through a gauge boson exchange between the incoming electron and a quark of the proton (see figure 1(a)). The exchange of excited quarks in the *u*-channel (figure 1(b)) is also possible for the high q^* masses and low values of Λ probed in this analysis. For example, for $\Lambda = 50$ GeV, f = f' = 1 and an excited quark of mass $M_{q^*} = 300$ GeV, the *u*-channel production cross section is 0.016 pb while the resonant production cross section is 0.27 pb.

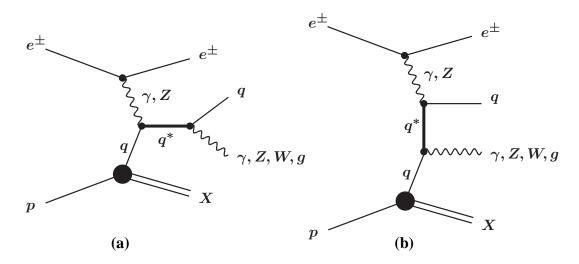


Figure 1: Diagrams for the production and decay of excited quarks in *ep* collisions.

The excited quark may decay into a quark and a gauge boson via $q^* \rightarrow q\gamma$, $q^* \rightarrow qW$, $q^* \rightarrow qZ$ and $q^* \rightarrow qg$. For a given q^* mass value and assuming a numerical relation between f, f' and f_s , the q^* branching ratios are fixed and the production cross section depends only on f/Λ . Only γ , W and Z decays of the q^* are considered in the present study. In this analysis, the assumptions are made that the coupling parameters f and f' are of comparable strength, with the relationship f = f', and that $f_s = 0$. These assumptions lead to results which are complementary to the q^* searches performed at the Tevatron [5–8], since at a $p\bar{p}$ collider excited quarks are dominantly produced in a quark-gluon fusion mechanism, which requires $f_s \neq 0$. The effect of non-zero values of f_s is also studied in the present analysis.

3 Simulation of Signal and Background Processes

A Monte Carlo (MC) program developed for this analysis is used for the calculation of the q^* production cross section and the simulation of signal events. The events are simulated using the cross section calculated from the Lagrangian described in equation (1) using the CompHEP program [16]. Both resonant q^* production and u-channel exchange processes, as well as their interference are included. Initial state radiation of a photon from the incident electron is included using the Weizsäcker-Williams approximation [17]. The proton parton densities are

taken from the CTEQ5L [18] parametrisation and are evaluated at the scale $\sqrt{\hat{s}} = \sqrt{sx}$, where x is the momentum fraction of the proton carried by the interacting quark. The parton shower approach [19] is applied in order to simulate Quantum Chromodynamics (QCD) corrections in the initial and final states. Hadronisation is performed using Lund string fragmentation as implemented in PYTHIA [19].

In the MC generator the full transition matrix including both q^* production and decay is implemented. This is important if the natural width of the q^* is large, which is typically the case at high mass. In order to incorporate the width effects in the signal efficiency determination, events are generated with the coupling f/Λ corresponding, for each q^* mass, to the expected boundary of the probed domain in the plane defined by M_{q^*} and f/Λ .

Excited quarks will be searched for in the $q\gamma$, $qq\bar{q}$, $qe\nu$, $q\mu\nu$, qee and $q\mu\mu$ final states. The SM background processes that may mimic the q^* signal are prompt photon production, neutral current (NC) deep inelastic scattering (DIS), photoproduction, single W boson production and lepton pair production.

The RAPGAP [20] event generator, which implements the Born, QCD Compton and Boson Gluon Fusion matrix elements, is used to model NC DIS events. The QED radiative effects arising from real photon emission from both the incoming and outgoing electrons are simulated using the HERACLES [21] program. Direct and resolved photoproduction of jets and prompt photon production are simulated using the PYTHIA event generator. The simulation is based on Born level scattering matrix elements with radiative QED corrections. In RAPGAP and PYTHIA, jet production from higher order QCD radiation is simulated using leading logarithmic parton showers and hadronisation is modelled with Lund string fragmentation. The leading order MC prediction of NC DIS and photoproduction processes with two or more high transverse momentum jets is scaled by a factor of 1.2 to account for the incomplete description of higher orders in the MC generators [22,23]. Charged current DIS events are simulated using the DJANGO [24] program, which includes first order leptonic QED radiative corrections based on HERACLES. The production of two or more jets in DJANGO is accounted for using the colour dipole model [25]. Contributions from elastic and quasi-elastic QED Compton scattering are simulated with the WABGEN [26] generator. Contributions arising from the production of single W bosons and multi-lepton events are modelled using the EPVEC [27] and GRAPE [28] event generators, respectively.

Generated events are passed through a GEANT [29] based simulation of the H1 apparatus, which takes into account the actual running conditions of the data taking, and are reconstructed and analysed using the same program chain as is used for the data.

4 Experimental Conditions

A detailed description of the H1 detector can be found in [30]. Only the detector components relevant to the present analysis are briefly described here. The origin of the H1 coordinate system is the nominal ep interaction point, with the direction of the proton beam defining the positive z-axis (forward region). Transverse momentum (P_T) is measured in the x-y plane. The pseudorapidity η is related to the polar angle θ by $\eta = -\ln \tan(\theta/2)$. The Liquid Argon (LAr)

calorimeter [31] is used to measure energy and direction of electrons, photons and hadrons. It covers the polar angle range $4^{\circ} < \theta < 154^{\circ}$ with full azimuthal acceptance. Electromagnetic shower energies are measured with a precision of $\sigma(E)/E = 12\%/\sqrt{E/\text{GeV}} \oplus 1\%$ and hadronic energies with $\sigma(E)/E = 50\%/\sqrt{E/\text{GeV}} \oplus 2\%$, as measured in test beams [32,33]. In the backward region, energy measurements are provided by a lead/scintillating-fibre (SpaCal) calorimeter² [34] covering the angular range $155^{\circ} < \theta < 178^{\circ}$. The central ($20^{\circ} < \theta < 160^{\circ}$) and forward ($7^{\circ} < \theta < 25^{\circ}$) tracking detectors are used to measure charged particle trajectories, to reconstruct the interaction vertex and to complement the measurement of hadronic energy. The innermost proportional chamber CIP ($9^{\circ} < \theta < 171^{\circ}$) is used to veto charged particles for the identification of photons. The LAr calorimeter and inner tracking detectors are enclosed in a superconducting magnetic coil with a field strength of 1.16 T. From the curvature of charged particle trajectories in the magnetic field, the central tracking system provides transverse momentum measurements with a resolution of $\sigma_{P_T}/P_T = 0.5\% P_T/\text{GeV} \oplus 1.5\%$ [35]. The return yoke of the coil is the outermost part of the central detector and is equipped with streamer tubes forming the central muon detector ($4^{\circ} < \theta < 171^{\circ}$). In the forward region of the detector $(3^{\circ} < \theta < 17^{\circ})$ a set of drift chambers detects muons and measures their momenta using an iron toroidal magnet. The luminosity is determined from the rate of the Bethe-Heitler process $ep \rightarrow ep\gamma$, measured using a photon detector located close to the beam pipe at z = -103 m, in the backward direction.

5 Data Analysis

The triggers employed for collecting the data used in this analysis are based on the detection of electromagnetic and hadronic energy deposits or missing transverse energy in the LAr calorimeter [36]. For events with missing transverse energy of 20 GeV, the trigger efficiency is $\sim 90\%$ and increases to above 95% for missing transverse energy above 30 GeV. Events containing an electromagnetic deposit (electron or photon) with an energy greater than 10 GeV are triggered with an efficiency close to 100% [37]. Events with two or three jets of transverse momentum larger than 20 GeV are triggered with an efficiency of nearly 100%.

In order to remove background events induced by cosmic showers and other non-ep sources, the event vertex is required to be reconstructed within 35 cm in z of the nominal interaction point. In addition, topological filters and timing vetoes are applied [38].

In a first analysis step, calorimetric energy deposits and tracks of the event are used to look for electron, photon and muon candidates. Electron and photon candidates are characterised by compact and isolated electromagnetic showers in the LAr calorimeter. The identification of muon candidates is based on a track measured in the inner tracking systems associated with signals in the muon detectors [39,40]. Calorimeter energy deposits and tracks not previously identified as electron, photon or muon candidates are used to form combined cluster-track objects, from which the hadronic energy is reconstructed [41,42]. Jet candidates are reconstructed, with a minimum transverse momentum of 2.5 GeV, from these combined cluster-track objects using an inclusive k_T algorithm [43,44] with a P_T weighted recombination scheme in which the jets are treated as massless. The missing transverse momentum P_T^{miss} of the event is derived from all

²This device was installed in 1995, replacing a lead-scintillator "sandwich" calorimeter [30].

detected particles and energy deposits in the event. In events with large P_T^{miss} , a neutrino candidate is reconstructed. The four-vector of this neutrino candidate is calculated assuming transverse momentum conservation and the relation $\sum_i (E^i - P_z^i) + (E^\nu - P_z^\nu) = 2E_e^0 = 55.2 \text{ GeV}$, where the sum runs over all detected particles; P_z is the momentum along the proton beam axis and E_e^0 is the electron beam energy. The later relation assumes that no significant losses are present in the electron beam direction.

In a second step, additional requirements are applied to ensure a clear identification of particles. For electrons and photons, the hadronic energy within a distance in the pseudorapidityazimuth $(\eta - \phi)$ plane $R = \sqrt{\Delta \eta^2 + \Delta \phi^2} < 0.5$ around the electron (photon) is required to be below 3% of the electron (photon) energy. Furthermore, each electron (photon) must be isolated from jets by a minimum distance in pseudorapidity-azimuth of R > 0.5 to any jet axis. In the polar angle region $\theta^e > 35^\circ$ electrons must be associated to a charged track and be isolated from any other track by a minimum distance of R > 0.5. In the central region ($\theta^{\gamma} > 20^{\circ}$), photons are selected only if no track points to the electromagnetic cluster neither within a distance of closest approach (DCA) of 30 cm nor within R < 0.5. In the forward region ($\theta^{\gamma} < 20^{\circ}$) only photon candidates with no good quality track with a DCA to the cluster below 12 cm are accepted. In this region, the calorimetric isolation of the photon candidate is tightened by requiring that the hadronic energy within R < 1, instead of R < 0.5, around the photon be below 3% of the photon energy. In addition, it is required that no hit in the CIP be associated to the photon candidate. A muon should have no more than 5 GeV deposited in a cylinder, centred on the muon track direction, of radius 25 cm and 50 cm in the electromagnetic and hadronic sections of the LAr calorimeter, respectively. Additionally, the muon is required to be separated from the closest jet and from any track by R > 1 and R > 0.5, respectively.

Specific selection criteria applied in each decay channel are presented in the following subsections.

5.1 $q\gamma$ Resonance Search

The signature of the $q^* \rightarrow q\gamma$ decay channel consists of one high P_T isolated electromagnetic cluster and one high P_T jet. SM background arises from radiative NC DIS and prompt photon events. As decay products of a massive particle have large transverse momenta and are boosted in the forward region, events are selected with a photon with transverse momentum $P_T^{\gamma} > 35$ GeV in a polar angle range $5^{\circ} < \theta^{\gamma} < 90^{\circ}$. The events are required to have at least one jet in the polar angle range $5^{\circ} < \theta^{\text{jet}} < 80^{\circ}$ with a transverse momentum larger than 20 GeV. Photoproduction background events typically have low values of the Bjorken scaling variable, x_h , calculated from the hadronic system using the Jacquet-Blondel method [45, 46]. Their contribution is reduced by a factor of two by requiring $x_h > 0.1$. Finally, to further reduce the background from NC DIS, it is required that no electromagnetic deposit with an energy larger than 10 GeV with an associated track is present in the LAr.

After this selection, 44 events are found in the data compared to a SM expectation of 46 ± 8 events. The errors on the SM prediction include model and experimental systematic errors added in quadrature (see section 5.5). The remaining dominant SM background contributions are prompt photon (66%) and radiative NC DIS (26%) events. The invariant mass of the q^*

candidate is calculated from the four-vectors of the photon and the jet candidate of highest P_T . The invariant mass distribution of the q^* candidates and the SM background expectation is presented in figure 2(a). From Monte Carlo studies, the selection efficiency is 35% for $M_{q^*} = 120$ GeV, increasing to 45% for $M_{q^*} = 260$ GeV. The total width of the reconstructed q^* mass distribution is 6 GeV for a generated q^* mass of 120 GeV, increasing to 12 GeV for a q^* mass of 260 GeV.

5.2 $qq\bar{q}$ Resonance Search

The signatures of the $q^* \rightarrow qW \rightarrow qq\bar{q}$ and $q^* \rightarrow qZ \rightarrow qq\bar{q}$ decay channels are similar to each other and consist of three high transverse momentum jets. The SM background is dominated by multi-jet photoproduction and NC DIS events. Events are selected with at least three jets in the polar angle range $5^{\circ} < \theta^{\text{jet}} < 120^{\circ}$ with transverse momenta larger than 50, 30 and 15 GeV, respectively. In each event, a W or Z boson candidate is reconstructed from the combination of the two jets with an invariant mass closest to the nominal W or Z boson mass. The reconstructed mass of the W or Z candidate is required to be larger than 70 GeV and smaller than 100 GeV. From MC studies, in decays of q^* of large mass, the highest P_T jet often does not originate from the boson decay. Therefore, only events in which the highest P_T jet is not associated to the W or Z boson candidate are selected. This requirement is particularly effective in suppressing the photoproduction background at high q^* masses. However, it reduces the q^* selection efficiency at low masses.

After this selection, 341 events are observed while 326 ± 78 are expected from the SM. The remaining dominant SM background contributions are photoproduction (52%) and NC DIS (39%) events. The invariant mass of the q^* candidate is calculated from the highest P_T jet and W or Z candidate four-vectors. The invariant mass distributions of the q^* candidates and of the SM background are presented in figure 2(b). The selection efficiency in this channel is 5% for $M_{q^*} = 120$ GeV, increasing to 35% for $M_{q^*} = 160$ GeV and to 55% for $M_{q^*} = 260$ GeV. The total width of the reconstructed q^* mass distribution is 11 GeV for a generated q^* mass of 120 GeV, increasing to 25 GeV for a q^* mass of 260 GeV.

5.3 $qe\nu$ and $q\mu\nu$ Resonance Searches

The signature of the $q^* \rightarrow qW \rightarrow qe\nu$ and $q^* \rightarrow qW \rightarrow q\mu\nu$ decay channels consists of one energetic lepton, a prominent jet and missing transverse momentum. Events with this topology correspond in the SM to single W production [47]. Other SM background processes that may mimic the signature through misidentification or mismeasurement are NC and CC DIS, photoproduction and lepton pair production.

In the search for $q^* \rightarrow qW \rightarrow qe\nu$, events with $P_T^{\text{miss}} > 25$ GeV, one electron with $P_T^e > 10$ GeV and one jet with $P_T^{\text{jet}} > 20$ GeV are selected. The electron and the jet must be detected in the polar angle range $5^\circ < \theta^{e,\text{jet}} < 100^\circ$. Furthermore, the electron must be isolated from jets by a minimum distance of R > 1. The ratio V_{ap}/V_p of transverse energy flow anti-parallel and parallel to the hadronic final state [45] is used to suppress photoproduction and NC DIS events. Events with $V_{ap}/V_p > 0.25$ are rejected. The invariant mass of the W boson candidate,

reconstructed from the four-vectors of the electron and neutrino candidates, is required to be between 55 and 100 GeV. After this selection six data events remain, while 6.0 ± 0.8 SM events are expected, of which 82% are from single W production. The invariant mass of the q^* candidate is calculated from the jet and W candidate four-vectors. For this calculation, the W candidate four-vector is scaled such that its mass is set to the nominal W boson mass. The invariant mass distribution of the q^* candidates and the SM background is presented in figure 2(c). The selection efficiency in this channel is ~ 20% for $M_{q^*} = 120$ GeV, increasing to 30% for $M_{q^*} = 260$ GeV. The total width of the reconstructed q^* mass distribution is 10 GeV for a generated q^* mass of 120 GeV, increasing to 20 GeV for a q^* mass of 260 GeV.

In the search for $q^* \rightarrow qW \rightarrow q\mu\nu$, events with $P_T^{\text{miss}} > 25 \text{ GeV}$, one muon with $P_T^{\mu} > 10 \text{ GeV}$ and one jet with $P_T^{\text{jet}} > 15 \text{ GeV}$ are selected. The muon and the jet must be detected in the polar angle ranges $5^{\circ} < \theta^{\mu} < 100^{\circ}$ and $5^{\circ} < \theta^{\text{jet}} < 160^{\circ}$, respectively. To reduce the background contribution from SM W production, the P_T of the jet is required to be larger than 25 GeV in the polar angle range $\theta^{\text{jet}} < 60^{\circ}$. A W candidate is reconstructed from the combination of the four-vectors of the muon and neutrino candidates and its mass is required to be larger than 40 GeV. After this selection five data events remain, while 4.4 ± 0.7 SM events are expected, of which 90% are from single W production. The invariant mass of the q^* candidate is calculated from the jet and W candidate four-vectors. For this calculation, the W candidate four-vector is scaled such that its mass is set to the nominal W boson mass. The invariant mass distribution of the q^* candidates and the SM background is presented in figure 2(d). The selection efficiency in this channel is $\sim 20\%$ for $M_{q^*} = 120$ GeV, increasing to 40% for $M_{q^*} = 260$ GeV. The total width of the reconstructed q^* mass distribution is 14 GeV for a generated q^* mass of 120 GeV, increasing to 30 GeV for a q^* mass of 260 GeV.

5.4 *qee* and $q\mu\mu$ Resonance Searches

The signature of the $q^* \rightarrow qZ \rightarrow qee$ and $q^* \rightarrow qZ \rightarrow q\mu\mu$ decay channels consists of two high P_T leptons and an energetic jet. The production of lepton pairs constitutes the main background contribution from SM processes [40].

In the search for $q^* \rightarrow qZ \rightarrow qee$, events with two electrons and one jet of high transverse momenta are selected. Events are selected with two electrons in the polar angle range $5^{\circ} < \theta^e < 100^{\circ}$ and transverse momenta larger than 20 and 10 GeV. A jet with a transverse momentum larger than 20 GeV must be detected in the polar angle range $5^{\circ} < \theta^{\text{jet}} < 100^{\circ}$. To reduce the background from QED Compton and NC DIS processes, each electron must be associated to a good quality track also in the forward region ($5^{\circ} < \theta^e < 35^{\circ}$). A Z candidate is reconstructed from the combination of the two electrons and its reconstructed mass is required to be compatible with the nominal Z boson mass within 7 GeV. After this selection no data event remains, while 0.44 ± 0.08 SM events are expected.

In the search for $q^* \rightarrow qZ \rightarrow q\mu\mu$, events with two muons and one jet of high transverse momenta are selected. Events are selected with two muons in the polar angle range $5^{\circ} < \theta^{\mu} < 160^{\circ}$ and transverse momenta larger than 15 and 10 GeV, respectively. A jet with a transverse momentum larger than 20 GeV must be detected in the polar angle range $5^{\circ} < \theta^{\text{jet}} < 100^{\circ}$. A Z candidate is reconstructed from the combination of the two muons and its reconstructed mass is required to be larger than 50 GeV. After this selection no data event remains, while 0.87 ± 0.11 SM events are expected.

In both channels, the selection efficiency is ~ 30% for events with $m_{q^*} > 120$ GeV. The total width of the reconstructed q^* mass distribution in the qee $(q\mu\mu)$ channel is 5 GeV (25 GeV) for a generated q^* mass of 120 GeV, increasing to 20 GeV (30 GeV) for a q^* mass of 260 GeV.

5.5 Systematic Uncertainties

The following experimental systematic uncertainties are considered:

- The uncertainty on the electromagnetic energy scale varies between 0.7% and 2% depending on the polar angle [48]. The polar angle measurement uncertainty is 3 mrad for electromagnetic clusters. The identification efficiency of electrons is known with an uncertainty of 3%.
- The efficiency to identify photons is known with a precision of 10% for photons with $P_T > 10$ GeV [48].
- The scale uncertainty on the transverse momentum of high P_T muons amounts to 2.5%. The uncertainty on the reconstruction of the muon polar angle is 3 mrad. The identification efficiency of muons is known with an uncertainty of 3%.
- The hadronic energy scale is known within 2% [48]. The uncertainty on the jet polar angle determination is 10 mrad.
- The uncertainty on the trigger efficiency is 3%.
- The luminosity measurement has an uncertainty of 3%.

The effect of the above systematic uncertainties on the SM expectation and the signal efficiency is determined by varying the experimental quantities by ± 1 standard deviation in the MC samples and propagating these variations through the whole analysis chain.

Additional model systematic uncertainties are attributed to the SM background MC generators described in section 3. An error of 20% is attributed to NC DIS, CC DIS and photoproduction processes with at least two high P_T jets. It includes uncertainties from the proton distribution functions, from missing higher order QCD corrections and from hadronisation. The error on the elastic and quasi-elastic QED Compton cross sections is conservatively estimated to be 5%; the error on the inelastic QED Compton cross section is 10%. The errors attributed to lepton pair and W production are 3% and 15%, respectively. The total error on the SM background prediction is determined by adding the effects of all model and experimental systematic uncertainties in quadrature.

The theoretical uncertainty on the q^* production cross section is dominated by the uncertainty on the scale at which the proton parton densities are evaluated. It is estimated by varying this scale from $\sqrt{\hat{s}}/2$ to $2\sqrt{\hat{s}}$. The resulting uncertainty depends on the q^* mass and is 5% at $M_{q^*} = 100$ GeV, increasing to 12% at $M_{q^*} = 300$ GeV.

6 Interpretation and Limits

The event yields observed in all decay channels are in agreement with the corresponding SM expectations and are summarised in table 1. The SM predictions are dominated by photoproduction and NC DIS for searches in the $q\gamma$ and $qq\bar{q}$ channels and by SM W production in the $qe\nu$ and $q\mu\nu$ channels. The observed invariant mass distributions are in agreement with those of the SM background as shown in figure 2. No data events are observed in channels corresponding to leptonic decays of the Z boson, in agreement with the low SM expectations.

Since no evidence for the production of excited quarks is observed, upper limits on the q^* production cross section and on the model parameters are derived as a function of the mass of the excited quark. Limits are presented at the 95% confidence level (CL) and are obtained from the mass spectra using a modified frequentist approach which takes statistical and systematic uncertainties into account [49].

Upper limits on the product of the q^* production cross section and of the q^* final state branching ratio are shown in figure 3. The analysed q^* decays into W and Z gauge bosons are combined. The resulting limit on f/Λ after combination of all decay channels is displayed as a function of the q^* mass in figure 4, for $f_s = 0$ and the conventional assumption f = f'. Under the assumption $f/\Lambda = 1/M_{q^*}$ excited quarks with masses below 252 GeV are excluded. The individual limits from different q^* decay channels are also shown in figure 4(a). At low mass, the combined limit on f/Λ is dominated by the $q^* \rightarrow q\gamma$ channel, while the $q^* \rightarrow qW$ and $q^* \rightarrow qZ$ channels start to contribute for masses above 150 GeV and dominate for masses above 200 GeV. These new results extend the previously published limits by H1 [2] and ZEUS [3] by a factor of two to five in f/Λ . Constraints on q^* masses beyond the HERA kinematic limit are set. Excited quarks with masses below 380 GeV are excluded for coupling values $f/\Lambda > 0.03 \text{ GeV}^{-1}$ (see figure 4(b)). The exclusion limit obtained at LEP by the DELPHI Collaboration [4] assuming that the branching ratio of the $q^* \rightarrow q\gamma$ is equal to 1 is also shown in figure 4(b) and is considerably weaker than the present result.

The sensitivity of this analysis to non-zero values of f_s and its complementarity to results obtained at the Tevatron is also studied. The limit on f obtained for two example values of f_s and under the assumptions f = f' and $\Lambda = M_{q^*}$ is presented in figure 5. This limit is derived using the γ , W and Z decay channels of excited quarks. The $q^* \rightarrow qg$ decay channel gives rise to a dijet resonance. It was verified in a complementary analysis [50] that no resonance from two high P_T jets is observed in the present data. Due to the overwhelming dijet SM background, the total limit on q^* production is not improved if the $q^* \rightarrow qg$ decay channel is included. The present limit is compared to the limit obtained by the CDF Collaboration for $f_s = 0.1$ and the same assumptions [5]. For $f_s < 0.1$ and for $M_{q^*} < 190$ GeV, the present analysis probes a domain not excluded by Tevatron experiments. In the case $f = f' = f_s = 1$ and $\Lambda = M_{q^*}$, Tevatron experiments are able to exclude excited quark masses up to 870 GeV [7, 8].

7 Conclusion

A search for the production of excited quarks is performed using the full $e^{\pm}p$ data sample collected by the H1 experiment at HERA with an integrated luminosity of 475 pb⁻¹. The excited

quark decay channels $q^* \rightarrow q\gamma$, $q^* \rightarrow qZ$ and $q^* \rightarrow qW$ with subsequent hadronic or leptonic decays of the W and Z bosons are considered and no indication of a signal is found. Improved limits on the production cross section of excited quarks are obtained. Within gauge mediated models, an upper limit on the coupling f/Λ as a function of the excited quark mass is established for the specific relations f = f' and $f_s = 0$. For $f/\Lambda = 1/M_{q^*}$ excited quarks with a mass below 252 GeV are excluded at 95% confidence level. The results presented in this paper extend previously excluded domains at HERA and LEP and are complementary to q^* searches performed at the Tevatron.

Acknowledgements

We are grateful to the HERA machine group whose outstanding efforts have made this experiment possible. We thank the engineers and technicians for their work in constructing and maintaining the H1 detector, our funding agencies for financial support, the DESY technical staff for continual assistance and the DESY directorate for the hospitality which they extend to the non-DESY members of the collaboration.

References

- [1] H. Harari, Phys. Rept. **104** (1984) 159.
- [2] C. Adloff et al. [H1 Collaboration], Eur. Phys. J. C 17 (2000) 567 [hep-ex/0007035].
- [3] S. Chekanov et al. [ZEUS Collaboration], Phys. Lett. B 549 (2002) 32 [hep-ex/0109018].
- [4] P. Abreu et al. [DELPHI Collaboration], Eur. Phys. J. C 8 (1999) 41 [hep-ex/9811005].
- [5] F. Abe *et al.* [CDF Collaboration], Phys. Rev. Lett. **72** (1994) 3004.
- [6] F. Abe et al. [CDF Collaboration], Phys. Rev. D 55 (1997) 5263 [hep-ex/9702004].
- [7] V. M. Abazov *et al.* [D0 Collaboration], Phys. Rev. D 69 (2004) 111101 [hep-ex/0308033].
- [8] T. Aaltonen *et al.* [CDF Collaboration], arXiv:0812.4036 [hep-ex].
- [9] F. D. Aaron *et al.* [H1 Collaboration], Phys. Lett. B 663 (2008) 382 [arXiv:0802.1858 [hep-ex]].
- [10] F. D. Aaron *et al.* [H1 Collaboration], Phys. Lett. B 666 (2008) 131 [arXiv:0805.4530 [hep-ex]].
- [11] K. Hagiwara, S. Komamiya and D. Zeppenfeld, Z. Phys. C 29 (1985) 115.
- [12] U. Baur, M. Spira and P. M. Zerwas, Phys. Rev. D 42 (1990) 815.
- [13] F. Boudjema, A. Djouadi and J. L. Kneur, Z. Phys. C 57 (1993) 425.

- [14] S. J. Brodsky and S. D. Drell, Phys. Rev. D 22 (1980) 2236.
- [15] F. M. Renard, Phys. Lett. B 116 (1982) 264.
- [16] E. Boos *et al.* [CompHEP Collaboration], Nucl. Instrum. Meth. A 534 (2004) 250 [hep-ph/0403113];
 A. Pukhov *et al.*, "CompHEP a package for evaluation of Feynman diagrams and integration over multi-particle phase space. User's manual for version 3.3", INP MSU report 98-41/542, hep-ph/9908288, available at http://comphep.sinp.msu.ru.
- [17] C. F. von Weizsäcker, Z. Phys. 88 (1934) 612;
 E. J. Williams, Phys. Rev. 45 (1934) 729;
 C. Berger and W. Wagner, Phys. Rept. 146 (1987) 1.
- [18] J. Pumplin et al., JHEP 0207 (2002) 012 [hep-ph/0201195].
- [19] T. Sjöstrand *et al.*, PYTHIA version 6.1, Comput. Phys. Commun. **135** (2001) 238 [hep-ph/0010017], available at http://home.thep.lu.se/~torbjorn/Pythia.html.
- [20] H. Jung, RAPGAP version 3.1, Comput. Phys. Commun. 86 (1995) 147, available at http://www.desy.de/~jung/rapgap/.
- [21] A. Kwiatkowski, H. Spiesberger and H. J. Möhring, Comput. Phys. Commun. **69** (1992) 155.
- [22] C. Adloff et al. [H1 Collaboration], Eur. Phys. J. C 25 (2002) 13 [hep-ex/0201006].
- [23] A. Aktas et al. [H1 Collaboration], Phys. Lett. B 602 (2004) 14 [hep-ex/0408044].
- [24] G. A. Schuler and H. Spiesberger, DJANGOH version 1.4, "Django: The Interface for The Event Generators Heracles and Lepto", Proceedings of the Workshop "Physics at HERA", eds. W. Buchmüller and G. Ingelman, DESY (1991), vol. 3, p. 1419.
- [25] L. Lönnblad, Comput. Phys. Commun. 71 (1992) 15.
- [26] C. Berger and P. Kandel, "A New Generator For Wide Angle Bremsstrahlung," Proceedings of the Workshop "Monte Carlo Generators for HERA Physics", eds. A. T. Doyle, G. Grindhammer *et al.*, DESY (1998).
- [27] U. Baur, J. A. Vermaseren and D. Zeppenfeld, Nucl. Phys. B 375 (1992) 3.
- [28] T. Abe, GRAPE-Dilepton version 1.1, Comput. Phys. Commun. 136 (2001) 126 [hep-ph/0012029].
- [29] R. Brun et al., "Geant3," CERN-DD/EE/84-1.
- [30] I. Abt *et al.* [H1 Collaboration], Nucl. Instrum. Meth. A **386** (1997) 310;
 I. Abt *et al.* [H1 Collaboration], Nucl. Instrum. Meth. A **386** (1997) 348.
- [31] B. Andrieu *et al.* [H1 Calorimeter Group Collaboration], Nucl. Instrum. Meth. A 336 (1993) 460.

- [32] B. Andrieu *et al.* [H1 Calorimeter Group Collaboration], Nucl. Instrum. Meth. A 350 (1994) 57.
- [33] B. Andrieu *et al.* [H1 Calorimeter Group Collaboration], Nucl. Instrum. Meth. A 336 (1993) 499.
- [34] R. D. Appuhn *et al.* [H1 SPACAL Group Collaboration], Nucl. Instrum. Meth. A 386 (1997) 397.
- [35] C. Kleinwort [H1 Collaboration], "H1 Alignment Experience", Proceedings of the "First LHC Detector Alignment Workshop", eds. S. Blusk *et al.*, CERN (2006), CERN-2007-04.
- [36] C. Adloff et al. [H1 Collaboration], Eur. Phys. J. C 30 (2003) 1 [hep-ex/0304003].
- [37] A. Nikiforov, "Measurements of the neutral current e[±]p cross sections using longitudinally polarised lepton beams at HERA II", Ph.D. thesis, Ludwig-Maximilians University (2007), available at http://www-hl.desy.de/publications/theses_list.html.
- [38] I. Negri, "Recherche de fermions excités dans l'expérience H1 auprès du collisionneur positron-proton HERA", Ph.D. thesis, Université de la Méditerranée Aix-Marseille II (1998), CPPM-T-1998-02, DESY-THESIS-1998-022, available at http://www-h1.desy.de/publications/theses_list.html.
- [39] V. Andreev et al. [H1 Collaboration], Phys. Lett. B 561 (2003) 241 [hep-ex/0301030].
- [40] F. D. Aaron *et al.* [H1 Collaboration], Phys. Lett. B 668 (2008) 268, [arXiv:0806.3987 [hep-ex]].
- [41] M. Peez, "Recherche de déviations au Modèle Standard dans les processus de grande énergie transverse sur le collisionneur électron - proton HERA", Ph.D. thesis, Université de Lyon (2003), DESY-THESIS-2003-023, available at http://www-h1.desy.de/publications/theses_list.html.
- [42] B. Portheault, "Première mesure des sections efficaces de courant chargé et neutre avec le faisceau de positrons polarisé à HERA II et analyses QCD-électrofaibles", Ph.D. thesis, Université Paris XI (2005), LAL-05-05, available at http://www-h1.desy.de/publications/theses_list.html.
- [43] S. D. Ellis and D. E. Soper, Phys. Rev. D 48 (1993) 3160 [hep-ph/9305266].
- [44] S. Catani et al., Nucl. Phys. B 406 (1993) 187.
- [45] C. Adloff et al. [H1 Collaboration], Eur. Phys. J. C 13 (2000) 609 [hep-ex/9908059].
- [46] A. Blondel and F. Jacquet, Proceedings of the Study of an *ep* Facility for Europe, ed. U. Amaldi, DESY 79/48 (1979) 391.
- [47] F. D. Aaron *et al.* [H1 Collaboration], Submitted to Eur. Phys. J. C, arXiv:0901.0488 [hep-ex].

- [48] T. N. Trinh, "Recherche de leptons excités sur le collisionneur HERA avec le détecteur H1", Ph.D. thesis, Université de la Méditerranée Aix-Marseille II (2008), available at http://www-h1.desy.de/publications/theses_list.html.
- [49] T. Junk, Nucl. Instrum. Meth. A 434 (1999) 435 [hep-ex/9902006].
- [50] F. D. Aaron *et al.* [H1 Collaboration], Accepted for publication in Phys. Lett. B, arXiv:0901.0507 [hep-ex].

Channel	Data	SM	Signal Efficiency [%]
$q^* \rightarrow q\gamma$	44	$46 \pm 4 \pm 7$	35 - 45
$q^* \rightarrow qW/Z \rightarrow qq\bar{q}$	341	$326 \pm 48 \pm 62$	5 - 55
$q^* \rightarrow qW \rightarrow qe\nu$	6	$6.0 \pm 0.2 \pm 0.8$	20 - 30
$q^* \rightarrow qW \rightarrow q\mu\nu$	5	$4.4 \pm 0.2 \pm 0.7$	20 - 40
$q^* \rightarrow qZ \rightarrow qee$	0	$0.44 \pm 0.06 \pm 0.04$	15 - 30
$q^* {\rightarrow} qZ {\rightarrow} q\mu\mu$	0	$0.87 \pm 0.10 \pm 0.04$	15 - 30

H1 Search for q^* at HERA (475 pb⁻¹)

Table 1: Observed and predicted event yields for the studied q^* decay channels. The first and second errors on the SM predictions correspond to experimental and model systematic errors, respectively. Typical selection efficiencies obtained from MC studies for q^* masses ranging from 120 to 260 GeV are also indicated.

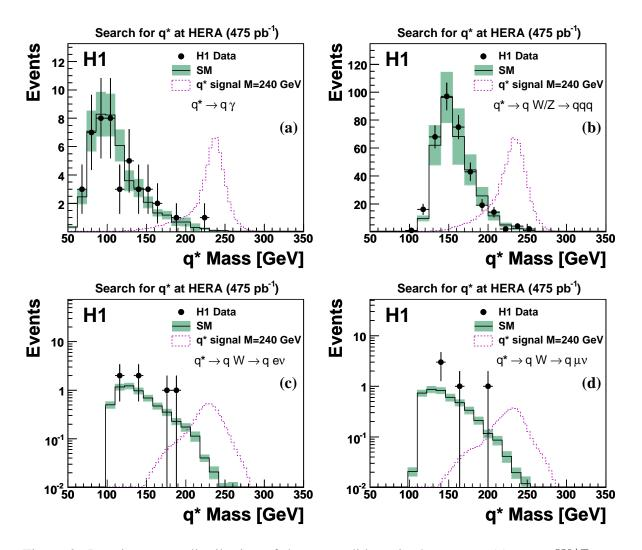


Figure 2: Invariant mass distribution of the q^* candidates in the $q^* \rightarrow q\gamma$ (a), $q^* \rightarrow qW/Z \rightarrow qq\bar{q}$ (b), $q^* \rightarrow qW \rightarrow qe\nu$ (c), and $q^* \rightarrow qW \rightarrow q\mu\nu$ (d) search channels. The points correspond to the data and the histograms to the SM expectation after the final selections. The error bands on the SM prediction include model uncertainties and experimental systematic errors added in quadrature. The dashed line represents the reconstructed mass distribution of MC q^* signal events with $M_{q^*} = 240$ GeV, with an arbitrary normalisation.

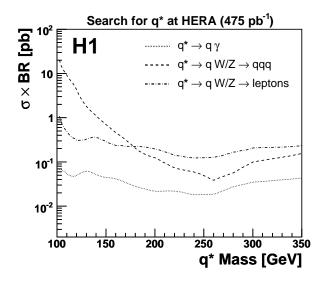


Figure 3: Upper limits at 95% CL on the product of the q^* cross section and decay branching ratio, $\sigma \times BR$, in the three types of final states for q^* events as a function of the excited quark mass. The q^* decay channels into the W and Z bosons are combined. Values above the curves are excluded.

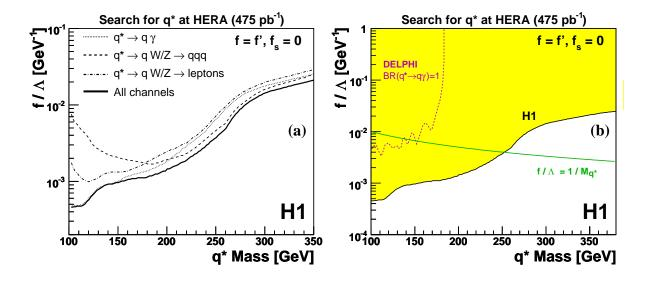


Figure 4: Exclusion limits at 95% CL on f/Λ as a function of the mass of the excited quark with the assumptions f = f' and $f_s = 0$. The individual contributions of the q^* decay channels are presented in (a). Values of the couplings above the curves are excluded. The excluded domain based on all H1 $e^{\pm}p$ data is represented in (b) by the shaded area. It is compared to the exclusion limit obtained at LEP by the DELPHI Collaboration [4] (dashed line), assuming that the branching ratio of the $q^* \to q\gamma$ is equal to 1. The curve $f/\Lambda = 1/M_{q^*}$ is indicated in (b).

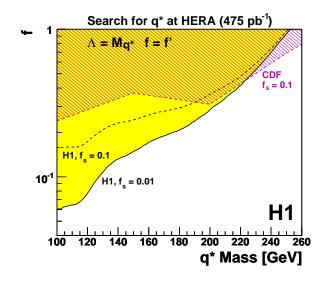


Figure 5: Exclusion limits at 95% CL on the coupling f as a function of the mass of the excited quark, assuming $\Lambda = M_{q^*}$ and f = f' for two different values of f_s . Values above the curves are excluded. Also shown is the exclusion limit obtained at the Tevatron by the CDF Collaboration [5] derived for $f_s = 0.1$ (hatched area).