Mass spectra and Regge trajectories of light mesons in the relativistic quark model

D. Ebert¹, R. N. Faustov² and V. O. Galkin²

 ¹ Institut für Physik, Humboldt–Universität zu Berlin, Newtonstr. 15, D-12489 Berlin, Germany
 ² Dorodnicyn Computing Centre, Russian Academy of Sciences, Vavilov Str. 40, 119991 Moscow, Russia

Masses of the ground, orbitally and radially excited states of quark-antiquark mesons composed from the light (u, d, s) quarks are calculated within the framework of the relativistic quark model based on the quasipotential approach. The relativistic treatment of the light quark dynamics results in mass spectra which agree well with available experimental data for the masses of the most well-established states. The Regge trajectories for angular and radial excitations are constructed, and their linearity, parallelism and equidistance are verified. The assignment of experimentally observed light mesons to particular Regge trajectories is based on their masses and quantum numbers.

PACS numbers: 14.40.Aq, 14.40.Cs, 14.40.Ev, 12.39.Ki

I. INTRODUCTION

Last years an extensive analysis of the data on highly excited light non-strange meson states up to a mass of 2400 MeV collected by the Crystal Barrel experiment at LEAR (CERN) has been published [1, 2]. The classification of these new data requires a better theoretical understanding of light meson mass spectra. The aim of this paper is to apply the relativistic quark model which proved to be successful in studying various properties of heavy hadrons to the calculation of the masses of the radially and orbitally excited light meson states. All main assumptions and fixed values of model parameters are preserved in the present investigation. Light quarks are treated fully relativistically without the v/cexpansion. Various non-strange and strange meson states with masses up to 2500 MeV are considered. This is especially important, since light exotic states (such as tetraquarks, glueballs, hybrids) predicted by quantum chromodynamics (QCD) are expected to have masses in this range [3, 4, 5, 6]. The experimental data show that a large degeneracy emerges in the spectra of the orbitally and radially excited resonances. It is argued |7| that the states of the same spin with different isospins and opposite parities are approximately degenerate in the interval 1700-2400 MeV. An intensive debate is going on now in the literature whether the chiral symmetry is restored for highly excited states (see e.g. [7, 8] and references therein). Various phenomenological and theoretical arguments, such as quasiclassical considerations, AdS/QCD etc. are used.

A vast literature on the light meson spectroscopy is available. Different attempts to study light mesons on the basis of the relativized quark model [9], the Dyson-Schwinger and Bethe-Salpeter equations [10, 11, 12], the Tamm-Dancoff method [13], chiral quark models

with spontaneous symmetry breaking like the Nambu-Jona-Lasinio model [14], finite-energy sum rules in QCD [15], lattice QCD [16], AdS/QCD models [17, 18], etc. were undertaken. Therefore we mostly refer to the recent reviews where the references to earlier review and original papers can be found.

In Refs. [19, 20] we studied the masses of ground and radially excited states of light mesons on the basis of the three-dimensional relativistic wave equation with the QCDmotivated potential. In this analysis we took into account the highly relativistic dynamics of light quarks and carried out all calculations without either the v/c or $1/m_q$ expansions. We also used the expression for the QCD coupling constant α_s which exhibits freezing at small values of the momentum transfer. Good overall agreement of the obtained predictions and experimental data was found. The consistent relativistic treatment of the light quark dynamics resulted in a nonlinear dependence of the bound state equation on the meson mass which allowed to get the correct values of the pion and kaon masses in the model with the explicitly broken chiral symmetry. The obtained wave functions of the pion and kaon were successfully applied for the relativistic calculation of their decay constants and electromagnetic form factors [20]. Recently, in the framework of the same approach we calculated masses of the ground-state light tetraquarks using the diquark-antidiquark picture [21]. It was found that scalar mesons with masses below 1 GeV agree well with the lighttetraquark interpretation. Indeed, it explains naturally the peculiar inverted pattern of the mass ordering of the lightest scalar flavour SU(3) nonet. Here we investigate the Regge trajectories both in (M^2, J) and (M^2, n_r) planes (M is the mass, J is the spin and n_r is the radial quantum number of the meson state), check their linearity and equidistance which follow from experimental data [22]. The assignment of experimentally observed mesons to particular Regge trajectories is proposed.

The paper is organized as follows. In Section II we describe the relativistic quark model, giving its main assumptions and parameters which were fixed in previous considerations. The relativistic quasipotential of the light quark-antiquark interaction in the meson is constructed in Sec III. The procedure which makes this potential local and avoids the arising fictitious singularities is described in detail. In Sec. IV the obtained results for the masses of orbital and radial excitations of light mesons are presented and compared with available experimental data. Finally, the Regge trajectories are constructed. Their linearity, parallelism and equidistance is verified, and the slopes of different trajectories are compared. Section V contains our conclusions.

II. RELATIVISTIC QUARK MODEL

In the relativistic quark model based on the quasipotential approach a meson is described by the wave function of the bound quark-antiquark state, which satisfies the quasipotential equation of the Schrödinger type [23]

$$\left(\frac{b^2(M)}{2\mu_R} - \frac{\mathbf{p}^2}{2\mu_R}\right)\Psi_M(\mathbf{p}) = \int \frac{d^3q}{(2\pi)^3} V(\mathbf{p}, \mathbf{q}; M)\Psi_M(\mathbf{q}),\tag{1}$$

where the relativistic reduced mass is

$$\mu_R = \frac{E_1 E_2}{E_1 + E_2} = \frac{M^4 - (m_1^2 - m_2^2)^2}{4M^3},\tag{2}$$

and E_1 , E_2 are given by

$$E_1 = \frac{M^2 - m_2^2 + m_1^2}{2M}, \quad E_2 = \frac{M^2 - m_1^2 + m_2^2}{2M}.$$
(3)

Here $M = E_1 + E_2$ is the meson mass, $m_{1,2}$ are the quark masses, and **p** is their relative momentum. In the center-of-mass system the relative momentum squared on mass shell reads

$$b^{2}(M) = \frac{[M^{2} - (m_{1} + m_{2})^{2}][M^{2} - (m_{1} - m_{2})^{2}]}{4M^{2}}.$$
(4)

The kernel $V(\mathbf{p}, \mathbf{q}; M)$ in Eq. (1) is the quasipotential operator of the quark-antiquark interaction. It is constructed with the help of the off-mass-shell scattering amplitude, projected onto the positive energy states. Constructing the quasipotential of the quark-antiquark interaction, we have assumed that the effective interaction is the sum of the usual one-gluon exchange term with the mixture of long-range vector and scalar linear confining potentials, where the vector confining potential contains the Pauli interaction. The quasipotential is then defined by

$$V(\mathbf{p}, \mathbf{q}; M) = \bar{u}_1(p)\bar{u}_2(-p)\mathcal{V}(\mathbf{p}, \mathbf{q}; M)u_1(q)u_2(-q),$$
(5)

with

$$\mathcal{V}(\mathbf{p},\mathbf{q};M) = \frac{4}{3}\alpha_s D_{\mu\nu}(\mathbf{k})\gamma_1^{\mu}\gamma_2^{\nu} + V_{\rm conf}^V(\mathbf{k})\Gamma_1^{\mu}\Gamma_{2;\mu} + V_{\rm conf}^S(\mathbf{k})$$

where α_s is the QCD coupling constant, $D_{\mu\nu}$ is the gluon propagator in the Coulomb gauge

$$D^{00}(\mathbf{k}) = -\frac{4\pi}{\mathbf{k}^2}, \quad D^{ij}(\mathbf{k}) = -\frac{4\pi}{k^2} \left(\delta^{ij} - \frac{k^i k^j}{\mathbf{k}^2} \right), \quad D^{0i} = D^{i0} = 0, \tag{6}$$

and $\mathbf{k} = \mathbf{p} - \mathbf{q}$; γ_{μ} and u(p) are the Dirac matrices and spinors

$$u^{\lambda}(p) = \sqrt{\frac{\epsilon(p) + m}{2\epsilon(p)}} \left(\frac{1}{\sigma \mathbf{p}} \frac{\mathbf{\sigma}}{\epsilon(p) + m}\right) \chi^{\lambda},\tag{7}$$

with $\epsilon(p) = \sqrt{p^2 + m^2}$. The effective long-range vector vertex is given by

$$\Gamma_{\mu}(\mathbf{k}) = \gamma_{\mu} + \frac{i\kappa}{2m} \sigma_{\mu\nu} k^{\nu}, \qquad (8)$$

where κ is the Pauli interaction constant characterizing the anomalous chromomagnetic moment of quarks. Vector and scalar confining potentials in the nonrelativistic limit reduce to

$$V_{\text{conf}}^V(r) = (1 - \varepsilon)(Ar + B),$$

$$V_{\text{conf}}^S(r) = \varepsilon(Ar + B),$$
(9)

reproducing

$$V_{\rm conf}(r) = V_{\rm conf}^S(r) + V_{\rm conf}^V(r) = Ar + B, \qquad (10)$$

where ε is the mixing coefficient.

All the model parameters have the same values as in our previous papers [23, 24]. The light constituent quark masses $m_u = m_d = 0.33$ GeV, $m_s = 0.5$ GeV and the parameters

of the linear potential $A = 0.18 \text{ GeV}^2$ and B = -0.3 GeV have the usual values of quark models. The value of the mixing coefficient of vector and scalar confining potentials $\varepsilon = -1$ has been determined from the consideration of charmonium radiative decays [23]. Finally, the universal Pauli interaction constant $\kappa = -1$ has been fixed from the analysis of the fine splitting of heavy quarkonia ${}^{3}P_{J}$ - states [23]. In this case, the long-range chromomagnetic interaction of quarks, which is proportional to $(1 + \kappa)$, vanishes in accordance with the flux-tube model.

III. QUASIPOTENTIAL OF THE LIGHT QUARK-ANTIQUARK INTERACTION

The quasipotential (5) can be used for arbitrary quark masses. The substitution of the Dirac spinors (7) into (5) results in an extremely nonlocal potential in the configuration space. Clearly, it is very hard to deal with such potentials without any additional transformations. In order to simplify the relativistic $q\bar{q}$ potential, we make the following replacement in the Dirac spinors:

$$\epsilon_{1,2}(p) = \sqrt{m_{1,2}^2 + \mathbf{p}^2} \to E_{1,2}$$
 (11)

(see the discussion of this point in [19, 24]). This substitution makes the Fourier transformation of the potential (5) local. Calculating the potential, we keep only operators quadratic in the momentum acting on V_{Coul} , $V_{\text{conf}}^{V,S}$ and replace $\mathbf{p}^2 \to E_{1,2}^2 - m_{1,2}^2$ in higher order operators in accord with Eq. (11) preserving the symmetry under the $(1 \leftrightarrow 2)$ exchange. It is necessary to point out that such substitutions lead to the quark-antiquark potential which commutes with operators of the total angular momentum and the orbital angular momentum. Therefore J and L are good quantum numbers, as in the nonrelativistic approach. However the nonlinear dependence of the interaction potential on the meson mass effectively takes into account the relativistic character of the light quark interaction. Note that the global features of highly excited light mesons can be well understood in terms of the relativistic relations involving J as well as nonrelativistic relations involving L [17, 25].

The substitution (11) works well for the confining part of the potential. However, it leads to fictitious singularities $1/r^3$ and $\delta^3(\mathbf{r})$ at the origin arising from the one-gluon exchange part ($\Delta V_{\text{Coul}}(r)$), which is absent in the initial potential. Note that these singularities are not important if they are treated perturbatively. Since we are not using the expansion in v/c and are solving the quasipotential equation with the complete relativistic potential, an additional analysis is required. Such singular contributions emerge, e.g., from the following terms

$$\frac{\mathbf{k}^{2}}{[\epsilon_{i}(q)(\epsilon_{i}(q)+m_{i})\epsilon_{i}(p)(\epsilon_{i}(p)+m_{i})]^{1/2}}V_{\text{Coul}}(\mathbf{k}^{2}),$$

$$\frac{\mathbf{k}^{2}}{[\epsilon_{1}(q)\epsilon_{1}(p)\epsilon_{2}(q)\epsilon_{2}(p)]^{1/2}}V_{\text{Coul}}(\mathbf{k}^{2}),$$
(12)

if we simply replace $\epsilon_{1,2} \to E_{1,2}$. However, the Fourier transforms of expressions (12) are less singular at $r \to 0$. To avoid such fictitious singularities we note that if the binding effects are taken into account, it is necessary to replace $\epsilon_{1,2} \to E_{1,2} - \eta_{1,2}V$, where V is the quark interaction potential and $\eta_{1,2} = m_{2,1}/(m_1 + m_2)$. At small distances $r \to 0$, the Coulomb singularity in V dominates and gives the correct asymptotic behaviour. Therefore, we replace $\epsilon_{1,2} \to E_{1,2} - \eta_{1,2}V_{\text{Coul}}$ in the Fourier transforms of terms (12) (cf. [26]). We used a similar regularization of singularities in the analysis of heavy-light meson spectra [24]. Finally, we ignore the annihilation terms in the quark potential since they contribute only in the isoscalar channels and are suppressed in the $s\bar{s}$ vector channel.

The resulting $q\bar{q}$ potential then reads

$$V(r) = V_{\rm SI}(r) + V_{\rm SD}(r), \qquad (13)$$

where the spin-independent potential has the form

$$V_{\rm SI}(r) = V_{\rm Coul}(r) + V_{\rm conf}(r) + \frac{(E_1^2 - m_1^2 + E_2^2 - m_2^2)^2}{4(E_1 + m_1)(E_2 + m_2)} \left\{ \frac{1}{E_1 E_2} V_{\rm Coul}(r) + \frac{1}{m_1 m_2} \left(1 + (1 + \kappa) \left[(1 + \kappa) \frac{(E_1 + m_1)(E_2 + m_2)}{E_1 E_2} - \left(\frac{E_1 + m_1}{E_1} + \frac{E_1 + m_2}{E_2} \right) \right] \right) V_{\rm conf}^V(r) + \frac{1}{m_1 m_2} V_{\rm conf}^S(r) \right\} \\ + \frac{1}{4} \left(\frac{1}{E_1(E_1 + m_1)} \Delta \tilde{V}_{\rm Coul}^{(1)}(r) + \frac{1}{E_2(E_2 + m_2)} \Delta \tilde{V}_{\rm Coul}^{(2)}(r) \right) - \frac{1}{4} \left[\frac{1}{m_1(E_1 + m_1)} + \frac{1}{m_2(E_2 + m_2)} - (1 + \kappa) \left(\frac{1}{E_1 m_1} + \frac{1}{E_2 m_2} \right) \right] \Delta V_{\rm conf}^V(r) \\ + \frac{(E_1^2 - m_1^2 + E_2^2 - m_2^2)}{8m_1 m_2(E_1 + m_1)(E_2 + m_2)} \Delta V_{\rm conf}^S(r) + \frac{1}{E_1 E_2} \frac{L^2}{2r} \bar{V}_{\rm Coul}'(r), \tag{14}$$

and the spin-dependent potential is given by

$$V_{\rm SD}(r) = a_1 \,\mathbf{LS}_1 + a_2 \,\mathbf{LS}_2 + b \left[-\mathbf{S}_1 \mathbf{S}_2 + \frac{3}{r^2} (\mathbf{S}_1 \mathbf{r}) (\mathbf{S}_2 \mathbf{r}) \right] + c \,\mathbf{S}_1 \mathbf{S}_2 + d \,(\mathbf{LS}_1) (\mathbf{LS}_2), \quad (15)$$

$$a_{1} = \frac{1}{2E_{1}E_{2}} \Biggl\{ \Biggl(2 + \frac{2m_{2}}{E_{1} + m_{1}} \Biggr) \frac{1}{r} \bar{V}_{\text{Coul}}'(r) - \frac{2E_{2}}{E_{1} + m_{1}} \frac{1}{r} V_{\text{conf}}'(r) - \Biggl(1 + \frac{2m_{2}}{E_{1} + m_{1}} \Biggr) \Biggr\} \\ \times \Biggl(\frac{E_{1} - m_{1}}{2m_{1}} - (1 + \kappa) \frac{E_{1} + m_{1}}{2m_{1}} \Biggr) \frac{2}{r} V_{\text{conf}}'(r) + \Biggl(\frac{E_{1} - m_{1}}{E_{2} + m_{2}} + \frac{E_{2} - m_{2}}{E_{1} + m_{1}} \Biggr) \frac{1}{r} V_{\text{conf}}'(r) \Biggr\} \\ + \frac{1}{4E_{1}E_{2}(E_{1} + m_{1})(E_{2} + m_{2})} \Biggl[\frac{1}{r} \hat{V}_{\text{Coul}}''(r) + \frac{1}{r} V_{\text{conf}}'''S}(r) + \Biggl(\frac{E_{1}}{m_{1}} - 2(1 + \kappa) \frac{E_{1} + m_{1}}{2m_{1}} \Biggr) \Biggr\} \\ \times \Biggl(\frac{E_{2}}{m_{2}} - 2(1 + \kappa) \frac{E_{2} + m_{2}}{2m_{2}} \Biggr) \frac{1}{r} V_{\text{conf}}'''(r) \Biggr],$$
(16)

$$b = \frac{1}{3E_1E_2} \left[\frac{1}{r} V'_{\text{Coul}}(r) - V''_{\text{Coul}}(r) + \left(\frac{D_1 - m_1}{2m_1} - (1+\kappa) \frac{D_1 + m_1}{2m_1} \right) \times \left(\frac{E_2 - m_2}{2m_2} - (1+\kappa) \frac{E_2 + m_2}{2m_2} \right) \left(\frac{1}{r} V'^V_{\text{conf}}(r) - V''^V_{\text{conf}}(r) \right) \right],$$
(18)

$$c = \frac{2}{3E_1E_2} \left[\Delta \bar{V}_{\text{Coul}}(r) + \left(\frac{E_1 - m_1}{2m_1} - (1 + \kappa) \frac{E_1 + m_1}{2m_1} \right) \\ \times \left(\frac{E_2 - m_2}{2m_2} - (1 + \kappa) \frac{E_2 + m_2}{2m_2} \right) \Delta V_{\text{conf}}^V(r) \right]$$
(19)

$$d = -\frac{1}{E_1 E_2 (E_1 + m_1) (E_2 + m_2)} \frac{1}{r^2} \left[\hat{V}'_{\text{Coul}}(r) - \hat{V}''_{\text{Coul}}(r) + \frac{1}{r} \hat{V}'_{\text{conf}}(r) - \hat{V}''_{\text{conf}}(r) \right], \quad (20)$$

with

$$V_{\text{Coul}}(r) = -\frac{4}{3} \frac{\alpha_s}{r},$$

$$\tilde{V}_{\text{Coul}}^{(i)}(r) = V_{\text{Coul}}(r) \frac{1}{\left(1 + \eta_i \frac{4}{3} \frac{\alpha_s}{E_i} \frac{1}{r}\right) \left(1 + \eta_i \frac{4}{3} \frac{\alpha_s}{E_i + m_i} \frac{1}{r}\right)}, \quad (i = 1, 2),$$

$$\bar{V}_{\text{Coul}}(r) = V_{\text{Coul}}(r) \frac{1}{\left(1 + \eta_1 \frac{4}{3} \frac{\alpha_s}{E_1} \frac{1}{r}\right) \left(1 + \eta_2 \frac{4}{3} \frac{\alpha_s}{E_2} \frac{1}{r}\right)}, \quad \eta_{1,2} = \frac{m_{2,1}}{m_1 + m_2},$$

$$\tilde{V}(r)$$

$$\tilde{V}(r) = \frac{V(r)}{\left(1 + \eta_1 \frac{4}{3} \frac{\alpha_s}{E_1} \frac{1}{r}\right) \left(1 + \eta_1 \frac{4}{3} \frac{\alpha_s}{E_1 + m_1} \frac{1}{r}\right) \left(1 + \eta_2 \frac{4}{3} \frac{\alpha_s}{E_2} \frac{1}{r}\right) \left(1 + \eta_2 \frac{4}{3} \frac{\alpha_s}{E_2 + m_2} \frac{1}{r}\right)}. \quad (21)$$

Here we put $\alpha_s \equiv \alpha_s(\mu_{12}^2)$ with $\mu_{12} = 2m_1m_2/(m_1 + m_2)$. We adopt for $\alpha_s(\mu^2)$ the simplest model with freezing [27], namely

$$\alpha_s(\mu^2) = \frac{4\pi}{\beta_0 \ln \frac{\mu^2 + M_B^2}{\Lambda^2}}, \qquad \beta_0 = 11 - \frac{2}{3}n_f, \tag{22}$$

where the background mass is $M_B = 2.24\sqrt{A} = 0.95$ GeV [27], and $\Lambda = 413$ MeV was fixed from fitting the ρ mass.¹ We put the number of flavours $n_f = 2$ for π , ρ , K, K^* and $n_f = 3$ for ϕ . As a result we obtain $\alpha_s(\mu_{ud}^2) = 0.730$, $\alpha_s(\mu_{us}^2) = 0.711$ and $\alpha_s(\mu_{ss}^2) = 0.731$. Note that the other popular parametrisation of α_s with freezing [28] gives close values.

IV. RESULTS AND DISCUSSION

The calculated masses of light unflavoured and strange mesons are given in Tables I and II. They are confronted with available experimental data from PDG Particle Listings including data from the "Further States" Section [29]. We find good agreement of our predictions with data. Most of the well-established state masses are reproduced in our model.

We do not consider the mixing of states in the isoscalar sector. Therefore the predictions in Table I are given for the pure $q\bar{q}$ and $s\bar{s}$ states. Such mixing is mostly important in the pseudoscalar sector. We follow the $\eta - \eta'$ mixing scheme proposed in Ref. [30] and take the phenomenological values of the mixing angle $\phi = 38^{\circ}$ and the decay constant ratio $y \equiv f_q/f_s = 0.81$. Using our values for the mass of $M_{\eta s\bar{s}}$ and the pion mass we get $M_{\eta} =$ 573 MeV and $M_{\eta'} = 989$ MeV close to the measured masses $M_{\eta}^{\exp} = 547.853 \pm 0.0024$ MeV and $M_{\eta'}^{\exp} = 957.66 \pm 0.24$ MeV [29]. The experiment shows that the vector and excited isoscalar light mesons are almost ideally mixed and therefore can be roughly considered as pure $q\bar{q}$ and $s\bar{s}$ states. Indeed we find reasonable agreement of our prediction with experiment in the isoscalar sector.

¹ The definition (22) of α_s can be easily matched with the α_s used for heavy quarkonia [23] at the scale about m_c .

		Theory		Expe	riment		Theory	Ez	periment
$n^{2S+1}L_J$	J^{PC}	q ar q	I = 1	mass	I = 0	mass	$s\bar{s}$	I = 0	mass
$1^{1}S_{0}$	0^{-+}	154	π	139.57			743		
$1^{3}S_{1}$	1	776	ρ	775.49(34)	ω	782.65(12)	1038	φ	1019.455(20)
$1^{3}P_{0}$	0^{++}	1176	a_0	1474(19)	f_0	1200-1500	1420	f_0	1505(6)
$1^{3}P_{1}$	1^{++}	1254	a_1	1230(40)	f_1	1281.8(6)	1464	f_1	1426.4(9)
$1^{3}P_{2}$	2^{++}	1317	a_2	1318.3(6)	f_2	1275.1(12)	1529	f'_2	1525(5)
$1^{1}P_{1}$	1^{+-}	1258	b_1	1229.5(32)	h_1	1170(20)	1485	h_1	1386(19)
$2^{1}S_{0}$	0^{-+}	1292	π	1300(100)	η	1294(4)	1536	η	1476(4)
$2^{3}S_{1}$	1	1486	ρ	1465(25)	ω	1400-1450	1698	φ	1680(20)
$1^{3}D_{1}$	1	1557	ρ	1570(70)	ω	1670(30)	1845		
$1^{3}D_{2}$	$2^{}$	1661		. ,			1908		
$1^{3}D_{3}$	$3^{}$	1714	$ ho_3$	1688.8(21)	ω_3	1667(4)	1950	$arphi_3$	1854(7)
$1^{1}D_{2}$	2^{-+}	1643	π_2	1672.4(32)	η_2	1617(5)	1909	η_2	1842(8)
$2^{3}P_{0}$	0^{++}	1679			f_0	1724(7)	1969		
$2^{3}P_{1}$	1^{++}	1742	a_1	1647(22)		. /	2016	f_1	1971(15)
$2^{3}P_{2}$	2^{++}	1779	a_2	1732(16)	f_2	1755(10)	2030	f_2	2010(70)
$2^{1}P_{1}$	1^{+-}	1721					2024		
$3^{1}S_{0}$	0^{-+}	1788	π	1816(14)	η	1756(9)	2085	η	2103(50)
$3^{3}S_{1}$	$1^{}$	1921	ρ	1909(31)	ω	1960(25)	2119	φ	2175(15)
$1^{3}F_{2}$	2^{++}	1797			f_2	1815(12)	2143	f_2	2156(11)
$1^{3}F_{3}$	3^{++}	1910	a_3	1874(105)			2215	f_3	2334(25)
$1^{3}F_{4}$	4^{++}	2018	a_4	2001(10)	f_4	2018(11)	2286		
$1^{1}F_{3}$	3^{+-}	1884					2209	h_3	2275(25)
$2^{3}D_{1}$	$1^{}$	1895	ρ	1909(31)			2258	ω	2290(20)
$2^{3}D_{2}$	$2^{}$	1983	ρ_2	1940(40)	ω_2	1975(20)	2323		
$2^{3}D_{3}$	$3^{}$	2066					2338		
$2^{1}D_{2}$	2^{-+}	1960	π_2	1974(84)	η_2	2030(20)	2321		
$3^{3}P_{0}$	0^{++}	1993	a_0	2025(30)	f_0	1992(16)	2364	f_0	2314(25)
$3^{3}P_{1}$	1^{++}	2039	a_1	2096(123)			2403		
$3^{3}P_{2}$	2^{++}	2048	a_2	2050(42)	f_2	2001(10)	2412	f_2	2339(60)
$3^{1}P_{1}$	1^{+-}	2007	b_1	1960(35)	h_1	1965(45)	2398		
$4^{1}S_{0}$	0^{-+}	2073	π	2070(35)	η	2010(50)	2439		
$4^{3}S_{1}$	1	2195	ρ	2265(40)	ω	2205(30)	2472		
$1^{3}G_{3}$	$3^{}$	2002	$ ho_3$	1982(14)	ω_3	1945(20)	2403		
$1^{3}G_{4}$	$4^{}$	2122	$ ho_4$	2230(25)	ω_4	2250(30)	2481		
$1^{3}G_{5}$	$5^{}$	2264	$ ho_5$	2300(45)	ω_5	2250(70)	2559		
$1^{1}G_{4}$	4^{-+}	2092					2469		
$3^{3}D_{1}$	$1^{}$	2168	ho	2149(17)			2607		
$3^{3}D_{2}$	$2^{}$	2241	$ ho_2$	2225(35)	ω_2	2195(30)	2667		
$3^{3}D_{3}$	$3^{}$	2309	$ ho_3$	2300(60)	ω_3	2278(28)	2727		
$3^{1}D_{2}$	2^{-+}	2216	π_2	2245(60)	η_2	2248(20)	2662		

TABLE I: Masses of excited light (q = u, d) unflavored mesons (in MeV).

		Theory		Expe	eriment		Theory	Exp	eriment
$n^{2S+1}L_J$	J^{PC}	$qar{q}$	I = 1	mass	I = 0	mass	$s\bar{s}$	$\overline{I=0}$	mass
$2^{3}F_{2}$	2^{++}	2091	a_2	2100(20)	f_2	2141(12)	2514		
$2^{3}F_{3}$	3^{++}	2191	a_3	2070(20)			2585		
$2^{3}F_{4}$	4^{++}	2284			f_4	2320(60)	2657		
$2^{1}F_{3}$	3^{+-}	2164	b_3	2245(50)			2577		
$4^{3}P_{0}$	0^{++}	2250			f_0	2189(13)	2699		
$4^{3}P_{1}$	1^{++}	2286	a_1	2270(50)	f_1	2310(60)	2729		
$4^{3}P_{2}$	2^{++}	2297	a_2	2280(30)	f_2	2297(28)	2734		
$4^{1}P_{1}$	1^{+-}	2264	b_1	2240(35)	h_1	2215(40)	2717		
$2^{3}G_{3}$	$3^{}$	2267	$ ho_3$	2260(20)	ω_3	2255(15)	2743		
$2^{3}G_{4}$	$4^{}$	2375					2819		
$2^{3}G_{5}$	$5^{}$	2472					2894		
$2^{1}G_{4}$	4^{-+}	2344	π_4	2250(15)	η_4	2328(30)	2806		
$5^{1}S_{0}$	0^{-+}	2385	π	2360(25)	η	2320(15)	2749		
$5^{3}S_{1}$	$1^{}$	2491					2782		
$1^{3}H_{4}$	4^{++}	2234	a_4	2237(5)	f_J	2231.1(35)	2634		
$1^{3}H_{5}$	5^{++}	2359					2720		
$1^{3}H_{6}$	6^{++}	2475	a_6	2450(130)	f_6	2465(50)	2809		
$1^{1}H_{5}$	5^{+-}	2328		. ,		. ,	2706		

TABLE I: (continued)

The strange meson states (L_L) with J = L, given in Table II, are the mixtures of spin-triplet $({}^{3}L_L)$ and spin-singlet $({}^{1}L_L)$ states:

$$K_J = K({}^1L_L)\cos\varphi + K({}^3L_L)\sin\varphi,$$

$$K'_J = -K({}^1L_L)\sin\varphi + K({}^3L_L)\cos\varphi, \qquad J = L = 1, 2, 3...$$
(23)

where φ is a mixing angle. Such mixing occurs due to the nondiagonal spin-orbit and tensor terms in Eq. (15). The masses of physical states were obtained by diagonalising the mixing terms. The found values of mixing angle φ are the following: 1P 43.8°, 2P 44.6°, 3P 44.8°, 1D 44.2°, 2D 44.5°, 1F 44.3°, 1G 44.3°. These values show that physical K_J mesons are nearly equal mixtures of the corresponding spin-singlet $K({}^{1}L_{L})$ and spin-triplet $K({}^{3}L_{L})$ states which is in good agreement with the experimental data [29].

The scalar sector presents a special interest due to its complexity and the abundance of experimentally observed light states. We see from Table I that the masses of the lightest $q\bar{q}$ scalar mesons have values about 1200 MeV. This confirms the conclusion of our recent consideration [21] that light scalar mesons, $f_0(600)(\sigma)$, $K_0^*(800)(\kappa)$, $f_0(980)$ and $a_0(980)$, with masses below 1 GeV should be described as light tetraquarks consisting from scalar diquark and antidiquark. Moreover the predicted masses of the scalar tetraquarks composed from axial-vector diquark and antidiquark [21] have masses in the same range as the lowest $q\bar{q}$ scalar mesons. Therefore mixing between these states can occur, e.g. due to the instantoninduced mixing terms [31, 32]. The obtained results for the masses indicate that $a_0(1450)$ should be predominantly a tetraquark state which predicted [21] mass 1480 MeV is within experimental error bars $M_{a_0(1450)} = 1474 \pm 19$ MeV. The exotic scalar state X(1420) from the "Further States" Section could be its isotensor partner. On the other hand $s\bar{q}(1^3P_0)$

		Theory	Expe	eriment			Theory	Expe	riment
$n^{2S+1}L_J$	J^P	$q\bar{s}$	I = 1/2	mass	$n^{2S+1}L_j$	J^P	$q\bar{s}$	I = 1/2	mass
$1^{1}S_{0}$	0^{-}	482	K	493.677(16)	3^1S_0	0^{-}	2065		
$1^{3}S_{1}$	1^{-}	897	K^*	891.66(26)	$3^{3}S_{1}$	1^{-}	2156		
$1^{3}P_{0}$	0^+	1362	K_0	1425(50)	$2^{3}D_{1}$	1^{-}	2063		
$1^{3}P_{2}$	2^{+}	1424	K_2^*	1425.6(15)	$2^{3}D_{3}$	3^{-}	2182		
$1P_1$	1^{+}	1412	K_1	1403(7)	$2D_2$	2^{-}	2163	K_2	2247(17)
$1P_1$	1^{+}	1294	K_1	1272(7)	$2D_2$	2^{-}	2066		
$2^{1}S_{0}$	0^{-}	1538			$3^{3}P_{0}$	0^+	2160		
$2^{3}S_{1}$	1^{-}	1675	K^*		$3^{3}P_{2}$	2^{+}	2206		
$1^{3}D_{1}$	1^{-}	1699	K^*	1717(27)	$3P_1$	1^{+}	2200		
$1^{3}D_{3}$	3^{-}	1789	K_3^*	1776(7)	$3P_1$	1^{+}	2164		
$1D_2$	2^{-}	1824	K_2	1816(13)	$1^{3}G_{3}$	3^{-}	2207		
$1D_2$	2^{-}	1709	K_2	1773(8)	$1^{3}G_{5}$	5^{-}	2356	K_5^*	2382(24)
$2^{3}P_{0}$	0^+	1791			$1G_4$	4^{-}	2285		
$2^{3}P_{2}$	2^{+}	1896			$1G_4$	4^{-}	2255		
$2P_1$	1^{+}	1893			$2^{3}F_{4}$	4^{+}	2436		
$2P_1$	1^{+}	1757	K_1	1650(50)	$2F_3$	3^{+}	2348	K_3	2324(24)
$1^{3}F_{2}$	2^{+}	1964	K_2^*	1973(26)	$2^{3}G_{5}$	5^{-}	2656		
$1^{3}F_{4}$	4^{+}	2096	K_4^*	2045(9)	$2G_4$	4^{-}	2575	K_4	2490(20)
$1F_3$	3^{+}	2080							
$1F_3$	3^{+}	2009							

TABLE II: Masses of excited strange mesons (in MeV).

interpretation is favored for $K_0^*(1430)$ (see Table II). This picture naturally explains the experimentally observed proximity of masses of the unflavoured $a_0(1450)$ and $f_0(1500)$ with the strange $K_0^*(1430)$. Therefore one could expect an additional isovector predominantly $q\bar{q}$ state a_0 with the mass about 1200 MeV, though it was not observed in several experiments.

It was noted long ago that the light meson Regge trajectories are almost linear in (J, M^2) and (n_r, M^2) planes.

a) The (J, M^2) Regge trajectory:

$$J = \alpha M^2 + \alpha_0; \tag{24}$$

b) The (n_r, M^2) Regge trajectory:

$$n_r \equiv n - 1 = \beta M^2 + \beta_0, \tag{25}$$

where α , β are the slopes and α_0 , β_0 are intercepts. The relations (24) and (25) arise in most models of quark confinement, but with different values of the slopes. For example, the QCD string with two light quarks at the ends gives the slopes [33]:

$$\alpha = \frac{1}{2\pi\sigma}, \qquad \beta = \frac{1}{4\pi\sigma}, \tag{26}$$

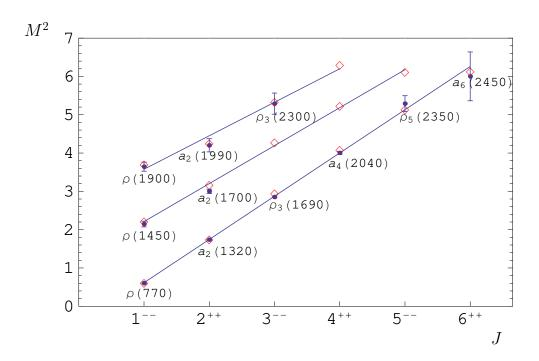


FIG. 1: Parent and daughter (J, M^2) Regge trajectories for isovector light mesons with natural parity (ρ) . Diamonds are predicted masses. Available experimental data are given by dots with error bars and particle names. M^2 is in GeV².

where σ is the string tension which is equal to the slope of the linear confining potential A in Eq. (10).

On the other hand, the quasiclassical picture for a light meson, described by the massless Salpeter equation with a linear confining potential:

$$(2p + Ar)\psi = M\psi, \tag{27}$$

gives for the Regge slopes [34]

$$\alpha = \frac{1}{8A}, \qquad \beta = \frac{1}{4\pi A}, \tag{28}$$

implying that

$$\alpha/\beta = \pi/2. \tag{29}$$

In Figs. 1-5 and Figs. 6-9 we plot the Regge trajectories in the (J, M^2) plane for mesons with natural $(P = (-1)^J)$ and unnatural $(P = (-1)^{J-1})$ parity, respectively. The Regge trajectories in the (n_r, M^2) plane are presented in Figs. 10-12. The masses calculated in our model are shown by diamonds. Available experimental data are given by dots with error bars and corresponding meson names. Straight lines were obtained by a χ^2 fit of the calculated values. The fitted slopes and intercepts of the Regge trajectories are given in Tables III and IV. We see that the calculated light meson masses fit nicely to the linear trajectories in both planes. These trajectories are almost parallel and equidistant.

It is important to note that the quality of fitting the π meson Regge trajectories both in (J, M^2) and (n_r, M^2) planes is significantly improved if the ground state π is excluded from the fit (the χ^2 is reduced by more than an order of magnitude and becomes compatible with

Trajectory	natura	parity	unnatural parity			
	$\alpha \; ({\rm GeV}^{-2})$	$lpha_0$	$\alpha \; ({\rm GeV}^{-2})$	$lpha_0$		
qar q	ho		π			
parent	0.887 ± 0.008	0.456 ± 0.018	$0.828 \pm 0.057^*$	$-0.025 \pm 0.034^*$		
daughter 1	1.009 ± 0.019	-1.232 ± 0.074	1.031 ± 0.063	-1.846 ± 0.217		
daughter 2	1.144 ± 0.113	-3.092 ± 0.540	1.171 ± 0.009	-3.737 ± 0.042		
qar q	a_0		a_1			
parent	1.125 ± 0.035	-1.607 ± 0.104	1.014 ± 0.036	-0.658 ± 0.120		
daughter 1	1.291 ± 0.003	-3.640 ± 0.011	1.148 ± 0.012	-2.497 ± 0.050		
daughter 2	1.336 ± 0.022	-5.300 ± 0.102	1.154 ± 0.014	-3.798 ± 0.007		
$qar{s}$	K^*		K			
parent	0.839 ± 0.004	0.318 ± 0.012	$0.780\pm0.022^{\dagger}$	$-0.197\pm0.036^\dagger$		
daughter	0.942 ± 0.046	-1.532 ± 0.209	0.964 ± 0.072	-2.240 ± 0.296		
$s\bar{s}$	arphi		$\eta_{sar{s}}$			
parent	0.728 ± 0.011	0.234 ± 0.034	0.715 ± 0.023	-0.444 ± 0.068		
daughter 1	0.721 ± 0.089	-1.072 ± 0.047	0.718 ± 0.032	-1.786 ± 0.157		
daughter 2	0.684 ± 0.039	-2.047 ± 0.226	0.729 ± 0.010	-3.174 ± 0.057		
	* fit without π :	$\alpha = (1.053 \pm 0.059)$ Ge	eV^{-2} , $\alpha_0 = -0.725 \pm$	0.170		

TABLE III: Fitted parameters of the (J, M^2) parent and daughter Regge trajectories for light mesons with natural and unnatural parity (q = u, d).

* fit without π : $\alpha = (1.053 \pm 0.059) \text{ GeV}^{-2}$, $\alpha_0 = -0.725 \pm 0.170$ † fit without K: $\alpha = (0.846 \pm 0.013) \text{ GeV}^{-2}$, $\alpha_0 = -0.431 \pm 0.042$

TABLE IV: Fitted parameters of the (n_r, M^2) Regge trajectories for light mesons.

Meson	$\beta ~({\rm GeV^{-2}})$	eta_0	Meson	$\beta ~({\rm GeV^{-2}})$	eta_0
$q \bar{q}$			$s\bar{s}$		
π	$0.679 \pm 0.023^*$	$-0.018\pm 0.014^{*}$	$\eta_{s\bar{s}}$	0.559 ± 0.009	-0.315 ± 0.026
$\rho(^3S_1)$	0.700 ± 0.023	-0.451 ± 0.060	arphi	0.597 ± 0.009	-0.662 ± 0.031
a_0	0.830 ± 0.032	-1.214 ± 0.109	f_0	0.566 ± 0.009	-1.156 ± 0.039
a_1	0.840 ± 0.037	-1.401 ± 0.134	f_1	0.561 ± 0.013	-1.224 ± 0.058
b_1	0.863 ± 0.030	-1.431 ± 0.106	h_1	0.575 ± 0.015	-1.292 ± 0.066
$a_2({}^3P_2)$	0.867 ± 0.036	-1.585 ± 0.134	f_2	0.581 ± 0.007	-1.370 ± 0.031
$\rho(^3D_1)$	0.894 ± 0.013	-2.182 ± 0.050			
π_2	0.916 ± 0.032	-2.514 ± 0.134			
$\rho_3(^3D_3)$	0.874 ± 0.041	-2.623 ± 0.189			
$a_2({}^3F_2)$	0.891 ± 0.010	-2.881 ± 0.043			
a_3	0.890 ± 0.014	-3.254 ± 0.066			
b_3	0.906 ± 0.015	-3.225 ± 0.071			
a_4	0.899 ± 0.016	-3.672 ± 0.084			

* fit without π : $\beta = (0.750 \pm 0.032) \text{ GeV}^{-2}, \beta_0 = -0.287 \pm 0.109$

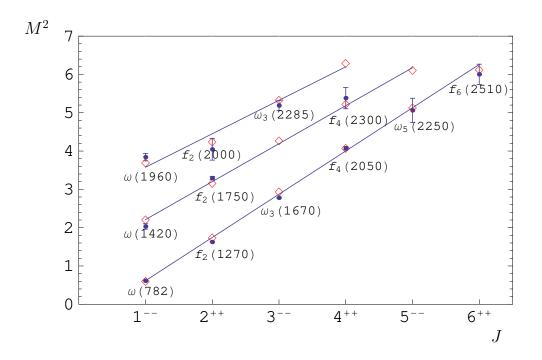


FIG. 2: Same as in Fig. 1 for isoscalar light $q\bar{q}$ mesons with natural parity (ω).

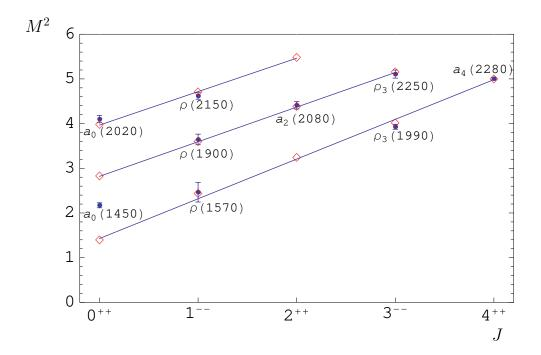


FIG. 3: Same as in Fig. 1 for isovector light $q\bar{q}$ mesons with natural parity (a_0) .

the values for other trajectories). In the kaon case omitting the ground state also improves the fit but not so dramatically as for the pion. The corresponding trajectories are shown in Figs. 6, 8 and 10 by dashed lines, the fitted values of the slopes and intercepts are given in the footnotes to Tables III and IV. This indicates the special role of the pion originating from the chiral symmetry breaking.

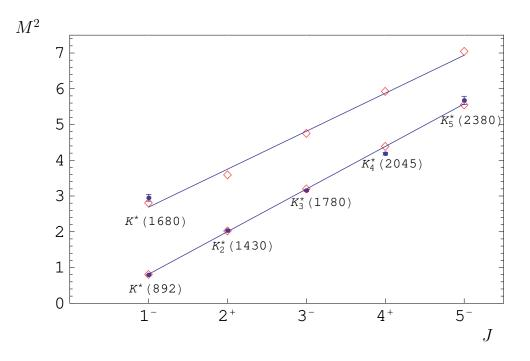


FIG. 4: Same as in Fig. 1 for isodublet light mesons with natural parity (K^*) .

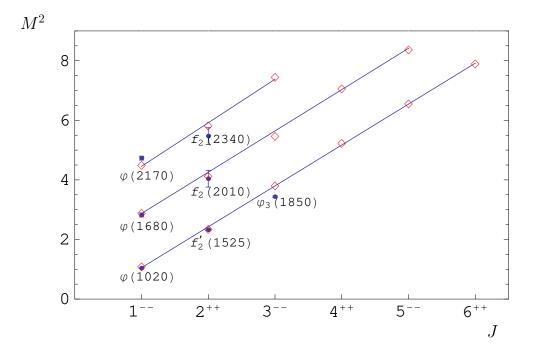


FIG. 5: Same as in Fig. 1 for isoscalar light $s\bar{s}$ mesons with natural parity (φ).

It can be seen in Figs. 1 and 3 that $\rho(1700)$ and $a_0(1450)$ do not lie on the corresponding Regge trajectories. This further confirms our previous conclusion that $a_0(1450)$ should be predominantly a tetraquark state and suggests the possible exotic nature of $\rho(1700)$.

From the comparison of the slopes in Tables III, IV we see that the α values are systematically larger than the β ones. The ratio of their mean values is about 1.3 both for the light

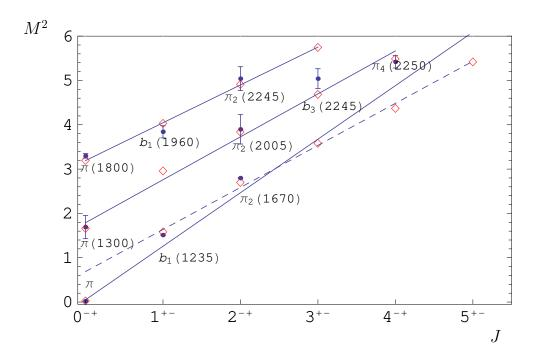


FIG. 6: Same as in Fig. 1 for isovector light mesons with unnatural parity (π). Dashed line corresponds to the Regge trajectory, fitted without π .

 $q\bar{q}$ isovector and $s\bar{s}$ mesons. Such ratio is lower than predictions of the QCD string model (26) and massless Salpeter equation (29). The mean value of the slope $\beta \sim 0.85 \text{ GeV}^{-2}$ for isovector mesons is about two times larger than the result of the above mentioned models $\beta = 1/(4\pi A) \approx 0.44 \text{ GeV}^{-2}$, for $A = 0.18 \text{ GeV}^2$ used in our approach.

The assignment of the experimentally observed states to the corresponding Regge trajectories in our model based on their masses and J^{PC} values (see Figs. 1-12) is slightly different from the previous phenomenological analysis [22, 25] based on the equal values for the slopes α and β . However the number of states, for which such correspondence is found, is approximately the same. Future experimental data will shed further light on this issue.

V. CONCLUSIONS

The mass spectra of light quark-antiquark mesons were calculated in the framework of the QCD-motivated relativistic quark model. All considerations were carried out without application of the unjustified nonrelativistic v/c expansion. Such approach leads to the nonlocal quasipotential of the relativistic quark-antiquark interaction. To make it local, the substitution (11) was used. As a result the relativistic local quasipotential was obtained which depends on the mass of the meson in a complicated nonlinear way. Such dependence allowed us to get masses of the π and K mesons in agreement with experimental data in the considered model, where the chiral symmetry is explicitly broken by the constituent quark masses. It was found that the lightest scalar $(1^{3}P_{0})$ states have masses above 1 GeV. This confirms our previous conclusion [21] that $f_{0}(600)$ (σ), $K_{0}^{*}(800)$ (κ), $f_{0}(980)$ and $a_{0}(980)$ could be the diquark-antidiquark tetraquark states. It was found that the calculated masses of light mesons reproduce the linear Regge trajectories both in the (J, M^{2}) and (n_{r}, M^{2}) planes. Their slopes and intercepts were determined. The slope of the orbital excitations

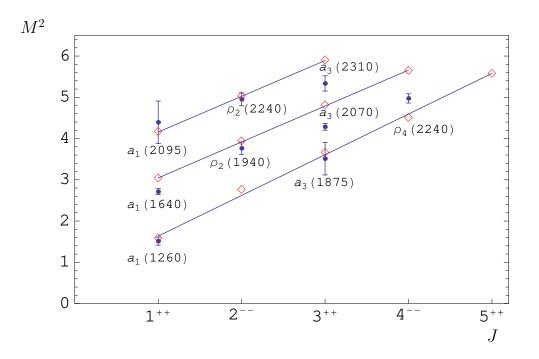


FIG. 7: Same as in Fig. 1 for isovector light $q\bar{q}$ mesons with unnatural parity (a_1) .

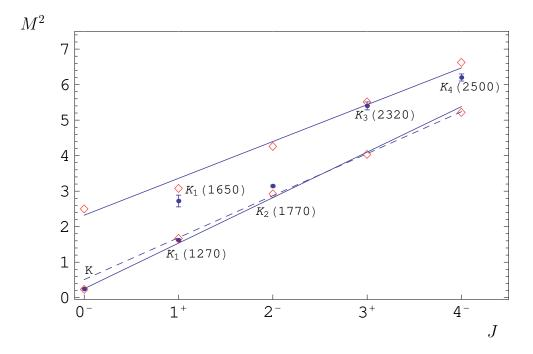


FIG. 8: Same as in Fig. 1 for isodublet light mesons with unnatural parity (K). Dashed line corresponds to the Regge trajectory, fitted without K.

 α was found to be in average 1.3 times larger than the slope of the trajectories of radial excitations β . This value of the ratio α/β is smaller than the predictions based on the spinless Salpeter equation (27) and the QCD string model. The obtained slope β for the isovector light mesons is almost two times higher than the value predicted by the above models. Possible experimental candidates for the states populating the Regge trajectories

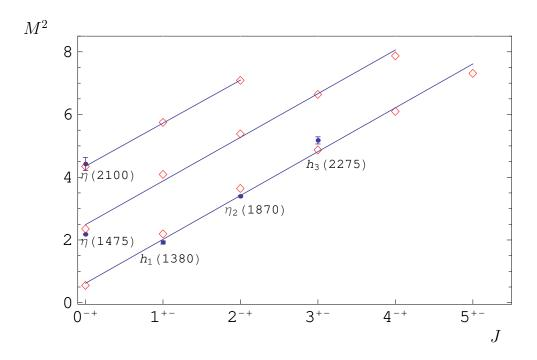


FIG. 9: Same as in Fig. 1 for isoscalar light $s\bar{s}$ mesons with unnatural parity. The ground state with J = 0 is the mixture of η and η' with pure $s\bar{s}$ quark content $(\eta_{s\bar{s}})$.

are identified in Figs. 1-12. Predictions for the masses of the missing states are presented in Tables I,II. It is clearly seen that the chiral symmetry is not restored for highly excited states in our model. This should be expected since the Lorentz-scalar part of the confining potential explicitly breaks the chiral symmetry. Our results in some cases differ from the previous phenomenological prescriptions [22, 25]. Future experimental data can help in discriminating between the theoretical predictions.

The authors are grateful to S. Gerasimov, H. Forkel, V. Matveev, V. Savrin, D. Shirkov and A. Vainshtein for support and discussions. This work was supported in part by the Russian Science Support Foundation (V.O.G.) and the Russian Foundation for Basic Research (RFBR), grant No.08-02-00582 (R.N.F. and V.O.G.).

- [1] D. V. Bugg, Phys. Rep. **397**, 257 (2004).
- [2] A. V. Anisovich *et al.*, Phys. Lett. B **542**, 19 (2002).
- [3] C. Amsler and N. A. Tornqvist, Phys. Rep. **389**, 61 (2004).
- [4] E. Klempt and A. Zaitsev, Phys. Rep. 454, 1 (2007).
- [5] V. Crede and C. A. Meyer, arXiv:0812.0600 [hep-ex].
- [6] N. N. Achasov, arXiv:0810.2601 [hep-ph].
- [7] L. Ya. Glozman, Phys. Rep. 444, 1 (2007).
- [8] M. Shifman and A. Vainshtein, Phys. Rev. D 77, 034002 (2008).
- [9] S. Godfrey and N. Isgur, Phys. Rev. D **32**, 189 (1985).
- [10] P. Maris and C.D. Roberts, Int.J. Mod. Phys. E 12, 297 (2003); P. Maris and P.C. Tandy, Phys. Rev. C 60, 055214 (1999).

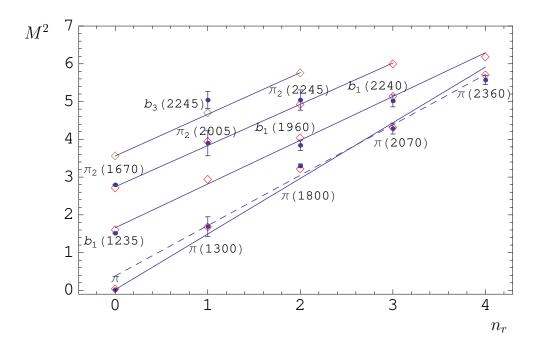


FIG. 10: The (n_r, M^2) Regge trajectories for spin-singlet isovector mesons π , b_1 , π_2 and b_3 (from bottom to top). Notations are the same as in Fig. 1. The dashed line corresponds to the Regge trajectory, fitted without π .

- [11] M. Koll, R. Ricken, D. Merten, B. C. Metsch and H. R. Petry, Eur. Phys. J. A 9, 73 (2000).
- [12] M. Baldicchi, A. V. Nesterenko, G. M. Prosperi, D. V. Shirkov and C. Simolo, Phys. Rev. Lett. 99, 242001 (2007).
- [13] N. Ligterink and E. S. Swanson, Phys. Rev. C 69, 025204 (2004); F. J. Llanes-Estrada and S. R. Cotanch, Nucl. Phys. A 697, 303 (2002).
- [14] D. Ebert, H. Reinhardt and M.K. Volkov, Prog. Part. Nucl. Phys. 33, 1 (1994); M.K. Volkov,
 D. Ebert and M. Nagy, Int. J. Mod. Phys. A 13, 5443 (1998); M.K. Volkov and C. Weiss,
 Phys. Rev. D 56, 221 (1997).
- [15] N.V. Krasnikov and A.A. Pivovarov, Phys. Lett. B **112**, 397 (1982); N.V. Krasnikov, A.A. Pivovarov and N.N. Tavkhelidze, Z. Phys. C **19**, 301 (1983); A.L. Kataev, hep-ph/9805218.
- [16] A. Ali Khan et al., Phys. Rev. D 65, 054505 (2002).
- [17] H. Forkel, M. Beyer and T. Frederico, JHEP 0707, 077 (2007).
- [18] S. S. Afonin, arXiv:0903.0322 [hep-ph].
- [19] D. Ebert, R. N. Faustov and V. O. Galkin, Mod. Phys. Lett. A 20, 1887 (2005).
- [20] D. Ebert, R. N. Faustov and V. O. Galkin, Eur. Phys. J. C 47, 745 (2006).
- [21] D. Ebert, R. N. Faustov and V. O. Galkin, Eur. Phys. J. C 60, 273 (2009).
- [22] A. V. Anisovich, V. V. Anisovich and A. V. Sarantsev, Phys. Rev. D 62, 051502 (2000); V. V. Anisovich, L. G. Dakhno, M. A. Matveev, V. A. Nikonov and A. V. Sarantsev, Phys. Atom. Nucl. 70, 450 (2007).
- [23] D. Ebert, R.N. Faustov and V.O. Galkin, Phys. Rev. D 67, 014027 (2003).
- [24] D. Ebert, V.O. Galkin and R.N. Faustov, Phys. Rev. D 57, 5663 (1998).
- [25] S. S. Afonin, Phys. Rev. C 76, 015202 (2007)
- [26] H.A. Bethe and E.E. Salpeter, *Quantum Mechanics of One-and Two-Electron Atoms* (Springer-Verlag, Berlin, 1957).

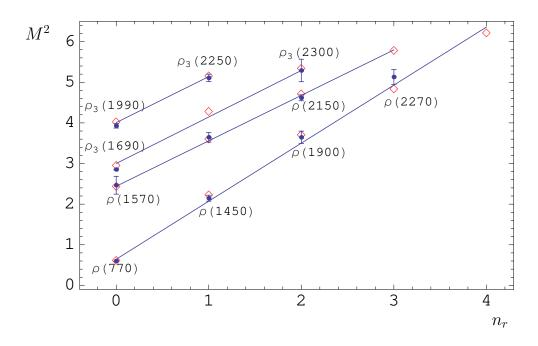


FIG. 11: The (n_r, M^2) Regge trajectories for spin-triplet isovector mesons $\rho(^3S_1)$, $\rho(^3D_1)$, $\rho_3(^3D_3)$ and $\rho_3(^3G_3)$ (from bottom to top). Notations are the same as in Fig. 1.

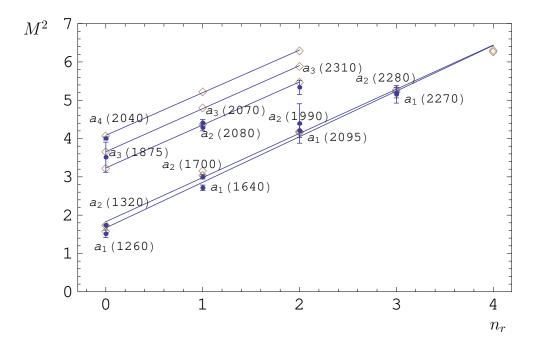


FIG. 12: The (n_r, M^2) Regge trajectories for spin-triplet isovector mesons a_1 , $a_2({}^{3}P_2)$, $a_2({}^{3}F_2)$, a_3 and $a_4({}^{3}F_4)$ (from bottom to top). Notations are the same as in Fig. 1.

- [27] A.M. Badalian, A.I. Veselov and B.L.G. Bakker, Phys. Rev. D 70, 016007 (2004); Yu.A. Simonov, Phys. Atom. Nucl. 58, 107 (1995).
- [28] D. Shirkov, arXiv:0807.1404 [hep-ph]; D. V. Shirkov and I. L. Solovtsov, Phys. Rev. Lett. 79, 1209 (1997).
- [29] C. Amsler et al. (Particle Data Group), Phys. Lett. B667, 1 (2008).

- [30] T. Feldmann, P. Kroll and B. Stech, Phys. Rev. D 58, 114006 (1998).
- [31] D. Black, A. H. Fariborz and J. Schechter, Phys. Rev. D 61, 074001 (2000); A. H. Fariborz, R. Jora and J. Schechter, arXiv:0902.2825 [hep-ph].
- [32] G. 't Hooft, G. Isidori, L. Maiani, A. D. Polosa and V. Riquer, Phys. Lett. B 662, 424 (2008)
- [33] Yu. S. Kalashnikova, A. V. Nefediev and Yu. A. Simonov, Phys. Rev. D 64, 014037 (2001);
 A. Y. Dubin, A. B. Kaidalov and Yu. A. Simonov, Phys. Lett. B 323, 41 (1994); T. J. Allen,
 C. Goebel, M. G. Olsson and S. Veseli, Phys. Rev. D 64, 094011 (2001).
- [34] P. Bicudo, Phys. Rev. D **76**, 094005 (2007).