Gravitational Waveforms from the Evaporating ACO Cosmic String Loop

Malcolm Anderson Department of Mathematics Universiti Brunei Darussalam Jalan Tungku Link, Gadong BE 1410 Negara Brunei Darussalam

Abstract

The linearly polarized gravitational waveforms from a certain type of rotating, evaporating cosmic string – the Allen-Casper-Ottewill loop – are constructed and plotted over the lifetime of the loop. The formulas for the waveforms are simple and exact, and describe waves which attenuate self-similarly, with the amplitude and period of the waves falling off linearly with time.

Short Title: Waveforms from a String Loop

PACS numbers: 04.25.Nx, 98.80.Cq

1. Introduction

Cosmic strings are thin filaments of topologically-trapped Higgs field energy which may have formed at a symmetry-breaking phase transition in the early Universe (see [1] for a review). In the zero-thickness approximation they are effectively line singularities whose dynamics and stress-energy content are governed by the Nambu-Goto action. Knowledge of the stress-energy tensor can in turn be used to model the string's gravitational field, and in particular the effects of gravitational back-reaction on the string's own motion. In two previous papers [2, 3] I examined the back-reaction problem for a certain type of cosmic string loop, the Allen-Casper-Ottewill (ACO) solution [4], which in the absence of gravity is rigidly rotating, and is thought to have the lowest gravitational radiative efficiency – and therefore the longest lifetime – of any flat-space loop configuration. In these papers, I constructed a solution of the linearized Einstein equations describing the self-similar evaporation of the ACO loop, which radiates energy and angular momentum at a constant rate and evaporates completely in a finite time. The solution can also be matched to a relic vacuum spacetime across the future light cone of the final evaporation point of the loop.

Given the complex nature of the Einstein equations for an extended object like a cosmic string, it is unlikely that a fully non-linear solution to the back-reaction problem will ever be developed in even the simplest cases, but fortunately it can be shown that the self-gravity of a GUT string would almost everywhere be small enough to justify a weak-field treatment [5]. There are thus good reasons for believing that the evaporating ACO loop described in [3] very closely approximates the evolution of a realistic loop configuration, if indeed cosmic strings ever existed in the early Universe.

In the present paper I continue the analysis of the evaporating ACO loop by calculating and plotting the linearly polarized waveforms emitted by this loop. Since the waveforms emitted by an object are discernible only in the object's wave zone (at distances large compared to characteristic scales within the object), all the information needed to construct them can be extracted from the weak-field limit. The resulting analytic expressions for the waveforms from the evaporating ACO loop – which are derived in detail below – are unexpectedly simple, and are evidence once again of the tractability of the solution.

Allen and Ottewill in an earlier study of gravitational wave spectra from string loops [6] have calculated and plotted the waveforms emitted by the stationary ACO loop, but the expressions they derived are – unlike the formulas developed below – infinite Fourier sums, and of course these omit the amplitude attenuation and frequency acceleration that accompany the evaporation. Although current limits on the mass per unit of cosmic strings make it very unlikely that spectra from individual loops will ever be observed, the calculations that follow offer an unusual example of a complete analytic set of waveforms from a realistic, extended, self-gravitating system.

2. The Evaporating ACO Loop

The world sheet of a zero-thickness cosmic string is the two-dimensional surface it traces out as it moves, and is described parametrically by a set of equations of the form $x^a = X^a(\zeta^A)$, where $x^a \equiv [x^0, x^1, x^2, x^3] = [t, x, y, z]$ are local coordinates on the four-dimensional background spacetime (\mathbf{M}, g_{ab}), and the parameters $\zeta^A \equiv (\zeta^0, \zeta^1)$ are gauge coordinates. In terms of the intrinsic two-metric

$$\gamma_{AB} = g_{ab} X^a,_A X^b,_B \tag{2.1}$$

(with $X^{a}_{,A}$ shorthand for $\partial X^{a}/\partial \zeta^{A}$) the Nambu-Goto action [7, 8] reads

$$I = -\mu \int \gamma^{1/2} d^2 \zeta, \qquad (2.2)$$

where γ denotes $|\det(\gamma_{AB})|$ and μ is the (constant) mass per unit length of the string.

The corresponding stress-energy tensor T^{ab} can be constructed from the first variation of I with respect to g_{ab} in the standard way, and has the form

$$T^{ab}(x^c) = \mu g^{-1/2} \int \gamma^{1/2} p^{ab} \,\delta^{(4)}(x^c - X^c) \,d^2\zeta, \qquad (2.3)$$

where $g \equiv |\det(g_{ab})|$ and $p^{ab} \equiv \gamma^{AB} X^{a}_{,A} X^{b}_{,B}$ is the projection tensor onto the tangent space of the world sheet. The equation of motion of the string is similarly constructed by setting the first variation of I with respect to X^{a} to zero, and reads

$$q_d^c(\gamma^{CD} X^d_{,CD} + p^{mn} \Gamma^d_{mn}) = 0, \qquad (2.4)$$

where $q^{ab} \equiv g^{ab} - p^{ab}$ is the orthogonal complement of p^{ab} , and Γ^a_{bc} is the Christoffel symbol associated with g_{ab} .

If the background spacetime is flat, so that $g_{ab} = \eta_{ab}$ where η_{ab} is the Minkowski metric tensor (here taken to have its rigid form $\eta_{ab} = \text{diag}(1, -1, -1, -1)$), then the equation of motion (2.4) reduces to the wave equation

$$X^a_{,\tau\tau} = X^a_{,\sigma\sigma} \tag{2.5}$$

provided that the coordinates $(\tau, \sigma) = (\zeta^0, \zeta^1)$ are chosen to satisfy the gauge conditions $X_{\tau}^2 + X_{\sigma}^2 = 0$ and $X_{\tau} \cdot X_{\sigma} = 0$ (which is equivalent to choosing γ_{AB} to be diagonal and trace-free).

A particular solution of the flat-space equation of motion (2.5) is the Allen-Casper-Ottewill (ACO) loop [4], which is described by the trajectory

$$X^{a} = \frac{1}{4\pi} L_{0} [u + v, \cos v, \sin v, |u| - \frac{1}{2}\pi]^{a}, \qquad (2.6)$$

where $u = 2\pi(\tau + \sigma)/L_0$ and $v = 2\pi(\tau - \sigma)/L_0$, the constant L_0 is the invariant length of the loop, and the parameter τ has been identified with the coordinate time t. The gauge coordinate u covers the range $(-\pi, \pi]$, with the limit $u \to -\pi^+$ coinciding with $u = \pi$, while the range of v is unrestricted. The ACO loop rotates rigidly with fundamental oscillation period $t_p = L_0/2$, as shown in Figure 1, and has total energy $E = \mu L_0$ and angular momentum $\mathbf{J} = \frac{1}{8\pi} \mu L_0^2 \hat{\mathbf{z}}$. The points at the extreme top and bottom of the loop, which correspond to $u = \pi$ and u = 0respectively, are known as kinks. Here the tangent vector X_u^a is discontinuous, although the trajectory itself remains continuous.

Given any flat-space solution of the equation of motion (2.5), it is possible to calculate the gravitational power radiated by the loop by taking the Fourier transform \bar{T}^{ab} of the stress-energy tensor (2.3) and substituting it into the quadrupole formula for the power per unit solid angle at future null infinity:

$$\frac{dP}{d\Omega} = \frac{\omega^2}{\pi} \sum_{m=1}^{\infty} m^2 [\bar{T}^{ab} \bar{T}^*_{ab} - \frac{1}{2} |\bar{T}^a_a|^2]$$
(2.7)

where $\omega = 2\pi/t_p$ is the circular frequency of the source and m is the Fourier wave number. Because T^{ab} is proportional to the string's mass per unit length μ , the total power P of the loop scales as μ^2 , and a dimensionless measure of the power is the loop's radiative efficiency $\gamma^0 = P/\mu^2$. The significance of the ACO loop lies in the fact that its radiative efficiency $\gamma^0 \approx 39.0025$ – which was first calculated by Allen, Casper and Ottewill [4] in 1994 – is the lowest of any known cosmic string loop. All other known analytic and numerically-generated solutions have higher efficiencies [4, 9, 10], although a definitive proof that the ACO loop has the lowest possible value of γ^0 has not yet been found.

The stress-energy tensor (2.3) can also be used to estimate the gravitational field induced by any flat-space loop by inserting T^{ab} into the linearized Einstein equation. In the linearized approximation, the metric tensor is decomposed in the form $g_{ab} = \eta_{ab} + h_{ab}$, where the components of h_{ab} are assumed to be small. If h_{ab} is constrained to satisfy the harmonic gauge conditions $h^b_{a,b} = \frac{1}{2}h_{,a}$ (with $h \equiv h^b_b$) then at first order in h_{ab} the Einstein equation $G^{ab} = -8\pi T^{ab}$ reads $\Box h_{ab} = -16\pi S_{ab}$, where $S_{ab} = T_{ab} - \frac{1}{2}\eta_{ab}T^c_c$ and $\Box \equiv \partial_t^2 - \nabla^2$ is the flat-space d'Alembertian. The corresponding retarded solution for h_{ab} is:

$$h_{ab}(t, \mathbf{x}) = -4 \int \frac{S_{ab}(t', \mathbf{x}')}{|\mathbf{x} - \mathbf{x}'|} d^3 x'$$
(2.8)

with $x^a \equiv [t, \mathbf{x}]^a$ and $t' = t - |\mathbf{x} - \mathbf{x}'|$ the retarded time at the source point \mathbf{x}' . In view of the equation (2.3) for T^{ab} , the components of h_{ab} are all of order μ .

Once h_{ab} has been calculated, it is in principle possible to determine the gravitational self-force on the loop, and then use the linearized version of the equation of motion (2.4) to model the effect of the back-reaction averaged over a single oscillation period of the loop. This has been done for the ACO loop in [2], where it was found that after a single period $\Delta \tau = t_p$ the loop retains its original shape, but its length L_0 shrinks by an amount $\Delta L = -\frac{1}{2}\gamma^0 \mu L_0 \approx -19.501 \mu L_0$ while its rotational phase advances by an angle of about 38.92μ radians. In particular, the radiative efficiency γ^0 remains unchanged, and so the ACO loop radiates energy at a constant rate even in the presence of gravitational back-reaction.

In [3] I used a simple geometric argument to demonstrate that if the ACO loop does evaporate self-similarly with a constant power $P = \gamma^0 \mu^2$ then its trajectory, to leading order in μ , will have the form

$$X^{a}(u,v) = [t_{L}, \mathbf{0}]^{a} + \frac{1}{4\pi} L_{0} e^{-\kappa\mu(u+v)} [-\frac{1}{\kappa\mu}, \cos v, \sin v, |u| - \frac{1}{2}\pi]^{a}$$
(2.9)

where $\kappa \equiv \gamma^0/(4\pi)$ and $t_L \equiv \frac{1}{4\pi\kappa\mu}L_0$ is the total lifetime of a loop whose length at time t = 0 is L_0 . As in the case of the stationary loop (2.6), the coordinate u covers the range $(-\pi, \pi]$. The evaporating loop (2.9) shrinks to a point at $x^a = [t_L, \mathbf{0}]^a$ in the limit as $v \to \infty$. Furthermore, in the neighborhood of any spacelike surface defined by $t = t_L(1 - e^{-\kappa\mu v_*})$, where v_* is an arbitrary constant, the evaporating trajectory (2.9) is isometric to the stationary trajectory (2.6) to leading order in μ , save with L_0 replaced by $L_* = L_0 e^{-\kappa\mu v_*}$, and $\cos v$ and $\sin v$ replaced by $\cos(v_* + v)$ and $\sin(v_* + v)$. The evaporating trajectory therefore satisfies the flat-space equation of motion (2.5) to leading order in μ .

As with the stationary ACO loop, it is possible to use the retarded integral (2.8) to calculate the metric perturbations h_{ab} induced by the evaporating loop (2.9). The exact form of these perturbations will be presented in Section 3. The perturbations were used to develop the string equation of motion (2.4) to order μ in [3], where after a lengthy calculation it was shown that the trajectory of the evaporating ACO loop, correct now to order μ^2 , has the form

$$X^{a}(u,v) = [t_{L},\mathbf{0}]^{a} + \frac{1}{4\pi}L_{0} e^{-\kappa\mu(u+v)} [-\frac{1}{\kappa\mu}e^{\kappa\mu^{2}F(u)}, \mathbf{\bar{r}}(u,v)]^{a}$$
(2.10)

with

$$\overline{\mathbf{r}}(u,v) = e^{\mu G(u)} [\cos(v)\,\widehat{\mathbf{x}} + \sin(v)\,\widehat{\mathbf{y}}] + \left[\left(|u| - \frac{1}{2}\pi \right) + \mu A(u) \right] \widehat{\mathbf{z}},\tag{2.11}$$

where the functions F, G (both periodic in u with period π) and A (anti-periodic in u, with $A(0) = -A(\pi) = -12\pi + 8\pi \ln 2\pi + 2\operatorname{Si}(2\pi)$) are fixed up to a Poincaré transformation and an arbitrary gauge transformation of A. In addition, the expected value of $\kappa \equiv \gamma^0/(4\pi)$ – namely $4[\ln 2\pi + \gamma_{\rm E} - \operatorname{Ci}(2\pi)]/\pi \approx 3.1037$ (where $\gamma_{\rm E}$ is Euler's constant) – emerges as a consistency condition on the solution (2.10).

It was further demonstrated in [3] that the metric perturbations h_{ab} can be matched smoothly (to order μ) to a Minkowski spacetime across the future light cone $F_L = \{t - t_L = |\mathbf{x}|\}$ of the final evaporation point at $x^a = [t_L, \mathbf{0}]^a$, and so the evolving ACO loop (2.9) evaporates completely to leave behind a remnant vacuum spacetime, as would be expected. The gross features of the loop's evaporation are illustrated in Figure 2.

3. The Far-Field Metric Perturbations

If $[t, \mathbf{x}]$ is a general field point satisfying the constraint $t - t_L < |\mathbf{x}|$ (and so lying to the past of the null surface F_L), then the linearized metric perturbations h_{ab} due to the evaporating ACO loop (2.9) have the self-similar form [3]

$$h_{ab}(t, \mathbf{x}) = 4\mu \begin{bmatrix} I_{+} + I_{-} & \bar{S}_{+} + \bar{S}_{-} & -\bar{C}_{+} - \bar{C}_{-} & I_{+} - I_{-} \\ \bar{S}_{+} + \bar{S}_{-} & I_{+} + I_{-} & 0 & \bar{S}_{+} - \bar{S}_{-} \\ -\bar{C}_{+} - \bar{C}_{-} & 0 & I_{+} + I_{-} & -\bar{C}_{+} + \bar{C}_{-} \\ I_{+} - I_{-} & \bar{S}_{+} - \bar{S}_{-} & -\bar{C}_{+} + \bar{C}_{-} & I_{+} + I_{-} \end{bmatrix}_{ab}$$
(3.1)

where I_{\pm} , \bar{S}_{\pm} and \bar{C}_{\pm} are functions of the rotation angle

$$\psi(t, \mathbf{x}) \equiv -(\kappa \mu)^{-1} \ln[(|\mathbf{x}| - t + t_L)/t_L]$$
(3.2)

and the components of an image point $\bar{x}^a = [\bar{t}, \bar{\mathbf{x}}]^a$ lying on the future light cone $F_0 = \{t = |\mathbf{x}|\}$ of the origin, and defined by

$$\bar{t} = [(|\mathbf{x}| - t + t_L)/t_L]^{-1} |\mathbf{x}|, \quad \bar{x} = [(|\mathbf{x}| - t + t_L)/t_L]^{-1} (x \cos \psi + y \sin \psi)$$
$$\bar{y} = [(|\mathbf{x}| - t + t_L)/t_L]^{-1} (y \cos \psi - x \sin \psi) \quad \text{and} \quad \bar{z} = [(|\mathbf{x}| - t + t_L)/t_L]^{-1} z.$$
(3.3)

To be specific, if $[T, X, Y, Z] \equiv 4\pi L_0^{-1}[\bar{t}, \bar{x}, \bar{y}, \bar{z}]$ and the functions V_0 and V_1 are defined implicitly by the equations

$$T - V_0 = \left[(X - \cos V_0)^2 + (Y - \sin V_0)^2 + (Z + \frac{1}{2}\pi)^2 \right]^{1/2}$$
(3.4)

and

$$T - (\pi + V_1) = \left[(X - \cos V_1)^2 + (Y - \sin V_1)^2 + (Z - \frac{1}{2}\pi)^2 \right]^{1/2}, \tag{3.5}$$

then I_{\pm} , \bar{S}_{\pm} and \bar{C}_{\pm} have the explicit forms

$$I_{+} = \ln[(\chi_{+} - V_{1} - 2\pi)/(\chi_{+} - V_{0})], \qquad I_{-} = \ln[(\chi_{-} - V_{0})/(\chi_{-} - V_{1})], \quad (3.6)$$

$$\begin{bmatrix} \bar{S}_+\\ \bar{C}_+ \end{bmatrix} = \begin{bmatrix} -\cos(\chi_+ + \psi) & \sin(\chi_+ + \psi)\\ \sin(\chi_+ + \psi) & \cos(\chi_+ + \psi) \end{bmatrix} \begin{bmatrix} \operatorname{Si}(\chi_+ - V_1 - 2\pi) - \operatorname{Si}(\chi_+ - V_0)\\ \operatorname{Ci}(\chi_+ - V_1 - 2\pi) - \operatorname{Ci}(\chi_+ - V_0) \end{bmatrix}$$
(3.7)

and

$$\begin{bmatrix} \bar{S}_{-} \\ \bar{C}_{-} \end{bmatrix} = \begin{bmatrix} -\cos(\chi_{-} + \psi) & \sin(\chi_{-} + \psi) \\ \sin(\chi_{-} + \psi) & \cos(\chi_{-} + \psi) \end{bmatrix} \begin{bmatrix} \operatorname{Si}(\chi_{-} - V_{0}) - \operatorname{Si}(\chi_{-} - V_{1}) \\ \operatorname{Ci}(\chi_{-} - V_{0}) - \operatorname{Ci}(\chi_{-} - V_{1}) \end{bmatrix},$$
(3.8)
ere $\chi_{\pm} \equiv T \pm (Z + \frac{\pi}{2})$, and $\operatorname{Si}(x) = \int_{0}^{x} w^{-1} \sin w \, dw$ and $\operatorname{Ci}(x) = -\int_{x}^{\infty} w^{-1} \cos w \, dw$

where $\chi_{\pm} \equiv T \pm (Z + \frac{\pi}{2})$, and $\operatorname{Si}(x) = \int_0^x w^{-1} \sin w \, dw$ and $\operatorname{Ci}(x) = -\int_x^\infty w^{-1} \cos w \, dw$ are the usual sine and cosine integrals. Note also that $T = (X^2 + Y^2 + Z^2)^{1/2}$, as \bar{x}^a lies on the light cone F_0 .

The bars on \bar{S}_{\pm} and \bar{C}_{\pm} have here been used to distinguish them from the corresponding unbarred quantities introduced in [3], which were defined analogously to (3.7) and (3.8) except with $\psi = 0$. Apart from this explicit ψ dependence, the metric perturbations defined by (3.1) are determined completely by the components of the image point \bar{x}^a alone. It is for this reason that the weak-field metric was described in [3] as exhibiting "rotating self-similarity".¹

$$k^{a} = [0, -y, x, 0]^{a} - \kappa \mu [t - t_{L}, x, y, z]^{a},$$

$$k_{(a;b)} = -\kappa \mu g_{ab}$$

to linear order in μ .

¹In fact, it can be shown that the vector field

which is constructed by taking $k^a = \partial x^a / \partial \psi$ (with the components of the image point \bar{x}^a kept fixed), is a *conformal* Killing vector field of the linearized metric $g_{ab} = \eta_{ab} + h_{ab}$, as it satisfies the equation

The main purpose of this paper is to calculate the gravitational waveforms generated by the metric perturbations h_{ab} as measured at a field point at a fixed distance $r \equiv |\mathbf{x}|$ from $\mathbf{x} = \mathbf{0}$. It will henceforth be assumed that the field point lies in the wave zone, where $r \gg L_0$. To calculate the waveforms it is necessary to know the metric components only to linear order in μ , and these only to order r^{-1} .

It should be noted, however, that the quantity r - t appearing in the definition (3.2) of ψ and subsequent equations is not necessarily large. In fact, the combination $(t-r)/t_L$ is a convenient measure of observer time at the field point, and ranges from 0 on the initial null surface F_0 to 1 in the limit as the field point approaches the boundary null surface F_L .

In view of (3.3), therefore, the components of the image point \bar{x}^a are all of order r in the wave zone, and the equations (3.4) and (3.5) defining V_0 and V_1 reduce to

$$V_0 = r^{-1} [x \cos(V_0 + \psi) + y \sin(V_0 + \psi) - \frac{\pi}{2}z]$$
(3.9)

and

$$V_1 + \pi = r^{-1} [x \cos(V_1 + \psi) + y \sin(V_1 + \psi) + \frac{\pi}{2}z]$$
(3.10)

respectively. Although the functions V_0 and V_1 typically do not converge as the field point approaches F_L (where $\psi \to \infty$), it is clear that $|V_0|$ and $|V_1 + \pi|$ are both bounded above by $(1 + \frac{1}{4}\pi^2)^{1/2}$.

As the asymptotic behavior of the metric perturbations h_{ab} is dominated by the quantities χ_+ and χ_- , the cases in which the field point does or does not lie on the z-axis (where x = y = 0 and so T = |Z|) need to be considered separately.

If the field point does lie on the z-axis, then (3.9) and (3.10) immediately reduce to $V_0 = -\frac{\pi}{2}\xi$ and $V_1 = \frac{\pi}{2}\xi - \pi$, where $\xi \equiv \text{sgn}(z)$, while $\chi_{\pm} = \xi Z \pm (Z + \frac{\pi}{2})$. However, two of the metric functions \bar{S}_{\pm} and \bar{C}_{\pm} are then undefined, which is simply an indication that the asymptotic expansions (3.9) and (3.10) are too coarse.

Fortunately, it is possible to solve equations (3.4) and (3.5) explicitly in this case to give [3]

$$V_0 = \xi Z - [1 + (Z + \frac{\pi}{2})^2]^{1/2}$$
 and $V_1 = \xi Z - \pi - [1 + (Z - \frac{\pi}{2})^2]^{1/2}$. (3.11)

The metric perturbation h_{tz} is then identically zero, while the remaining, non-zero components have the asymptotic forms

$$h_{tt} = h_{xx} = h_{yy} = h_{zz} = -2\mu L/r + O(r^{-2}), \qquad (3.12)$$

$$\xi h_{tx} = -h_{zx} = (\cos\psi)\mu L/r + O(r^{-2}) \tag{3.13}$$

and

$$\xi h_{ty} = -h_{zy} = (\sin \psi) \mu L/r + O(r^{-2}), \qquad (3.14)$$

where L is the parametric length of the string at the time of emission of the waveform:

$$L(t) = L_0[(r - t + t_L)/t_L], \qquad (3.15)$$

In fact, as will be seen in the next section, the corresponding waveforms carry no gravitational energy along the z-axis.

In the more general case in which the field point lies off the z-axis, the functions I_{\pm} , \bar{S}_{\pm} and \bar{C}_{\pm} can be represented by the leading-order expressions

$$I_{+} = (1 + \cos \theta)^{-1} (V_0 - V_1 - 2\pi) L / (4\pi r), \qquad (3.16)$$

$$I_{-} = (1 - \cos \theta)^{-1} (V_0 - V_1) L / (4\pi r), \qquad (3.17)$$

$$\begin{bmatrix} \bar{S}_{+} \\ \bar{C}_{+} \end{bmatrix} = \begin{bmatrix} \cos(V_{1} + \psi) - \cos(V_{0} + \psi) \\ -\sin(V_{1} + \psi) + \sin(V_{0} + \psi) \end{bmatrix} (1 + \cos\theta)^{-1} L/(4\pi r)$$
(3.18)

and

$$\begin{bmatrix} \bar{S}_{-} \\ \bar{C}_{-} \end{bmatrix} = \begin{bmatrix} -\cos(V_{1} + \psi) + \cos(V_{0} + \psi) \\ \sin(V_{1} + \psi) - \sin(V_{0} + \psi) \end{bmatrix} (1 - \cos\theta)^{-1} L/(4\pi r), \quad (3.19)$$

where $\cos \theta = z/r$.

The components of the h_{ab} therefore have the asymptotic forms:

$$h_{tt} = h_{xx} = h_{yy} = h_{zz} = \frac{2\mu L}{\pi r \sin^2 \theta} [-\pi + (V_1 + \pi - V_0) \cos \theta], \qquad (3.20)$$

$$h_{tz} = \frac{2\mu L}{\pi r \sin^2 \theta} (V_0 - V_1 - \pi + \pi \cos \theta), \qquad (3.21)$$

$$h_{tx} = \frac{2\mu L \cos\theta}{\pi r \sin^2 \theta} [-\cos(V_1 + \psi) + \cos(V_0 + \psi)], \qquad (3.22)$$

$$h_{ty} = \frac{2\mu L \cos\theta}{\pi r \sin^2 \theta} [-\sin(V_1 + \psi) + \sin(V_0 + \psi)], \qquad (3.23)$$

$$h_{zx} = \frac{2\mu L}{\pi r \sin^2 \theta} [\cos(V_1 + \psi) - \cos(V_0 + \psi)]$$
(3.24)

and

$$h_{zy} = \frac{2\mu L}{\pi r \sin^2 \theta} [\sin(V_1 + \psi) - \sin(V_0 + \psi)].$$
(3.25)

4. Calculating the Waveforms

The procedure for calculating the linearly polarized gravitational waveforms h_+ and h_{\times} from a knowledge of h_{ab} has been conveniently summarized by Allen and Ottewill in [6]. This reference generates the waveforms for a number of simple cosmic string loop configurations, including the stationary ACO loop (2.6). However, the waveforms for the ACO loop are there presented in the form of series approximations, as the metric perturbations h_{ab} are calculated by means of Fourier expansions. By contrast, the waveforms constructed in this section are those from the *evaporating* ACO loop (2.9), and these can be cast in a relatively simple closed form, as will be seen shortly.

The first step in calculating the waveforms is to construct the radiative perturbations \bar{h}_{ab} formed by adding the potential term $2\mu L/r$ to each of the diagonal elements of h_{ab} , so that

$$\bar{h}_{ab} = h_{ab} + (2\mu L/r)\delta_{ab}.$$
(4.1)

In the case where the field point lies on the z-axis this yields the very simple radiative metric

$$\bar{h}_{ab} = (\mu L/r) \begin{bmatrix} 0 & \xi \cos \psi & \xi \sin \psi & 0\\ \xi \cos \psi & 0 & 0 & -\cos \psi\\ \xi \sin \psi & 0 & 0 & -\sin \psi\\ 0 & -\cos \psi & -\sin \psi & 0 \end{bmatrix}.$$
 (4.2)

On the other hand, if the field point does not lie on the z-axis then

$$\bar{h}_{tt} = \bar{h}_{xx} = \bar{h}_{yy} = \bar{h}_{zz} = \frac{2\mu L \cos\theta}{\pi r \sin^2\theta} (V_1 + \pi - V_0 - \pi \cos\theta),$$
(4.3)

whereas the remaining, off-diagonal components (3.21)-(3.25) are unchanged:

$$\bar{h}_{ab} = h_{ab} \qquad \text{if} \quad a \neq b.$$

$$\tag{4.4}$$

The next step is to eliminate the time-time and time-space components of h_{ab} by performing the gauge transformation

$$\bar{h}'_{ab} = \bar{h}_{ab} - n_a \varepsilon_b - n_b \varepsilon_a, \tag{4.5}$$

where $n^a = [1, \mathbf{n}]^a$ is a null vector in the direction of the field point x^a , and $\varepsilon_a = [\varepsilon_0, \mathbf{e}]_a$ with

$$\varepsilon_0 = \frac{1}{2}\bar{h}_{tt} \tag{4.6}$$

and the components of the 3-vector \mathbf{e} given by

$$e_j = -\frac{1}{2}\bar{h}_{tt}n_j + \bar{h}_{tj}.$$
 (4.7)

If the field point is represented in standard spherical polar coordinates as

$$x^{a} = [t, r\sin\theta\cos\phi, r\sin\theta\sin\phi, r\cos\theta]^{a}$$
(4.8)

then

$$\mathbf{n} = (\sin\theta\cos\phi, \sin\theta\sin\phi, \cos\theta) \tag{4.9}$$

(and the quantities n_j are the components of $-\mathbf{n}$).

In the case where the field point lies on the z-axis, $\varepsilon_0 = 0$ and $\mathbf{n} = (0, 0, \xi)$, while

$$e_j = (\mu L/r)(\xi \cos \psi, \xi \sin \psi, 0)_j. \tag{4.10}$$

It is easily verified that in this case $\bar{h}'_{ab} = 0$ and so the metric perturbations are pure gauge terms. An immediate consequence is that the evaporating ACO loop radiates no gravitational energy along the z-axis, as mentioned earlier.

In the more general case where the field point lies off the z-axis, it proves convenient to eliminate the term $V_1 + \pi - V_0$ appearing in \bar{h}_{tt} and \bar{h}_{tz} by invoking equations (3.9) and (3.10), which can be written more compactly as

$$V_0 = \cos(V_0 + \psi - \phi)\sin\theta - \frac{\pi}{2}\cos\theta \tag{4.11}$$

and

$$V_1 + \pi = \cos(V_1 + \psi - \phi)\sin\theta + \frac{\pi}{2}\cos\theta.$$
(4.12)

Then

$$\bar{h}_{tt} = \bar{h}_{xx} = \bar{h}_{yy} = \bar{h}_{zz} = \frac{2\mu L\cos\theta}{\pi r\sin\theta} (\kappa_1 - \kappa_0)$$
(4.13)

and

$$\bar{h}_{tz} = -\frac{2\mu L}{\pi r \sin \theta} (\kappa_1 - \kappa_0), \qquad (4.14)$$

where

$$\kappa_{0,1} \equiv \cos(V_{0,1} + \psi - \phi).$$
(4.15)

Hence,

$$\varepsilon_{a} = \frac{\mu L}{\pi r \sin^{2} \theta} [(\kappa_{1} - \kappa_{0}) \sin \theta \cos \theta, \{(\kappa_{1} - \kappa_{0}) \sin^{2} \theta \cos \phi - 2(c_{1} - c_{0})\} \cos \theta, \\ \{(\kappa_{1} - \kappa_{0}) \sin^{2} \theta \sin \phi - 2(s_{1} - s_{0})\} \cos \theta, -(\kappa_{1} - \kappa_{0})(2 - \cos^{2} \theta) \sin \theta]_{a},$$

$$(4.16)$$

with

$$c_{0,1} \equiv \cos(V_{0,1} + \psi)$$
 and $s_{0,1} \equiv \sin(V_{0,1} + \psi)$. (4.17)

The space-space components of the corresponding transformed metric perturbations \bar{h}'_{ab} are:

$$\bar{h}'_{xx} = \frac{2\mu L\cos\theta}{\pi r\sin\theta} [(\kappa_1 - \kappa_0)(1 + \sin^2\theta\cos^2\phi) - 2(c_1 - c_0)\cos\phi], \qquad (4.18)$$

$$\bar{h}'_{yy} = \frac{2\mu L\cos\theta}{\pi r\sin\theta} [(\kappa_1 - \kappa_0)(1 + \sin^2\theta\sin^2\phi) - 2(s_1 - s_0)\sin\phi], \qquad (4.19)$$

$$\bar{h}'_{zz} = -\frac{2\mu L}{\pi r} (\kappa_1 - \kappa_0) \sin \theta \cos \theta, \qquad (4.20)$$

$$\bar{h}'_{xy} = \frac{2\mu L\cos\theta}{\pi r\sin\theta} [-(\kappa_1 - \kappa_0)(1 + \cos^2\theta)\sin\phi\cos\phi + (1 - 2\cos^2\phi)(\sigma_1 - \sigma_0)], \quad (4.21)$$

$$\bar{h}'_{xz} = \frac{2\mu L}{\pi r} [(c_1 - c_0) - (\kappa_1 - \kappa_0)\sin^2\theta\cos\phi]$$
(4.22)

and

$$\bar{h}'_{yz} = \frac{2\mu L}{\pi r} [(s_1 - s_0) - (\kappa_1 - \kappa_0)\sin^2\theta\sin\phi], \qquad (4.23)$$

where now

$$\sigma_{0,1} \equiv \sin(V_{0,1} + \psi - \phi). \tag{4.24}$$

An important feature of the 3-tensor \bar{h}'_{jk} is that the contraction $n^j \bar{h}'_{jk}$ is identically zero, as can be verified directly from the expressions (4.18)-(4.23). The metric perturbations \bar{h}'_{jk} can be reduced to canonical linearly polarized form by rotating the three spatial axes so that the new z-axis is aligned with the unit vector **n** along the line of sight. This is accomplished by introducing an orthonormal triad {**m**₁, **m**₂, **n**} with

$$\mathbf{m}_2 = (-\sin\phi, \cos\phi, 0) \tag{4.25}$$

and

$$\mathbf{m}_1 = \mathbf{m}_2 \times \mathbf{n} = (\cos\theta\cos\phi, \cos\theta\sin\phi, -\sin\theta). \tag{4.26}$$

The original x, y and z coordinates can be aligned with the vectors $\mathbf{m}_1, \mathbf{m}_2$ and \mathbf{n} by first rotating the axes counterclockwise by an angle ϕ in the x-y plane (thus aligning the new y-axis with \mathbf{m}_2), then rotating counterclockwise by an angle θ about \mathbf{m}_2 .

Given that \bar{h}'_{jk} is orthogonal to **n**, the perturbation tensor can be decomposed as the linear combination

$$\bar{h}'_{jk} = Pm_{1j}m_{1k} + Q(m_{1j}m_{2k} + m_{2j}m_{1k}) + Rm_{2j}m_{2k}, \qquad (4.27)$$

where

$$P = \bar{h}'_{jk}m_1^j m_1^k = -\frac{2\mu L\cos\theta}{\pi r\sin\theta}(\kappa_1 - \kappa_0), \qquad (4.28)$$

$$Q = \bar{h}'_{jk} m_1^j m_2^k = -\frac{2\mu L}{\pi r \sin \theta} (\sigma_1 - \sigma_0)$$
(4.29)

and

$$R = \bar{h}'_{jk} m_2^j m_2^k = \frac{2\mu L \cos\theta}{\pi r \sin\theta} (\kappa_1 - \kappa_0).$$
(4.30)

Thus $P \equiv -R$ and is conventionally denoted as h_+ , while Q is usually denoted as h_{\times} . The linearly polarized waveforms therefore have the very simple forms²

$$h_{+} = -\frac{2\mu L_{0}\cos\theta}{\pi r\sin\theta} [(r - t + t_{L})/t_{L}] [\cos(V_{1} + \psi - \phi) - \cos(V_{0} + \psi - \phi)] \quad (4.31)$$

and

$$h_{\times} = -\frac{2\mu L_0}{\pi r \sin \theta} [(r - t + t_L)/t_L] [\sin(V_1 + \psi - \phi) - \sin(V_0 + \psi - \phi)], \quad (4.32)$$

where it should be recalled that $\psi = -(\kappa \mu)^{-1} \ln[(r - t + t_L)/t_L]$ is a known function of the observer time t, while V_1 and V_0 are implicit functions of t, θ and ϕ determined by (4.11) and (4.12).

The expressions (4.31) and (4.32) for h_+ and h_{\times} were of course generated on the assumption that the observer's y-axis (which is \mathbf{m}_2) is parallel to the x-y plane of the loop. In the more general situation, the observer's x- and y-axes will be

$$h_+ = \bar{h}_{ab} m_1^a m_1^a$$

and

$$h_{\times} = \bar{h}_{ab} m_1^a m_2^a.$$

²Note that a much quicker and direct way of calculating h_+ and h_{\times} is to introduce the 4-vectors $m_1^a = [0, \mathbf{m}_1]^a$ and $m_2^a = [0, \mathbf{m}_2]^a$. Since $m_1^a n_a = m_2^a n_a = 0$ it follows immediately from (4.5) that

rotated by some angle ϑ counterclockwise about **n** from the positions of \mathbf{m}_1 and \mathbf{m}_2 . In such a case, the waveform matrix will have the form

$$\begin{bmatrix} \cos\vartheta & -\sin\vartheta & 0\\ \sin\vartheta & \cos\vartheta & 0\\ 0 & 0 & 1 \end{bmatrix} \begin{bmatrix} h_{+} & h_{\times} & 0\\ h_{\times} & -h_{+} & 0\\ 0 & 0 & 0 \end{bmatrix} \begin{bmatrix} \cos\vartheta & -\sin\vartheta & 0\\ \sin\vartheta & \cos\vartheta & 0\\ 0 & 0 & 1 \end{bmatrix}^{T}$$
$$= \begin{bmatrix} h_{+}\cos2\vartheta - h_{\times}\sin2\vartheta & h_{\times}\cos2\vartheta + h_{+}\sin2\vartheta & 0\\ h_{\times}\cos2\vartheta + h_{+}\sin2\vartheta & -h_{+}\cos2\vartheta + h_{\times}\sin2\vartheta & 0\\ 0 & 0 & 0 \end{bmatrix},$$
(4.33)

and so the linearly polarized waveforms are

$$h'_{+} = h_{+}\cos 2\vartheta - h_{\times}\sin 2\vartheta$$
 and $h'_{\times} = h_{\times}\cos 2\vartheta + h_{+}\sin 2\vartheta$. (4.34)

The factor of 2 multiplying the rotation angle ϑ is just a reflection of the fact that the graviton is a spin-2 particle.

5. Plotting the Waveforms

All that remains now is to plot the linearly polarized waveforms h_+ and h_{\times} as functions of $\mathfrak{T} \equiv (t-r)/t_L$ for some sample values of the observer latitude θ and rotation angle ϑ . Note from equations (4.31) and (4.32) that both waveforms are bounded by an envelope that falls off linearly with \mathfrak{T} , but are otherwise periodic in $\psi = -(\kappa \mu)^{-1} \ln[(r-t+t_L)/t_L]$ with period 2π (as follows from the fact V_0 and V_1 are also periodic in ψ). Since different choices of the observer longitude ϕ simply alter the phase of the waveforms within the envelope, the shapes of the waveforms are easily generalized from an examination of the case $\phi = 0$ only.

The most problematic part of the calculation is solving the equations (4.11) and (4.12) for V_0 and V_1 . A natural method of solving equation (4.11) is to use the Newton-Raphson algorithm, which involves iterating the recurrence relation

$$v_{n+1} = v_n - \frac{v_n - \cos(v_n + \psi)\sin\theta + \frac{\pi}{2}\cos\theta}{1 + \sin(v_n + \psi)\sin\theta},$$
(5.1)

with $v_0 = -\frac{\pi}{2}\cos\theta$. If the sequence $\{v_n\}$ converges, it will converge to V_0 . Note from (4.11) and (4.12) that if V_0 is known as a function of ψ then $V_1(\psi) = -\pi - V_0(-\psi)$ (on the assumption that $\phi = 0$).

In the particular case $\theta = \pi/2$ the recurrence relation (5.1) does not converge, as the denominator is not bounded away from zero. An alternative is to solve for V_0 by simple iteration, using the recurrence relation

$$v_{n+1} = \cos(v_n + \psi) \tag{5.2}$$

with $v_0 = 0$. This recurrence relation is of course not a contraction mapping, and it seems not to converge without a little tweaking (entering instead a limit cycle with period 2). Fortunately, it does seem to converge if v_3 is set equal to $\frac{1}{2}(v_2 + v_1)$, rather than calculated from (5.2), and the algorithm continued as before from there.

For small values of θ , it is possible to develop power series solutions of equations (4.11) and (4.12) for V_0 and V_1 , which when $\phi = 0$ read:

$$V_0 = -\frac{\pi}{2} + \theta \sin \psi + \theta^2 (\frac{1}{4}\pi + \cos \psi \sin \psi) + O(\theta^3)$$
(5.3)

and

$$V_1 = -\frac{\pi}{2} + \theta \sin \psi - \theta^2 (\frac{1}{4}\pi - \cos \psi \sin \psi) + O(\theta^3).$$
 (5.4)

The corresponding asymptotic expansions for the waveforms h_+ and h_{\times} therefore describe, to leading order in θ , modulated cosine and sine waves in ψ :

$$h_{+} = \frac{\mu L_{0} \theta}{r} [(r - t + t_{L})/t_{L}] \cos \psi + O(\theta^{2})$$
(5.5)

and

$$h_{\times} = \frac{\mu L_0 \theta}{r} [(r - t + t_L)/t_L] \sin \psi + O(\theta^2).$$
(5.6)

Note in particular that the amplitudes of both waveforms tend to zero as $\theta \to 0$, as is to be expected from the fact, mentioned earlier, that there is no flux of gravitational energy along the z-axis.

In Figure 3a to 3d the waveforms h_+ and h_\times (which by definition have a rotation angle $\vartheta = 0$), and the rotated waveforms h'_+ and h'_{\times} with $\vartheta = \pi/8$, are plotted in units of $\mu L_0/r$ for \mathfrak{T} varying between 0 (on the null surface t = r) and 1 (on the future light cone of the evaporation point at $t = t_L$) for an observer latitude of $\theta = \pi/6$. Note that the vertical scale is the same on all four plots, so that the amplitudes of the waveforms can be compared by eye.

Figures 4a to 4d are similar, except that now the observer latitude is $\theta = \pi/4$. The vertical scale in Figures 4a to 4d is larger than the vertical scale in Figures 3a to 3d by a factor of about 1.33 to 1. Figures 5a to 5d are again similar, except with $\theta = \pi/3$. The vertical scale in Figures 5a to 5d is larger than that in Figures 4a to 4d by another factor of about 1.13 to 1. It is evident that the peak amplitude of h_{\times} increases monotonically as θ varies from $\pi/6$ to $\pi/3$, but that the peak amplitude of h_{+} remains roughly constant over this range – a reflection of the fact that $h_{+} \to 0$ at both latitude extremes ($\theta = 0$ and $\theta = \pi/2$), in accordance with (5.6) and (4.32).

Figure 6b plots h_{\times} for $\theta = \pi/2$. Because $h_+ \to 0$ like $\cos \theta$ near the equatorial plane, Figure 6a plots not h_+ itself but $\lim_{\theta \to \pi/2} (h_+/\cos \theta)$. The vertical scale in Figures 6a and 6b is about 1.11 times larger than in Figures 5a to 5d, and overall about 1.67 times larger than in Figures 3a to 3d. The rotated waveforms h'_+ and h'_{\times} are not shown in the case $\theta = \pi/2$ because they are just $-\frac{1}{\sqrt{2}}h_{\times}$ and $\frac{1}{\sqrt{2}}h_{\times}$, respectively.

Apart from the changes in amplitude, the most obvious trend in the shape of the waveforms is the departure from the simple modulated cosine and sine waves visible at small values of θ to the noticeably spiked (in the case of h_{\times}) and bulbous (in the case of $h_{+}/\cos\theta$) waveforms near $\theta = \pi/2$. Allen and Ottewill [6] have plotted the linearly polarized waveforms from the stationary ACO loop over a single cycle for the latitude angles $\theta = \pi/2$, $\pi/4$ and $\pi/20$, and their results are recognizably the same as those shown here, although (of course) Allen and Ottewill did not include the frequency acceleration induced by the logarithmic dependence of ψ on t, or the linear modulation factor $(r - t + t_L)/t_L$. Oddly, Allen and Ottewill's plot of $h_+/\sin\theta$ does not vanish at $\theta = \pi/2$, even though they state explicitly in the text that it should. This discrepancy is presumably an artefact of their reliance on truncated Fourier series to plot the waveforms.

For the sake of visual clarity, the parameter $\kappa\mu$ appearing in the expression for ψ has in Figures 3, 4, 5 and 6 been assigned the value 10^{-1} . This is of course not a realistic value for $\kappa\mu$. Given that $\kappa \approx 3.1037$ for the ACO loop, and μ is expected to be of order 10^{-6} or smaller for a cosmic string formed at a GUT symmetry-breaking phase transition, the roughly half-dozen cycles visible in each of the graphs in Figures 3, 4, 5 and 6 should be replaced by at least 200,000 cycles.

6. Detectability

The lifetime $t_L \equiv \frac{1}{4\pi\kappa\mu}L_0$ of an evaporating ACO string loop obviously depends on the values assumed for μ (which with dimensional units restored is $G\mu/c^2$) and the loop's initial length L_0 . If they were ever present in the early Universe, GUT cosmic strings would have condensed at about 10^{-35} seconds after the Big Bang. It is also thought that, to a first approximation, the string network will have evolved towards a scaling solution, in which long strings are straight on scales smaller than a characteristic length comparable to the horizon size, and so loops – which form by the intersection or self-intersection of long strings – first appear at the horizon scale.

As an example, ACO string loops with $\mu \sim 10^{-6}$ that formed at the end of the radiation-dominated era – about 4000 years after the Big Bang – would have had $L_0 \sim 4000$ light years and lifetimes of about 10^8 years. With the waveforms executing a total of 200,000 cycles, this corresponds to a frequency of about 10^{-9} Hz at the time of formation, although subsequent redshifting of the gravitons by a factor of z_{eq}^{-1} (where $z_{eq} \approx 1.2 \times 10^4$ for a universe with critical density and a Hubble constant of 73 km/s/Mpc [11]) would reduce this to a currently observed frequency of about 10^{-13} Hz. At an observer distance of $r \sim 10^{10}$ light years, the units $\mu L_0/r$ along the vertical scale in Figures 3, 4, 5 and 6 would be 4×10^{-13} . Loops formed at earlier epochs and still extant at the end of the radiation-dominated era would have been smaller, and their frequencies correspondingly higher and astrophysically more interesting (as millisecond pulsar timing is sensitive to frequencies of about 10^{-8} Hz, while the LIGO frequency window extends from about 10 to 10^4 Hz), but their amplitudes would have been proportionally smaller, given that h_+ and h_{\times} scale as L(t).

However, it is not the waveform amplitudes themselves that determine the detectability of a source of gravitational radiation, but rather the density of gravitational energy $\rho_{\rm g}$ per logarithmic frequency interval, or spectral density, which is conventionally normalized as $\Omega_{\rm g}(f) = \rho_{\rm c}^{-1}(fd\rho_{\rm g}/df)$, where $\rho_{\rm c}$ is the critical energy density of the Universe. An upper bound on the magnitude of $\Omega_{\rm g}$ for a single string loop can be estimated as follows.

A loop forming at a time $t_{\rm F}$ after the Big Bang would have an initial length $L_0 \sim ct_{\rm F}$. If the loop radiates a power P over a small time interval Δt centered on a time $t_{\rm R} \geq t_{\rm F}$, then at the current time $t_0 \gg t_{\rm R}$ the total gravitational energy output $P\Delta t$ would be distributed over a spherical shell with volume $\Delta V = 4\pi c^3 a(t_0)^3 a(t_{\rm R})^{-1} [\int_{t_{\rm R}}^{t_0} a(t)^{-1} dt]^2 \Delta t$, assuming a spatially-flat Robertson-Walker spacetime with scale factor a(t). The corresponding mean density of the shell is $\rho_{\rm g} = P\Delta t/\Delta V$, and so if a is assumed to have a power-law dependence $a(t) \propto t^k$ with any index $k \in [\frac{1}{2}, \frac{2}{3}]$ an order-of-magnitude estimate of $d\rho_{\rm g}/dt_{\rm R}$ turns out to be:

$$d\rho_{\rm g}/dt_{\rm R} \sim c^{-3} P \, z_{\rm R}^{-1} \, t_{\rm R}^{-1} t_0^{-2} \tag{6.1}$$

(

(on making the replacement $a(t_0)/a(t_R) \approx z_R$).

Furthermore, if γ^0 is the radiative efficiency of the loop then its length at time $t_{\rm R}$ is $L(t_{\rm R}) \sim ct_{\rm F} - \gamma^0 (G\mu/c)(t_{\rm R} - t_{\rm F})$, and the corresponding frequency at the time of emission is $f_{\rm R} \sim 2c/L(t_{\rm R})$. The currently observed emission frequency is therefore $f = a(t_{\rm R})f_{\rm R}/a(t_0)$. Since $a(t_{\rm R}) \propto t_{\rm R}^{1/2}$ for emission times during the radiation-dominated era, this leads to the estimate

$$f^{-1}df/dt_{\rm R} \sim t_{\rm R}^{-1}[\frac{1}{2} + \gamma^0(G\mu/c)t_{\rm R}/L(t_{\rm R})],$$
 (6.2)

where the term in square brackets is bounded below by $\frac{1}{2} + \gamma^0 (G\mu/c^2) \approx \frac{1}{2}$ (this bound being achieved when $t_{\rm R} = t_{\rm F}$).

 So

$$fd\rho_{\rm g}/df = (f^{-1}df/dt_{\rm R})^{-1}(d\rho_{\rm g}/dt_{\rm R}) \lesssim 2c^{-3}P \, z_{\rm R}^{-1} \, t_0^{-2},$$
 (6.3)

where (with units restored) $P = \gamma^0 (G\mu/c^2)^2 c^5/G$. Also, a useful formula relating the redshift factor z at time $t_{\rm R}$ to the current density $\rho_{\rm rad}$ of thermal radiation is [12]:

$$z_{\rm R}^4 \rho_{\rm rad} = \frac{3c^2}{32\pi G} t_{\rm R}^{-2},\tag{6.4}$$

which when substituted into (6.3) gives:

$$\Omega_{\rm g}(f) \equiv \rho_{\rm c}^{-1}(f d\rho_{\rm g}/df) \lesssim \frac{64\pi}{3} \gamma^0 (G\mu/c^2)^2 \,\Omega_{\rm rad} \, z_{\rm R}^3 (t_{\rm R}/t_0)^2, \tag{6.5}$$

where $\Omega_{\rm rad} = \rho_{\rm rad}/\rho_{\rm c}$, a parameter whose value is currently estimated to be 4.6 × 10⁻⁵ [11].

In particular, if $t_{\rm R} \approx 4000 \text{ yr}$ – the time of radiation/matter pressure equilibrium – then with $z_{\rm eq} \approx 1.2 \times 10^4$ and $t_0 \approx 1.3 \times 10^{10}$ yr, the value of the spectral density $\Omega_{\rm g}$ for an ACO loop with $\gamma^0 \approx 40$ and $G\mu/c^2 \approx 10^{-6}$ is bounded above by 2×10^{-14} , and scales as μ^2 . By way of comparison, the spectral density of the entire stochastic cosmic string background is estimated for $G\mu/c^2 \approx 10^{-6}$ to have the lower bound $\Omega_{\rm g} \gtrsim 1.4 \times 10^{-9}$, independently of the observed frequency f for a wide range of frequencies [13]. The space-based interferometer LISA is projected to have a peak sensitivity of $\Omega_{\rm g} \approx 10^{-11}$ at a frequency of 10^{-3} Hz [14], while the estimated strain sensitivity of Advanced LIGO (due to go on-line in 2013) at frequencies around 100 Hz corresponds to $\Omega_{\rm g} \approx 3 \times 10^{-10}$ [13]

There is of course nothing peculiar about either the frequencies or amplitudes of the waveforms emitted by evaporating ACO loops, save that their lifetimes are longer, their waveform amplitudes are typically smaller, and their spectra presumably more stable than those of other loop configurations with the same initial length. More detailed and realistic estimates of the effects and detectability of gravitational radiation from them can therefore be inferred from similar studies in standard references (for example, [12, 10, 13, 11, 14]). The current consensus is that the strain sensitivity of LIGO is currently one or two orders of magnitude too large to detect any stochastic background from cosmic string loops with $G\mu/c^2 \gtrsim$ 10^{-6} , but that millisecond pulsar spindown rates have already ruled out relic strings with $G\mu/c^2 \gtrsim 10^{-9}$. It is therefore unlikely that individual string spectra will ever be visible to current or foreseeable gravitational wave observatories.

7. Conclusions

As has already been mentioned in [3], the ACO loop is one of the most important flat-space cosmic string solutions, as it is possibly the longest-lived of all loop configurations, and is moreover the only loop solution (bar the collapsing circular loop) whose evolution is known to be analytically tractable. The fact that the linearly polarized waveforms h_+ and h_{\times} emitted by the evaporating ACO loop can be represented by the simple exact forms (4.31) and (4.32) is an added bonus.

The actual shapes of the waveforms, as plotted in Figures 3, 4, 5 and 6, are admittedly not very surprising, as Allen and Ottewill have already calculated and plotted the linearly polarized waveforms from the stationary ACO loop in [6]. However, their formulas for h_+ and h_{\times} involved Fourier series rather than closed-form expressions and did not include the effects of frequency acceleration or amplitude modulation. What has been presented here is therefore a more complete treatment of the problem for this particular, and very significant, loop configuration.

References

- [1] Vilenkin A and Shellard E P S 1990 Cosmic strings and other topological defects (Cambridge: Cambridge University Press)
- [2] Anderson M R 2005 Class. Quant. Grav. 22 2539
- [3] Anderson M R 2009 Class. Quant. Grav. 26 025006
- [4] Allen B, Casper P and Ottewill A 1994 Phys. Rev. D 50 3703
- [5] Quashnock J M and Spergel D N 1990 Phys. Rev. D 42 2505

- [6] Allen B and Ottewill A C 2001 Phys. Rev. D 63 063507
- [7] Nambu Y 1971 Phys. Rev. D 4 1193
- [8] Goto T 1971 Prog. Theor. Phys. 46 1560
- [9] Allen B and Shellard E P S 1992 Phys. Rev. D 45 1898
- [10] Allen B and Casper P 1994 Phys. Rev. D 50 2496
- [11] Battye R A, Caldwell R R and Shellard E P S, astro-ph/9706013v1
- [12] Vachaspati T and Vilenkin A 1985 Phys. Rev. D 31 3052
- [13] Caldwell R R, Battye R A and Shellard E P S 1996 Phys. Rev. D 54 7146
- [14] DePies M R and Hogan C J 2007 Phys. Rev. D 75 125006

LIST OF FIGURE CAPTIONS:

Figure 1: y-z projection of the Allen-Casper-Ottewill loop at times $\tau - \varepsilon = 0$, L/16, L/8 and 3L/16 (top row) and $\tau - \varepsilon = L/4$, 5L/16, 3L/8 and 7L/16 (bottom row), where the time offset ε is 0.02L. The string has been artificially thickened for the sake of visibility, and the z-axis is also shown.

Figure 2: Schematic representation of the evaporation of the ACO loop. The thickened line corresponds to the outer envelope of the loop, and F_0 and F_L are the future light cones of the origin and the evaporation point respectively.

Figure 3a: The waveform h_+ (in units of $\mu L_0/r$) plotted against \mathfrak{T} for $\theta = \pi/6$ and $\vartheta = 0$.

Figure 3b: The waveform h_{\times} (in units of $\mu L_0/r$) plotted against \mathfrak{T} for $\theta = \pi/6$ and $\vartheta = 0$.

Figure 3c: The waveform h'_+ (in units of $\mu L_0/r$) plotted against \mathfrak{T} for $\theta = \pi/6$ and $\vartheta = \pi/8$.

Figure 3d: The waveform h'_{\times} (in units of $\mu L_0/r$) plotted against \mathfrak{T} for $\theta = \pi/6$ and $\vartheta = \pi/8$.

Figure 4a: The waveform h_+ (in units of $\mu L_0/r$) plotted against \mathfrak{T} for $\theta = \pi/4$ and $\vartheta = 0$.

Figure 4b: The waveform h_{\times} (in units of $\mu L_0/r$) plotted against \mathfrak{T} for $\theta = \pi/4$ and $\vartheta = 0$.

Figure 4c: The waveform h'_+ (in units of $\mu L_0/r$) plotted against \mathfrak{T} for $\theta = \pi/4$ and $\vartheta = \pi/8$.

Figure 4d: The waveform h'_{\times} (in units of $\mu L_0/r$) plotted against \mathfrak{T} for $\theta = \pi/4$ and $\vartheta = \pi/8$.

Figure 5a: The waveform h_+ (in units of $\mu L_0/r$) plotted against \mathfrak{T} for $\theta = \pi/3$ and $\vartheta = 0$.

Figure 5b: The waveform h_{\times} (in units of $\mu L_0/r$) plotted against \mathfrak{T} for $\theta = \pi/3$ and $\vartheta = 0$.

Figure 5c: The waveform h'_+ (in units of $\mu L_0/r$) plotted against \mathfrak{T} for $\theta = \pi/3$ and $\vartheta = \pi/8$.

Figure 5d: The waveform h'_{\times} (in units of $\mu L_0/r$) plotted against \mathfrak{T} for $\theta = \pi/3$ and $\vartheta = \pi/8$.

Figure 6a: The rescaled waveform $h_+/\cos\theta$ (in units of $\mu L_0/r$) in the limit as $\theta \to \pi/2$ plotted against \mathfrak{T} for $\vartheta = 0$.

Figure 6b: The waveform h_{\times} (in units of $\mu L_0/r$) plotted against \mathfrak{T} for $\theta = \pi/2$ and $\vartheta = 0$.

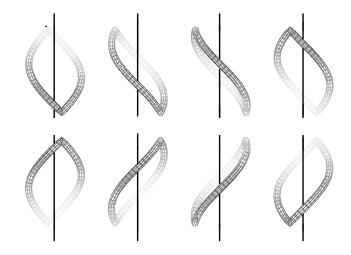


Figure 1

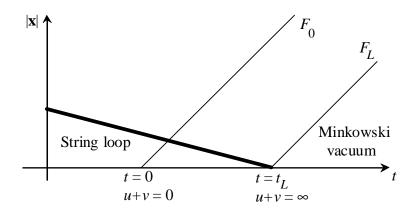


Figure 2

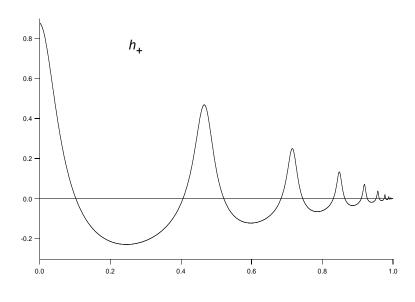


Figure 3a

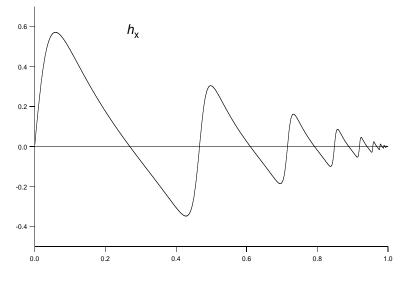


Figure 3b

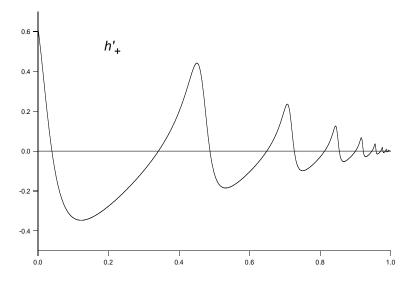


Figure 3c

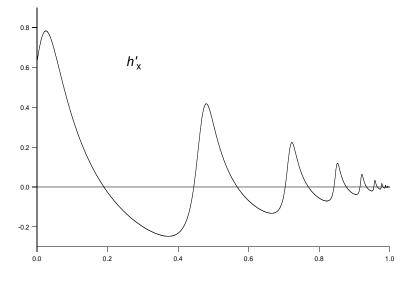


Figure 3d

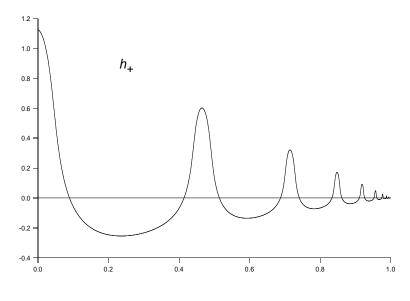


Figure 4a

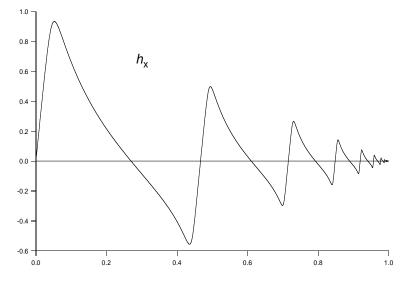


Figure 4b

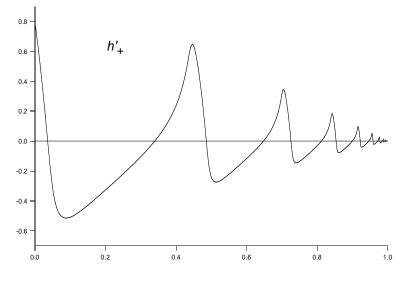


Figure 4c

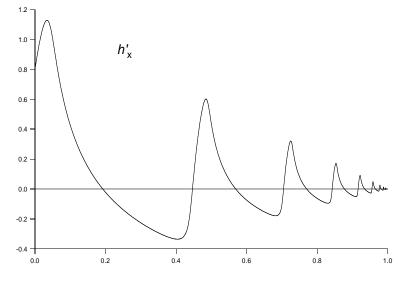


Figure 4d

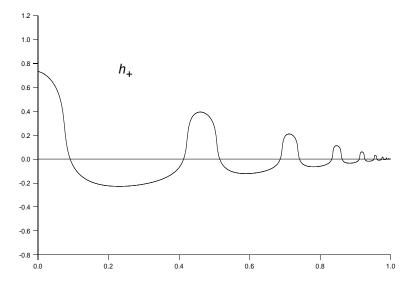


Figure 5a

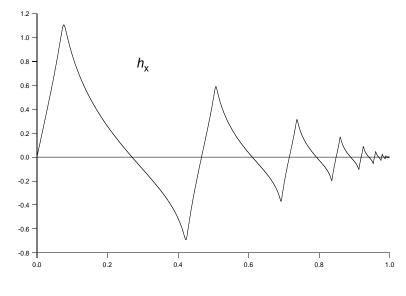


Figure 5b

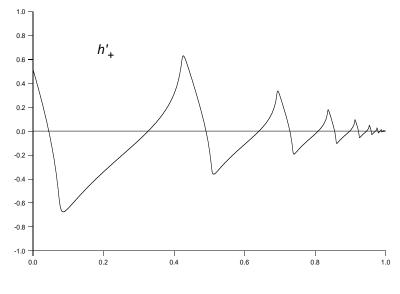


Figure 5c

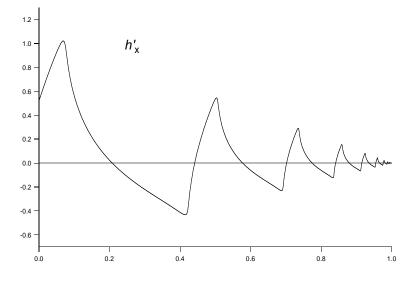


Figure 5d

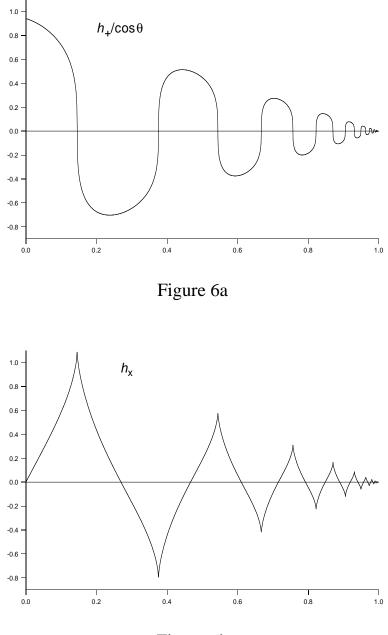


Figure 6b