

Performance of MMSE MIMO Receivers: A Large N Analysis for Correlated Channels

Aris L. Moustakas

Dept. of Physics

National & Capodistrian University of Athens

157 84 Athens, Greece

arism@phys.uoa.gr

K. Raj Kumar and Giuseppe Caire

Dept. of EE - Systems

University of Southern California

Los Angeles, CA 90007, USA

{rkkrishn,caire}@usc.edu

Abstract—Linear receivers are considered as an attractive low-complexity alternative to optimal processing for multi-antenna MIMO communications. In this paper we characterize the performance of MMSE MIMO receivers in the limit of large antenna numbers in the presence of channel correlations. Using the replica method, we generalize our results obtained in [1] to Kronecker-product correlated channels and calculate the asymptotic mean and variance of the mutual information of a MIMO system of parallel MMSE subchannels. The replica method allows us to use the ties between the optimal receiver mutual information and the MMSE SIR of Gaussian inputs to calculate the joint moments of the SIRs of the MMSE subchannels. Using the methodology discussed in [1] it can be shown that the mutual information converges in distribution to a Gaussian random variable. Our results agree very well with simulations even with a moderate number of antennas.

I. INTRODUCTION

The next generation of wireless communication systems is expected to capitalize on the large gains in spectral efficiency and reliability promised by MIMO multi-antenna communications [2], [3] and include MIMO technology as a fundamental component of their physical layer [4]. To keep the complexity within limits, the standardization and the current commercial implementation of these systems has focused on schemes, based on linear spatial equalization.

Consider the following system design issue: for a given target spectral efficiency, block-error rate, operating SNR, and receiver computational complexity (including power consumption, VLSI chip area etc.) how many antennas do we need at the transmitter and receiver? Consider the outage probability curves of Fig. 1 and suppose that we wish to achieve a rate of $R = 3$ bpcu with block-error rate of 10^{-3} at SNR not larger than 15 dB. With $M = N = 2$ antennas this target performance is achieved by an optimal receiver, but is not achieved by the MMSE receiver. However, with $M = 2, N = 4$ or $M = N = 3$ the target performance is achieved also by the MMSE receiver. It turns out that, in some cases, adding antennas may be more convenient than insisting on high-complexity receiver processing.

It is therefore interesting to analyze the outage probability of a linear receiver with coding across the antennas in the

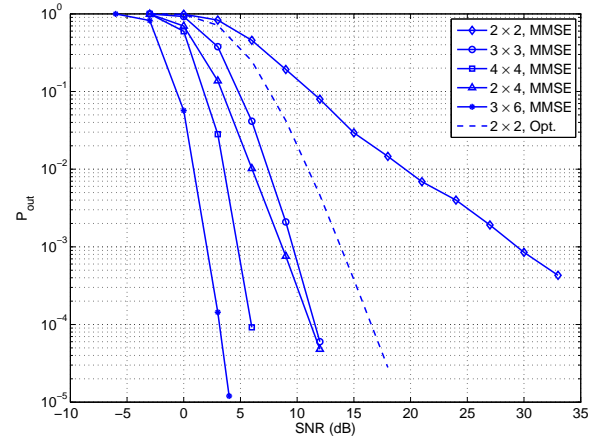


Fig. 1. Comparing the outage probability of optimal and MMSE receivers, $R = 3$ bpcu.

regime of fixed SNR ρ and rate R . This analysis is difficult due to the fact that, for finite M, N , the joint distribution of the channel SINRs $\{\gamma_k\}$ in (3) escapes a closed-form expression. This problem can be overcome by considering the system in the limit of a large number of antennas.

In this paper, we generalize the approach developed in [1] to handle channels with correlations across the antennas. We will sketch the proof of the distribution of the mutual information approaching a gaussian distribution in the large antenna limit and we will calculate, applying the random matrix theory and the replica approach to characterize the limiting joint Gaussian distribution of the SINRs for the case of correlated channels and obtain the statistics of the mutual information of linear MMSE receivers. The analysis provides accurate results even for a moderate number of antennas and allows to quantify how the performance loss in terms of diversity suffered by linear receivers may be recovered by increasing the number of antennas. This analysis prompts to the conclusion that in order to achieve a desired target spectral efficiency and block-error rate, at given SNR and receiver complexity, increasing the number of antennas and using simple linear receiver processing may be, in fact, a good design option.

It should be pointed out that asymptotic Gaussianity has been shown [7], [8] for the MIMO channel mutual information given by the “log-det” formula, whose cumulative distribution function (cdf) yields the block-error rate achievable by optimal coding and decoding. At the same time the asymptotic Gaussianity of the SINR of a single MMSE receiver channel was derived in [9], [10], without looking at the *joint Gaussianity* of all SINRs for all these channels. The joint Gaussianity of SINRs is crucial in the analysis of the statistics of the total mutual information.

II. SYSTEM MODEL

The output of the underlying frequency flat slowly-varying MIMO channel is given by

$$\mathbf{y}_t = \mathbf{H}\mathbf{x}_t + \mathbf{w}_t, \quad t = 1, \dots, T, \quad (1)$$

where $\mathbf{x}_t \in \mathbb{C}^M$ denotes the channel input vector at channel use t , $\mathbf{w}_t \sim \mathcal{CN}(\mathbf{0}, N_0\mathbf{I})$ is the additive spatially and temporally white Gaussian noise and $\mathbf{H} \in \mathbb{C}^{N \times M}$ is the channel matrix. In this work we make the assumption that the entries of \mathbf{H} are zero-mean Gaussian with separable correlations, i.e.

$$\mathbb{E}[H_{ia}H_{jb}^*] = R_{ij}T_{ab} \quad (2)$$

where \mathbf{R} and \mathbf{T} are the $N \times N$ and $M \times M$ correlation matrices at the receiver and transmitter, respectively. Also \mathbf{H} is assumed constant over the duration T of a codeword (quasi-static Rayleigh i.i.d. fading [2]). The input is subject to the total power constraint $\frac{1}{MT}\mathbb{E}[\|\mathbf{X}\|_F^2] \leq E_s$, where $\mathbf{X} = [\mathbf{x}_1, \dots, \mathbf{x}_T]$ denotes a space-time codeword, uniformly distributed over the space-time codebook \mathcal{X} , and $\|\cdot\|_F$ denotes the Frobenius norm. Furthermore, we define the transmit SNR ρ as the total transmit energy per time-slot over the noise power spectral density, i.e., $\rho = ME_s/N_0$. We assume no Channel State Information (CSI) at the transmitter and without loss of generality we also assume perfect CSI at the receiver. In addition, we make the convenient assumption of Gaussian inputs and large block length T .

We consider a MMSE *memoryless* receiver with signal to interference and noise ratio at the k -th receiver output given by [5]

$$\begin{aligned} \gamma_k &= \frac{\rho}{M} \mathbf{h}_k^H \left[\mathbf{I} + \frac{\rho}{M} \mathbf{H}_k \mathbf{H}_k^H \right]^{-1} \mathbf{h}_k \\ &= \frac{1}{\left[\left(\mathbf{I} + \frac{\rho}{M} \mathbf{H}^H \mathbf{H} \right)^{-1} \right]_{kk}} - 1, \end{aligned} \quad (3)$$

where \mathbf{H}_k denotes the $N \times (M-1)$ matrix obtained by removing the k^{th} column, \mathbf{h}_k , from \mathbf{H} . Further assuming ideal interleaving and coding across antennas, the performance metric characterizing such a system is the outage probability $P_{\text{out}}(R) = \text{Prob}(I_N \leq R)$ where the mutual information I_N is

$$I_N \triangleq \sum_{k=1}^M \log(1 + \gamma_k) \quad (4)$$

III. METHODOLOGY

In the next subsection we will sketch the methodology used to show the asymptotic Gaussianity of the mutual information. Subsequently, in Section III-B we will calculate the first and second cumulant moments of the MMSE SINR for correlated channels, which suffice to characterize the mutual information limiting distribution.

A. Asymptotic Gaussianity of the mutual information

In order to prove the asymptotic Gaussianity of the mutual information I_N , we will need to analyze its cumulant moments C_n for large N , given by the expansion of the logarithm of its characteristic function $\Phi_N(\omega) \triangleq \mathbb{E}[e^{-j\omega I_N}]$,

$$\log \Phi_N(\omega) = \sum_{n=1}^{\infty} \frac{(-j\omega)^n}{n!} C_n, \quad (5)$$

For example, the first two cumulant moments of X are the mean $C_1 = \mathbb{E}[X]$ and the variance $C_2 = \text{Var}[X]$ of I_N . When all cumulant moments C_n for $n > 2$ vanish in the limit $N \rightarrow \infty$ it can be shown[1] that the distribution of I_N approaches a Gaussian.

In Section III-B, we will show that in the limit of large N and $M = \beta N$ with $\beta \leq 1$,

$$C_1 = m_1 + o(1) \quad (6)$$

$$C_2 = \sigma^2 + o(1) \quad (7)$$

where $m_1 = M c_{10} + c_{11}$, and where c_{10} , c_{11} and σ^2 are constants independent of N for which we give general analytic expressions and for i.i.d. channels closed form expressions. In [1], [7] we show that all higher-order cumulants of the mutual information asymptotically vanish for large N .

B. Joint cumulant moments of the SINRs of order 1 and 2

Our goal is to calculate the mean and variance of I_N . Since I_N consists of a sum of mutual informations of the virtual channels (see (4)), the building blocks of the cumulant moments of I_N are the joint cumulant moments of the SINRs $\{\gamma_k\}$. It can be shown[1] that to calculate the mean $\mathbb{E}[I_N]$ to order $O(1)$ we need the mean of γ_k to order $1/N$ and the leading term in the variance of γ_k . In addition, the variance of I_N will require the cumulant joint cross-correlations $\mathbb{E}_c[\gamma_k; \gamma_l]$.

With the above in mind, we will apply the methodology developed for the calculation of the moments of the “logdet” formula (i.e. the optimal receiver mutual information of MIMO correlated Gaussian channels) to the analysis of the joint moments of the MMSE SINRs, γ_k . The link between the two is given by the simple relation [12]

$$\frac{d}{dx} \text{Tr} \log \left[\mathbf{I} + \frac{\rho}{M} \mathbf{H} \mathbf{J}_k(x) \mathbf{H}^H \right] \Big|_{x=0} \quad (8)$$

$$\text{Tr} \left\{ \left[\mathbf{I} + \frac{\rho}{M} \mathbf{H} \mathbf{J}_k(0) \mathbf{H}^H \right]^{-1} \frac{\rho}{M} \mathbf{H} \mathbf{J}'_k(0) \mathbf{H}^H \right\} \quad (9)$$

$\mathbf{J}_k(x) = \mathbf{I} + (x-1)\delta_k$, where δ_k is a matrix a single non-zero element $(\delta_k)_{ij} = \delta_{ik}\delta_{jk}$, the RHS of the above equation is

exactly γ_k . For simplicity we will suppress the x -dependence in $\mathbf{J}_k(x)$ when not necessary. Thus

$$\begin{aligned}\gamma_k &= \text{Tr} \left\{ \left[\mathbf{I} + \frac{\rho}{M} \mathbf{H} \mathbf{J}_k(0) \mathbf{H}^H \right]^{-1} \frac{\rho}{M} \mathbf{H} \delta_k \mathbf{H}^H \right\} \quad (10) \\ &= \frac{d}{dx} I_N(\mathbf{J}_k)|_{x=0}\end{aligned}$$

where we define the k 'th channel mutual information by $A(\mathbf{J}_k(x)) = A_k = \text{Tr} \left\{ \log \left[\mathbf{I} + \frac{\rho}{M} \mathbf{H} \mathbf{J}_k(x) \mathbf{H}^H \right] \right\}$. The above relation allows us to evaluate the joint cumulant moments of γ_k through the cumulant moments of A_k , e.g.

$$\mathbb{E}_c[\gamma_k] = \frac{d}{dx} \mathbb{E}_c[A_k]|_{x=0} \quad (11)$$

$$\mathbb{E}_c[\gamma_k; \gamma_l] = \frac{d^2 \mathbb{E}_c[A(\mathbf{J}_k(x_k))A(\mathbf{J}_l(x_l))]}{dx_k dx_l} \Big|_{x_k=x_l=0} \quad (12)$$

The mean of the mutual information in (11) can be evaluated in many different ways in the asymptotic N limit. We will quote the result below directly [7].

$$\mathbb{E}[A_k] = \text{Tr} \log \left(\mathbf{I} + \sqrt{\rho} t_k \tilde{\mathbf{T}}_k \right) - M t_k r_k \quad (13)$$

$$+ \text{Tr} \log \left(\mathbf{I} + \sqrt{\rho} r_k \mathbf{R} \right) + O(1/N)$$

$$t_k = \frac{1}{M} \text{Tr} \left[\frac{\sqrt{\rho} \mathbf{R}}{\mathbf{I} + \sqrt{\rho} r_k \mathbf{R}} \right] \quad (14)$$

$$r_k = \frac{1}{M} \text{Tr} \left[\frac{\sqrt{\rho} \tilde{\mathbf{T}}_k}{\mathbf{I} + \sqrt{\rho} t_k \tilde{\mathbf{T}}_k} \right] \quad (15)$$

$$\tilde{\mathbf{T}}_k = \mathbf{T} \mathbf{J}_k(x) \quad (16)$$

To evaluate the mean SINR $\mathbb{E}[\gamma_k]$ we take the derivative with respect to x of the above quantity and evaluating (11) we find that the mean SINR $\mathbb{E}[\gamma_k]$ is equal to

$$\bar{\gamma}_k = \text{Tr} \left[\frac{t_k \sqrt{\rho} \mathbf{T}}{\mathbf{I} + \sqrt{\rho} t_k \mathbf{T} \mathbf{J}_k(0)} \delta_k \right] = \frac{1}{\eta_k} - 1 \quad (17)$$

where η_k is k -diagonal component of the matrix η -transform

$$\eta_k = \left[(\mathbf{I} + t_k \mathbf{T} \sqrt{\rho})^{-1} \right]_{kk} \quad (18)$$

The relation with the η_k transform [14] can be readily seen by comparing (18) with (3). The quantity t_k in the above result is evaluated by solving (14), (15) with $\mathbf{J}_k(0)$. The leading order result in N can be obtained by making the approximation $\mathbf{J}_k = \mathbf{I}$ in (15). We call these solutions t_0, r_0 . To get the $1/N$ correction to γ_k we need to evaluate the correction $\delta t = t - t_0$ due to the fact that $\mathbf{J}_k(0) = \mathbf{I} - \delta_k$. Solving a pair of coupled linear equations for δt and the corresponding correction δr and inserting the result in (17) we get

$$\delta \bar{\gamma}_k = \frac{1}{M} \frac{\eta_k^2}{\eta_k^3} \frac{M_{r2}}{1 - M_{t2} M_{r2}} \quad (19)$$

where

$$\eta'_k = \frac{d\eta_k}{dt_k} = - \left[\frac{\mathbf{T} \sqrt{\rho}}{(\mathbf{I} + t_k \mathbf{T} \sqrt{\rho})^2} \right]_{kk} \quad (20)$$

$$M_{t2} = \frac{1}{M} \text{Tr} \left[\left(\frac{\mathbf{T} \sqrt{\rho}}{\mathbf{I} + t_k \mathbf{T} \sqrt{\rho}} \right)^2 \right] \quad (21)$$

$$M_{r2} = \frac{1}{M} \text{Tr} \left[\left(\frac{\mathbf{R} \sqrt{\rho}}{\mathbf{I} + r_k \mathbf{R} \sqrt{\rho}} \right)^2 \right] \quad (22)$$

To evaluate the second *joint* moments of the mutual information as in (12), we can take derivatives of the joint moment generating function, defined by

$$g_{kl}(\mu, \nu) = \log \mathbb{E} \left[e^{-\mu A_k(\mathbf{J}_k) - \nu A_l(\mathbf{J}_l)} \right] \quad (23)$$

evaluated at $\mu = \nu = 0$. Thus,

$$\mathbb{E}_c[\gamma_k; \gamma_l] = \frac{d^2}{dx_k dx_l} \frac{d^2 g_{kl}(\mu, \nu)}{d\mu d\nu} \Big|_{x_k=x_l=0; \mu=\nu=0} \quad (24)$$

We will leave the details for the appendix. Here we will just quote the result:

$$\mathbb{E}_c[A_k; A_l] = -\log[1 - M_{t_k, t_l} M_{r_k, r_l}] \quad (25)$$

$$M_{t_k, t_l} = \frac{\rho}{M} \text{Tr} \left[\frac{\mathbf{J}_k \mathbf{T}}{\mathbf{I} + t_k \mathbf{J}_k \mathbf{T} \sqrt{\rho}} \frac{\mathbf{J}_l \mathbf{T}}{\mathbf{I} + t_l \mathbf{J}_l \mathbf{T} \sqrt{\rho}} \right] \quad (26)$$

$$M_{r_k, r_l} = \frac{\rho}{M} \text{Tr} \left[\frac{\mathbf{R}}{\mathbf{I} + \mathbf{R} r_k \sqrt{\rho}} \frac{\mathbf{R}}{\mathbf{I} + \mathbf{R} r_l \sqrt{\rho}} \right] \quad (27)$$

where t_k, t_l, r_k, r_l are solutions to the equations (14), (15) for \mathbf{J}_k and \mathbf{J}_l respectively. Taking now derivatives with respect to x_k, x_l and setting these to zero we arrive at the following robust expression for the joint moments of γ_i, γ_j

$$\Sigma_{i,j} = \mathbb{E}_c[\gamma_i; \gamma_j] = - \frac{d^2 \log[1 - M_{t_i, t_j} M_{r_i, r_j}]}{dx_i dx_j} \Big|_{x_i=x_j=0} \quad (28)$$

where the x_i derivatives should also be applied on t_i, r_i , whose x dependence can be traced to (14), (15). When $i = j$, the matrices $\delta_i = \delta_j$, but the derivatives over x_i and x_j should be taken separately. The matrix Σ is the correlation matrix of the SIR's γ_k . In the limit of uncorrelated channels \mathbf{H} , i.e. $\mathbf{R} = \mathbf{I}$ and $\mathbf{T} = \mathbf{I}$, all diagonal and off-diagonal elements of Σ are equal with each other. The result can be written in a very simple form in terms of the mean γ_k , $\mathbb{E}[\gamma_k] = g = t_k \sqrt{\rho} = (\rho(1 - \beta) - \beta + \sqrt{(\rho(1 - \beta) - \beta)^2 + 4\rho\beta})/(2\beta)$ [1] as follows:

$$\Sigma_{1,1} = \frac{1}{M} \frac{\beta g^2}{1 - \beta \frac{g^2}{(1+g)^2}} \equiv \frac{v_d}{M} \quad (29)$$

$$\Sigma_{1,2} = \frac{\beta^2 g^3 \left[g \left(1 - \beta \frac{g^2}{(1+g)^2} \right) - 2 \right]}{M^2 (1+g)^2 \left(1 - \beta \frac{g^2}{(1+g)^2} \right)^3} \quad (30)$$

$$+ \frac{\beta^3 g^4}{M^2 (1+g)^4 \left(1 - \beta \frac{g^2}{(1+g)^2} \right)^4} \equiv \frac{v_{od}}{M^2}$$

As we see, the diagonal correlations of γ_k are $O(1/M)$, while the off-diagonal ones are $O(1/M^2)$. This scaling holds also for the general case (28). Despite the different appearance, the above result is identical to the one presented in [1].

C. Gaussian approximation and outage probability

We will now use the previous results to give an explicit Gaussian approximation for the outage probability of the MMSE receiver with coding across the antennas in the regime of fixed SNR and large number of antennas.

We start with the mean $\mathbb{E}[I_N]$. Taking into account the fact that the SIR's γ_k are asymptotically jointly gaussian with correlations given by (28), we may expand (4) in powers of $1/M$ as follows

$$\begin{aligned} \mathcal{C}_1 &= \mathbb{E}[I_N] = \sum_{k=1}^M \mathbb{E}[\log(1 + \gamma_k)] \\ &= \sum_k \log(1 + \bar{\gamma}_k) + \sum_k (\delta\bar{\gamma}_k + \Sigma_{kk}) \end{aligned} \quad (31)$$

where $\bar{\gamma}_k$, $\delta\bar{\gamma}_k$ and Σ_{kk} are given by (17), (19) and (28), respectively. The first sum above is equal to $M c_{10}$ and gives the leading order term of the mean of the mutual information I_N . The second sum, which is $O(1)$, since both summands are $O(1/M)$, is c_{11} appearing in m_1 in (6). While, the coefficient c_{10} is known, the evaluation of the correction c_{11} is novel, to the best of our knowledge.

We now turn to the variance of the mutual information. Generalizing the approach used in [1] we can show that the variance can be written as

$$\mathcal{C}_2 = \sum_k \frac{\Sigma_{kk}}{(1 + \bar{\gamma}_k)^2} + \sum_{k \neq l} \frac{\Sigma_{kl}}{(1 + \bar{\gamma}_k)(1 + \bar{\gamma}_l)} \quad (32)$$

$$= \frac{v_d + v_{od}}{(1 + g)^2} + o(1) \quad (33)$$

The second line is valid when the channel has no correlations, with v_d , v_{od} given by (29), (30), respectively. The evaluation of $\mathcal{C}_2 = \sigma$ is novel, to the best of our knowledge.

Under this Gaussian approximation, we can easily evaluate the outage probability for fixed SNR, β and number of antennas M as follows:

$$P_{\text{out}}(R) \approx Q\left(\frac{R - \mathcal{C}_1}{\sqrt{\mathcal{C}_2}}\right) \quad (34)$$

where $Q(x) = \int_x^\infty \frac{1}{\sqrt{2\pi}} e^{-t^2/2} dt$ is the Gaussian tail function.

D. Simulations and comparisons

In this section we validate the asymptotic analysis by comparing the Gaussian approximation to the outage probability with finite-dimensional Monte Carlo simulation in the case of uncorrelated channels. For the sake of comparison, we also consider the outage probability of the optimal receiver, given by the log-det cdf $P(I_N^{\text{opt}} \leq R)$, where $I_N^{\text{opt}} = \log \det(\mathbf{I} + \frac{\rho}{M} \mathbf{H} \mathbf{H}^H)$. Using the results for the mean and the variance, we plot the CDF of the (Gaussian) mutual information for the MMSE and optimal receiver in Figs. 2,3. Both analytical

and empirical results are plotted, for a wide range of M , N and SNRs. We notice that the analytical and empirical results match closely, for even moderate number of antennas and not too large SNRs.

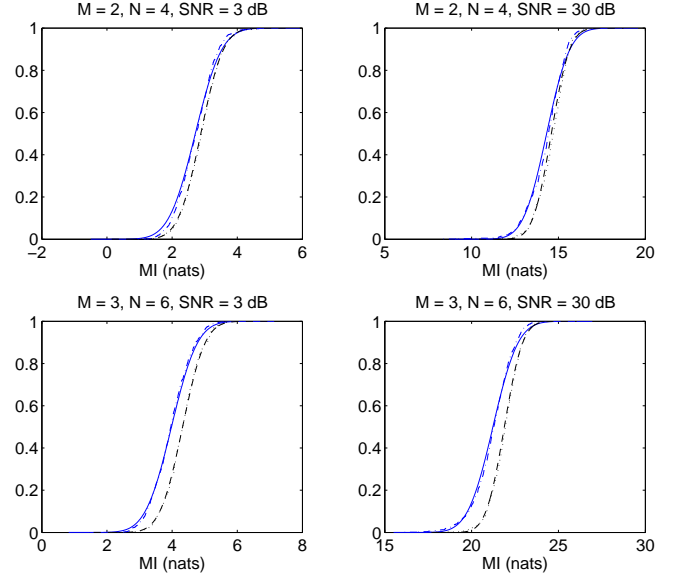


Fig. 2. CDF of the mutual information (MI) for the MMSE and optimal receivers, for $M = 2, 3$, $\beta = 0.5$ and $\rho = 3, 30$ dB. The solid blue line is the analytical result for the MMSE, the dot-dash blue is MMSE empirical, the dashed black is Optimal receiver analytical and the dotted black is the optimal receiver empirical.

IV. CONCLUSIONS

Novel wireless communication systems are targeting very large spectral efficiencies and will operate at high SNR thanks to hot-spots and pico-cell arrangements. System design is targeting even higher data rates, up to 1 Gb/s, in 40 MHz system bandwidth. For such systems, the use of low-complexity linear receivers in a *separated detection and decoding* architecture as those examined in this paper may be mandatory because of complexity and power consumption.

In this paper we investigated the asymptotic performance of the linear MMSE receiver with coding across the antennas in the regime of fixed SNR and large (but finite) number of antennas for a general Kronecker-correlated Gaussian channel. We showed that the corresponding mutual information has statistical fluctuations that converge in distribution to a Gaussian random variable, and we computed its mean and variance analytically. This paper used a different method in calculating the moments of the mutual information, namely the replica method, but found identical results with previous approaches [1].

Based on the analysis carried out in this work, we may summarize some considerations on system design. In order to achieve a required target spectral efficiency at given block-error rate and SNR operating point, an attractive design option

may consists of increasing the number of antennas (especially at the receiver) and using a low-complexity linear receiver.

APPENDIX

We now sketch the basic steps in going from (23) to (25). We borrow heavily from the methodology discussed in [7]. The basic idea behind the so-called replica trick is to evaluate (23) for integer μ and ν and then analytically continue to continuous μ, ν values. After introducing the $\mu \times \mu$ matrices $\mathbf{T}_1, \mathbf{R}_1$, the $\nu \times \nu$ matrices $\mathbf{T}_2, \mathbf{R}_2$ and the $\mu \times \nu$ matrices $\mathbf{T}_3, \mathbf{R}_3$, following steps discussed in [7] we can integrate over the channel matrix \mathbf{H} and express (23) as

$$g(\mu, \nu) = \int D(\mathcal{T}_1; \mathcal{R}_1; \mathcal{T}_2; \mathcal{R}_2; \mathcal{T}_3; \mathcal{R}_3) e^{-\mathcal{S}} \quad (35)$$

$$\begin{aligned} \mathcal{S} = & \log \det (\mathbf{I}_M \otimes \mathbf{I}_\mu + \bar{\mathbf{J}}_k \otimes \mathcal{T}_1) \\ & + \log \det (\mathbf{I}_N \otimes \mathbf{I}_\mu + \bar{\mathbf{R}} \otimes \mathcal{R}_1) \\ & - \text{Tr} [\mathcal{T}_1 \mathcal{R}_1 + \mathcal{T}_2 \mathcal{R}_2 + \mathcal{T}_3 \mathcal{R}_3^H + \mathcal{T}_3^H \mathcal{R}_3] \\ & + \log \det (\mathbf{I}_N \otimes \mathbf{I}_\nu + \bar{\mathbf{R}} \otimes \mathcal{R}_2) \\ & - \bar{\mathbf{R}} \otimes \mathcal{R}_3^H [\mathbf{I}_N \otimes \mathbf{I}_\mu + \bar{\mathbf{R}} \otimes \mathcal{R}_1]^{-1} \mathbf{R} \otimes \mathcal{R}_3 \\ & + \log \det (\mathbf{I}_M \otimes \mathbf{I}_\nu + \bar{\mathbf{J}}_l \otimes \mathcal{T}_2 - \bar{\mathbf{J}}_l^{1/2} \bar{\mathbf{J}}_k^{1/2} \otimes \mathcal{T}_3^H \\ & \cdot [\mathbf{I}_M \otimes \mathbf{I}_\mu + \bar{\mathbf{J}}_k \otimes \mathcal{T}_1]^{-1} \bar{\mathbf{J}}_k^{1/2} \bar{\mathbf{J}}_l^{1/2} \otimes \mathcal{T}_3) \end{aligned} \quad (36)$$

where

$$\begin{aligned} \bar{\mathbf{J}}_k &= \sqrt{\frac{\rho}{M}} \mathbf{T}^{1/2} \mathbf{J}_k(x_k) \mathbf{T}^{1/2} \\ \bar{\mathbf{R}} &= \sqrt{\frac{\rho}{M}} \mathbf{R} \end{aligned} \quad (37)$$

We now need to specify the saddle point behavior of the integral over the \mathcal{T}, \mathcal{R} . Specifically, we set $\mathcal{T}_3 = \mathcal{R}_3 = 0$ and $\mathcal{T}_1 = \sqrt{M} t_k \mathbf{I}_\mu, \mathcal{R}_1 = \sqrt{M} r_k \mathbf{I}_\mu, \mathcal{T}_2 = \sqrt{M} t_l \mathbf{I}_\nu, \mathcal{R}_2 = \sqrt{M} r_l \mathbf{I}_\nu$. The values of r_k, t_k are determined from saddle point equations (15) and (14) and corresponding equations for r_l and t_l . To calculate the joint moment (25), we need to calculate the fluctuations due to $\mathcal{T}_3, \mathcal{R}_3$, since these are the $\mu \times \nu$ matrices that connect the mutual informations A_k, A_l . Indeed, expanding \mathcal{S} to second order in these matrices and after we integrate over them we get precisely the term

$$- \mu \nu \log(1 - M_{t_k t_l} M_{r_k r_l}) \quad (38)$$

which, upon differentiation over μ, ν gives (25).

REFERENCES

- [1] K. R. Kumar, G. Caire and A. L. Moustakas, "Asymptotic Performance of Linear Receivers in MIMO Fading Channels," submitted for publication to *IEEE Trans. Inform. Theory*, <http://arxiv.org/abs/0810.0883>.
- [2] I. E. Telatar, "Capacity of multi-antenna Gaussian channels," *Europ. Trans. Telecomm.*, vol. 10, no. 6, pp. 585–595, Nov.-Dec. 1999.
- [3] G. J. Foschini and M. J. Gans, "On Limits of Wireless Communications in a Fading Environment when using Multiple Antennas," *Wireless Personal Commun.*, vol. 6, pp. 311–335, 1998.
- [4] Draft Standardization Document: IEEE P802.11n/D2.00, February 2007.
- [5] Sergio Verdú, *Multuser detection*, Cambridge Univ. Press, 1998.

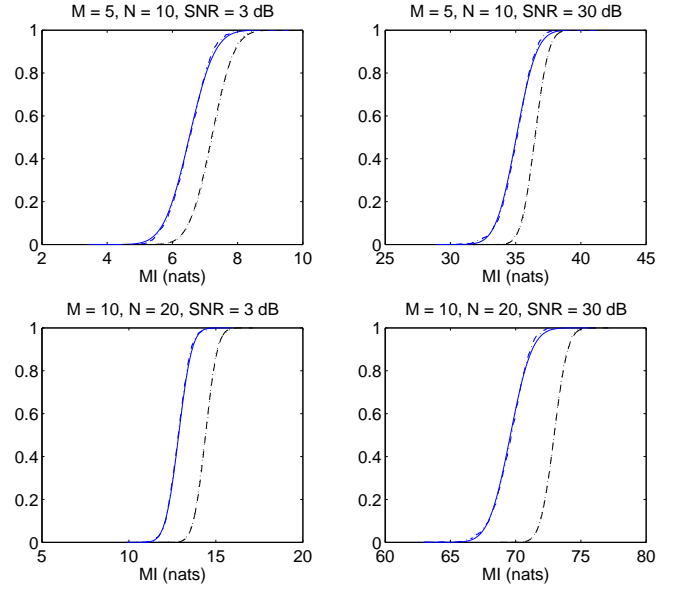


Fig. 3. CDF of the mutual information (MI) for the MMSE and optimal receivers, for $M = 5, 10$, $\beta = 0.5$ and $\rho = 3, 30$ dB. The solid blue line is the analytical result for the MMSE, the dot-dash blue is MMSE empirical, the dashed black is Optimal receiver analytical and the dotted black is the optimal receiver empirical.

- [6] K. R. Kumar, G. Caire and A. L. Moustakas, "The Diversity-Multiplexing Tradeoff of Linear MIMO Receivers," *IEEE Information Theory Workshop, ITW' 07*, pp. 487–492, 2–6 Sept. 2007.
- [7] A. L. Moustakas, S. H. Simon, and A. M. Sengupta, "MIMO capacity through correlated channels in the presence of correlated interferers and noise: A (not so) large N analysis," *IEEE Trans. Inform. Theory*, vol. 49, no. 10, pp. 2545–2561, Oct. 2003.
- [8] W. Hachem, O. Khorunzhiy, P. Loubaton, J. Najim and L. Pastur, "A new approach for capacity analysis of large dimensional multi-antenna channels," Submitted to *IEEE Trans. Inf. Theory*, 2007.
- [9] D. N. Tse and O. Zeitouni, "Linear multiuser receivers in random environments," *IEEE Trans. Inform. Theory*, vol. 46, no. 1, p. 171, Jan. 2000.
- [10] Y. C. Liang, G. Pan and Z. D. Bai, "Asymptotic Performance of MMSE Receivers for Large Systems Using Random Matrix Theory," *IEEE Trans. Inform. Theory*, vol. 53, no. 11, p. 4173, Nov. 2007.
- [11] M. Debbah *et al.*, "MMSE analysis of certain large isometric random precoded systems," *IEEE Trans. Inform. Theory*, vol. 49, no. 5, p. 1293, May 2003.
- [12] D. Guo *et al.*, "Mutual information and minimum mean-square error in Gaussian channels," *IEEE Trans. Inform. Theory*, vol. 51, no. 4, p. 1261, April 2005.
- [13] S. Verdú and S. Shamai, "Spectral efficiency of CDMA with random spreading," *IEEE Trans. on Inform. Theory*, Vol. 45, No. 2, pp. 622 – 640, March 1999.
- [14] A. M. Tulino and S. Verdú, "Random matrix theory and wireless communications," *Foundations and Trends in Communications and Information Theory*, vol. 1, no. 1, pp. 1–182, 2004.