Universal condition for critical percolation thresholds of kagomé-like lattices

Robert M. Ziff* and Hang Gu[†]

Michigan Center for Theoretical Physics and Department of Chemical Engineering, University of Michigan, Ann Arbor MI 48109-2136 (Dated: November 6, 2018)

Lattices that can be represented in a kagomé-like form are shown to satisfy a universal percolation criticality condition, expressed as a relation between P_3 , the probability that all three vertices in the triangle connect, and P_0 , the probability that none connect. A linear approximation for $P_3(P_0)$ is derived and appears to provide a rigorous upper bound for critical thresholds. A numerically determined relation for $P_3(P_0)$ gives thresholds for the kagomé, site-bond honeycomb, (3-12²) lattice, and "stack-of-triangle" lattices that compare favorably with numerical results.

PACS numbers:

Percolation is the study of long-range connectivity in random systems. The value of the site or bond occupation probability where that connectivity first appears is percolation threshold p_c [1]. Finding exact and approximate p_c 's for percolating systems on various lattices is a long-standing problem that continues to receive much attention today (e.g., [2, 3, 4, 5, 6, 7, 8, 9, 10, 11, 12, 13, 14, 15, 16, 17, 18, 19, 20]).

All known exact p_c 's are for two-dimensional lattices that can be represented as arrays of triangular units self-dual in the triangle-triangle (\triangle - \triangle) transformation, as illustrated in Fig. 1 for the case of a simple triangular array. When this duality is satisfied, p_c is determined by the simple condition [6, 21]

$$P_3' = P_0' \ , \tag{1}$$

where P_3' is the probability that all three vertices of the triangular unit connect, P_0' is the probability that none connect, and the prime indicates a \triangle - \triangle -dual system. The shaded triangular units can contain any collection of bonds, including correlated bonds which can mimic site percolation, connecting the three vertices.

If, for example, the triangular unit is simply a triangle of three bonds, each occupied with probability p, then $P'_0 = q^3$ and $P'_3 = p^3 + 3p^2q$, where q = 1 - p, and (1) yields the bond criticality condition for the triangular lattice as $q^3 = p^3 + 3p^2q$ which has the solution

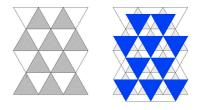


FIG. 1: \triangle - \triangle duality for lattices in simple triangular array. (left) Shaded triangles represent any collection of internal bonds. (right) Result of \triangle - \triangle transformation where blue (dark) triangles are the dual triangles, and form the same arrangement as on the left but rotated 180°.

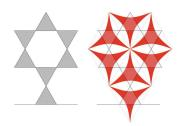


FIG. 2: (left) Shaded triangles in the generalized kagomé configuration. (right) Result of \triangle - \triangle transformation, showing that this system is not self dual.

 $p_c=2\sin\pi/18=0.34729636$ [22]. Likewise, taking a star of three bonds as the basic unit gives $P_0'=q^3+3q^2p$ and $P_3'=p^3$, and (1) yields $q^3+3q^2p=p^3$ or $p_c=1-2\sin\pi/18=0.65270365$ for the honeycomb lattice [22]. Eq. (1) has been applied to many other lattices that satisfy $\triangle-\triangle$ duality, including "martini" [6, 7, 15], bowtie [5, 23], and "stack-of-triangle" [20] lattices, to find exact p_c 's.

However, when \triangle - \triangle duality is not satisfied, then Eq. (1) cannot be used to find p_c . For example, the \triangle - \triangle transformation for the kagomé lattice is shown in Fig. 2, and it can be seen that, while the lattice can be broken up into non-touching shaded triangular units, the \triangle - \triangle transformation gives a different lattice altogether, and so the self-duality condition is not satisfied. Likewise, site percolation on the honeycomb lattice, which can be represented as bond percolation on the kagomé lattice with all three bonds correlated (see Fig. 3(a)), is also non-self-dual.

Nevertheless, for any system that can be broken up into identical disjoint isotropic triangular units, p_c must be determined by a unique condition that depends only upon the connections probabilities P_0 and P_3 of the triangular units. In this paper we consider lattices of the kagomé form, as shown in 4(d), and investigate the corresponding relation between P_3 and P_0 . The kagomé form includes several unsolved lattices of interest as discussed below. While we can't find exact thresholds for these

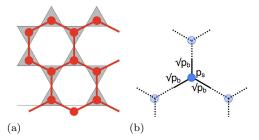


FIG. 3: (a) Site percolation on the honeycomb lattice (red) is equivalent to bond percolation on the kagomé lattice (shaded triangles) with all three bonds occupied, or all vacant. (b) Basic unit for analyzing site-bond percolation on the honeycomb lattice in the generalized kagomé framework.

lattices (indeed, they are likely insolvable), we can make very precise predictions on their values and unify their study.

First we consider the "double honeycomb" lattice, shown in Fig. 4(b), which is of the kagomé form and is the one exactly soluble lattice of this form. It can be constructed by replacing each bond of a honeycomb lattice (Fig. 4(a)) by two bonds in series, which implies that its p_c is the square root of the p_c for the honeycomb lattice:

$$p^* = \sqrt{1 - 2\sin\pi/18} = 0.80790076 \tag{2}$$

For this lattice, which we indicate by a star, we have

$$P_0^* = q^{*3} + 3q^{*2}p^* = 0.09652861$$
 (3)
 $P_3^* = p^{*3} = 0.52731977$ (4)

$$P_3^* = p^{\star 3} = 0.52731977 \tag{4}$$

where $q^* = 1 - p^*$. Note, Eq. (1) is far from being satisfied.

Next, generalizing the considerations in [4], we develop an approximate linear relation between P_3 and P_0 for all lattices of the kagomé form, that is exact at the point (P_0^*, P_3^*) . Consider the systems shown in Fig. 4. In (c) we replace all the up-stars of (b) with general shaded triangular units with a given net connectivity P_0 and P_3 . This produces a generalized "martini" configuration, which falls under the general triangular class of Fig. 1, with connectivities (as follows from the diagram in (c)):

$$P_0' = P_0 + 3P_2(q^{\star 2} + 2q^{\star}p^{\star}) + P_3(q^{\star 3} + 3q^{\star 2}p^{\star})$$

$$P_3' = P_3p^{\star 3}$$
 (5)

Eq. (1) then yields the exact criticality condition for system(c):

$$P_3 = P_3^* + b(P_0 - P_0^*) \tag{6}$$

where $b = 1/(2 - p^*) = 0.83885634$. As a final step, we hypothesize that Eq. (6) represents an approximation to p_c of the "full" kagomé system with both up and down triangles shown in Fig. 4(d). The justification is that in going from (a) to (b), we replaced one set of stars by

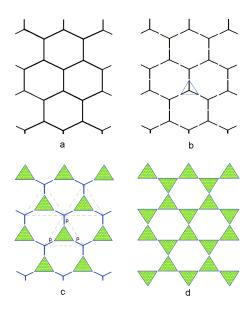


FIG. 4: Steps in the derivation of the linear relation Eq. (6): (a) the honeycomb lattice, (b) double-honeycomb forms a kagomé class of lattice, (c) all up-stars replaced by triangular units, forming martini configuration satisfying $\triangle - \triangle$ duality, (d) remaining stars replaced by triangular units, forming the kagomé configuration.

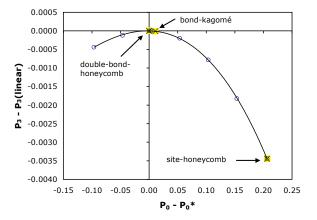


FIG. 5: Plot of $P_3 - [P_3^* + b(P_0 - P_0^*)]$ vs. $P_0 - P_0^*$ using data of Table II, showing deviations from Eq. (6). Points are numerical data, and the curve is a plot of Eq. (9). The locations of some specific systems are also shown.

shaded triangles satisfying (6), and the system remained at criticality. Now we replace the second identical set of stars by the same shaded triangles, and we expect that the system remains close to criticality.

In Table I we compare the predictions of the linear relation (6) with the numerical results for several systems. The $p_c(\text{linear})$ estimates are found by putting the corresponding expressions for P_0 and P_3 into Eq. (6) and

1 1/ 1 1	1, -,		01-(,		
system	$p_c(\text{linear})^a$	$p_c(\mathrm{cubic})^b$	$p_c(\text{numerical})$	P_0	P_2	P_3
double honeycomb	0.80790076	_	_	0.09652861	0.12538387	0.52731977
$(3,12^2)$	0.74042118^c	0.74042081	$0.74042195(80)^e$	0.10045606	0.12297685	0.53061341
kagomé	$0.52440877^{c,d}$	0.52440516	$0.52440499(2)^f$	0.10757501	0.11861544	0.53657867
honeycomb (site)	0.69891402	0.69702981	$0.69704024(4)^f$	0.30297019	0	0.69702981
∞ subnet	_	_	$0.628961(2)^g$	0.09652861	0.12538387	0.52731977
subnet 4	0.62536437	0.62536431	$0.625365(3)^g$	0.09823481	0.12433811	0.52875085
subnet 3	0.61933204	0.61933180	$0.6193296(10)^g$	0.10016607	0.12315455	0.53037028
subnet 2	0.60086322	0.60086202	$0.6008624(10)^g$	0.10402522	0.12078995	0.53360494

TABLE I: Results of p_c and P_0 , P_2 and P_3 for various system. ^aDetermined by Eq. (6), ^bdetermined by Eq. (9), ^cRef. [4], ^dRef. [24], ^eRef. [9], ^fRef. [14], ^gthis work. P_0 , P_2 and P_3 are calculated using p_c (cubic).

solving numerically for p. For the kagomé lattice, we use

$$P_0 = q^3, \qquad P_3 = p^3 + 3p^2q \ .$$
 (7)

For the $(3, 12^2)$ -lattice (shown for example in Ref. [4]) we use

$$P_0 = 1 - 3p^2 - 3p^3 + 6p^{7/2} + 3p^4 - 4p^{9/2} P_3 = 3p^{7/2} - 2p^{9/2}.$$
 (8)

For site percolation on the honeycomb lattice, $p_c = P_3 = 1 - P_0$, and Eq. (6) yields explicitly $p_c = 1/[p^{*2}(3 - p^*)] = 0.69891402$. The agreement between $p_c(\text{linear})$ and numerical results is especially good for systems where P_0 is near P_0^* .

To test the behavior of $P_3(P_0)$ over a more complete range of values, we carried out new simulations using the gradient percolation method [25, 26] on a general kagomé systems. We fixed $P_0 = 0, 0.5, 0.1, 0.15$, and 0.25 and allowed P_3 to vary linearly in the vertical direction, with the estimate of the critical value found as the fraction of P_3 -triangles in the frontier. We considered systems of different gradients and extrapolated the estimates to infinity to find the values of P_3 given in Table II.

In Fig. 5 we plot the difference between the measured P_3 and the predictions of Eq. (6) as a function of P_0 for these systems. The first derivative at $P_0 = P_0^*$ appears to be zero, which would imply that Eq. (6) represents the exact linear term in the behavior of P_3 vs. $P_0 - P_0^*$. The numerical data also suggests that (6) gives an upper bound for $P_3(P_0)$ for all P_0 . Fitting the data to a cubic equation, assuming that $P_3'(P_0^*) = b$ exactly, we find

$$P_3 = P_3^* + b(P_0 - P_0^*) + c(P_0 - P_0^*)^2 + d(P_0 - P_0^*)^3$$
 (9)

with c=-0.05987 and d=-0.1038. This curve fits all the data points P_3 within $\pm 10^{-5}$. The results of using this equation to predict p_c are shown in Table I under the heading "cubic", and all are within the expected error of about $\pm 10^{-5}$, and more accurate as P_0 approaches P_0^{\star} . For the kagomé case, our prediction $p_c=0.52440516$ compares favorably to the recent precise result 0.52440499(2) of Ref. [14] (which appeared after our analysis was complete) and the previous value 0.5244053(3) [27].

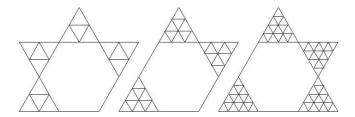


FIG. 6: Lattices with subnets 2, 3 and 4 (left to right)

We next apply our general relation for P_3 vs. P_0 to get very accurate p_c 's for a class of lattices in which each triangle of the kagomé arrangement contains a "stack-of-triangles" as shown in Fig. 6. In Ref. [20] the similar stack-of-triangles were studied in a regular triangular arrangement, and explicit expressions for P_0 and P_3 were found by exact enumeration for these three subnets. We can use those same expressions to analyze the subnets on the kagomé lattice as well. For subnet 2, we have [20]

$$P_0 = q^9 + 9pq^8 + 33p^2q^7 + 54p^3q^6 + 21p^4q^5 + 3p^5q^4$$

$$P_3 = 9p^4q^5 + 57p^5q^4 + 63p^6q^3 + 33p^7q^2 + 9p^8q + p^9$$
(10)

with q = 1 - p. For subnets 3 and 4, see Ref. [20].

We insert these expressions for P_0 and P_3 into Eqs. (6) and (9) to find the linear and cubic estimates for p_c . The resulting values are shown in Table I, along with results of numerical simulations. For subnets 3 and 4, the predictions of (6) and especially (9) are expected to be very accurate, because P_0 is so close to P_0^* , and indeed the precision of the numerical simulations is not high enough to see the difference between these predictions and the actual values.

As seen in Table I, the quantities P_0 , P_2 and P_3 evidently approach the double-honeycomb values P_0^* , P_2^* and P_3^* as the mesh of the subnet gets finer. This is because the triangular units in the fine-mesh limit can be effectively represented by a star of three bonds, with the central site in this star representing the supercritical "infinite cluster" in the central region of the triangular units [20]. The set of these stars creates the double-honeycomb

TABLE II: Results of simulations for P_3 and $P_2 = (1 - P_0 - P_3)/3$ for general kagomé systems as a function of P_0 ; values are accurate to about 10^{-6} . These data are plotted in Fig. 5. Also shown are the equivalent site-bond probabilities p_s and p_b calculated from Eqs. (12). The third row is the double-honeycomb system and the final row represents site percolation on the honeycomb lattice [14].

P_0	P_2	P_3	p_b	p_s
0	0.1846972	0.4459084		
0.05	0.1539432	0.4881704		
0.0965286	0.1253839	0.5273198	0.6527036	1
0.1	0.1232560	0.5302320	0.6583497	0.9926153
0.15	0.0926739	0.5719784	0.7405771	0.8974788
0.2	0.0622208	0.6133375	0.8242773	0.8195766
0.25	0.0319205	0.6542385	0.9091230	0.7547482
0.3029598	0	0.6970402	1	0.6970402

lattice, so the P_i are the same as the double-honeycomb values. Furthermore, the probability $P_{\infty,\text{corner}}$ of connecting from a corner to the central infinite cluster at criticality must be identical to the double-honeycomb bond threshold, p^* . Thus, we can find p_c for the infinite net by running simulations of growing clusters from the corner of a single large triangular system, and adjusting p until $P_{\infty,\text{corner}}(p) = p^*$. This yields $p_c(\infty) = 0.628961(2)$.

Finally, we note that a realization of the general kagomé system for $P_0 \geq P_0^*$ is given by site-bond percolation on the honeycomb lattice, as represented in Fig. 3(a). For the site-bond basic unit of Fig. 3(b), we have

$$P_0 = 1 - p_s + p_s [(1 - \sqrt{p_b})^3 + 3(1 - \sqrt{p_b})^2 \sqrt{p_b}]$$

$$P_3 = p_s p_b^{3/2}$$
(11)

which can be inverted to yield:

$$p_b = \left(\frac{3P_3}{2P_3 - P_0 + 1}\right)^2 , \qquad p_s = P_3/p_b^{3/2}$$
 (12)

In Table II, we list the values of p_b and p_s that correspond to the measured values of $P_3(P_0)$. We can also put Eq. (11) into Eq. (6) and simplify using Eqs. (3) and (4) to find an approximate expression for the critical line on the p_s - p_b plane:

$$p_s = \frac{p^{*2}}{p_b(1 - B(\sqrt{p_b} - p^*))}$$
 (13)

where $B = p^*/(3 - p^{*2})$. We can improve upon this relation by using the cubic function of $P_3(P_0)$ given in Eq. (9); this adds the additional terms $C(\sqrt{p_b} - p^*)^2 + D(\sqrt{p_b} - p^*)^3$ to the above formula, where $C = 9p^{*2}(2 - p^*)^3/(3 - p^{*2})^3c = -0.0460682$ and D = -0.01681.

In conclusion, we have shown how the notion of a unique relation between P_3 and P_0 , first studied in the context of self-dual systems [6, 21], extends to the non-self-dual kagomé configuration. The approximate linear

expression we found, Eq. (6), appears to be exact to first order, and the simulation results shown in Fig. 5 suggest that that expression provides upper bounds to p_c for these systems. We conjecture that this is indeed the case. The numerically refined cubic relation of Eq. 9 allows very accurate thresholds to be predicted for a wide variety of systems, and an explicit expression for the criticality condition of site-bond percolation on the honeycomb lattice to be written.

This work was supported in part by the U. S. National Science Foundation Grant No. DMS-0553487.

- * Electronic address: rziff@umich.edu
- † Electronic address: ghbright@umich.edu
- D. Stauffer and A. Aharony, Introduction to Percolation Theory (Taylor and Francis, London, 1994), 2nd ed.
- [2] G. Kondrat, Phys. Rev. E 78, 011101 (2008).
- [3] O. Riordan and M. Walters, Phys. Rev. E 76, 011110 (2007).
- [4] C. R. Scullard and R. M. Ziff, Phys. Rev. E 73, 045102(R) (2006).
- [5] R. M. Ziff and C. R. Scullard, J. Phys. A 39, 15083 (2006).
- [6] R. M. Ziff, Phys. Rev. E **73**, 016134 (2006).
- [7] C. R. Scullard, Phys. Rev. E 73, 016107 (2006).
- [8] C. R. Scullard and R. M. Ziff, Phys. Rev. Lett. 100, 185701 (2008).
- [9] R. Parviainen, J. Phys. A 40, 9253 (2007).
- [10] J. A. Quintanilla and R. M. Ziff, Phys. Rev. E 76, 051115 (2007).
- [11] R. Neher, K. Mecke, and H. Wagner, J. Stat. Mech.: Th. Exp. 2008, P01011 (2008).
- [12] N. Johner, C. Grimaldi, I. Balberg, and P. Ryser, Phys. Rev. B 77, 174204 (2008).
- [13] M. Ambrozic, Eur. Phys. J. Appl. Phys. 41, 121 (2008).
- [14] X. Feng, Y. Deng, and H. W. J. Blöte, Phys. Rev. E 78, 031136 (2008).
- [15] F. Y. Wu, Phys. Rev. Lett. 96, 090602 (2006).
- [16] M. Majewski and K. Malarz, Acta Physica Polonica B 38, 2191 (2007).
- [17] N. Wagner, I. Balberg, and D. Klein, Phys. Rev. E 74, 011127 (2006).
- [18] Y. Tarasevich and V. Cherkasova, Eur. Phys. J. B 60, 97 (2007).
- [19] W. D. May and J. C. Wierman, Combin. Probab. Comput. 14, 549 (2005).
- [20] A. Haji-Akbari and R. M. Ziff, to be published (2008).
- [21] L. Chayes and H. K. Lei, J. Stat. Phys. 122, 647 (2006).
- [22] M. F. Sykes and J. W. Essam, J. Math. Phys. 5, 1117 (1964).
- [23] J. C. Wierman, J. Phys. A 17, 1525 (1984).
- [24] M. Hori and K. Kitahara, in Statphys 22 Conf. (2004), URL www.physics.iisc.ernet.in/~statphys22/.
- [25] M. Rosso, J. F. Gouyet, and B. Sapoval, Phys. Rev. B 32, 6053 (1985).
- [26] R. M. Ziff and B. Sapoval, J. Phys. A 19, L1169 (1986).
- [27] R. M. Ziff and P. N. Suding, J. Phys. A 15, 5351 (1997).