Unveiling the nature of INTEGRAL objects through optical spectroscopy*

VII. Identification of 20 Galactic and extragalactic hard X-ray sources

N. Masetti¹, P. Parisi^{1,2}, E. Palazzi¹, E. Jiménez-Bailón³, L. Morelli⁴, V. Chavushyan⁵, E. Mason⁶, V.A. McBride⁷, L. Bassani¹, A. Bazzano⁸, A.J. Bird⁷, A.J. Dean⁷, G. Galaz⁹, N. Gehrels¹⁰, R. Landi¹, A. Malizia¹, D. Minniti^{9,11}, F. Schiavone¹, J.B. Stephen¹ and P. Ubertini⁸

- ¹ INAF Istituto di Astrofisica Spaziale e Fisica Cosmica di Bologna, Via Gobetti 101, I-40129 Bologna, Italy
- ² Dipartimento di Astronomia, Università di Bologna, Via Ranzani 1, I-40127 Bologna, Italy
- ³ Instituto de Astronomía, Universidad Nacional Autónoma de México, Apartado Postal 70-264, 04510 México D.F., México
- ⁴ Dipartimento di Astronomia, Università di Padova, Vicolo dell'Osservatorio 3, I-35122 Padua, Italy
- ⁵ Instituto Nacional de Astrofísica, Óptica y Electrónica, Apartado Postal 51-216, 72000 Puebla, México
- ⁶ European Southern Observatory, Alonso de Cordova 3107, Vitacura, Santiago, Chile
- School of Physics & Astronomy, University of Southampton, Southampton, Hampshire, SO17 1BJ, United Kingdom
- ⁸ INAF Istituto di Astrofisica Spaziale e Fisica Cosmica di Roma, Via Fosso del Cavaliere 100, I-00133 Rome, Italy
- ⁹ Departamento de Astronomía y Astrofísica, Pontificia Universidad Católica de Chile, Casilla 306, Santiago 22, Chile
- NASA/Goddard Space Flight Center, Greenbelt, MD 20771, USA
 Specola Vaticana, V-00120 Città del Vaticano

Received 10 November 2008; accepted 19 November 2008

ABSTRACT

Within the framework of our program of assessment of the nature of unidentified or poorly known INTEGRAL sources, we present here spectroscopy of optical objects, selected through positional cross-correlation with soft X–ray detections (afforded with satellites such as Swift, ROSAT, Chandra and/or XMM-Newton) as putative counterparts of hard X–ray sources detected with the IBIS instrument onboard INTEGRAL. Using 6 telescopes of various sizes and archival data from two on-line spectroscopic surveys we are able to identify, either for the first time or independent of other groups, the nature of 20 INTEGRAL hard X–ray sources. Our results indicate that: 11 of these objects are active galactic nuclei (AGNs) at redshifts between 0.014 and 0.978, 7 of which display broad emission lines, 2 show narrow emission lines only, and 2 have unremarkable or no emission lines (thus are likely Compton thick AGNs); 5 are cataclysmic variables (CVs), 4 of which are (possibly magnetic) dwarf novae and one is a symbiotic star; and 4 are Galactic X–ray binaries (3 with high-mass companions and one with a low-mass secondary). It is thus again found that the majority of these sources are AGNs or magnetic CVs, confirming our previous findings. When possible, the main physical parameters for these hard X–ray sources are also computed using the multiwavelength information available in the literature. These identifications support the importance of INTEGRAL in the study of the hard X–ray spectrum of all classes of X–ray emitting objects, and the effectiveness of a strategy of multi-catalogue cross-correlation plus optical spectroscopy to securely pinpoint the actual nature of unidentified hard X–ray sources.

Key words. Galaxies: Seyfert — quasars: emission lines — X–rays: binaries — Stars: novae, cataclysmic variables — Techniques: spectroscopic — X–rays: individuals

Send offprint requests to: N. Masetti (masetti@iasfbo.inaf.it)

1. Introduction

One of the fundamental aims of the *INTEGRAL* mission (Winkler et al. 2003) is the census of the whole sky in the hard X-ray band above 20 keV. This makes use of the unique imaging capability of the IBIS instrument (Ubertini et al. 2003) which allows the detection of sources at the mCrab level with a typical localization accuracy of less than 5 arcmin (Gros et al. 2003).

The IBIS surveys secured the detection of extragalactic sources in the so-called 'Zone of Avoidance', which hampers observations in soft X-rays along the Galactic Plane due to the presence of gas and dust. Moreover, these surveys are expanding our knowledge about Galactic X-ray

^{*} Based on observations collected at the following observatories: Cerro Tololo Interamerican Observatory (Chile); Observatorio del Roque de los Muchachos of the Instituto de Astrofísica de Canarias (Canary Islands, Spain); ESO (La Silla, Chile) under programme 079.A-0171(A); Astronomical Observatory of Bologna in Loiano (Italy); Observatorio Astronómico Nacional (San Pedro Mártir, México); Anglo-Australian Observatory (Siding Spring, Australia); Apache Point Observatory (New Mexico, USA).

binaries, by showing the existence of a new class of heavily absorbed supergiant massive X-ray binaries (first suggested by Revnivtsev et al. 2003), by allowing the discovery and the study of supergiant fast X-ray transients (e.g., Sguera et al. 2006; Leyder et al. 2007; Sidoli et al. 2008), by doubling the number of known high-mass X-ray binaries (HMXBs; see Walter 2007), and by detecting a substantial number of new magnetic cataclysmic variables (CVs; e.g., Barlow et al. 2006; Bonnet-Bidaud et al. 2007; Landi et al. 2008a).

Up to now, IBIS has detected more than 500 sources at hard X-rays between 20 and 100 keV (see e.g., Bird et al. 2007; Krivonos et al. 2007; see also Bodaghee et al. 2007). If we consider the most complete compilation of IBIS sources available (Bodaghee et al. 2007; see also Bird et al. 2007), one can see that most of these sources are active galactic nuclei (AGNs, 33% of the total number of detected objects) followed by known Galactic X-ray binaries (32%) and CVs (4.5%). However, a large number of the remaining objects (26% of all IBIS detections, according to Bodaghee et al. 2007) has no obvious counterpart at other wavelengths and therefore cannot immediately be associated with any known class of high-energy emitting objects. The multiwavelength study of these unidentified sources is thus critical to determine their nature.

Therefore, in 2004 we started a multisite observational campaign devoted to the identification of these unidentified objects through optical spectroscopy (see Masetti et al. 2004, 2006a,b,c,d, 2008a; hereafter Papers I-VI). Our results showed that about half of these objects are nearby ($z \lesssim 0.1$) AGNs (Papers I-VI), while a non-negligible fraction ($\sim 15\%$) of objects belongs to the class of magnetic CVs (Paper VI and references therein). The results of this identification program, along with those obtained by other groups, are collected as a service to the scientific community on a web page¹ reporting information on INTEGRAL sources identified via optical or near-infrared (NIR) observations.

Continuing our effort to reveal the real nature of INTEGRAL sources, we present here optical spectroscopy of 20 objects that were detected by IBIS but are still unidentified, unclassified or poorly studied. The data reported here were obtained at 6 different telescopes around the world, or retrieved from two public spectroscopic archives.

A thorough description of the approach to the sample selection is reported in Papers I-VI, so we refer the reader to these papers for details on the procedure and caveats thereof. Here we simply state that all of the optical counterparts to the IBIS sources studied in this paper are positionally associated with a soft X–ray object detected with ROSAT (Voges et al. 1999; ROSAT Team 2000), $Swift/XRT^2$ (Malizia et al. 2007; Landi et al. 2007a,b, 2008b,c,d,e; Revnivtsev et al. 2007; Rodriguez et al. 2008; Chandra (Jonker & Kuiper 2007; Sazonov et al. 2008; Tomsick et al. 2008a,b), and/or XMM-Newton (Saxton et al. 2008; Watson et al. 2008; Ibarra et al. 2008a,b) within the corresponding INTEGRAL error circle (Bird et al. 2007; Krivonos et al. 2007; Sazonov et al. 2008).

We remark that this approach is highly effective, as we have already successfully identified more than 80 selected targets (see Papers I-VI; Masetti et al. 2007, 2008b).

For the high-energy sources with more than one optical candidate, we spectroscopically observed all objects with magnitude $R\lesssim 18$ within the corresponding soft X-ray arcsec-sized error circle. However, in the following we will report only on their firm or likely optical counterparts, recognized via their peculiar spectral features (basically, the presence of emission lines). All other candidates were excluded because their spectra did not show any peculiarity (in general they are recognized as Galactic stars) and will not be considered further.

We note that we included in our list of objects the hard X-ray source IGR J12415-5750, which is reported as a Seyfert 2 AGN in Bird et al. (2007) but for which no optical spectrum is available in the literature (Winter et al. 2008). We also considered IGR J19267+1325, which has a soft X-ray source close to (but formally outside of) its 90% IBIS error circle; it can nevertheless be considered the likely soft X-ray counterpart of this *INTEGRAL* source on the basis of X-ray spectral comparisons (Tomsick et al. 2008b).

In our final sample of sources we also included the *INTEGRAL* objects mentioned by Negueruela et al. (2007), Bikmaev et al. (2008a,b), Revnivtsev et al. (2008) and Steeghs et al. (2008). These objects, although already identified elsewhere, still have fragmentary longer-wavelength information, or were independently studied by us before their identification was announced. Our observations are thus meant to confirm their nature and to improve their classification and known information.

Figures 1 and 2 report the optical finding charts of the 20 sources of the selected sample. The corresponding optical counterparts are indicated with tick marks. The list of identified *INTEGRAL* sources is reported in Table 1 (which we thoroughly describe in the next section).

The outline of the rest of the paper is the following: in Sect. 2 a description of the observations and of the employed telescopes is given. Sect. 3 reports and discusses the results, divided into three broad classes of sources (CVs, X-ray binaries and AGNs), together with an update of the statistical outline of the identifications of INTEGRAL sources obtained until now. Conclusions are drawn in Sect. 4. In this work, if not otherwise stated, errors and limits are reported at 1σ and 3σ confidence levels, respectively.


2. Optical spectroscopy

As in the case of Paper VI, the data presented in this paper were collected in the course of a campaign that involved observations at the following telescopes in the past 2 years:

- the 1.5m at the Cerro Tololo Interamerican Observatory (CTIO), Chile;
- the 1.52m "Cassini" telescope of the Astronomical Observatory of Bologna, in Loiano, Italy;
- the 2.1m telescope of the Observatorio Astronómico Nacional in San Pedro Martir, México,
- the 3.6m telescope at the ESO-La Silla Observatory, Chile:
- the 3.58m "Telescopio Nazionale Galileo" (TNG) and the 4.2m "William Herschel Telescope" (WHT) at the Roque de Los Muchachos Observatory in La Palma, Spain.

¹ http://www.iasfbo.inaf.it/extras/IGR/main.html

² XRT archival data are freely available at http://www.asdc.asi.it/



vey. In all cases, north is up and east to the left.




Fig. 2. As Fig. 1, but for the fields of IGR J11435-6109, 1ES 1210-646, IGR J12415-5750, IGR J16426+6536, IGR J17404-3655, IGR J18173-2509, IGR J18249-3243, IGR J18308-1232, IGR J19267+1325 and IGR J21347+4737. The field of IGR J18173-2509 is $3'\times3'$ in size and was obtained at the ESO 3.6m telescope using EFOSC2 and the R filter.

Table 1. Log of the spectroscopic observations presented in this paper (see text for details). If not otherwise indicated, source coordinates are extracted from the 2MASS catalogue and have an accuracy better than 0.1.

(1) Object	(2) RA (J2000)	(3) Dec (J2000)	(4) Telescope+instrument	$\lambda \text{ range } (A)$	(6) Disp. (Å/pix)	(7) UT Date & Time at mid-exposure	(8) Exposure time (s)
IGR J00333+6122 Swift J0216.3+5128 IGR J02466-4222 IGR J02524-0829 IGR J05270-6631	$00:33:18.34$ $02:16:26.73^{\dagger}$ $02:46:37.03$ $02:52:23.39$ $05:26:14.45^{\dagger}$	+61:27:43.3 $+51:25:25.1^{\dagger}$ -42:22:01.5 -08:30:37.5 $-66:30:45.0^{\dagger}$	WHT+ISIS WHT+ISIS AAT+6dF SDSS+CCD Spc. 3.6m+EFOSC	5050-10300 5050-10300 3900-7600 3800-9200 3685-9315	1.8 1.8 1.6 1.0 2.8	05 Jan 2008, 22:51 06 Jan 2008, 00:30 30 Aug 2003, 18:06 23 Dec 2000, 04:07 02 Jan 2008, 06:19	2×1000 2×1800 $1200 + 600$ 2700 900
IGR J08390-4833 IGR J09025-6814 IGR J09253+6929 IGR J10147-6354	08:38:49.11 09:02:39.46 09:25:47.56 10:14:15.55	-48:31:24.8 $-68:13:36.6$ $+69:27:53.6$ $-63:51:50.1$	CTIO 1.5m+RC Spec. CTIO 1.5m+RC Spec. Cassini+BFOSC 3.6m+EFOSC	3300-10500 3300-10500 3500-8700 3685-9315	5.7 5.7 4.0 2.8	04 Mar 2008, 05:19 19 Feb 2007, 06:11 29 Mar 2008, 21:13 02 Jan 2008, 06:44	2×1800 2×1800 2×1800 900
IGR J11098-6457 IGR J11435-6109 1ES 1210-646 IGR J12415-5750 IGR J16426+6536	11:09:47.79 11:44:00.30 12:13:14.79 12:41:25.74 16:43:04.07†	$-64:52:45.3$ $-61:07:36.5$ $-64:52:30.5$ $-57:50:03.5$ $+65:32:50.9\dagger$	CTIO 1.5m+RC Spec. CTIO 1.5m+RC Spec. CTIO 1.5m+RC Spec. CTIO 1.5m+RC Spec. TNG+DOLoRes	3300-10500 3300-10500 3300-10500 3300-10500 3800-8000	5.7 5.7 5.7 5.7 2.5	04 Mar 2008, 06:44 01 Jul 2008, 23:13 04 Mar 2008, 07:26 04 Mar 2008, 08:10 04 Feb 2008, 06:11	2×1200 2×1200 2×900 2×1200 2×900
IGR J17404-3655 IGR J18173-2509 IGR J18249-3243 IGR J18308-1232 IGR J19267+1325 IGR J21347+4737	17:40:26.86 18:17:22.3* 18:24:55.92 18:30:49.88† 19:26:27.00	-36:55:37.4 -25:08:43* -32:42:57.7 -12:32:18.7† +13:22:05.0	CTIO 1.5m+RC Spec. CTIO 1.5m+RC Spec. CTIO 1.5m+RC Spec. CTIO 1.5m+RC Spec. SPM 2.1m+B&C Spec. SPM 2.1m+B&C Spec. Cassini+BFOSC	3300-10500 3300-10500 3300-10500 3450-7650 3450-7650	5.7 5.7 5.7 4.0 4.0	02 Jul 2008, 05:36 02 Jul 2008, 04:04 04 Mar 2008, 09:21 29 Jun 2008, 07:49 30 Jun 2008, 06:15	2×2400 2×2400 2×2400 2×1200 3×2400 2×2400

^{†:} coordinates extracted from the USNO catalogues, having an accuracy of about 0".2 (Deutsch 1999; Assafin et al. 2001; Monet et al. 2003).

The spectroscopic data secured at these telescopes were optimally extracted (Horne 1986) and reduced following standard procedures using IRAF³. Calibration frames (flat fields and bias) were taken on the day preceeding or following the observing night. The wavelength calibration was obtained using lamps acquired soon after each on-target spectroscopic acquisiton; uncertainty on this calibration was $\sim\!0.5$ Å for all cases: this was checked using the positions of background night sky lines. Flux calibration was performed using catalogued spectrophotometric standards.

Further spectra were retrieved from two different astronomical archives: the Sloan Digitized Sky Survey⁴ (SDSS, Adelman-McCarthy et al. 2007) archive, and the Six-degree Field Galaxy Survey⁵ (6dFGS) archive (Jones et al. 2004). As the 6dFGS archive provides spectra which are not calibrated in flux, we used the optical photometric information in Jones et al. (2005) to calibrate the 6dFGS data presented here.

We report in Table 1 the detailed log of observations. We list in column 1 the name of the observed INTEGRAL sources. In columns 2 and 3 we give the object coordinates, extracted from the 2MASS catalogue (with an accuracy of $\leq 0.1^{\circ}$ 1, according to Skrutskie et al. 2006), from the USNO catalogues (with uncertainties of about 0.1° 2: Deutsch 1999; Assafin et al. 2001; Monet et al. 2003), or from the DSS-II-Red astrometry (which has a precision of $\sim 1.1^{\circ}$ 1). In column 4 we report the telescope and the instrument used for the observations. The characteristics of each spectrograph are presented in columns 5 and 6. Column 7 provides the observation date and the UT time at mid-exposure, while

column 8 reports the exposure times and the number of observations of each source.

As a complement to the information on the putative counterpart of IGR J18173–2509, we analyzed an optical R-band frame acquired with the ESO 3.6m telescope plus EFOSC2 on 21 June 2007 (start time: 07:28 UT; duration: 20 s) under a seeing of 1.0; the 2×2-rebinned CCD of EFOSC2 secured a plate scale of 0.31/pix, and a useful field of 5.2×5.2 .

This imaging frame was corrected for bias and flatfield in the usual fashion and was calibrated using nearby USNO-A2.0 6 stars. Simple aperture photometry, within the MIDAS 7 package, was then used to measure the Rband magnitude of the putative optical counterpart of IGR J18173-2509.

3. Results

Here we present the results of our spectroscopic campaign described in Sect. 2. The optical magnitudes quoted below, if not otherwise stated, are extracted from the USNO-A2.0 catalogue.

As done in Papers I-VI, we describe here the identification and classification criteria for the optical spectra of the sources considered in this work.

In order to infer the reddening along the line of sight of Galactic sources, when possible, we considered an intrinsic H_{α}/H_{β} line ratio of 2.86 (Osterbrock 1989) and we determined the corresponding colour excess, using the Galactic extinction law of Cardelli et al. (1989), from the comparison between the intrinsic line ratio and the measured one.

To derive the distance of the compact Galactic X-ray sources of our sample, in the case of CVs we assumed an

^{*:} coordinates extracted from the DSS-II-Red frames, having an accuracy of $\sim 1^{\prime\prime}$.

³ IRAF is the Image Reduction and Analysis Facility made available to the astronomical community by the National Optical Astronomy Observatories, which are operated by AURA, Inc., under contract with the U.S. National Science Foundation. It is available at http://iraf.noao.edu/

⁴ http://www.sdss.org/

⁵ http://www.aao.gov.au/local/www/6df/

⁶ available at

http://archive.eso.org/skycat/servers/usnoa/

⁷ http://www.eso.org/projects/esomidas

absolute magnitude $M_V \sim 9$ and an intrinsic color index $(V-R)_0 \sim 0$ mag (Warner 1995), whereas for HMXBs, when applicable, we used the intrinsic stellar color indices and absolute magnitudes as reported in Lang (1992) and Wegner (1994). For the single low-mass X-ray binary (LMXB) of our sample, we considered $(V-R)_0 \sim 0 \sim M_R$ (e.g., van Paradijs & McClintock 1995).

For the emission-line AGN classification, we used the criteria of Veilleux & Osterbrock (1987) and the line ratio diagnostics of Ho et al. (1993, 1997) and of Kauffmann et al. (2003); moreover, for the subclass assignation of Seyfert 1 nuclei, we used the $H_{\beta}/[O~\text{III}]\lambda5007$ line flux ratio criterion described in Winkler (1992).

The spectra of the galaxies shown here were not corrected for starlight contamination (see, e.g., Ho et al. 1993, 1997) given the limited S/N and the spectral resolution. We do not consider that this will affect any of our main results and conclusions.

In the following we consider a cosmology with $H_0=65~{\rm km~s^{-1}~Mpc^{-1}},\,\Omega_{\Lambda}=0.7$ and $\Omega_{\rm m}=0.3$; the luminosity distances of the extragalactic objects reported in this paper are computed with these parameters using the Cosmology Calculator of Wright (2006). Moreover, when not explicitly stated otherwise, for our X–ray flux estimates we will assume a Crab-like spectrum except for the XMM-Newton sources, for which we considered the 0.2–12 keV flux reported in Saxton et al. (2008) or Watson et al. (2008). We also remark that the results presented here supersede the preliminary ones reported in Masetti et al. (2008c) and in Parisi et al. (2008a,b,c,d).

As in Papers IV-VI, the next subsections will deal with the object identifications by dividing them into three broad classes (CVs, X–ray Binaries and AGNs) ordered according to their increasing distance from Earth.

3.1. CVs

We identify 4 objects of our sample (IGR J08390-4833. J18173-2509, IGR J18308 - 1232and J19267+1325) as dwarf nova CVs because of the characteristics of their optical spectra (Fig. 3). All of them show Balmer emission lines up to at least H_{γ} , as well as He I and He II lines in emission. All of the detected lines are consistent with being at z=0, indicating that these objects lie within our Galaxy. In addition, source IGR J11098-6457 is identified as a symbiotic star given its optical spectral continuum, which shows the typical features of a red giant star with superimposed H_{α} and H_{β} emissions, again at z = 0 (Fig. 3, lower left panel). Our R-band photometry of the counterpart of IGR J18173-2509, described in Sect. 2, yields a magnitude $R = 17.2 \pm 0.1$.

The main spectral features of these objects, and the main astrophysical parameters which can be inferred from the available optical and X-ray observational data, are given in Table 2. The X-ray luminosities listed in this Table for the various objects were computed using the fluxes reported in Voges et al. (1999), White et al. (2000), Bird et al. (2007), Landi et al. (2007b, 2008c,d), Sazonov et al. (2008b), Ibarra et al. (2008a,b) and Tomsick et al. (2008b).

In the spectra of the sources identified here as dwarf nova CVs the He II λ 4686/H $_{\beta}$ equivalent width (EW) ratio is \gtrsim 0.5 and the EWs of He II and H $_{\beta}$ are around (or larger than) 10 Å: this indicates that these sources are quite likely

magnetic CVs belonging to the Intermediate Polar (IP) subclass (see Warner 1995 and references therein). Indeed, for IGR J08390-4833 and IGR J19267+1325, Sazonov et al. (2008) and Evans et al. (2008), respectively, confirmed this hypothesis by measuring the likely spin period of the white dwarf (WD) harboured in these systems.

Our findings are consistent with the results reported in Revnivtsev et al. (2008) and Steeghs et al. (2008), thus confirming their identification of IGR J08390–4833 and IGR J19267+1325, respectively, as magnetic dwarf nova CVs. For the latter object, however, we measure an H_{α} EW which is a factor of \sim 2 lower than the value reported by Steeghs et al. (2008), obtained from a spectrum acquired about one year before ours; this long-term emission line variability is however not unusual for IP CVs (e.g., Warner 1995).

For the case of IGR J11098-6457, using the Bruzual-Persson-Gunn-Stryker⁸ (Gunn & Stryker 1983) and Jacoby-Hunter-Christian⁹ (Jacoby et al. 1984) spectroscopy atlases, we constrain the spectral type of its optical counterpart to be M2 III. We also note a possible excess on the blue side of the optical continuum, which is a common feature in symbiotic stars.

From this spectral information, assuming colours and absolute V magnitude of a M2 III star (Ducati et al. 2001; Lang 1992) and considering the measured Balmer line ratio, we obtain a distance of $\sim\!20$ kpc for the source, which would place it well beyond the Carina arm of the Galaxy. This suggests that more absorption should occur along the line of sight and that this number should rather be used as an (admittedly loose) upper limit for the distance to this object. Indeed, if one assumes the total Galactic colour excess along the source line of sight, $E(B-V)_{\rm Gal}=1.042$ mag (Schlegel et al. 1998), we obtain a distance of $\sim\!5.2$ kpc to the source, which is well within the aforementioned Galactic arm.

We add that, as reported in Landi et al. (2008d), a further soft X-ray source is detected with Swift/XRT in the field of IGR J11098-6457, although formally outside of the IBIS error circle. While further investigation is needed to understand whether this is the actual soft X-ray counterpart of the INTEGRAL object, the Swift/XRT observation of Landi et al. (2008d) nevertheless indicates that X-ray activity up to 10 keV is produced by the symbiotic star identified here.

3.2. X-ray binaries

Four of the *INTEGRAL* sources selected here (IGR J11435–6109, 1ES 1210–646, IGR J17404–3655 and IGR J21347+4737) can be classified as Galactic X–ray binaries by their overall spectral appearance (see Fig. 4), which is typical of this class of objects (see e.g. Papers I-VI), with narrow Balmer and/or helium emission lines at a wavelength consistent with that of the laboratory restframe, superimposed on an intrinsically blue continuum.

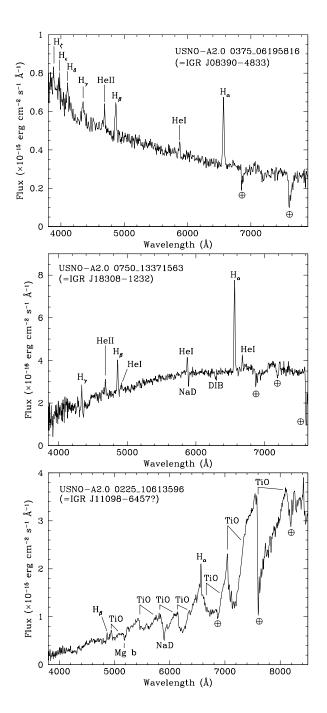
The spectral shape of all of these sources but IGR J21347+4737 appears however substantially reddened, implying the presence of interstellar dust along the line of sight. This is quite common in X-ray binaries detected

⁸ available at:

ftp://ftp.stsci.edu/cdbs/grid/bpgs/

available at:

ftp://ftp.stsci.edu/cdbs/grid/jacobi/



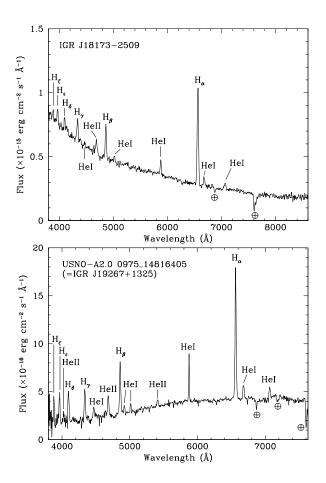


Fig. 3. Spectra (not corrected for the intervening Galactic absorption) of the optical counterparts of the CVs belonging to the sample of INTEGRAL sources presented in this paper: the 4 dwarf novae are reported in the upper and central panels, while the symbiotic star is shown in the lower left panel. For each spectrum the main spectral features are labeled. The symbol \oplus indicates atmospheric telluric absorption bands.

with INTEGRAL (e.g., Paper IV-VI) and indicates that these objects are relatively far from Earth. The confirmation of the presence of reddening along the line of sight towards these sources comes from either the observed H_{α}/H_{β} line ratio (see Table 3) or the observed optical colours. In all cases we indeed find a reddening compatible with the Galactic one along the line of sight of the object (Schlegel et al. 1998).

Three of the sources of our sample (IGR J11435–6109, 1ES 1210–646 and IGR J21347+4737) appear to be HMXBs due to the optical spectral features readily detected, and which point to a early-type star as the optical counterpart of these hard X–ray sources. These findings confirm the results of Negueruela et al. (2007) regarding IGR J11435–6109.

A word of caution should however be spent about the classification of 1ES 1210-646: although our optical spectroscopy excludes that this system is a magnetic dwarf nova as suggested by Revnivtsev et al. (2007) on the grounds of its Swift/XRT X-ray spectrum, the detection of an iron line at 6.7 keV reported by these authors is rarely seen in accreting compact objects (such as neutron stars and black holes) hosted in HMXBs (but see Ribó et al. 1999, Burderi et al. 2000, Paul et al. 2002 and Naik & Paul 2003 for detections of this line in HMXBs). However, the hypothesis of a WD as the accretor also has problems. The only case (to the best of our knowledge) of an X-ray binary composed of an early type star and a white dwarf, i.e. CI Cam (see e.g. Orlandini et al. 2000, Filippova et al. 2008, and references therein) shows a completely different behaviour,

Table 2. Synoptic table containing the main results concerning the 5 CVs (see Fig. 3) identified in the present sample of *INTEGRAL* sources.

Object	Н	I_{α}	Н	I_{β}	Не п	$\lambda 4686$	R	A_V	d	$L_{ m X}$
	EW	Flux	EW	Flux	$_{ m EW}$	Flux	mag	(mag)	(pc)	
IGR J08390-4833	27±3	8.6±0.8	8.7±0.9	4.1±0.4	5.2±0.8	2.6±0.4	16.6	~0	~330	0.46 (0.5–8) 0.99 (17–60)
IGR J11098-6457	5.2 ± 0.5	8.0 ± 0.8	3.6 ± 0.7	1.9 ± 0.4	< 2.0	<1.0	15.6	1.23	<20000	<33 (2–10) <6200 (20–100)
IGR J18173-2509	92±3	25.0±0.8	14.0±1.0	6.9 ± 0.5	7.0±1.0	3.6±0.5	17.2	0.73	~330	$\begin{array}{c} 0.35 0.49 \ (0.2 12) \\ 1.7 \ (2 10) \\ 2.1 \ (20 100) \end{array}$
IGR J18308-1232	21.9±1.1	7.7±0.4	8.5±0.9	2.2±0.2	3.9±0.9	9.3±2.0	17.0	0.67	~320	$\begin{array}{c} 0.32\ (0.212) \\ 0.060\ (0.242.0) \\ 1.8\ (20100) \end{array}$
IGR J19267+1325	63.6±1.9	26.9±0.8	45±3	11.8±0.8	22±2	5.3±0.5	17.8	~0	~580	$\begin{array}{c} 0.13 \ (0.1 - 2.4) \\ 4.0 \ (0.3 - 10) \\ 3.3 \ (2 - 10) \\ 4.0 \ (20 - 100) \end{array}$

Note: EWs are expressed in Å, line fluxes are in units of 10^{-15} erg cm⁻² s⁻¹, whereas X-ray luminosities are in units of 10^{32} erg s⁻¹ and the reference band (between brackets) is expressed in keV.

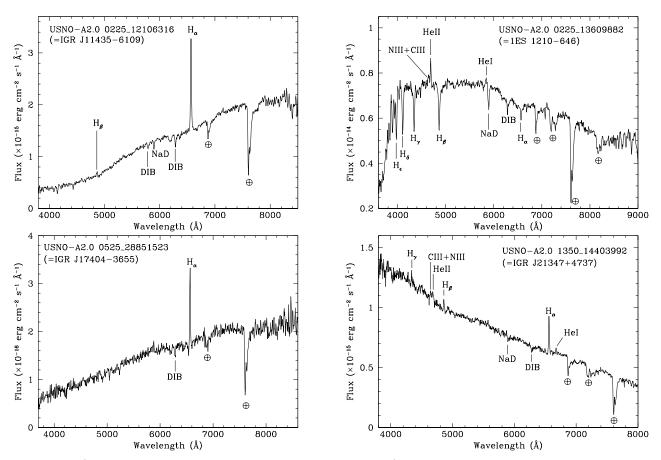


Fig. 4. Spectra (not corrected for the intervening Galactic absorption) of the optical counterparts of the X-ray binaries belonging to the sample of INTEGRAL sources presented in this paper. For each spectrum the main spectral features are labeled. The symbol \oplus indicates atmospheric telluric absorption bands.

both in terms of secondary star nature and persistent X–ray emission: indeed, CI Cam has a supergiant B[e] star as the optical companion (Hynes et al. 2002); moreover, its

low-level 2–10 keV luminosity (Boirin et al. 2002) is at least 2 orders of magnitude fainter than that of 1ES 1210–646 (see Table 3). Thus, we still suggest that this source is an

Table 3. Synoptic table containing the main results concerning the 4 X–ray binaries (see Fig. 4) identified or observed in the present sample of *INTEGRAL* sources.

Object	H_c	χ	Н	I_{β}	Не п	$\lambda 4686$	Optical	A_V	d	Spectral	$L_{ m X}$
	EW	Flux	EW	Flux	EW	Flux	mag.	(mag)	(kpc)	type	
IGR J11435-6109	25.8±1.3	39±2	3.5±1.1	2.2±0.7	<2.2	<1.2	16.43 ^a (V)	5.7	~8.6	B2 III or B0 V	2.5 (0.16–3.5) 8.2 (0.3–10) 16 (20–100)
1ES 1210-646	in abs.	in abs.	in abs.	in abs.	2.8±0.3	21±2	13.9 (R)	3.3	~2.8	B5 V	$1.9 \ (0.16-3.5) \\ 64 \ (1-8) \\ 12 \ (2-10) \\ 1.0 \ (20-100)$
IGR J17404-3655	14.2 ± 0.14	2.5 ± 0.3	<9	< 0.9	<6	< 0.6	17.3 (R)	3.1	~9.1	_	12 (2–10) 13 (20–100)
IGR J21347+4737	8.1±0.6	5.1 ± 0.4	1.2 ± 0.2	1.2 ± 0.2	1.6 ± 0.4	1.7 ± 0.4	$14.2 \; (R)$	2.2	\sim 5.8	B3 V	0.08 (0.5–8) 6.0 (20–100)

Note: EWs are expressed in Å, line fluxes are in units of 10^{-15} erg cm⁻² s⁻¹, whereas X-ray luminosities are in units of 10^{34} erg s⁻¹ and the reference band (between brackets) is expressed in keV.

^a: from Negueruela et al. (2007)

HMXB, although with peculiarities which certainly deserve further multiwavelength studies.

We can instead rule out an HMXB nature for IGR J17404—3655 because its optical magnitudes do not fit any star of early spectral type, not even if absorption along the line of sight is considered (see Table 3). It also does not show features of a red giant star (as, for instance, in the case of IGR J11098—6457); rather, its reddened spectrum suggests that it is actually substantially absorbed by the Galactic dust, indicating that this object lies far from Earth. Besides, its emission-line spectral appearance is quite different from that of dwarf nova CVs in Fig. 3. Because of all this, we can exclude that it is a CV. We thus identify this hard X–ray source as an LMXB.

Table 3 collects the relevant optical spectral information on these 4 sources, along with their main parameters inferred from the available X–ray and optical data. X–ray luminosities in Table 3 were calculated using the fluxes in Forman et al. (1978), Elvis et al. (1992), Thompson et al. (1998), Reynolds et al. (1999), Bird et al. (2007), Landi et al. (2008e), Sazonov et al. (2008) and Tomsick et al. (2008a).

For the HMXBs detected in our sample we obtained the constraints for distance, reddening, spectral type and X–ray luminosity shown in Table 3 by considering the absolute magnitudes of early-type stars and by applying the method described in Paper III for the classification of source 2RXP J130159.6–635806. Given the information on the optical magnitudes and the line-of-sight reddening (see Table 3), we can state that none of these 3 objects hosts a blue supergiant as a secondary star, as this would place them far outside of the Galaxy.

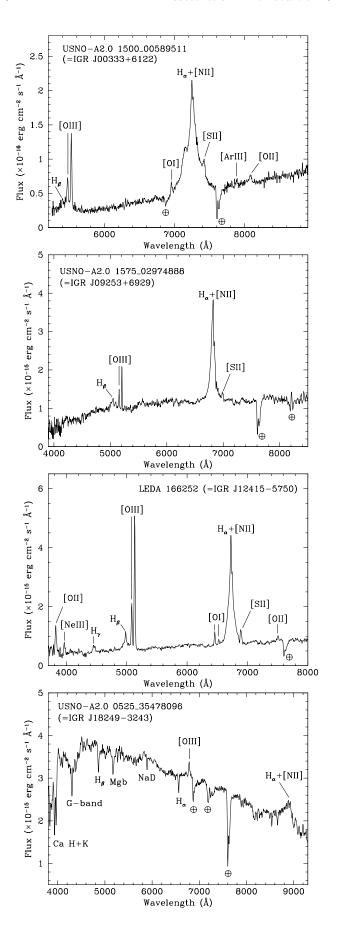
Going now into detail for some of these sources, we note that inspection of the optical spectrum of 1ES 1210–646 shows that the entire Balmer series appears in absorption. However, the presence of He I, He II and N III + C III (Bowen blend) emissions makes us confident that this object is the optical counterpart of this X–ray source. We also note that the ${\rm H}_{\alpha}$ absorption is not very pronounced with respect to the other Balmer absorption lines: indeed, its EW is around 2.5 Å, which is less than half of the value expected

from a B5 V star (Jaschek & Jaschek 1987). This may hint at the presence of a hidden H_{α} emission which partially fills the corresponding absorption line. The dereddened optical spectral continuum of 1ES 1210–646 is nevertheless consistent with that of an intermediate-type, main-sequence B star.

Concerning the counterpart of IGR J21347+4737, we detect a number of emission lines in its optical spectrum: while this is the confirmation that this object is the optical counterpart of the aforementioned INTEGRAL source, the optical spectral appearance is completely different from the findings of Bikmaev et al. (2008a), who observed this source about one year earlier than we did. This suggests that the circumstellar disk around the optical companion formed again during this time lapse. This behaviour is not surprising, given the marked X–ray variability of this HMXB (Sazonov et al. 2008; Bikmaev et al. 2008a). Due to the large variability of the Balmer lines, for this source we used its USNO-A2.0 B and B magnitudes to determine its reddening, as we do not expect them to vary substantially with time given the HMXB nature of this source.

It is moreover noted that IGR J11435-6109 has a hydrogen column density $N_{\rm H}$, inferred by Tomsick et al. (2008a) from the source X-ray spectrum, which is ~ 15 times higher than the one derived from the optical reddening using the empirical formula of Predehl & Schmitt (1995). This is often observed in absorbed HMXBs detected with INTEGRAL (e.g., Chaty 2008) and suggests the presence of additional absorbing material in the vicinity of the X-ray source, likely due to the accretion stream flowing onto the compact object in this X-ray system. Regarding this source, we also point out that both of our possible optical spectral classifications for the companion star fit with the position occupied by this object in the Be/X locus of the Corbet diagram (Corbet 1986) on the basis of its spin and orbital periods (Swank & Markwardt 2004; Corbet & Remillard 2005).

None of these systems is associated with a radio source. This means that none of them is likely to be a jet-emitting X-ray binary (i.e., a microquasar).



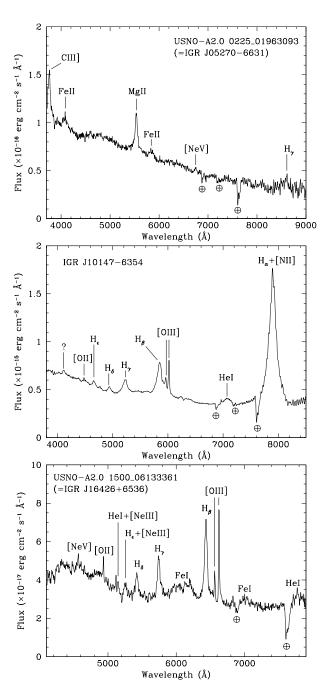
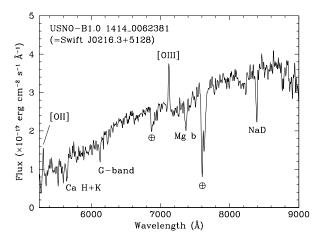


Fig. 5. Spectra (not corrected for the intervening Galactic absorption) of the optical counterparts of the 7 broad emission line AGNs belonging to the sample of INTEGRAL sources presented in this paper. For each spectrum the main spectral features are labeled. The symbol \oplus indicates atmospheric telluric absorption bands. The TNG spectrum has been smoothed using a Gaussian filter with $\sigma=3$ Å.



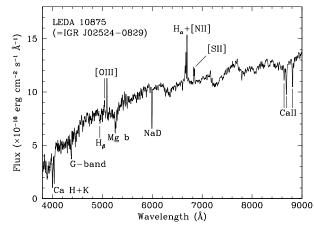
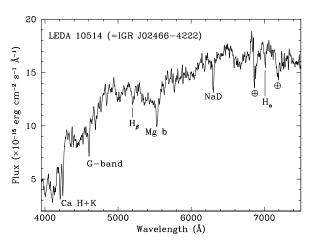


Fig. 6. Spectra (not corrected for the intervening Galactic absorption) of the optical counterparts of the 2 narrow emission line AGNs belonging to the sample of INTEGRAL sources presented in this paper. For each spectrum the main spectral features are labeled. The symbol \oplus indicates atmospheric telluric absorption bands. The WHT spectrum has been smoothed using a Gaussian filter with $\sigma = 3$ Å.



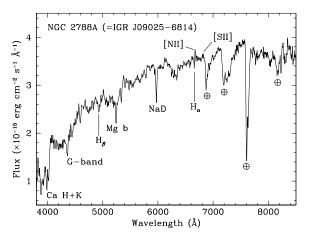


Fig. 7. Spectra (not corrected for the intervening Galactic absorption) of the optical counterparts of the 2 XBONGs belonging to the sample of INTEGRAL sources presented in this paper. For each spectrum the main spectral features are labeled. The symbol \oplus indicates atmospheric telluric absorption bands.

3.3. AGNs

It is found that 11 objects of our sample show optical spectra that allow us to classify them as AGNs (see Table 4). Nine of these objects present strong, redshifted broad and/or narrow emission lines typical of nuclear galactic activity: seven of them can be classified as Type 1 (broadline) and two as Type 2 (narrow-line) AGNs. Among Type 1 AGNs, we find three Seyfert 1.5 galaxies, one Sefert 1.2 galaxy, one narrow-line (NL) Seyfert 1 galaxy and one highredshift Type 1 QSO; for the case of IGR J18249-3243, only a general Sevfert 1 classification can be given due to the contamination of its spectrum by an interloping Galactic star (see Fig. 5, lower left panel): this is similar to other cases that we previously found (Paper I and V). We moreover revise here to Seyfert 1.5 the AGN class of galaxy LEDA 166252, the optical counterpart of IGR J12415-5750. We can therefore exclude the Seyfert 2 classification reported in the literature and in on-line catalogues such as SIMBAD¹⁰ and NED¹¹. This classification also confirms the X-ray spectral description given by Malizia et al. (2007) and Winter et al. (2008) for this source and deemed too peculiar for a Seyfert 2 AGN according to these authors.

For the remaining two objects, the nuclear activity was detected only thanks to soft X-ray emission detected with *Chandra* or *Swift*, given that no or unremarkable emission lines were apparent in their optical spectra: we therefore classify them as X-ray bright, optically normal galaxies (XBONGs; see Comastri et al. 2002).

The main observed and inferred parameters for each of these objects are reported in Table 4. In this table, X–ray luminosities were computed from the fluxes reported in Voges et al. (1999), ROSAT Team (2000), Bird et al. (2007), Krivonos et al. (2007), Landi et al. (2007a,b, 2008b,d), Ibarra et al. (2008a), Malizia et al. (2007), Rodriguez et al. (2008), Sazonov et al. (2008) and Watson et al. (2008). We also used the 2–10 keV fluxes of IGR J02524–0829 and

¹⁰ available at http://simbad.u-strasbg.fr

¹¹ available at http://nedwww.ipac.caltech.edu

Table 4. Synoptic table containing the main results concerning the 11 AGNs (Figs. 5-7) identified or observed in the present sample of *INTEGRAL* sources.

Object	$F_{\mathrm{H}_{lpha}}$	$F_{\mathrm{H}_{eta}}$	$F_{ m [OIII]}$	Class	z	$D_L \text{ (Mpc)}$	$E(B-V)_{\rm Gal}$	$L_{ m X}$
IGR J00333+6122	*	2.5 ± 0.6 [90±20]	1.76 ± 0.09 [58±3]	Sy1.5	0.105	522.2	1.231	22 (2–10) 39 (20–100)
Swift J0216.3+5128	_	_	0.24 ± 0.03 [0.36±0.05]	likely Sy2	0.422	2492.1	0.187	890 (0.2–12) 970 (2–10) 1100 (20–100)
IGR J02466-4222	in abs. [in abs.]	in abs.	< 5.0 [< 5.6]	XBONG	0.0695	337.4	0.018	$\sim 0.1 \ (0.5-8)$ $42 \ (17-60)$
IGR J02524-0829	2.6 ± 0.3 [2.8±0.3]	in abs.	2.4 ± 0.2 [2.7±0.3]	Sy2	0.0168	78.5	0.054	$\begin{array}{c} 0.35 \ (210) \\ 2.3 \ (1760) \end{array}$
IGR J05270-6631		_	_	Type 1 QSO	0.978	6922.4	0.075	280 (0.1–2) 11 (2–10) 5600 (20–40) <6300 (40–100)
IGR J09025-6814	in abs. [in abs.]	in abs. [in abs.]	<2.6 [<3.8]	XBONG	0.014	63.4	0.101	$\begin{array}{c} 0.0072\ (2-10) \\ 1.2\ (20-100) \end{array}$
IGR J09253+6929	*	23 ± 5 [55 ±11]	13.2 ± 0.7 [31.6±1.6]	Sy1.5	0.039	185.2	0.290	0.25 (2-10) 4.3 (20-40) <4.3 (40-100)
IGR J10147-6354	*	37 ± 2 [81±4]	9.8 ± 0.5 [21.8±1.1]	Sy1.2	0.202	1067.2	0.314	29 (2-10) <31 (20-40) 160 (40-100)
IGR J12415-5750	*	42 ± 7 [300±70]	88 ± 3 [588 ± 18]	Sy1.5	0.024	113.7	0.609	0.52 (0.1–2.4) 2.3 (0.2–12) 3.5 (20–100)
IGR J16426+6536	_	1.89 ± 0.09 [2.0±0.1]	0.78 ± 0.04 [0.81 ±0.04]	NLSy1	0.323	1821.3	0.021	44 (0.2–12) 910 (20–40) <790 (40–100)
IGR J18249-3243	*	< 0.9 [< 1.5]	$9.6\pm0.9 \\ [14.5\pm1.5]$	Sy1	0.355	2033.2	0.233	38 (0.1–2.4) 260 (2–10) 390 (20–100)

Note: emission line fluxes are reported both as observed and (between square brackets) corrected for the intervening Galactic absorption $E(B-V)_{\rm Gal}$ along the object line of sight (from Schlegel et al. 1998). Line fluxes are in units of 10^{-15} erg cm⁻² s⁻¹, whereas X-ray luminosities are in units of 10^{43} erg s⁻¹ and the reference band (between round brackets) is expressed in keV. The typical error on the redshift measurement is ± 0.001 but for the SDSS and 6dFGS spectra, for which an uncertainty of ± 0.0003 can be assumed.

IGR J09025–6814 which are 4.8×10^{-12} and 1.5×10^{-13} erg cm $^{-2}$ s $^{-1},$ repsectively, according to Landi et al. (in preparation).

For 7 out of 11 reported AGNs, the redshift value was determined in this work for the first time. The redshifts of the remaining 4 sources are consistent with those reported in the literature, e.g., in the Hyperleda archive (Prugniel 2005).

Going into detail for selected sources, we see that, according to Jonker & Kuiper (2007), two soft X-ray emitters were found with *Chandra* within the IBIS error circle of IGR J00333+6122; however (see also Parisi et al. 2008a),

we discard source 2 of Jonker & Kuiper (2007) as the possible counterpart of this INTEGRAL source given its relative faintness, its softness and its association with a Galactic star showing no peculiarities in its optical spectrum.

We notice here that the optical position of Swift J0216.3+5128 is consistent with the soft X–ray localization of Malizia et al. (2007) but not with that of Winter et al. (2008), both obtained with the same Swift/XRT observations. We checked these XRT pointings again and we found only one source within the INTEGRAL error circle of Swift J0216.3+5128, again at the coordinates given by Malizia et al. (2007). Moreover, given that the XMM-Newton position

^{*:} heavily blended with [N II] lines

of Watson et al. (2008) is fully consistent with that reported by Malizia et al. (2007), we are confident that this is indeed the true localization of this source, and that we identified its correct optical counterpart.

Looking at the optical spectrum of the counterpart of Swift J0216.3+5128 we see that, at the redshift of this source, the H_{β} emission falls right in the O_2 telluric band at 6870 Å; so, no reliable measurements of this line are possible. Nevertheless, the overall optical spectral appearance and the lack of detection of wide H_{β} emission wings allow us to classify this source as a likely Seyfert 2 AGN.

Here we confirm the identification of IGR J02524-0829 as a Seyfert 2 AGN hosted in the galaxy LEDA 10875 (Bikmaev et al. 2008b). This is done by inspecting its optical spectrum (Fig. 6, right panel) and supported by the finding of a single Swift/XRT soft X-ray source, positionally consistent with the nucleus of this galaxy, within the IBIS error box of this INTEGRAL object.

The sources IGR J02466-4222 (see also Sazonov et al. 2008) and IGR J09025-6814 could be associated with galaxies LEDA 10514 (=MCG -07-06-018) and NGC 2788A only thanks to the *Chandra* and *Swift* positions of their soft X-ray counterparts. Indeed, as it can be seen in Fig. 7, both galaxies show no peculiarities in their optical spectra: following the approach of Laurent-Muehleisen et al. (1998), we can classify both of them as 'normal' galaxies. Thus, as noted above, we can state that these hard X-ray sources are XBONGs similar to NGC 4992 (=IGR J13091+1137; Paper IV). The association of NGC 2788A with a far-infrared IRAS source (IRAS 1988) further suggests this classification.

As already mentioned, we classify IGR J16426+6536 as an NL Seyfert 1 AGN, because its optical spectrum complies with the criteria of Osterbrock & Pogge (1985) concerning the presence of the Fe II bump and the narrowness of the Full Width at Half Maximum (FWHM) of the H_{β} emission (~2000 km s⁻¹).

It is noted that the optical counterpart of source IGR J18249-3243 lies ~ 15 arcsec outside the nominal ROSAT error circle. However, the Swift/XRT pointing (Landi et al. 2008b) shows that its actual soft X-ray position is definitely consistent with the proposed optical counterpart.

Unfortunately, due to the impossibility of a simultaneous detection of H_{α} and H_{β} emission lines in the Seyfert 2 galaxies and the XBONGs of our sample, we are not able to provide an estimate of the absorption local to their AGN and, in turn, a reliable assessment of the Compton nature of these galactic nuclei with the method of Bassani et al. (1999). Thus, to explore this issue we can apply the soft-to-hard X-ray flux ratio diagnostic of Malizia et al. (2007). We find that this diagnostic has values 0.89, 0.0024, 0.15 and 0.006 for Swift J0216.3+5128, IGR J02466-4222, IGR J02524-0829 and IGR J09025-6814, respectively. As a cautionary note, we remark that Malizia et al. (2007) used X-ray flux measurements in the 2-10 keV and 20-100 keV bands to compute the aforementioned ratio, while only the (0.5-8 keV)/(17-60 keV) and the (2-10 keV)/(17-60 keV)60 keV) flux ratios are avaliable in the literature for IGR J02466-4222 and IGR J02524-0829, respectively (see Table 4).

Nevertheless, if one compares these figures with those of the sample of Malizia et al. (2007, their Fig. 5), one sees that the two XBONGs of our sample fall in the low-

Table 5. BLR gas velocities (in km s⁻¹) and central black hole masses (in units of $10^7 M_{\odot}$) for 6 Seyfert 1 AGNs belonging to the sample presented in this paper.

Object	v_{BLR}	$M_{ m BH}$
IGR J00333+6122	8100	35
IGR J05270-6631	3900	24
IGR J09253+6929	4900	4.1
IGR J10147-6354	4800	42
IGR J12415-5750	6700	9.2
IGR J16426+6536	1900	1.1

values tail of this flux ratio distribution. This, according to Malizia et al. (2007), strongly suggests that these two sources are Compton thick AGNs and confirms the indication of Sazonov et al. (2008) concerning the nature of IGR J02466-4222. The two Seyfert 2 galaxies of our sample, instead, are very likely Compton thin AGNs.

Following Wu et al. (2004) and Kaspi et al. (2000), and McLure & Jarvis (2002) for the case of IGR J05270–6631, we can eventually provide an estimate of the mass of the central black hole in 6 of the 7 objects classified as Type 1 AGN (this procedure could not be applied to IGR J18249–3243 as no broad ${\rm H}_{\beta}$ emission component was detected for it). The corresponding black hole masses for these 6 cases are reported in Table 5. Here we assumed a null local absorption for all Type 1 AGNs.

3.4. Statistical considerations

As is customary in this series of papers, we now update the broad statistical approach used in Papers V and VI by including the results presented here, along with recent spectroscopic optical and NIR identifications of *INTEGRAL* sources as HMXBs (Chaty et al. 2008, but see Nespoli et al. 2008b; Nespoli et al. 2008a,c), LMXBs (Torres et al. 2006; Cadolle Bel et al. 2007; Nespoli et al. 2008b; Torres et al. 2008) and AGNs (Bikmaev et al. 2008a; Burenin et al. 2008; Gonçalves et al. 2008).

It is found that, of the 129 INTEGRAL sources identified up to now through optical or NIR spectroscopy, 71 (55%) are AGNs, with the following breakdown: 33 (i.e, 45% of the AGN identifications) are Seyfert 1 galaxies, 29 (41%) are Seyfert 2 galaxies, while the QSO, XBONG and BL Lac subclasses are populated by 3 objects (4%) each. There are 41 X–ray binaries, that is, 32% of all optical/NIR identifications, with a large majority, i.e. about 80%, of HMXBs; 16 objects (12%) are CVs, with 12 of them classified as definitely or likely IPs (see Papers IV-V and the present work) and 4 of symbiotic star type.

A comparison with the numbers and percentages of spectroscopically identified *INTEGRAL* sources in the past years (Papers V-VI) illustrates an evolution with time of the population of the classes described above. First, one can see that the number of these identifications increased by a factor of 2.4 in two years; this indicates the interest of the community in this work of systematic identification of hard X-ray sources, and stresses the utility of soft X-ray satellites (especially *Swift* and *Chandra*) for the task of refining the high-energy error box of these sources. Indeed, our ex-

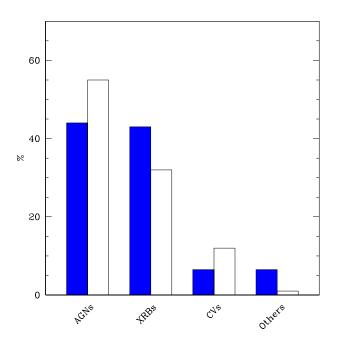


Fig. 8. Histogram, subdivided into source types, showing the percentage of *INTEGRAL* objects of known nature in the compilation of Bodaghee et al. (2007; left-side, darker columns), and *INTEGRAL* sources from various surveys and identified through optical or NIR spectroscopy (right-side, lighter columns).

perience tells us that follow-up soft X-ray observations of the IBIS error circle of unidentified *INTEGRAL* objects clearly boosted our identification record (Papers V-VI and this work).

Second, in terms of percentage population of the aforementioned classes, one can see that AGNs always constituted the largest class, increasing up to containing now the absolute majority of new identifications. They are followed by the X-ray binaries group, which on the contrary became smaller: now it contains one third of all identifications; among these, the fraction of HMXBs still by far dominates over LMXBs, although with a reduction over time. A fair share of objects is made of (magnetic) CVs, which are constantly the third largest group of *INTEGRAL* sources identified through optical spectroscopy.

Third, while the percentage population of the three classes shows some differences when one makes a comparison between Paper V and Paper VI, it basically did not vary between Paper VI and the present work. This may suggest that the relative sizes of these three largest groups of sources, when identified through optical and NIR spectroscopy, reached a 'stability point'.

One can moreover compare the latest percentages (see Fig. 8) with those of the 370 identified objects belonging to the collection of *INTEGRAL* sources (Bodaghee et al. 2007) detected between 2002 and 2006. In this catalogue there are 163 (44%) AGNs, 160 (43%) X—ray binaries (of which 82 are LMXBs and 78 are HMXBs, i.e., 51% and 49% of this class), and 23 (6.5%) CVs, nearly all of them being of magnetic nature (IPs or Polars; see Barlow et al. 2006 and Landi et al. 2008a).

This confirms once more the effectiveness of the method of catalogue cross-correlation plus optical and/or NIR spectroscopy follow-up in revealing the nature of unidentified INTEGRAL sources. The above is true especially for AGNs and CVs, even if in Paper VI we suggested that optical spectroscopy searches may introduce a bias against the detection of (heavily absorbed) Galactic X–ray binaries. Indeed, by looking at the results of, e.g., Hannikainen et al. (2007), Chaty et al. (2008) and Nespoli et al. (2008a,c), all of the INTEGRAL objects spectroscopically identified in the NIR bands by these authors are HMXBs.

We conclude by stressing that, of the 129 optical and NIR spectroscopic identifications mentioned in this subsection, 104 were obtained or refined within the framework of our spectroscopic follow-up program (Papers I-VI, the present work, and references therein).

4. Conclusions

Within our continuing identification program of *INTEGRAL* sources by means of optical spectroscopy (Papers I-VI) running at various telescopes around the world, in this paper we have identified and studied 20 hard X-ray objects of unknown or poorly explored nature. This was performed with the use of 6 different telescopes and using the archival data of 2 spectroscopic surveys.

We found that the selected sample is made of 11 AGNs (6 of which are Seyfert 1 galaxies, 2 are Seyfert 2 galaxies, 2 are XBONGs and one is a Type 1 QSO), 4 HMXBs (all of them likely belonging to the Be/X subclass), 4 CVs, one LMXB and one symbiotic star. Again in the present sample, as in the case of our past papers within the framework of this research, we note that the absolute majority of identified sources belongs to the AGN class, and we see a non-negligible presence of (possibly magnetic) CVs.

The results presented in this work once again demonstrate the high effectiveness of the method of catalogue cross-correlation and/or follow-up observations with soft X-ray satellites affording arcsec-sized localizations (such as Chandra, XMM-Newton or Swift) plus optical (and NIR) spectroscopy to pinpoint the actual nature of the still unidentified INTEGRAL sources. Further insights can be given by deep optical or NIR Galactic surveys such as the VISTA Variables in the Via Lactea public NIR survey (VVV; Minniti et al. 2006, 2008).

Acknowledgements. We thank Silvia Galleti for Service Mode observations at the Loiano telescope; Pablo Rodríguez-Gil and Andrew Cardwell for Service Mode observations at the WHT; Francesca Ghinassi for Service Mode observations at the TNG; Antonio De Blasi and Ivan Bruni for night assistance at the Loiano telescope; Edgardo Cosgrove, Manuel Hernández and José Velásquez for day and night assistance at the CTIO telescope; Alessandro Ederoclite for support at the ESO 3.6m telescope; Ariel Sánchez for night assistance at the ESO 3.6m telescope; Mauro Orlandini for comments and suggestions. We also thank the anonymous referee for useful remarks which helped us to improve the quality of this paper. This research has made use of the ASI Science Data Center Multimission Archive; it also used the NASA Astrophysics Data System Abstract Service, the NASA/IPAC Extragalactic Database (NED), and the NASA/IPAC Infrared Science Archive, which are operated by the Jet Propulsion Laboratory, California Institute of Technology, under contract with the National Aeronautics and Space Administration. This publication made use of data products from the Two Micron All Sky Survey (2MASS), which is a joint project of the University of Massachusetts and the Infrared Processing and Analysis Center/California Institute of Technology, funded by the National Aeronautics and Space Administration and the National

Science Foundation. This research has also made use of data extracted from the 6dF Galaxy Survey and the Sloan Digitized Sky Survey archives; it has also made use of the ESO Science Archive operated at Garching bei München, Germany, of the SIMBAD database operated at CDS, Strasbourg, France, and of the HyperLeda catalogue operated at the Observatoire de Lyon, France. The authors acknowledge the ASI and INAF financial support via grant No. I/023/05/0. PP is supported by the ASI-INTEGRAL grant No. I/008/07. LM is supported by the University of Padua through grant No. CPDR061795/06. VC is supported by the CONACYT research grant 54480-F (México). DM is supported by the Basal CATA PFB 06/09, and FONDAP Center for Astrophysics grant No. 15010003. NM and LM thank the Pontificia Universidad Católica de Chile for the pleasant hospitality in Santiago de Chile during the preparation of this paper.

References

- Adelman-McCarthy, J.K., Agüeros, M.A., Allam, S.S., et al. 2007, ApJS, 172, 634
- Assafin, M., Andrei, A.H., Vieira Martins, R., et al. 2001, ApJ, 552, 380
- Barlow, E.J., Knigge, C., Bird, A.J., et al. 2006, MNRAS, 372, 224 Bassani, L., Dadina, M., Maiolino, R., et al. 1999, ApJS, 121, 473 Bikmaev, I.F., Burenin, R.A., Revnivtsev, M.G., et al. 2008a, Astron.
- Lett., 34, 653 Bikmaev, I., Revnivtsev, M., Burenin, R., et al. 2008b, ATel 1363
- Bird, A.J., Malizia, A., Bazzano, A., et al. 2007, ApJS, 170, 175 Bodaghee, A., Courvoisier, T.J.-L., Rodriguez, J., et al. 2007, A&A, 467, 585
- Boirin, L., Parmar, A.N., Oosterbroek, T., et al. 2002, A&A, 394, 205 Bonnet-Bidaud, J.M., de Martino, D., Falanga, M., Mouchet, M., & Masetti, N. 2007, A&A, 473, 185
- Burderi, L., Di Salvo, T., Robba, N.R., La Barbera, A., & Guainazzi, M. 2000, ApJ, 530, 429
- Burenin, R.A., Bikmaev, I.F., Revnivtsev, M.G., et al. 2008, Astron. Lett., in press [arXiv:0810.2512]
- Cadolle Bel, M., Ribó, M., Rodriguez, J., et al. 2007, ApJ, 659, 549 Cardelli, J.A., Clayton, G.C., & Mathis, J.S. 1989, ApJ, 345, 245 Chaty, S. 2008, ChJAA Suppl., 8, 197
- Chaty, S., Rahoui, F., Foellmi, C., et al. 2008, A&A, 484, 783 Comastri, A., Mignoli, M., Ciliegi, P., et al. 2002, ApJ, 571, 771
- Corbet, R.H.D. 1986, MNRAS, 220, 1047
- Corbet, R.H.D., & Remillard, R. 2005, ATel 377
- Deutsch, E.W. 1999, AJ, 118, 1882
- Ducati, J.R., Bevilacqua, C.M., Rembold, S.B., & Ribeiro, D. 2001, ApJ, 558, 309
- Elvis, M., Plummer, D., Schachter, J., & Fabbiano, G. 1992, ApJS,
- Evans, P.A., Beardmore, A.P., & Osborne, J.P. 2008, ATel 1669 Filippova, E.V., Revnivtsev, M.G., & Lutovinov, A.A., 2008, Astron. Lett., 34, 797
- Forman, W., Jones, C., Cominsky, L., et al. 1978, ApJS, 38, 357 Gonçalves, T.S., Martin, D.C., Halpern, J.P., Eracleous, M., & Pavlov, G.G. 2008, ATel 1623
- Gros, A., Goldwurm, A., Cadolle-Bel, M., et al. 2003, A&A, 411, L179 Gunn, J.E., & Stryker, L.L. 1983, ApJS, 52, 121
- Hannikainen, D.C., Rawlings, M.G., Muhli, P., et al. 2007, MNRAS,
- Ho, L.C., Filippenko, A.V., & Sargent, W.L.W. 1993, ApJ, 417, 63 Ho, L.C., Filippenko, A.V., & Sargent, W.L.W. 1997, ApJS, 112, 315 Horne, K. 1986, PASP, 98, 609
- Hynes, R.I., Clark, J.S., Barsukova, E.A., et al. 2002, ApJ, 392, 991
- Ibarra, A., Kuulkers, E., & Saxton, R. 2008a, ATel 1397 Ibarra, A., Kuulkers, E., & Saxton, R. 2008b, ATel 1527
- IRAS 1988. The Point Source Catalogue, version 2.0, NASA RP-1190 Jacoby, G.H., Hunter, D.A., & Christian, C.A. 1984, ApJS, 56, 257
- Jaschek, C., & Jaschek, M. 1987, The Classification of Stars (Cambridge: Cambridge Univ. Press)
- Jones, D.H., Saunders, W., Colless, M., et al. 2004, MNRAS, 355, 747 Jones, D.H., Saunders, W., Read, M., Colless, M. 2005, PASA, 22,
- Jonker, P.G., & Kuiper, L. 2007, ATel 1326
- Kaspi, S., Smith, P.S., Netzer, H., et al. 2000, ApJ, 533, 631
- Kauffmann, G., Heckman, T.M., Tremonti, C., et al. 2003, MNRAS, 346, 1055
- Krivonos, R., Revnivtsev, M., Lutovinov, A., et al. 2007, A&A, 475, 775

- Landi, R., Masetti, N., Sguera, V., et al. 2007a, ATel 1322
- Landi, R., Masetti, N., Sguera, V., et al. 2007b, ATel 1323
- Landi, R., Bassani, L., Dean, A.J., et al. 2008a, MNRAS, in press [arXiv:0810.1844]
- Landi, R., Stephen, J.B., Masetti, N., et al. 2008b, A&A, in press [arXiv:0811.2318]
- Landi, R., Masetti, N., Malizia, A., et al. 2008c, ATel 1437
- Landi, R., Masetti, N., Malizia, A., et al. 2008d, ATel 1538
- Landi, R., Masetti, N., Malizia, A., et al. 2008e, ATel 1539
- Lang, K.R. 1992, Astrophysical Data: Planets and Stars. Springer-Verlag, New York
- Laurent-Muehleisen, S.A., Kollgaard, R.I., Ciardullo, R., et al. 1998, ApJS, 118, 127
- Leyder, J.-C., Walter, R., Lazos, M., Masetti, N., Produit, N. 2007, A&A, 465, L35
- Malizia, A., Landi, R., Bassani, L., et al. 2007, ApJ, 668, 81
- Masetti, N., Palazzi, E., Bassani, L., Malizia, A., & Stephen, J.B. 2004, A&A, 426, L41 (Paper I)
- Masetti, N., Mason, E., Bassani, L., et al. 2006a, A&A, 448, 547 (Paper II)
- Masetti, N., Pretorius, M.L., Palazzi, E., et al. 2006b, A&A, 449, 1139 (Paper III)
- Masetti, N., Bassani, L., Bazzano, A., et al. 2006c, A&A, 455, 11 (Paper IV)
- Masetti, N., Morelli, L., Palazzi, E., et al. 2006d, A&A, 459, 21 (Paper
- Masetti, N., Landi, R., Pretorius, M.L., et al. 2007, A&A, 470, 331 Masetti, N., Mason, E., Morelli, L., et al. 2008a, A&A, 482, 113 (Paper VI)
- Masetti, N., Mason, E., Landi, R., et al. 2008b, A&A, 480, 715
- Masetti, N., Parisi, P., Palazzi, E., et al. 2008c, ATel 1620
- ${\it McLure, R.J., \& Jarvis, M.J. 2002, MNRAS, 337, 109}$
- Minniti, D., Lucas, P., Adamson, A., et al. 2006, Mem. Soc. Astron. Ital., 77, 1184
- Minniti, D., Lucas, P., Ahumada, A.V., et al. 2008, Rev. Mex. Astron. Astrofís., in press
- Monet, D.G., Levine, S.E., Canzian, B., et al. 2003, AJ, 125, 984 Naik, S., & Paul, B. 2003, A&A, 401, 265
- Negueruela, I., Torrejón, J.M., & McBride, V. 2007, ATel 1239
- Nespoli, E., Fabregat, J., & Mennickent, R.E. 2008a, ATel 1396
- Nespoli, E., Fabregat, J., & Mennickent, R.E. 2008b, ATel 1450
- Nespoli, E., Fabregat, J., & Mennickent, R.E. 2008c, A&A, 486, 911 Orlandini, M., Parmar, A.N., Frontera, F., et al. 2000, A&A, 356, 163 Osterbrock, D.E. 1989, Astrophysics of Gaseous Nebulae and Active
- Galactic Nuclei (Mill Valley: Univ. Science Books) Osterbrock, D.E., & Pogge, R.W. 1985, ApJ, 297, 166
- Parisi, P., Masetti, N., Landi, R., et al. 2008a, ATel 1375
- Parisi, P., Masetti, N., Landi, R., et al. 2008b, ATel 1540
- Parisi, P., Masetti, N., Jiménez, E., et al. 2008c, ATel 1710
- Parisi, P., Masetti, N., Malizia, A., et al. 2008d, ATel 1800 Paul, B., Nagase, F., Endo, T., et al. 2002, ApJ, 579, 411
- Predehl, P., & Schmitt, J.H.M.M. 1995, A&A, 293, 889
- Ρ. 2005, The Catalogue, Prugniel, Hyperleda http://leda.univ-lyon1.fr
- Reynolds, A.P., Parmar, A.N., Hakala, P.J., et al. 1999, A&AS, 134,
- Revnivtsev, M.G., Sazonov, S.Y., Gilfanov, M.R., & Sunyaev, R.A. 2003, Astron. Lett., 29, 587
- Revnivtsev, M., Sunyaev, R., Lutovinov, A., & Sazonov, S. 2007, ATel 1253
- Revnivtsev, M., Kniazev, A., Sazonov, S., et al. 2008, Astron. Lett., in press [arXiv:0810.1434]
- Ribó, M., Reig, P., Martí, J., & Paredes, J.M. 1999, A&A, 347, 518 Rodriguez, J., Tomsick, J.A., & Chaty, S. 2008, A&A, 482, 731 ROSAT Team 2000, ROSAT News No. 72, The Second ROSAT/PSPC
- Source Catalogue of Pointed Observations Saxton R.D., Read, A.M., Esquej, P., et al. 2008, A&A, 480, 611
- Sazonov, S., Revnivtsev, M., Burenin, R., et al. 2008, A&A, 487, 509 Schlegel, D.J., Finkbeiner, D.P., & Davis, M. 1998, ApJ, 500, 525
- Skrutskie, M.F., Cutri, R.M., Stiening, R., et al. 2006, AJ, 131, 1163 Sguera, V., Bazzano, A., Bird, A.J., et al. 2006, ApJ, 646, 452
- Sidoli, L., Romano, P., Mangano, V., et al. 2008, ApJ, 687, 1230
- Steeghs, D., Knigge, C., Drew, J., et al. 2008, ATel 1653
- Swank, J.H., & Markwardt, C.B. 2004, ATel 359
- Thompson, R.J., Shelton, R.G., & Arning, C.A. 1998, AJ, 115, 2587 Tomsick, J.A., Chaty, S., Rodriguez, J., Walter, R., & Kaaret, P. 2008a, ApJ, 685, 1143

Tomsick, J.A., Rodriguez, J., Chaty, S., Walter, R., & Kaaret, P. 2008b, ATel 1649

Torres, M.A.P., Steeghs, D., McClintock, J., et al. 2006, ATel 749

Torres, M.A.P., Jonker, P.G., Steeghs, D., et al. 2008, ApJ, 672, 1079 Ubertini, P., Lebrun, F., Di Cocco, G., et al. 2003, A&A, 411, L131

van Paradijs, J., & McClintock, J.E. 1995, Optical and ultraviolet observations of X–ray binaries, in: X–ray Binaries, ed. W.H.G. Lewin, J. van Paradijs, & E.P.J. van den Heuvel (Cambridge: Cambridge University Press), p. 58

Veilleux, S., & Osterbrock, D.E. 1987, ApJS, $63,\,295$

Voges, W., Aschenbach, B., Boller, T., et al. 1999, A&A, 349, 389

Walter, R. 2007, Ap. Space Sci., 309, 5

Warner, B. 1995, Cataclysmic variable stars (Cambridge: Cambridge University Press)

Watson, M.G., Schröder, A.C., Fyfe, D., et al. 2008, A&A, in press [arXiv:0807.1067]

Wegner, W. 1994, MNRAS, 270, 229

White, N.E., Giommi, P., & Angelini, L. 2000, The WGACAT version of the ROSAT PSPC Catalogue, Rev. 1

Winkler, H. 1992, MNRAS, 257, 677

Winkler, C., Courvoisier, T.J.-L., Di Cocco, G., et al. 2003, A&A, 411, L1

Winter, L.M., Mushotzky, R.F., Tueller, J., & Markwardt, C. 2008, ApJ, 674, 686

Wright, E.L. 2006, PASP, 118, 1711

Wu, X.-B., Wang, R., Kong, M.Z., Liu, F.K., & Han, J.L. 2004, A&A, 424, 793