### Measurements of D and $D_s$ decay constants at CLEO

L. M. Zhang

Physics Department, Syracuse University, Syracuse, N. Y. 13244, USA

Using CLEO data collected at 3370 MeV and 4170 MeV, we determine  $f_{D^+} = (205.8 \pm 8.5 \pm 2.5)$  MeV and an interim preliminary value of  $f_{D_s^+} = (267.9 \pm 8.2 \pm 3.9)$  MeV, where both results are radiatively corrected. They agree with the recent most precise unquenched Lattice-QCD calculation for the  $D^+$ , but do not for the  $D_s^+$ . Several consequences are discussed.

#### 1. Introduction

Leptonic decay  $D^+_{(s)} \to \ell^+ \nu$  is described by the annihilation of the initial quark-antiquark pair into a virtual  $W^+$  that materializes as a pair (Fig. 1).

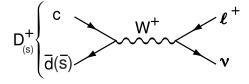


Figure 1: Decay diagram for  $D^+_{(s)} \to \ell^+ \nu$ .

The decay rate is give by

$$\Gamma(D_{(s)}^{+} \to \ell^{+}\nu) = \frac{G_{F}^{2}}{8\pi} f_{D_{(s)}^{+}} m_{\ell}^{2} m_{D_{(s)}^{+}} \left(1 - \frac{m_{\ell}^{2}}{m_{D_{(s)}^{+}}^{2}}\right) |V_{cd(s)}|^{2}, \tag{1}$$

where  $f_{D_{(s)}^+}$  is decay constant [1], related to the overlap of the heavy and light quark wave-function at zero spatial separation,  $G_F$  is the Fermi constant,  $m_{D_{(s)}^+}$  is the  $D_{(s)}^+$  mass,  $m_\ell$  is the final state charged-lepton mass, and  $V_{cd(s)}$  is a CKM matrix element, taken as  $V_{cd} = V_{us} = 0.2256$  and  $V_{cs} = V_{ud} = 0.9742$ . Thus, measurement of purely leptonic decays allow a determination of the decay constant  $f_{D_{(s)}^+}$ .

Meson decay constants in the *B* system are used to translate measurements of  $B\bar{B}$  mixing to CKM matrix elements. Currently, it is not possible to determine  $f_B$  accurately from leptonic *B* decays, so theoretical calculations of  $f_B$  are used. Since the  $B_s^0$  meson does not have  $\ell^+\nu$  decays, it will never be possible to determine  $f_{B_s}$  experimentally, thus theory must be relied on. If calculations disagree on *D* mesons, they may be questionable on *B* mesons. If, on the other hand new physics is present, we need understand how it effects SM based predictions of the *B* decay constants. Decay constants can be calculated using lattice quantum-chromodynamics (LQCD). Recent calculation from Follana *et al.* using an unquenched LQCD predicts  $f_{D^+} = (207 \pm 4)$  MeV and  $f_{D_s^+} = (241 \pm 3)$  MeV [2].

We use the reactions  $e^+e^- \to D^-D^+$ , and  $e^+e^- \to D_s^{*-}D_s^+$  or  $D_s^-D_s^{*+}$ . The  $D^+$  is studied at 3770 MeV using 818 pb<sup>-1</sup> of data [3]. And the  $D_s^+$  is studied at 4170 MeV, using 424 pb<sup>-1</sup> for  $\mu^+\nu$  and  $\tau^+\nu$ ,  $\tau^+ \to \pi^+\bar{\nu}$ , and 300 pb<sup>-1</sup> for  $\tau^+\nu$ ,  $\tau^+ \to e^+\nu\bar{\nu}$ . (Eventually CLEO will present results using 600 pb<sup>-1</sup>.)

## 2. $D^+ ightarrow \ell^+ u$

We fully reconstruct  $D^-$  [4] as a tag and examine the properties of the other  $D^+$ , which can be found even if there is a missing neutrino in the final state. This method is called as "double tag" technique. To reconstruct  $D^-$  tags we require that the tag candidates have a measured energy consistent with the beam energy, and have a "beam constrained mass",  $m_{\rm BC}$ , consistent with the  $D^-$  nominal mass [5], where  $m_{\rm BC} = \sqrt{E_{\rm beam}^2 - (\sum_i \mathbf{p}_i)^2}$ ,  $E_{\rm beam}$  is the beam energy and *i* runs over all the final state particles three-momenta. Fig. 2 shows the  $m_{BC}$  distribution summed over all the decay modes we use for tagging. Selecting events in the mass peak we count  $460,055\pm787$  signal events over a background of 89,472 events.

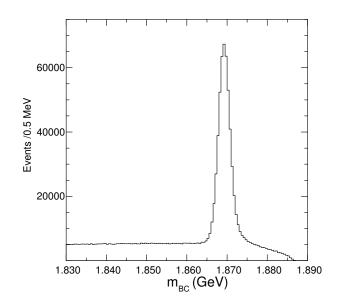


Figure 2: The beam-constrained mass distributions summed over  $D^-$  decay candidates in the final states:  $K^+\pi^-\pi^-$ ,  $K^+\pi^-\pi^-\pi^0$ ,  $K_S\pi^-$ ,  $K_S\pi^-\pi^-\pi^+$ ,  $K_S\pi^-\pi^0$  and  $K^+K^-\pi^-$ .

We then search for signal events with one and only one additional track with opposite sign of charge to the tag, not identified as kaon. The track must make an angle > 25.8° with respect to the beam line (90% of the solid angle), and in addition we require that there not be any photon detected in the calorimeter with energy greater than 250 MeV. The latter selection can highly suppress  $D^+ \rightarrow \pi^+ \pi^0$  background. We separate these events into two cases, where case (i) refers to muon candidates depositing < 300 MeV, characteristic of 98.8% of muons and case (ii) is for candidates depositing > 300 MeV, characteristic of 45% of the pions, those that happen to interact in the calorimeter and deposit significant energy.

We look for  $D^+ \to \mu^+ \nu$  by computing the square of the missing mass

$$MM^{2} = \left(E_{\text{beam}} - E_{\mu^{+}}\right)^{2} - \left(-\mathbf{p}_{D^{-}} - \mathbf{p}_{\mu^{+}}\right)^{2},\tag{2}$$

where  $\mathbf{p}_{D^-}$  is the three-momentum of the fully reconstructed  $D^-$ , and  $E_{\mu^+}(\mathbf{p}_{\mu^+})$  is the energy (momentum) of the  $\mu^+$  candidate. The signal peaks at zero for  $\mu^+\nu$  and is smeared toward more positive values for  $\tau^+\nu$ ,  $\tau^+ \to \pi^+\overline{\nu}$ .

The fit to the case (i) MM<sup>2</sup> distribution shown in Fig. 3 contains separate shapes for signal,  $\pi^+\pi^0$ ,  $\overline{K}^0\pi^+$ ,  $\tau^+\nu$ ( $\tau^+ \to \pi^+ \overline{\nu}$ ), and a background shape describing three-body decays. Here we assume the SM ratio of 2.65 for the ratio of the  $\tau^+\nu/\mu^+\nu$  component and constrain the area ratio of these components to the product of 2.65 with  $\mathcal{B}(\tau^+ \to \pi^+ \overline{\nu}) = (10.90 \pm 0.07)\%$  [5] and the 55% probability that the pion deposits <300 MeV in the calorimeter. The  $\pi^+\pi^0$  background are fixed at 9.2 events obtained from Monte Carlo (MC) simulation. The normalizations of the signal,  $\overline{K}^0\pi^+$ , and 3-body background are allowed to float. The  $\overline{K}^0\pi^+$  shape is obtained from double tag events of  $D^0 \to K^-\pi^+, \overline{D}^0 \to K^+\pi^-$  where we ignore one kaon to calculate the MM<sup>2</sup>. All other shapes are obtained from the MC simulation.

The fit yields 149.7±12.0  $\mu^+\nu$  signal events and 25.8  $\tau^+\nu$ ,  $\tau^+ \to \pi^+\bar{\nu}$  events (for the entire MM<sup>2</sup> range). We also perform the fit allowing the  $\tau^+\nu$ ,  $\tau^+ \to \pi^+\bar{\nu}$  component to float. Then we find 153.9±13.5  $\mu^+\nu$  events and 13.5±15.3  $\tau^+\nu$ ,  $\tau^+ \to \pi^+\bar{\nu}$  events, compared with the 25.8 we expect in the SM. Performing the fit in this manner gives a result

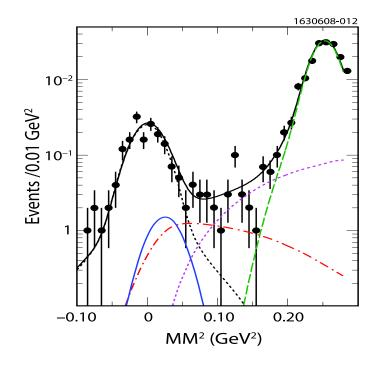


Figure 3: Fit to the MM<sup>2</sup> for case (i). The points with error bars show the data. The black (dashed) curve centered at zero shows the signal  $\mu^+\nu$  events. The dot-dashed (red) curve that peaks around 0.05 GeV<sup>2</sup> shows the  $D^+ \rightarrow \tau^+\nu$ ,  $\tau^+ \rightarrow \pi^+\bar{\nu}$  component. The solid (blue) Gaussian shaped curve centered on the pion-mass squared shows the residual  $\pi^+\pi^0$  component. The dashed (purple) curve that falls to zero around 0.03 GeV<sup>2</sup> is the sum of all the other background components, except the  $\overline{K}^0\pi^+$  tail which is shown by the long-dashed (green) curve that peaks up at 0.25 GeV<sup>2</sup>. The solid (black) curve is the sum of all the components.

that is independent of the SM expectation of the  $D^+ \rightarrow \tau^+ \nu$  rate. To extract a branching fraction, in either case, we subtract off 2.4±1.0 events found from simulations and other studies to be additional backgrounds, not taken into account by the fit.

We find  $\mathcal{B}(D^+ \to \mu^+ \nu) = (3.82 \pm 0.32 \pm 0.09) \times 10^{-4}$ . The decay constant  $f_{D^+}$  is then obtained from Eq. (1) using 1040±7 fs as the  $D^+$  lifetime [5] and 0.2256 as  $|V_{cd}|$ . Our final result, including radiative corrections is

$$f_{D^+} = (205.8 \pm 8.5 \pm 2.5) \text{ MeV}$$
 (3)

# 3. $D_s^+ ightarrow \ell^+ u$

To reconstruct the tag, the difference here than the  $D^+$  case is that we need to include an additional photon from  $D_s^*$  in the tag. The  $D_s^-$  tags we reconstructed can either from directly produced  $D_s^-$  mesons or those that result from the decay of  $D_s^*$  mesons. We calculate the missing mass squared MM<sup>\*2</sup> recoiling against the photon and the  $D_s^-$  tag,

$$MM^{*2} = (E_{CM} - E_{D_s} - E_{\gamma})^2 - (\mathbf{p}_{CM} - \mathbf{p}_{D_s} - \mathbf{p}_{\gamma})^2, \qquad (4)$$

here  $E_{\rm CM}$  ( $\mathbf{p}_{\rm CM}$ ) is the center-of-mass energy (momentum),  $E_{D_s}$  ( $\mathbf{p}_{D_s}$ ) is the energy (momentum) of the fully reconstructed  $D_s^-$  tag, and  $E_{\gamma}$  ( $\mathbf{p}_{\gamma}$ ) is the energy (momentum) of the additional photon. We determine number of tags by simultaneously fit to the invariant mass ( $M_{D_s}$ ) and  $\mathrm{MM^{*2}}$ , shown in Fig. 3. The signal is fit to a sum of two Gaussians for the  $M_{D_s}$  and a Crystal Ball function for the  $\mathrm{MM^{*2}}$ . The tail parameters of the Crystal Ball function are obtained from fully reconstructed  $D_s^* D_s$  events. The background has two components: either comes from the background under the invariant mass peak (fake  $D_s$ ), or is due to random photon combinations. The former background is modeled by linear function for the mass and 5th order Chebyshev polynomial for the  $\mathrm{MM^{*2}}$ . Since the latter background is from a true  $D_s$ , its mass distribution has the same shape as that from the signal, while its MM<sup>\*2</sup> is modeled by another 5th order Chebyshev polynomial function. The total number of single tags is  $30848 \pm 695 \pm 925$  in the invariant mass signal region ( $\pm 17.5$  MeV from the nominal  $D_s$  mass) and MM<sup>\*2</sup>  $\in [3.782, 4.0]$  GeV<sup>2</sup>.

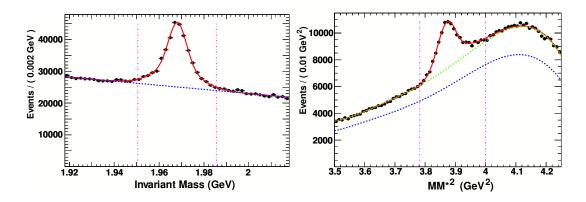


Figure 4: Distributions of the invariant mass (left) in  $MM^{*2} \in [3.5, 4.25]$  GeV<sup>2</sup> and  $MM^{*2}$  (right) in the invariant mass  $|M_{D_s} - 1968.3 \text{ MeV}| < 17.5 \text{ MeV}$  in the final states:  $K^+K^-\pi^-$ ,  $K_SK^-$ ,  $\eta\pi^-$ ;  $\eta \to \gamma\gamma$ ,  $\eta'\pi^-$ ;  $\eta' \to \pi^+\pi^-\eta$ ,  $\eta \to \gamma\gamma$ ,  $\phi\rho^-$ ;  $\phi \to K^+K^-$ ,  $\rho^- \to \pi^-\pi^0$ ,  $\pi^+\pi^-\pi^-$ ,  $K^{*-}K^{*0}$ ;  $K^{*-} \to K_S^0\pi^-$ ,  $K^{*0} \to K^+\pi^-$ ,  $\eta\rho^-$ ;  $\eta \to \gamma\gamma$ ,  $\rho^- \to \pi^-\pi^0$ , and  $\eta'\pi^-$ ;  $\eta' \to \pi^+\pi^-\gamma$ . Data (point) and fit function (red curve) are shown. The dashed (blue) curve corresponds to the fake  $D_s$  background, and the dashed (green) curve to the random photon background.

Similarly as the  $D^+$ , we reconstruct the signal side. We veto events with an extra neutral energy cluster > 300 MeV (it is 250 MeV in the  $D^+$  case). It is highly effective in reducing backgrounds, especially for  $D_s^+ \to \pi^+\pi^0$ ,  $\eta\pi^+$  and the processes  $D^{(*)}\overline{D}^{(*)}$ . The missing mass squared, MM<sup>2</sup>, evaluated by taking into account the observed  $\mu^+$ ,  $D_s^-$ , and photon should peak at zero;

$$MM^{2} = (E_{CM} - E_{D_{s}} - E_{\gamma} - E_{\mu})^{2} - (\mathbf{p}_{CM} - \mathbf{p}_{D_{s}} - \mathbf{p}_{\gamma} - \mathbf{p}_{\mu})^{2}.$$
(5)

We also make use of a set of kinematical constraints and fit each event to two hypotheses one of which is that the  $D_s^-$  tag is the daughter of a  $D_s^{*-}$  and the other that the  $D_s^{*+}$  decays into  $\gamma D_s^+$ , with the  $D_s^+$  subsequently decaying into  $\mu^+\nu$ . In addition, we constrain the invariant mass of the  $D_s^-$  tag to the know  $D_s$  mass. This gives us a total of 7 constraints. The missing neutrino four-vector needs to be determined, so we are left with a three-constraint fit. We perform a standard iterative fit minimizing  $\chi^2$ . We choose the fitted MM<sup>2</sup> from the hypothesis giving the smaller  $\chi^2$ . The MM<sup>2</sup> distribution from data is show in Fig. 5. After fixing the ratio of  $\tau^+\nu/\mu^+\nu$  to the SM value we find  $f_{D_s^+} = (268.2 \pm 9.6 \pm 4.4)$  MeV.

We can also use the decay mode  $\tau^+ \to e^+ \nu \overline{\nu}$ . This result has already been published. [6] The technique here is to use only three tagging modes:  $\phi \pi^-$ ,  $K^- K^{*0}$  and  $K_S^0 K^-$ , to ensure that the tags are extremely clean. Then events with an identified  $e^+$  and no other charged tracks are selected. Any energy not associated with the tag decay products is tabulated. Those events with small extra energy below 400 MeV are mostly pure  $D_s^+ \to \tau^+ \nu$  events. After correcting for efficiencies and residual backgrounds we find  $f_{D_s^+} = (273 \pm 16 \pm 8)$  MeV.

### 4. Conclusions

The preliminary CLEO average is  $f_{D_s^+} = (267.9 \pm 8.2 \pm 3.9)$  MeV (radiatively corrected). Averaging in the Belle result [7]  $f_{D_s^+} = (269.6 \pm 8.3)$  MeV, which differs from the Follana *et al.* calculation [2] by 3.2 standard deviations, while the result for  $f_{D^+} = (205.8 \pm 8.5 \pm 2.5)$  MeV is in good agreement. This discrepancy could be due to physics beyond the standard model [8], or systematic uncertainties that are not understood in the LQCD calculation or the experimental measurements, or unlikely statistical fluctuations in the experimental measurements or the LQCD 34<sup>th</sup> International Conference on High Energy Physics, Philadelphia, 2008

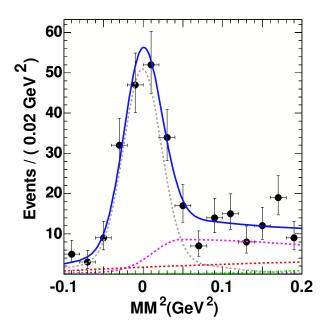


Figure 5: The MM<sup>2</sup> distribution. The dashed (grey) Gaussian shaped curve peaked near zero is the  $\mu^+\nu$  component, while the dashed (purple) curve that rises sharply from zero and then flattens out shows the  $\tau^+\nu$  component. The two lines are background components. The solid curve shows the sum.

calculation. Fits to the CKM matrix parameters use theoretical predictions of  $f_{B_s}/B_d$ . As similar calculations are used for  $f_{B_s}/B_d$ , we need to be concerned with them.

### Acknowledgments

I thank the U. S. National Science Foundation for support. Excellent conversations were had with P. Chang, A. Kronfeld and S. Stone.

### References

- J. L. Rosner and S. Stone, "Decay Constants of Charged Pseudoscalar Mesons," arXiv:0802.1043 [hep-ex], also in PDG 2008.
- [2] E. Follana et al. (HPQCD and UKQCD), Phys. Rev. Lett. 100, 062002 (2008); see also C. Aubin et al. (FNAL Lattice, HPQCD & MILC), Phys. Rev. Lett. 95, 122002 (2005).
- [3] B. I. Eisenstein, et al. (CLEO), Phy. Rev. D 78, 052003 (2008).
- [4] For notational convenance, the  $D^-$  is referred to for the fully reconstructed tag, although  $D^+$  states are also used.
- [5] W.-M. Yao et al., Journal of Physics, G33, 1 (2006).
- [6] K. M. Ecklund et al. (CLEO), Phys. Rev. Lett. 100, 161801 (2008).
- [7] K. Abe et al. (Belle), [arXiv:0709.1340] (2007).
- [8] B. A. Dobrescu and A. S. Kronfeld, arXiv:0803.0512 [hep-ph].