Probing the last scattering surface through the recent and future CMB observations

Jaiseung Kim¹, Pavel Naselsky¹, Lev Krukier², Victor Datsyuk² and Oleg Datsyuk²

- ¹ Niels Bohr Institute, Blegdamsvej 17, DK-2100 Copenhagen, Denmark
- ² Southern Federal University 105, B. Sadovaya, Rostov-on-Don, Russia

E-mail: jkim@nbi.dk

Abstract. We have constrained the extended (delayed and accelerated) models of hydrogen recombination, by investigating associated changes of the position and the width of the last scattering surface. Using the recent CMB and SDSS data, we find that the recent data constraints favor the accelerated recombination model, though the other models (standard, delayed recombination) are not ruled out at 1- σ confidence level. If the accelerated recombination had actually occurred in our early Universe, baryonic clustering on small-scales is likely to be the cause of it. By comparing the ionization history of baryonic cloud models with that of the best-fit accelerated recombination model, we find that some portion of our early Universe has baryonic underdensity. We have made the forecast on the PLANCK data constraint, which shows that we will be able to rule out the standard or delayed recombination models, if the recombination in our early Universe had proceeded with $\epsilon_{\alpha} \sim -0.01$ or lower, and residual foregrounds and systematic effects are negligible.

PACS numbers: 98.70.Vc, 98.80.Bp, 98.80.-k, 98.80.Es

1. Introduction

The recombination process of cosmic plasma, which have occurred around the redshift $z_{rec} \simeq 1100$, decouples photons from baryons [1, 2]. In the presence of Ly- α photon sources, the recombination process might proceed with delay [3, 4, 5], or with acceleration in the presence of baryonic clustering on small-scales [6, 7, 8]. The Cosmic Microwave Background (CMB) anisotropy, which is sensitive to the ionization history of our Universe, is affected by delay or acceleration of the recombination process [3, 4, 5, 6, 7]. The major effect on the CMB anisotropy is expected in the CMB polarization and small angular scale temperature anisotropy [4, 5, 6, 8]. The five year data of the Wilkinson Microwave Anisotropy Probe (WMAP) [9, 10, 11] is released and the recent ground-based CMB observations such as the ACBAR [12, 13] and QUaD [14, 15, 16] provide information complementary to the WMAP data. In near future, PLANCK surveyor [17] is going to measure CMB temperature and polarization anisotropy with great accuracy over wide range of angular scales. In this paper, we investigate the recombination models and baryonic cloud models, using the recent CMB and SDSS data.

The outline of this paper is as follows. In Section 2, we investigate the extended recombination models and shows that the data constraints favor accelerated recombination models. In Section 3, we discuss and constrain baryonic cloud models. In Section 4, we make the forecast on the PLANCK data constraint. In Section 5, we summarize our investigation with conclusion.

2. Distortion on the standard ionization history

The presence of extra resonance photon sources may delay the recombination of cosmic plasma [3, 4, 5, 6], while the presence of baryonic clustering on small scales may accelerate the recombination [6, 7, 8]. The simplest model for the production of extra resonance photons n_{α} is given by [3, 6]:

$$\frac{d n_{\alpha}}{d t} = \epsilon_{\alpha}(z) H(z) n, \tag{1}$$

where n is the number density of atoms, H(z) is the Hubble expansion rate at a redshift z, and $\epsilon_{\alpha}(z)$ is a parameter dependent on the production mechanism. Since thickness of the last scattering surface is very small in comparison to the horizon of the last scattering surface L_{ls} , the dependence of $\epsilon_{\alpha}(z)$ on z can be parametrized as $\epsilon_{\alpha}(z_{rec}) + o(\Delta/L_{ls})$. Hence, we use the approximation $\epsilon_{\alpha}(z) \approx \epsilon_{\alpha}(z_{rec})$ through our investigation. Though Eq. 1 was originally proposed for the delayed recombination, we use Eq. 1 to model the accelerated recombination by assigning negative values to ϵ_{α} [6, 7, 8]. However, it should be noted that the physical basis of the accelerated recombination (i.e. baryonic clustering on small scales) is different from that of the delayed recombination. We also would like to point out that the distortion on the CMB black body spectrum by extended recombination process $(0 < |\epsilon_{\alpha}| < 1)$ is negligible in comparison with the

distortion by the re-ionization (see [18] for details), and is well within the COBE FIRAS data constraint [19].

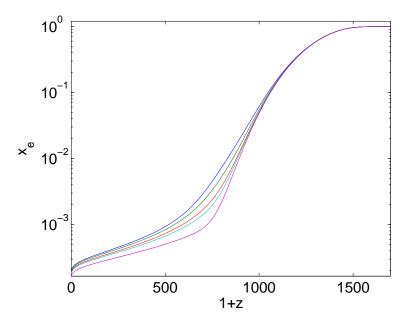


Figure 1. Ionization history for $\epsilon_{\alpha} = 0.3, 0.1, 0, -0.03, -0.07$ (from the highest curve to the lowest)

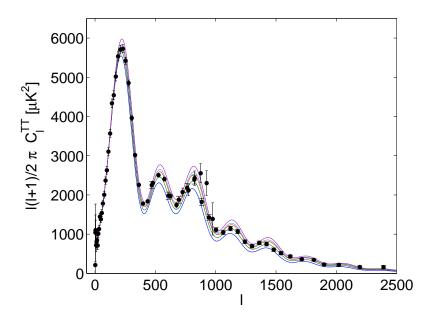


Figure 2. Temperature anisotropy power spectrum for $\epsilon_{\alpha} = -0.07, -0.03, 0, 0.1, 0.3$ in the descending order of Doppler peak heights. The ACBAR 2008 and the binned WMAP 5 year data are shown with error bars.

By making a small modification to the RECFAST code [20, 21, 22], we have computed the ionization fraction x_e for various ϵ_{α} and plotted them in Fig. 1. We may see that

the ionization fraction x_e of the recombination models $\epsilon_{\alpha} < 0$ drops much faster than the standard model $\epsilon_{\alpha} = 0$, while x_e of the recombination models $\epsilon_{\alpha} > 0$ drops much slower.

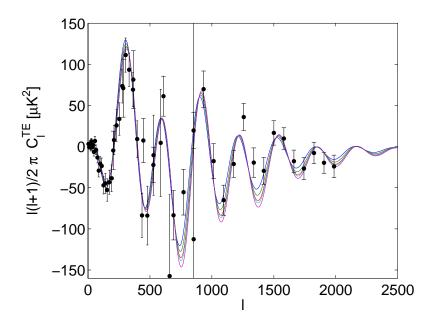


Figure 3. Temperature-E mode correlation for $\epsilon_{\alpha} = -0.07$, -0.03, 0, 0.1, 0.3 in the ascending order of trough heights. The QUaD data are shown with error bars.

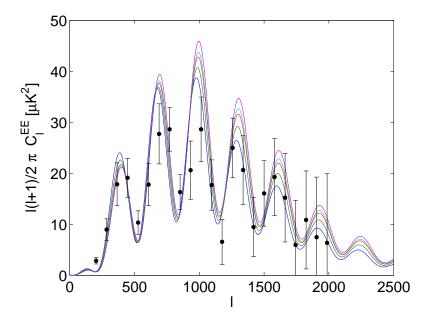


Figure 4. E mode power spectrum for $\epsilon_{\alpha}=-0.07,\,-0.03,\,0,\,0.1,\,0.3$ in the descending order of Doppler peak heights. The QUaD data are shown with error bars.

In Fig. 2, 3 and 4, we show the temperature power spectra, E mode power spectra

and TE correlation for various ϵ_{α} . It is worth noting that the location and heights of the Doppler peaks are affected by the delay and acceleration of the recombination. As shown in Fig. 2, the accelerated recombination models ($\epsilon_{\alpha} < -0.07$) are not in good agreement with the WMAP data constraint (e.g. the first Doppler peak), and the delayed recombination models ($\epsilon_{\alpha} > 0.3$) are ruled out [4]. Hence we have investigated the recombination models ($-0.07 \le \epsilon_{\alpha} \le 0.3$). For data constraints, we have used the Sloan Digital Sky Survey (SDSS) data [23, 24, 25] and the recent CMB observations (the WMAP 5 year data [9, 10], the ACBAR 2008 [12, 13] and the QUaD [14, 15, 16]). Through small modifications to the CosmoMC package [26], we have included the parameter ϵ_{α} of the prior distribution $-0.07 \le \epsilon_{\alpha} \le 0.3$ in the cosmological parameter estimation and explored the multi-dimensional parameter space ($\Omega_b h^2$, $\Omega_c h^2$, τ , n_s , $\log[10^{10}A_s]$, H_0 , ϵ_{α}) by fitting the matter power spectra to the SDSS data, and the CMB anisotropy power spectra C_l^{TT} , C_l^{TE} and C_l^{EE} to the recent CMB observations (WMAP5YR + ACBAR + QUaD).

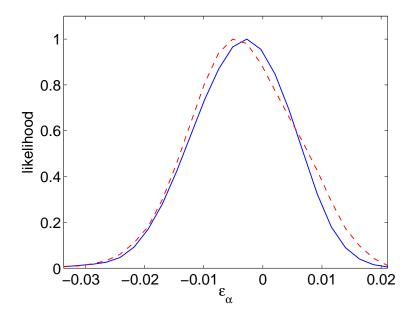


Figure 5. CMB + SDSS: the marginalized likelihood (the solid curve), the mean likelihood (the dashed curve). The normalization is chosen such that the peak value is equal to unity.

We have run the modified CosmoMC on a MPI cluster with 6 chains. For the convergence criterion, we have adopted the Gelman and Rubin's "variance of chain means" and set the R-1 statistic to 0.03 for stopping criterion [27, 28]. The convergence, which is measured by the R-1 statistic, is 0.0262 and 15107 chains steps are used.

In Fig. 5, we show the marginalized likelihood and mean likelihood of ϵ_{α} , given those observations. The solid lines and dotted lines correspond to the marginalized likelihood and the mean likelihood respectively (for distinction between marginalized likelihood and mean likelihood, refer to [26]). Though we are aware that CosmoMC

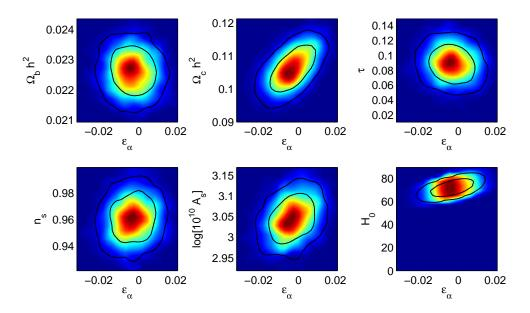


Figure 6. The marginalized likelihood in the plane of ϵ_{α} versus 6 basic parameters, using the CMB + SDSS constraint. Two contour lines correspond to 1σ and 2σ levels.

does not provide a precise best-fit value, we quote the best-fit value from CosmoMC as often done in literature. Using the recent CMB + SDSS observation constraints, we find $\epsilon_{\alpha} = -0.00342^{+0.0185}_{-0.0237}$ at 1σ confidence level and $\epsilon_{\alpha} = -0.00342^{+0.0214}_{-0.0305}$ at 2σ confidence level. As also shown in Fig. 5, the current data constraints favor accelerated recombination models, though $\epsilon_{\alpha} \geq 0$ is still in 1σ confidence interval. In Fig. 6, we have plotted the marginalized distribution and mean likelihoods in the plane of ϵ_{α} versus $\{\Omega_b h^2, \Omega_c h^2, \tau, n_s, \log[10^{10} A_s], H_0\}$. We summarize 1σ constraints on cosmological parameters in Table 1, given CMB + SDSS data. In comparison to the cosmological parameters estimated with the standard recombination model [11], optical depth τ is affected most, while other cosmological parameters are affected negligibly.

Table 1. cosmological parameters of Λ CDM + the extended recombination model constrained by WMAP5YR + ACBAR + QUaD + SDSS data

parameter	1σ constraint	
$\Omega_b h^2$	$0.0229^{+0.001}_{-0.0017}$	
$\Omega_c h^2$	$0.1066^{+0.0114}_{-0.0121}$	
au	$0.0930^{+0.0384}_{-0.0448}$	
n_s	$0.9625^{+0.0316}_{-0.0317}$	
$\log[10^{10}A_s]$ at $k_0 = 0.005/\text{Mpc}$	$3.0547^{+0.0912}_{-0.1075}$	
H_0	$71.7303_{-8.6242}^{+9.4648} \text{ km/s/Mpc}$	
ϵ_{lpha}	$-0.0034_{-0.0237}^{+0.0185}$	

3. Small-scale baryonic cloud models and accelerated recombination

As discussed in [7], the presence of the baryonic clustering in the range of very small mass scales $M \sim 10 - 10^5 M_{\odot}$ can cause accelerated recombination. The simplest model for baryonic clustering is given by a baryonic cloud model [7] as follows:

$$\bar{\rho}_b = \rho_{b,in} f + \rho_{b,out} (1 - f) \tag{2}$$

, where $\bar{\rho}_b$ is the mean density of baryonic matter, and $\rho_{b,out}$ and $\rho_{b,in}$ are the baryonic density of baryonic clouds and intercloud regions respectively, and f is the total volume fraction of intercloud regions. Denoting the baryoninc density contrast between intercloud region and clouds by $\xi = \rho_{b,in}/\rho_{b,out}$, it may be easily shown that

$$\rho_{b,in} = \frac{\xi \bar{\rho}_b}{1 + f(\xi - 1)}, \quad \rho_{b,out} = \frac{\bar{\rho}_b}{1 + f(\xi - 1)}.$$
 (3)

On the other hand, in the presence of baryonic clouds, there arises diffusion from clouds into intercloud regions, washing out density contrast. The characteristic scale of such diffusion is close to the Jean's length, $R_J \sim c_s \eta_r$, where c_s is the baryonic speed of sound and $\eta_r = \int c dt/a(t)$ is the conformal time corresponding to the recombination time. Baryonic clouds of mass scales $M \sim 10 - 10^5 M_{\odot}$ has length scale $R_{\alpha} < R_J < R < R_{\gamma}$, where R_{α} and R_{γ} are the mean free path of resonance photons and CMB photons respectively. Hence we may neglect baryonic diffusion. Free electron density of clouds and intercloud regions, which we denote by $n_{e,out}$ and $n_{e,in}$ respectively, are given by

$$n_{e,in} = x_{e,in} \left(1 - \frac{Y_{p,in}}{2} \right) n_{b,in}, \quad n_{e,out} = x_{e,out} \left(1 - \frac{Y_{p,out}}{2} \right) n_{b,out},$$
 (4)

where $x_{e,out}$ and $x_{e,in}$ are the ionization fraction of clouds and intercloud regions, and Y_p and n_b are the mass fraction of ⁴He and baryon number density respectively. The ionization fraction x_e is given by $n_e/(n_e+n_p)$, where n_p is the total number density of free protons and protons trapped in nucleus. Since scales of baryonic clouds are smaller than the mean free path of CMB photons, the effective ionization fraction, which CMB anisotropy is sensitive to, is given by the mean ionization fraction:

$$\langle x_e \rangle = \frac{\langle n_e \rangle}{\langle n_b \rangle} / \left(1 - \frac{\langle Y_p \rangle}{2} \right),$$
 (5)

where the mean value of free electron density is given by [7]:

$$\langle n_e \rangle = n_{e,in} f + n_{e,out} (1 - f).$$

Using Eq. 2, 4 and Eq. 5, we may show that the effective ionization fraction has the following relation to the ionization fraction of clouds and intercloud regions:

$$\langle x_e \rangle = x_{e,in} G_{in} + x_{e,out} G_{out}, \tag{6}$$

where

$$G_{in} = \frac{\xi f}{1 + f(\xi - 1)} \left(\frac{1 - Y_{p,in}/2}{1 - \langle Y_p \rangle/2} \right),$$
 (7)

$$G_{out} = \frac{1 - f}{1 + f(\xi - 1)} \left(\frac{1 - Y_{p,out}/2}{1 - \langle Y_p \rangle/2} \right). \tag{8}$$

We would like to remind that the effective ionization fraction $\langle x_e \rangle$ is not necessarily equal to the ionization fraction of homogeneous baryonic model (i.e. $\xi = 1$), because the recombination process has non-linear dependence on baryonic density.

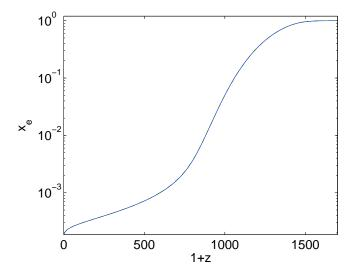


Figure 7. Ionization history of the accelerated recombination model ($\epsilon_{\alpha} = -0.0034$) and the baryonic cloud model (f = 0.019, $\xi = 0.038$): the solid curve shows the ionization history of the accelerated recombination model and the dashed curve shows ionization history of a baryonic cloud model. Two curves are visually identical.

As presented in the previous section, the CMB data constraints with or without SDSS data favor the accelerated recombination models. Given certain values of f and ξ , we can compute ionization history (i.e. $x_{\rm e}(z)$) of cloud and intercloud region, using the RECFAST with the respective values of Y_p and $\Omega_{\rm b}$ for cloud and intercloud region. Exploring two dimensional parameter space (f, ξ) , we have fitted the ionization history of baryonic cloud models to the best-fit accelerated recombination model. In Fig. 7, we show the ionization fraction x_e as a function of redshift z. The solid curve shows the ionization fraction x_e of the accelerated recombination model ($\epsilon_{\alpha} = -0.0034$), while the dashed curve shows the mean ionization fraction of the fitted baryonic cloud model $(f = 0.019, \xi = 0.038)$. As shown in Fig. 7, two curves in Fig. 7 are visually indistinguishable and the fitting errors are within the accuracy of RECFAST [29].

Table 2. Best-fit baryonic cloud model

Constraints	ϵ_{lpha}	f	ξ	$ ho_{b,in}/ar ho_b$	$ ho_{b,out}/ar ho_b$
CMB + SDSS	-0.0034	0.019	0.038	0.04	1.02

Provided that $\epsilon_{\alpha} = -0.0034$, we find that baryonic clouds with baryonic density $1.02 \,\bar{\rho}_{\rm b}$ occupy $\sim 98\%$ of the total volume in our early Universe, while intercloud regions with baryonic density $0.04 \,\bar{\rho}_{\rm b}$ occupy $\sim 2\%$. In Table. 2, we summarize the best-fit values of f, ξ , $\rho_{b,in}/\bar{\rho}_b$ and $\rho_{b,out}/\bar{\rho}_b$.

4. Forecast on the PLANCK data constraint

In this section, we forecast the PLANCK data constraint on ϵ_{α} . We have assumed FWHM=10', $\Delta T/T = 2.5$ (Stokes I) and $\Delta T/T = 4$ (Stokes Q&U) [17, 30]. The pixel size is assumed to be equivalent to HEALPix [31, 32] pixellization of Nside=1024 (Res 10). Assuming isotropic noise, we compute noise power spectrum as follows:

$$N_l = N_0 \,\Delta\Omega \,\mathrm{e}^{l^2 \sigma^2} \tag{9}$$

, where $\sigma = \text{FWHM}/\sqrt(8 \ln 2)$, N_0 is noise variance per pixel and $\Delta\Omega$ is the solid angle of a single pixel [1].

We have obtained the forecast by feeding the PLANCK mock data and the SDSS data to the CosmoMC. The Planck mock data are generated by drawing spherical harmonic coefficients ($2 \le l \le 1500$) of signal and noise respectively from Gaussian distributions, whose variance are equal to the CMB power spectra and Eq. 9 respectively. We have obtained the CMB power spectra by using CAMB [33] with the modified RECFAST and $\epsilon_{\alpha} = -0.01$. In the Fig. 8, we show the marginalized likelihood (the solid curve) and the mean likelihoods (the dashed curve) of ϵ_{α} , given the Planck mock data.

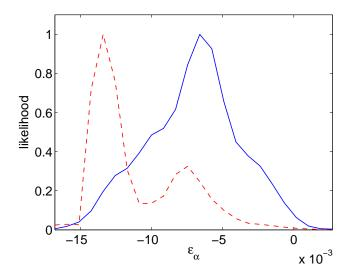


Figure 8. Planck mock data ($\epsilon_{\alpha} = -0.01$): the marginalized likelihood (the solid curve), the mean likelihood (the dashed curve). The normalization is chosen such that the peak value is equal to unity.

Given the mock data, the CosmoMC finds $-0.015 < \epsilon_{\alpha} < -3.5 \times 10^{-6}$ and $-0.017 < \epsilon_{\alpha} < 0.0023$ at 1σ and 2σ level respectively, which is similar to the forecast by [5]. While the CosmoMC forecast in Fig. 8 is made with the mock data of $\epsilon_{\alpha} = -0.01$, we need to make forecast for ϵ_{α} of various values. However, it is not practically feasible to run CosmoMC for various ϵ_{α} because of time usually required for running CosmoMC. Hence, we have estimated 1σ interval for various ϵ_{α} via the Fisher matrix [1, 34], which

is given by [1, 34]:

$$\mathcal{F}_{ij} = \langle -\frac{\partial^2 (\ln \mathcal{L})}{\partial \lambda_i \partial \lambda_j} \rangle \tag{10}$$

$$= \frac{1}{2} \text{Tr} \left[\frac{\partial \mathbf{S}}{\partial \lambda_i} (\mathbf{S} + \mathbf{N})^{-1} \frac{\partial \mathbf{S}}{\partial \lambda_i} (\mathbf{S} + \mathbf{N})^{-1} \right], \tag{11}$$

where λ_i denotes the parameters to be estimated. Evaluated at the maximum of the likelihood, the square root of diagonal element of the inverse Fisher matrix yields the marginalized $1 - \sigma$ error on the parameter estimation [1, 34]. The likelihood function for temperature and polarization anisotropy may be written as follows [35]:

$$\mathcal{L} = \frac{1}{(2\pi)^{\frac{N}{2}} |\mathbf{S} + \mathbf{N}|^{\frac{1}{2}}} \exp\left[-\frac{1}{2} \Delta (\mathbf{S} + \mathbf{N})^{-1} \Delta\right],$$

where N is the number of data, Δ is a data vector, \mathbf{S} is a signal covariance matrix and \mathbf{N} is a noise covariance matrix. We expand anisotropy map in spherical harmonics so that our data vector Δ consists of spherical harmonic coefficients a_{lm}^T and a_{lm}^E . In general, the computation of Eq. 11 for the high resolution whole-sky observation such as the PLANCK observation is not possible on the modern computer at this moment. To facilitate the computation, we have made a few approximations. We assume very effective foreground cleaning with no need for sky masking and uniform instrument noise so that the signal and noise covariance matrices are block-diagonal and do no depend on spherical harmonic index m. In such configuration, signal and noise covariance matrices are given by:

$$\mathbf{S} = \operatorname{diag}\left(\begin{pmatrix} C_2^{TT} & C_2^{TE} \\ C_2^{TE} & C_2^{EE} \end{pmatrix}, \dots, \begin{pmatrix} C_l^{TT} & C_l^{TE} \\ C_l^{TE} & C_l^{EE} \end{pmatrix}, \dots, \begin{pmatrix} C_l^{TT} & C_l^{TE} \\ C_l^{TE} & C_l^{EE} \end{pmatrix}, \dots, \begin{pmatrix} C_l^{TT} & C_l^{TE} \\ C_l^{TE} & C_l^{EE} \end{pmatrix} \right),$$

and

$$\mathbf{N} = \operatorname{diag}\left(\left(\begin{array}{cc} N_2 & 0 \\ 0 & N_2 \end{array}\right), \cdots, \left(\begin{array}{cc} N_l & 0 \\ 0 & N_l \end{array}\right), \cdots, \left(\begin{array}{cc} N_l & 0 \\ 0 & N_l \end{array}\right)\right).$$

Taking into account the repeating pattern of diagonal blocks, we may show

$$\frac{1}{2} \text{Tr} \left[\frac{\partial \mathbf{S}}{\partial \lambda_i} (\mathbf{S} + \mathbf{N})^{-1} \frac{\partial \mathbf{S}}{\partial \lambda_j} (\mathbf{S} + \mathbf{N})^{-1} \right] = \frac{1}{2} \text{Tr} \left[\mathbf{L} \frac{\partial \tilde{\mathbf{S}}}{\partial \lambda_i} (\tilde{\mathbf{S}} + \tilde{\mathbf{N}})^{-1} \frac{\partial \tilde{\mathbf{S}}}{\partial \lambda_j} (\tilde{\mathbf{S}} + \tilde{\mathbf{N}})^{-1} \right], \tag{12}$$

where

$$\mathbf{L} = \operatorname{diag}\left(\left(\begin{array}{cc} 5 & 0 \\ 0 & 5 \end{array}\right), \cdots, \left(\begin{array}{cc} 2l+1 & 0 \\ 0 & 2l+1 \end{array}\right)\right),$$

$$\tilde{\mathbf{S}} = \operatorname{diag}\left(\left(\begin{array}{cc} C_2^{TT} & C_2^{TE} \\ C_2^{TE} & C_2^{EE} \end{array}\right), \cdots, \left(\begin{array}{cc} C_l^{TT} & C_l^{TE} \\ C_l^{TE} & C_l^{EE} \end{array}\right)\right),$$

$$\tilde{\mathbf{N}} = \operatorname{diag}\left(\left(\begin{array}{cc} N_2 & 0\\ 0 & N_2 \end{array}\right), \cdots, \left(\begin{array}{cc} N_l & 0\\ 0 & N_l \end{array}\right)\right).$$

The right hand side of Eq. 12 can be easily computed in reasonable amount of time even for Post-PLANCK whole-sky observations. We chose six basic parameters $(\Omega_b h^2, \Omega_c h^2, h, A_s, n_s)$ plus ϵ_{α} for estimation parameters and set the values of basic six parameters to the WMAP best-fit values [11, 35, 36]. Due to non-linear dependence of CMB power spectra on parameter λ_i , we resorted to numerical differentiation to obtain $\partial \tilde{\mathbf{S}}/\partial \lambda_i$. The numerical derivatives are obtained by computing the following:

$$\frac{C_l(\lambda_i + \frac{1}{2}\Delta\lambda_i) - C_l(\lambda_i - \frac{1}{2}\Delta\lambda_i)}{\Delta\lambda_i},\tag{13}$$

where we have set $\Delta \lambda_i/\lambda_i = 10^{-3}$ for six parameters. For the given set of parameter λ_i , we have computed C_l^{TT} , C_l^{TE} , C_l^{EE} , using CAMB [33] with the modified RECFAST. While we have made the forecast for various ϵ_{α} in the range of $-0.07 \le \epsilon_{\alpha} \le -0.3$, we find that Eq. 13 has numerical instability for $\Delta \epsilon_{\alpha}$ of very small values. Hence, we fixed $\Delta \epsilon_{\alpha}$ to be -0.001 instead of setting $\Delta \epsilon_{\alpha}/\epsilon_{\alpha} = 10^{-3}$.

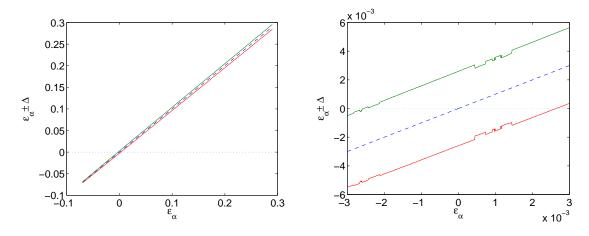


Figure 9. forecast on ϵ_{α} estimation from the PLANCK data

The left plot in Fig. 9 shows the estimation error for $-0.07 \le \epsilon_{\alpha} \le 0.3$, while the right one shows the estimation error in the vicinity of $\epsilon_{\alpha} = 0$. Two solid lines denote the boundary of 1σ confidence interval and the dashed line shows the central values of 1σ interval, which are set to the true values of ϵ_{α} . We find that 1σ error tends to increase with decreasing ϵ_{α} and approaches ~ 0.005 . We also find that the 1σ error forecast by Fisher matrix method is smaller than the 1σ forecast by CosmoMC. The discrepancy between CosmoMC forecast and Fisher matrix forecast is attributed to the deviation of parameter likelihood from Gaussian distribution. While Fisher matrix forecast is based on the marginalized likelihood with Gaussian approximation, CosmoMC forecast estimates 1σ and 2σ interval from mean likelihood ‡. However, we can learn from the Fisher matrix forecast that 1σ error for $-0.7 \le \epsilon_{\alpha} \le 0.3$ are at the same order of magnitude, which

‡ For Gaussian distribution, marginalized likelihood and mean likelihood are identical.

provides complementary information to the CosmoMC forecast. For CosmoMC forecast as well as Fisher matrix forecast, we have neglected residual foregrounds and systematic effects including anisotropy of instrument noise and beam asymmetry, which will be additional effective sources of noise. Hence, our forecast should be regarded as more of a lower limit on the estimation variance.

5. Discussion

We have investigated the extended recombination models, using the recent CMB and SDSS data. We find that the data constraints favor accelerated recombination models, though other recombination models (standard, delayed recombination) are not ruled out at 1σ confidence level. By comparing the ionization history of baryonic cloud models with the best-fit accelerated recombination model, we have constrained the baryonic cloud models, from which we find that our early Universe might have slight overdensity of baryonic matter $\sim 1.02 \,\bar{\rho}_{\rm b}$ for $\sim 98\%$ of total volume and underdensity of baryonic matter $\sim 0.04 \,\bar{\rho}_{\rm b}$ for the rest of space. The origin of primordial baryonic clouds, if exists, might be associated with inhomogeneous baryogenesis [37] in our very early Universe.

While we have constrained baryonic cloud models indirectly by fitting the ionization history, more accurate constraint will be obtained only when CMB power spectra of the baryonic cloud models are fitted directly to the data. Once we get enough evidence of accelerated recombination from the upcoming PLANCK data, we plan to constrain baryonic clouds models directly.

Acknowledgments

We are grateful to the anonymous referees for thorough reading and comments, which leads to improvements of this paper in many aspects. We acknowledge the use of the Legacy Archive for Microwave Background Data Analysis (LAMBDA), ACBAR 2008 and QUaD 2008 data. This work made use of the CosmoMC package [26] and RECFAST [20, 21, 22]. The numerical analysis was performed on the HPC cluster facility of the Southern Federal University of the Russia. This work is supported by FNU grants 272-06-0417, 272-07-0528 and 21-04-0355.

6. References

- [1] Scott Dodelson. Modern Cosmology. Academic Press, 2nd edition, 2003.
- [2] Viatcheslav Mukhanov. *Physical Foundations of Cosmology*. Cambridge University Press, 1st edition, 2005.
- [3] P.J.E. Peebles, Sara Seager, and Wayne Hu. Delayed recombination. *Astrophys. J. Lett.*, 539:L1–L4, 2001.
- [4] Rachel Bean, Alessandro Melchiorri, and Joe Silk. Cosmological constraints in the presence of ionizing and resonance radiation at recombination. *Phys. Rev. D*, 75:063505, 2007.
- [5] Silvia Galli, Rachel Bean, Alessandro Melchiorri, and Joseph Silk. Delayed recombination and cosmic parameters. 2008.

- [6] A.G. Doroshkevich, I.P. Naselsky, P.D. Naselsky, and I.D. Novikov. Ionization history of the cosmic plasma in the light of the recent CBI and future PLANCK data. Astrophys. J., 586:709, 2003.
- [7] Pavel Naselsky and Igor Novikov. The primordial baryonic clouds and their contribution to the cosmic microwave background anisotropy and polarization formation. *Mon. Not. R. Astron. Soc.*, 334:137, 2002.
- [8] Jaiseung Kim and Pavel Naselsky. The accelerated recombination, and the ACBAR and WMAP data. Astrophys. J. Lett., 678:L1, 2008.
- [9] G. Hinshaw and et al. Five-year wilkinson microwave anisotropy probe (WMAP) observations: Data processing, sky maps, and basic results. 2008. arXiv:0803.0732.
- [10] M. R. Nolta and et al. Five-year Wilkinson Microwave Anisotropy probe (WMAP) observations: Angular power spectra. submitted to ApJS, 2008. arXiv:0803.0593.
- [11] J. Dunkley, E. Komatsu, M. R. Nolta, D. N. Spergel, D. Larson, G. Hinshaw, L. Page, C. L. Bennett, B. Gold, N. Jarosik, J. L. Weiland, M. Halpern, R. S. Hill, A. Kogut, M. Limon, S. S. Meyer, G. S. Tucker, E. Wollack, and E. L. Wright. Five-year Wilkinson Microwave Anisotropy Probe (WMAP) observations: Likelihoods and parameters from the WMAP data. 2008.
- [12] M. C. Runyan, P. A. R. Ade, R. S. Bhatia, J. J. Bock, M. D. Daub, J. H. Goldstein, C. V. Haynes, W. L. Holzapfel, C. L. Kuo, A. E. Lange, J. Leong, M. Lueker, M. Newcomb, J. B. Peterson, J. Ruhl, G. Sirbi, E. Torbet, C. Tucker, A. D. Turner, and D. Woolsey. Acbar: The arcminute cosmology bolometer array receiver. Astrophys. J. Suppl., 149, 2003.
- [13] C. L. Reichardt, P. A. R. Ade, J. J. Bock, J. R. Bond, J. A. Brevik, C. R. Contaldi, M. D. Daub, J. T. Dempsey, J. H. Goldstein, W. L. Holzapfel, C. L. Kuo, A. E. Lange, M. Lueker, M. Newcomb, J. B. Peterson, J. Ruhl, M. C. Runyan, and Z. Staniszewski. High resolution cmb power spectrum from the complete ACBAR data set. To be submitted to ApJ, 2008. arXiv:0801.1491.
- [14] P. Ade, J. Bock, M. Bowden, M. L. Brown, G. Cahill, J. E. Carlstrom, P. G. Castro, S. Church, T. Culverhouse, R. Friedman, K. Ganga, W. K. Gear, J. Hinderks, J. Kovac, A. E. Lange, E. Leitch, S. J. Melhuish, J. A. Murphy, A. Orlando, R. Schwarz, C. O'Sullivan, L. Piccirillo, C. Pryke, N. Rajguru, B. Rusholme, A. N. Taylor, K. L. Thompson, E. Y. S. Wu, and M. Zemcov. First season quad cmb temperature and polarization power spectra. ApJ, page 22, 2008.
- [15] C. Pryke, P. Ade, J. Bock, M. Bowden, M. L. Brown, G. Cahill, P. G. Castro, S. Church, T. Culverhouse, R. Friedman, K. Ganga, W. K. Gear, S. Gupta, J. Hinderks, J. Kovac, A. E. Lange, E. Leitch, S. J. Melhuish, Y. Memari, J. A. Murphy, A. Orlando, R. Schwarz, C. O'Sullivan, L. Piccirillo, N. Rajguru, B. Rusholme, A. N. Taylor, K. L. Thompson, A. H. Turner, E. Y. S. Wu, and M. Zemcov. Second and third season quad cmb temperature and polarization power spectra. submitted to ApJ, 2008.
- [16] J. Hinderks, P. Ade, J. Bock, M. Bowden, M. L. Brown, G. Cahill, J. E. Carlstrom, P. G. Castro, S. Church, T. Culverhouse, R. Friedman, K. Ganga, W. K. Gear, S. Gupta, J. Harris, V. Haynes, J. Kovac, E. Kirby, A. E. Lange, E. Leitch, O. E. Mallie, S. Melhuish, A. Murphy, A. Orlando, R. Schwarz, C. O' Sullivan, L. Piccirillo, C. Pryke, N. Rajguru, B. Rusholme, A. N. Taylor, K. L. Thompson, C. Tucker, E. Y. S. Wu, and M. Zemcov. Quad: A high-resolution cosmic microwave background polarimeter. 2008.
- [17] J. A. Tauber. The Planck mission: Overview and current status. Astrophysical Letters and Communications, 37:145, 2000.
- [18] Pavel D. Naselsky and Lung-Yih Chiang. Antimatter from the cosmological baryogenesis and the anisotropies and polarization of the CMB radiation. *Phys. Rev. D*, 69:123518, 2004.
- [19] D. J. Fixsen, E. S. Cheng, J. M. Gales, J. C. Mather, R. A. Shafer, and E. L. Wright. The cosmic microwave background spectrum from the full COBE FIRAS data set. Astrophys. J., 473:576, 1996.
- [20] S. Seager, D. Sasselov, and D. Scott. A new calculation of the recombination epoch. *Astrophys. J. Lett.*, 523:L1, 1999.

- [21] S. Seager, D. Sasselov, and D. Scott. How exactly did the universe become neutral? Astrophys. J. Suppl., 128:407, 2000.
- [22] W.Y. Wong, A. Moss, and D. Scott. Spectral distortions to the cosmic microwave background from the recombination of hydrogen and helium. *MNRAS in press*, 2008. arXiv:0711.1357.
- [23] D. G. York and et al. The Sloan Digital Sky Survey: Technical summary. Astron. J., 120:1579, 2000.
- [24] D. Finkbeiner. Sloan Digital Sky Survey imaging of low galactic latitute fields: Technical summary and data release. *Astron. J.*, 128:2577, 2004.
- [25] J. Adelman-McCarthy and et al. The fifth data release of the Sloan Digital Sky Survey.
- [26] Antony Lewis and Sarah Bridle. Cosmological parameters from CMB and other data: a Monte-Carlo approach. *Phys. Rev. D*, 66:103511, 2002.
- [27] Andrew Gelman and Donald B. Rubin. Inference from iterative simulation using multiple sequences. Statistical Science, 7:457, 1992.
- [28] Stephen Brooks and Andrew Gelman. General methods for monitoring convergence of iterative simulations. *Journal of Computational and Graphical Statistics*, 7(4):434, 1998.
- [29] W.A. Fendt, J. Chluba, J.A. Rubino-Martin, and B.D. Wandelt. Rico: An accurate cosmological recombination code. 2008. arXiv:0807.2577.
- [30] J. Clavel and J. A. Tauber. The Planck mission. volume 15 of EAS Publications Series, page 395, 2005.
- [31] K. M. Gorski, B. D. Wandelt, F. K. Hansen, E. Hivon, and A. J. Banday. The HEALPix primer. astro-ph/9905275, 1999.
- [32] K. M. Gorski, E. Hivon, A. J. Banday, B. D. Wandelt, F. K. Hansen, M. Reinecke, and M. Bartelman. HEALPix – a framework for high resolution discretization, and fast analysis of data distributed on the sphere. Astrophys. J., 622:759, 2005. http://healpix.jpl.nasa.gov.
- [33] Antony Lewis, Anthony Challinor, and Anthony Lasenby. Efficient computation of CMB anisotropies in closed FRW models. *Astrophys. J.*, 538:473, 2000. http://camb.info/.
- [34] S. J. Bence (Author) K. F. Riley M. P. Hobson (Author). *Mathematical Methods for Physics and Engineering: A Comprehensive Guide*. Cambridge University Press, 3rd edition, 2006.
- [35] L. Verde, H. V. Peiris, D. N. Spergeland M. Noltaand C. L. Bennettand M. Halpernand G. Hinshawand N. Jarosikand A. Kogutand M. Limon, and S. S. Meyerand L. Pageand G. S. Tuckerand E. Wollackand E. L. Wright. First year wilkinson microwave anisotropy probe (WMAP) observations: Parameter estimation methodology. Astrophys. J. Suppl., 148:195, 2003.
- [36] D. N. Spergel and et al. Wilkinson Microwave Anisotropy probe WMAP three year results: Implications for cosmology. *Astrophys.J.Suppl.*, 170:377, 2007.
- [37] N. Kevlishvili A.D. Dolgov, M. Kawasaki. Inhomogeneous baryogenesis, cosmic antimatter, and dark matter. arXiv:0806.2986, 2008.