arXiv:0808.1935v1 [quant-ph] 14 Aug 2008

A Quantum Adiabatic Algorithm for Factorization and Its Experimental Implementation

Xinhua Peng¹, Zeyang Liao¹, Nanyang Xu¹, Gan Qin¹, Xianyi Zhou¹, Dieter Suter², and Jiangfeng Du¹

Hefei National Laboratory for Physical Sciences at Microscale and Department of Modern Physics,

University of Science and Technology of China, Hefei, Anhui 230026, People's Republic of China and

Fakultät Physik, Technische Universität Dortmund, 44221 Dortmund, Germany

(Dated: August 14, 2008)

We propose an adiabatic quantum algorithm capable of factorizing numbers, using fewer qubits than Shor's algorithm. We implement the algorithm in an NMR quantum information processor and experimentally factorize the number 21. Numerical simulations indicate that the running time grows only quadratically with the number of qubits.

PACS numbers: 87.23.Cc, 05.50.+q, 03.65.Ud

Using quantum mechanical systems as computational devices may be a possible way to build computers that are qualitatively more powerful than classical computers [1]. The algorithms that are adapted to the special capabilities of these devices are called quantum algorithms. One of the best known quantum algorithms is Shor's algorithm for integer factorization [2]. Since no efficient factorization algorithm is known for classical computers [3], various cryptographic techniques rely on the difficulty of finding the prime factors of large numbers [4]. However, in 1994, Peter Shor developed a quantum algorithm that can factorize large numbers in polynomial time [2]. This discovery was one of the main reasons for the subsequent strong interest in quantum computation. An experimental implementation of Shor's algorithm was demonstrated by Vandersypen et al. [5], using nuclear spins as qubits to find the prime factors of 15. More recent experiments by Lu et al. [6] and Lanyon et al. [7] used photons as qubits and found the same factors.

While Shor's algorithm and its experimental implementation are based on the circuit (or network) model of quantum computing, different models have been proposed later. Here, we consider the adiabatic quantum computing model proposed by Farhi et al [8], The basis of this model is the quantum adiabatic theorem: A quantum system remains in its instantaneous eigenstate if the system Hamiltonian varies slowly enough and if there is a gap between this eigenvalue and the rest of the Hamiltonian's spectrum [9, 10]. It has been proved to be equivalent to the conventional circuit model [11]. Several adiabatic quantum algorithms have been discussed, such as 3SAT and search of unstructured databases [8, 12, 13]. Compared to the network model, the adiabatic scheme appears to offer lower sentivity to some perturbations and thus improved robustness against errors due to dephasing, environmental noise and some unitary control errors [14, 15].

In this paper, we propose a factorization algorithm that uses the adiabatic approach to quantum information processing. We also implement this algorithm experimentally, using nuclear spin qubits to factorize the number 21.

There is a large class of numerical problems that can be brought into the form of an optimization problem. Many of them form hard problems. The quantum adiabatic computation supplies a possible method for solving these problems. It requires an initial Hamiltonian H_0 whose ground state $\psi_g(0)$ is well known, and a problem Hamiltonian H_P , whose ground state encodes the solution of the optimization problem. Implementing this method requires one to first prepare the system into the ground state of H_0 at t = 0. Subsequently, the Hamiltonian is changed, slowly enough for fulfilling the adiabatic condition, until it is turned into the problem Hamiltonian H_P after a time T. In the simplest case, the change of the Hamiltonian is realized by an interpolation scheme

$$H(t) = [1 - s(t)]H_0 + s(t)H_P, \qquad (1)$$

where the function $s(t): 0 \to 1$ parametrizes the interpolation. The solution of the optimization problem is then determined by measuring the final ground state $\psi_g(T)$ of H_P .

We now apply this approach to find nontrivial prime factors of an ℓ -digit integer $N = p \times q$ where p and q are prime numbers. Without loss of generality, we assume that N is odd (in case of even N, we could repeatedly divide N by 2 until an odd integer is obtained). We can write the factorization problem as an optimization problem by using the function $f(x, y) = (N - xy)^2$, in which the variables x and y are positive integers [16]. Clearly, the minimum of this function is reached when xand y are the factors of N.

To solve this optimization problem by the adiabatic quantum algorithm, we must construct a problem Hamiltonian for the function f(x, y), whose ground state is the solution. Generally, the eigenvalues of the problem Hamiltonian are f(x, y), and the corresponding eigenvectors $|x\rangle$ and $|y\rangle$ represent the variables x and y. These conditions are satisfied by

$$H_P = \sum_{x,y} f(x,y) |x,y\rangle \langle x,y|.$$
(2)

To determine the Hilbert space that we need for implementing this scheme, we first consider the possible range of the variables x and y. Since N is odd, its factors x and y must also be odd, i.e. its last bit is always 1 and can therefore be omitted during the adiabatic evolution. Without loss of generality, we choose x < y and $3 \le x \le \sqrt{N}, \sqrt{N} \le y \le \frac{N}{3}$. It is easy to prove that $n_x = m(\lfloor\sqrt{N}\rfloor_o) - 1 \le \lfloor\frac{\ell+1}{2}\rfloor - 1$ bits are sufficient to represent x and $n_y = m(\lfloor\frac{N}{3}\rfloor) - 1 \le \ell - 2$ bits to represent y, where $\lfloor a \rfloor (\lfloor a \rfloor_o)$ denotes the largest (odd) integer not larger than a, while m(b) denotes the smallest number of publics required are $n = n_x + n_y \le \lfloor\frac{\ell+1}{2}\rfloor + \ell - 3 \sim O(3l/2)$, which is less than the number of qubits used in Shor's algorithm $(2\ell+1+\lceil\log(2+\frac{1}{2\varepsilon})\rceil \sim O(2l))$, with ε the failure probability and $\lceil c \rceil$ denotes the smallest integer not less than c) [2].

Using the conventional computational basis $\{|0\rangle, |1\rangle\} = \{|\uparrow\rangle, |\downarrow\rangle\}$, it is straightforward to construct the problem Hamiltonian:

$$H_P = [NI - (2^{n_x - 1} \frac{I - \sigma_z^1}{2} + \dots + 2^1 \frac{I - \sigma_z^{n_x - 1}}{2} + I) \times (2^{n_y - 1} \frac{I - \sigma_z^{n_x}}{2} + \dots + 2^1 \frac{I - \sigma_z^{n_x}}{2} + I)]^2, \quad (3)$$

where I represents the unit operator and σ_z^i is the Pauli matrix of qubit *i*.

All computational basis states $|z_1z_2\cdots z_n\rangle$, with $z_i = 0$ or 1, are eigenstates of H_P and the corresponding eigenvalues are $(N - xy)^2$, in which x and y are represented by the bits $z_1\cdots z_{n_x}$ and $z_{n_x+1}\cdots z_n$, respectively. The lowest eigenvalue of H_P is 0, and the corresponding eigenstate (i.e., the ground state) $|p'\rangle|q'\rangle$ encodes the factors p = 2p' + 1 and q = 2q' + 1.

As the initial Hamiltonian, we choose

$$H(0) = g(\sigma_x^1 + \sigma_x^2 + \dots + \sigma_x^n).$$
(4)

This Hamiltonian describes a system, in which all the spins interact with the same magnetic field with strength g, oriented along the x-axis. Its ground state is

$$\begin{aligned} |\psi_g(0)\rangle &= \frac{|0\rangle - |1\rangle}{\sqrt{2}} \otimes \frac{|0\rangle - |1\rangle}{\sqrt{2}} \otimes \dots \otimes \frac{|0\rangle - |1\rangle}{\sqrt{2}} \\ &= \frac{1}{\sqrt{2^n}} \sum_{j=0}^{2^n} (-1)^{b(j)} |j\rangle, \end{aligned}$$
(5)

where b(j) is the parity of j (i.e. the number of 1s in the binary representation modulo 2). The initial state is thus an equal superposition of all computational basis states, each representing a combination of trial factors x and y.

In the adiabatic process, the system evolves under the time-dependent Hamiltonian (1) according to the Schrödinger equation:

$$i\frac{d}{dt}|\psi(t)\rangle = H(t)|\psi(t)\rangle,\tag{6}$$

with the initial condition $|\psi(0)\rangle = |\psi_g(0)\rangle$. The adiabatic theorem [9] ensures that, if the evolution time T is long enough, the quantum system will always be close to the ground state of H(t), and the final state will be the solution of the problem.

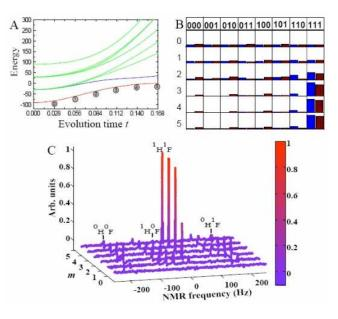


FIG. 1: (a) Energy level diagram for the adiabatic factorization of N = 21 when $s(t) = (t/T)^2$ and T = 0.168. (b) Occupation probabilities for the computational basis states $|z_1z_2z_3\rangle$ for the theoretical simulation (denoted by blue bars) and experimentally reconstructed populations of the computational basis states after m evolution steps (denoted by red bars). (c) Measured spectra of ¹³C for each adiabatic step. The four resonance lines of ¹³C are labeled by the corresponding states of the two other qubits. The spectra were adjusted as absorption spectra by 180° phase correction, which leads to positive amplitude indicating the $|1\rangle$ subspace of the ¹³C qubit. A color scale indicates peak intensities, which are in arbitrary units. The system starts in an equal weight superposition and evolves to the desired final state $|111\rangle$, which encodes the solution p = 3, q = 7.

As an example, we apply this algorithm to the factorization of 21. The number of qubits required to represent the two registers x and y is $n_x = m(\lfloor \sqrt{21} \rfloor_o) - 1 = 1$, $n_y = m(\lfloor \frac{21}{3} \rfloor) - 1 = 2$. Hence, the total number of qubits needed is n = 3. According to Eq.(3), the problem Hamiltonian is:

$$H_P = 210I + 84\sigma_z^1 + 88\sigma_z^2 + 44\sigma_z^3 - 20\sigma_z^1\sigma_z^2 - 10\sigma_z^1\sigma_z^3 + 20\sigma_z^2\sigma_z^3 - 16\sigma_z^1\sigma_z^2\sigma_z^3.$$
(7)

Its energy-level diagram is shown in Fig. 1 (a) where we used $s(t) = (t/T)^2$ to interpolate the Hamiltonian (1), a total evolution time T = 0.168 and g = 30. Under these conditions, the adiabatic condition is satisfied as the system evolves towards the desired final state at t = T. The blue bars in Fig. 1 (b) shows the numerical simulation for

the evolution of the occupation probabilities of the computational basis states $|z_1z_2z_3\rangle$ when the whole adiabatic evolution is divided into 6 equidistant steps. The ground state of the problem Hamiltonian, $|111\rangle$ encodes the value of x in the first bit, so $p = 2z_1 + 1 = 3$, and the value of y in the second and third bits, $q = 4z_2 + 2z_3 + 1 = 7$.

Now we turn to the real physical system (a three qubit NMR quantum processor) to demonstrate this algorithm. The three qubits are represented by the ¹H, ¹³C, and ¹⁹F nuclear spins of Diethyl-fluoromalonate. The molecular structure is shown in Fig. 2 (a), where the three nuclei used as qubits are marked by the oval. The natural Hamiltonian of the three-qubit system in the rotating frame is

$$\mathcal{H}_{NMR} = \sum_{i=1}^{3} \frac{\omega_i}{2} \sigma_z^i + \sum_{i< j, =1}^{3} \frac{\pi J_{ij}}{2} \sigma_z^i \sigma_z^j, \qquad (8)$$

where ω_i represent the field strengths and J_{ij} the coupling constants $J_{HC} = 161.3$ Hz, $J_{CF} = -192.2$ Hz and $J_{HC} = 47.6$ Hz. Experiments were carried out at room temperature, using a Bruker Avance II 500 MHz (11.7 Tesla) spectrometer equipped with a QXI probe with pulsed field gradient.

The experiment was divided into three steps (Fig. 2 (b)): initial state preparation into the ground state of H(0), adiabatic passage for the time-dependent H(t), and measurement of the final ground state of H(T). Starting from thermal equilibrium, we first created a pseudopure state (PPS) [20, 21] $\rho_{000} = \frac{1-\epsilon}{8}\mathbf{1} + \epsilon|000\rangle\langle000|$, with **1** representing the 8 × 8 unity operator and $\epsilon \approx 10^{-5}$ the polarization. The ground state of H(0) [Eq. (5)] was prepared from ρ_{000} by applying $\pi/2$ pulses along the -y axis to each qubit.

The adiabatic evolution of H(t) was approximated by M + 1 discrete steps [18, 19, 22]. Instead of the usual linear interpolation s(t) = t/T, we used a polynomial interpolation, $s_m = (m/M)^r$, with r integer and $0 \le m \le M$. The unitary evolution for the discrete adiabatic passage is then

$$U = \prod_{m=0}^{M} U_m = \prod_{m=0}^{M} e^{-iH_m\tau},$$
 (9)

where the duration of each step is $\tau = T/(M+1)$. The adiabatic limit is achieved when both $T, M \to \infty$ and $\tau \to 0$. Using Trotter's formula, we can approximately generate the unitary operators

$$U_m \approx e^{-iH_0(1-s_m)\frac{\tau}{2}} e^{-iH_P s_m \tau} e^{-iH_0(1-s_m)\frac{\tau}{2}} + O(\tau^3).$$

The pulse sequence for the implementation of the adiabatic evolution is shown in Fig. 2(c).

As a suitable set of parameters, we chose the values g = 30, r = 2, M = 5 and $\tau = 0.028$. This parameter set yields an adiabatic evolution that finds the solution in a

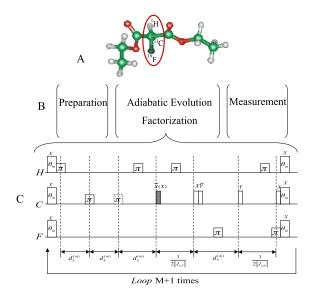


FIG. 2: (a) Molecular structure of Diethyl-fluoromalonate, (b) schematic representation of the experiment and (c) the pulse sequence that implements the adiabatic evolution for factorizing 21. The oval in (a) marks the three spins used as qubits. The rectangles in (c) labelled with θ_m represent rotations by an angle $g \left[1 - \left(\frac{m}{M}\right)^r\right] \tau$, while the narrow empty rectangles denote 90° rotations and the wide ones (labeled by π) denote the refocusing 180° pulses. The delays are $d_3^{(m)} =$ $10(\frac{m}{M})^r \tau(\frac{1}{\pi J_{HF}} + \frac{2}{\pi J_{HC}}), d_4^{(m)} = 10(\frac{m}{M})^r \tau(\frac{1}{\pi J_{HF}} - \frac{2}{\pi J_{HC}}),$ $d_5^{(m)} = \frac{1}{2|J_{CF}|} - 20(\frac{m}{M})^r \tau(\frac{1}{\pi J_{HC}} + \frac{1}{\pi |J_{CF}|}),$ and $d_7^{(m)} =$ $32(\frac{m}{M})^r \tau \frac{1}{\pi J_{HC}}$. Negative durations $d_5^{(m)} < 0$ according to this formula were implemented as positive ones, by omitting the dashed π pulse preceding $d_5^{(m)}$ and replacing the the gray -x pulse immediately after the period by an x pulse.

relatively efficient way. The theoretical fidelity is around 0.91. This means that the final state has more than 90% overlap with the true solution state corresponding to the factors.

To read out the final state, only the occupation numbers of the different computational basis states are required. To measure the populations, we first applied a pulsed field gradient to dephase transverse magnetization, and then a $[\pi/2]_{-y}^i$ read-out pulse to qubit *i* and measured the resulting free induction decay signal (FID). The readout procedure was applied to each of the three qubits in subsequent experiments. In the experiment, we used a sample in natural abundance, i.e. only $\approx 1\%$ of the molecules had a ¹³C nuclear spin. To distinguish those molecules against the large background, we read out all three qubits via the ¹³C channel, by applying SWAP gates and measuring the ¹³C qubit.

Figure 1 (c) shows experimental spectra obtained by reading out the ${}^{13}C$ qubit, at different instances during the adiabatic transfer. The spectrum consists of four resonance lines; in the figure, they are labeled by the corresponding logical states of the ¹H and ¹⁹F qubits. While these four resonance lines have initially comparable amplitude, the last 2 measurements find almost all the amplitude in the line at 15.5 Hz, which corresponds to the $|11\rangle$ state of the ¹H and ¹⁹F qubits. Since the amplitude is positive, the ¹³C qubit must also be in the $|1\rangle$ state. The red bars in Fig. 1 b) show the populations of the eight computational ground states. They were obtained from a least-squares fit to the spectra measured after reading out the three different qubits. The results confirm that the final state has a high occupation probability on the $|11\rangle$ state, which encodes the two factors p = 3 and q = 7.

These experimental results confirm that this adiabatic algorithm is capable of factorizing numbers. To assess its usefulness, we need to determine its time complexity. While we could not find an analytical expression for the running time as a function of the problem size, we performed numerical simulations to assess its efficiency [17]. For each possible problem size, we randomly chose 50 different integers with nontrivial prime factors. Then we numerically integrated the Schrödinger equation (6) by a fourth-order Runge-Kutta technique. For each run, we determined the evolution time required to reach a success probability between 0.12 and 0.13 [8].

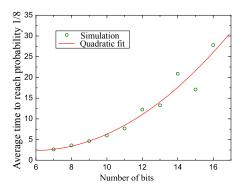


FIG. 3: Average evolution time for achieving the probability 1/8 for 50 instances as a function of the number of input bits n. The spheres represent the simulation data for the bit number $7 \le n \le 16$, while the solid line shows the quadratic fit to the data.

In Fig. 3, we plot the average of these evolution times against the problem size. The spheres represent simulated running times, while the solid line is a quadratic fit to the data. The good agreement between data points and fit suggests that the running time grows quadratically with the size of the problem, indicating that our algorithm scales polynomially and therefore may be efficient.

In conclusion, based on the adiabatic theorem, we propose a new quantum algorithm for factorizing integers. Compared to Shor's algorithm, the present method requires a significantly smaller number of qubits. The experimental implementation of this algorithm, using an NMR quantum simulator, shows excellent agreement with the theoretical expectations. To the best of our knowledge, this is the first experimental demonstration of a quantum algorithm that factorizes an integer larger than 15. Furthermore, a numerical simulation of factoring up to 16-bit integers indicates that this algorithm may be efficient.

ACKNOWLEDGEMENT

This work was supported by National Nature Science Foundation of China, the CAS, Ministry of Education of PRC, the National Fundamental Research Program, and the DFG through Su 192/19-1.

- M. A. Nielsen and I. L. Chuang, *Quantum Computation* and *Quantum Information*, Cambridge University Press, UK, 2000.
- [2] P. Shor, in Proc. 35th Annu. Symp. on the Foundations of Computer Science, editted by S.Goldwasser (IEEE Computer Society Press, Los Alamitos, California, 1994), p. 124-134.
- [3] D.E. Knuth, The Art of Computer Programming Vol. 2, Seminumerical Algorithms (Addison-Wesley Reading, Massachusetts, 1998).
- [4] N. Koblitz, A Course in Number Theory and Cryptography(Springer, New York, 1994).
- [5] L.M.K. Vandersypen et al, Nature 414, 883 (2001).
- [6] C. Lu et al, Phys. Rev. Lett **99**, 250504 (2007).
- [7] B.P. Lanyon et al, Phys. Rev. Lett 99, 250505 (2007).
- [8] E. Farhi et al, Science **292**, 472 (2001).
- [9] A. Messiah, Quantum Mechanics, North-Holland, Amsterdam 1962.
- [10] T. Kato, J. Phys. Soc. Jpn. 5, 435 (1950).
- [11] A. Mizel, D.A. Lidar and M. Mitchell, *Phys. Rev. Lett* 99, 070502 (2007).
- [12] L.K. Grover, Phys. Rev. Lett 79, 325 (1997).
- [13] J. Roland and N.J. Cerf, Phys. Rev. Lett 90, 067903 (2003).
- [14] A.M. Childs and E. Farhi, Phys. Rev. A 65, 012322 (2001).
- [15] J. Roland and N.J. Cerf, Phys. Rev. A 71, 032330 (2005).
- [16] G. Schaller and R. Schutzhold, quant-ph/0708.1882v1 (2007).
- [17] E. Farhi and J. Goldstone, "A Numerical Study of the Performance of a Quantum Adiabatic Evolution Algorithm for Satisfiability", quant-ph/0007071v1.
- [18] M. Steffen et al, Phys. Rev. A 65, 042308 (2002).
- [19] A. Mitra et al, Journal of Magnetic Resonance 177, 285 (2005).
- [20] D.G. Cory, A.E Fahmy and T.R Havel, Proc. Natl. Acad. Sci. 94, 1634 (1997).
- [21] N.A. Gershenfeld and I.L. Chuang, Science 275, 350 (1997).

[22] X. Peng, J. Du and D. Suter, Phys. Rev. A 71, 012307 (2005).