## Magnetic molecules created by hydrogenation of Polycyclic Aromatic Hydrocarbons

J. A. Vergés

Departamento de Teoría de la Materia Condensada, Instituto de Ciencia de Materiales de Madrid (CSIC), Cantoblanco, 28049 Madrid, Spain.\*

G. Chiappe and E. Louis

Departamento de Física Aplicada, Unidad Asociada del CSIC and Instituto Universitario de Materiales, Universidad de Alicante, San Vicente del Raspeig, 03690 Alicante, Spain.

L. Pastor-Abia and E. SanFabián

Departamento de Química Física, Unidad Asociada del CSIC and Instituto Universitario de Materiales, Universidad de Alicante, San Vicente del Raspeig, 03690 Alicante, Spain.

(Dated: July 30, 2008)

Present routes to produce magnetic organic-based materials adopt a common strategy: the use of magnetic species (atoms, polyradicals, etc.) as building blocks. We explore an alternative approach which consists of selective hydrogenation of Polycyclic Aromatic Hydrocarbons. Self-Consistent-Field (SCF) (Hartree–Fock and DFT) and multi-configurational (CISD and MCSCF) calculations on coronene and corannulene, both hexa-hydrogenated, show that the formation of stable high spin species is possible. The spin of the ground states is discussed in terms of the Hund rule and Lieb's theorem for bipartite lattices (alternant hydrocarbons in this case). This proposal opens a new door to magnetism in the organic world.

PACS numbers: 31.10.+z, 33.15.Kr, 31.15.aq, 75.50.Xx

### I. INTRODUCTION

Two successful routes that are being actually followed to produce magnetic organic materials<sup>1</sup> are the addition of magnetic atoms<sup>2</sup> and the use of polyradicals<sup>3</sup>. In particular, carbon-based nickel compounds that show spontaneous fielddependent magnetization and hysteresis at room temperature, have been recently synthesized<sup>2</sup>. Moreover, the combination of two radical modules with different spins has allowed the obtaining of organic polymers with ferro- or antiferromagnetic ordering<sup>4</sup>. Research on molecules containing polyradicals goes back to the early nineties<sup>3,5,6,7</sup> and has produced a variety of results as, for example, the synthesis of high spin organic molecules. In some of these molecules the failure of Hund's rule has been demonstrated<sup>5</sup>. On the other hand, experimental and theoretical evidence has been recently presented indicating that 5-dehydro-m-xylylene or DMX was the first example of an organic tri-radical with an open-shell doublet ground-state<sup>6,7</sup>. Both methods share a common strategy: the use of ingredients (either radicals or atoms) that provide a finite spin.

In this work we follow a different approach. Specifically, we predict the existence of spin polarized organic molecules derived from non magnetic  $\pi$ -conjugated Polycyclic Aromatic Hydrocarbons (PAHs) by selective hydrogenation of their peripheral C atoms. High hydrogenation of PAHs has been proposed as a method for hydrogen storage<sup>8</sup>. More recently, the feasibility of double hydrogenation of those compounds has been investigated theoretically<sup>9</sup>.

Our work is inspired upon Lieb's theorem for bipartite lattices that shows the appearance of magnetism whenever they are unbalanced<sup>10</sup>. According to Lieb, if a nearest neighbor model with a local on-site interaction is applicable to a bipartite lattice, the spin multiplicity of the ground state is  $|N_A - N_B| + 1$ , where  $N_A$  and  $N_B$  are the number of atoms in each sublattice. Most PAHs are alternant hydrocarbons where carbon atoms can be separated into two disjoint subsets so that an atom in one set only has neighbors in the other set (Figs. 1 and 2 show a colored version of the partition). The same theorem has been used to support the existence of magnetism in graphene ribbons and islands<sup>11</sup>. All work we know is based on single-determinantal methods, i.e., on a more or less sophisticated form of Self-Consistent-Field (SCF) calculation. Let us remark that being  $\pi$ -orbital magnetism a direct result of the strong correlation among  $\pi$ -electrons, only methods designed explicitly to catch these effects (like CISD and MCSCF, used in our work) can help to resolve the doubts regarding the appearance of magnetism in graphite-derived systems.

The rest of the paper is organized as follows. The *ab initio* methods (both mono- and multi-determinantal) used in this work are discussed in some detail in section II, while the results obtained with those methods are reported and discussed in section III. Section IV in turn is devoted to the analysis of the *ab initio* results by means of model Hamiltonians, in particular the Hubbard and the Pariser-Parr-Pople Hamiltonians. Finally, the conclusions of our work are gathered in section V.

## II. AB INITIO CALCULATIONS: METHODS AND NUMERICAL PROCEDURES

Calculations of the spin states of the molecules of Figs. 1 and 2 were done using the following basis functions sets: MIDI<sup>12</sup>, cc-pVDZ and cc-pVTZ<sup>13</sup>. Although the latter set guarantees a sufficient precision, varying the dimension of the variational space allowed to check the reliability of our results. SCF calculations were carried out at the Restricted-Hartree-Fock (RHF) level and by means of the hybrid den-

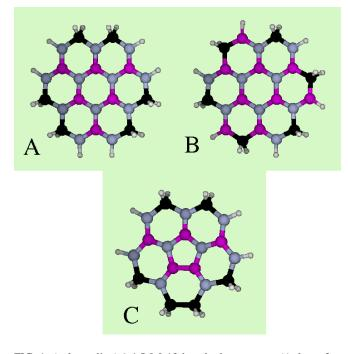


FIG. 1: (color online) 1,4,5,8,9,12-hexahydrocoronene (A, hereafter referred to as  $D_{3h}$  according to its symmetry group), 1,3,5,7,9,11-hexahydrocoronene (B, hereafter referred to as  $C_{3h}$ ) and planar 1,4,5,6,7,10-hexahydrocorannulene (C, hereafter referred to as  $C_{2v}$ ). Saturated carbon atoms are represented by black symbols while dark gray (magenta) and light gray symbols are used to distinguish carbon atoms belonging to different sublattices. Corannulene is a non-alternant hydrocarbon, that is, a frustrated cluster of carbon atoms (note the fully magenta bond between two magenta atoms).

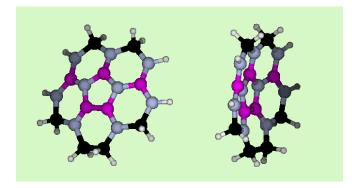


FIG. 2: (color online) Two views of curved 1,4,5,6,7,10hexahydrocorannulene in the calculated stable geometry (hereafter referred to as  $C_1$ ). As in Fig. 1, black symbols indicate carbon atoms forming only single bonds while dark gray (magenta) and light gray symbols denote each of the two sublattices in which carbon atoms can be separated.

sity functional RB3LYP<sup>14,15,16</sup>. In both cases the Restricted-Open-Shell variant was used in order to get well-defined total spin values<sup>17</sup>. In order to check the accuracy of the description of the correlation energy of partially filled  $\pi$ -shells, multi-configurational wave-functions calculations were also performed. Configuration Interaction with Single and Dou-

TABLE I: Total energies (in Hartrees) for atomic hydrogen, molecular hydrogen, coronene  $C_{24}H_{12}$ , corannulene  $C_{20}H_{10}$ , two molecules obtained from hexahydrogenation of coronene and one derived from hexahydrogenation of corannulene (in the latter case the results correspond to the planar geometry shown in Fig. 1C). The results were obtained using three basis sets (MIDI, cc-pVDZ and cc-pVTZ), two SCF methods (RHF and RB3LYP) and one multi-configurational method CISD. The number of occupied (m) and empty (n)  $\pi$  Molecular Orbitals included in the CISD calculations as well as the number of electrons that fill them (N) is indicated as (m+n,N). Small stars emphasize the spin multiplicity of the more stable state.

MOLECULE	METHOD	BASIS SET				
		MIDI	cc-pVDZ	cc-pVTZ		
Н	RHF	-0.4970	-0.4993	-0.4998		
	RB3LYP	-0.4953	-0.4979	-0.4988		
H <sub>2</sub>	RHF	-1.1217	-1.1287	-1.1330		
	RB3LYP	-1.1623	-1.1668	-1.1733		
Coronene	RHF	-910.4869	-916.0197	-916.2293		
$C_{24}H_{12}$	RB3LYP	-915.9341	-921.3874	-921.6253		
Corannulene	RHF	-758.6127	-763.2326	-763.4078		
$C_{20}H_{10}$	RB3LYP	-763.1633	-767.7138	-767.9092		
C24H18	RHF	-913.6339	-919.2239	-919.4337		
$\star D_{3h}$ (S=3) $\star$	RB3LYP	-919.1814	-924.6701	-924.9159		
	CISD(11+3,16)	-913.7112	-919.2905	-919.4939		
C <sub>24</sub> H <sub>18</sub>	RHF	-913.3714	-918.9826	-919.2040		
$D_{3h}$ (S=0)	RB3LYP	-919.0751	-924.5639	-924.8175		
	CISD(8+6,16)	-913.4988	-919.0286	-919.2431		
C24H18	RHF	-913.5690	-919.1638	-919.3742		
$C_{3h}$ (S=3)	RB3LYP	-919.1228	-924.6146	-924.8620		
	CISD(11+3,16)	-913.6153	-919.2027	-919.4078		
$C_{24}H_{18}$	RHF	-913.7732	-919.3607	-919.5746		
$\star C_{3h}$ (S=0) $\star$	RB3LYP	-919.3423	-924.8230	-925.0730		
	CISD(8+6,16)	-913.8433	-919.4158	-919.6110		
C <sub>20</sub> H <sub>16</sub>	RHF	-761.9008	-766.5625	-766.7408		
$\star C_{2v}$ (S=2) $\star$	RB3LYP	-766.5503	-771.1250	-771.3348		
	CISD(8+4,12)	-761.9652	-766.6291	-766.8014		
C <sub>20</sub> H <sub>16</sub>	RHF	-761.7591	-766.4418	-766.6266		
$C_{2v}$ (S=0)	RB3LYP	-766.4913	-771.0760	-771.2842		
	CISD(6+6,12)	-761.8264	-766.4643	-766.6588		

ble excitations (CISD) calculations<sup>18</sup> were carried out in all cases, while some checks were also made by means of the Multi-Configurational SCF (MCSCF) on the fully optimized set in the active space version<sup>19,20</sup>. The active space was generated within the following windows (m+n,N) of m occupied and n empty  $\pi$  Molecular Orbitals (MO) filled with N electrons: hexahydrogenated coronene S=0, (8+6,16) and S=3, (11+3,16), and planar hexahydrogenated corannulene S=0, (6+6,12) and S=2, (8+4,12). Other  $\pi$ -MO lie excessively far from the HOMO-LUMO gap to give a sizable contribution. Geometries were only optimized at the SCF (RB3LYP) level. The geometry of 6H-corannulene was optimized for both its planar metastable form and its curved stable form (see Figs.

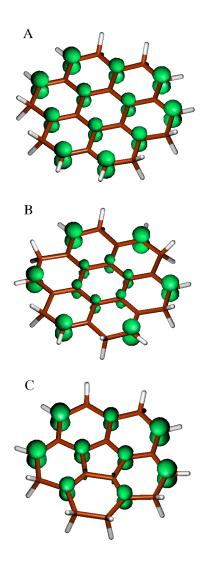


FIG. 3: (color online) Total spin densities of 1,4,5,8,9,12hexahydrocoronene and 1,3,5,7,9,11-hexahydrocoronene (both corresponding to septuplets, S=3) and planar 1,4,5,6,7,10hexahydrocorannulene (S=2 state).

1C and 2). However, in order to allow a discussion in terms of  $\pi$ -orbital models, the results for the energies of its spin states discussed hereafter correspond to the planar geometry. Any-how, energy differences between the spin states of the two allotropes are very small (fragmentation energies for both planar and curved geometries are reported below). All quantum chemistry calculations were done using the GAMESS program<sup>21</sup>.

# III. AB INITIO CALCULATIONS: RESULTS

Total energies for the singlet and the relevant multiplet of hydrogenated coronene  $D_{3h}$ ,  $C_{3h}$  and planar hydrogenated corannulene  $C_{2v}$  (A, B and C in Fig. 1) are reported in Table I. It is first noted that whereas the energies obtained with

TABLE II: Fragmentation energies (in Hartrees) of molecules derived from hexahydrogenation of coronene and of corannulene. Total energy differences are given both for atomic and molecular forms of hydrogen. Data of Table I have been used and again small stars emphasize the spin multiplicity of the more stable state.

		Atomic H		Molecular H <sub>2</sub>	
MOLECULE	METHOD	MIDI	cc-pVTZ	MIDI	cc-pVTZ
C <sub>24</sub> H <sub>18</sub>	RHF	-0.1651	-0.2056	0.2181	0.1946
$\star D_{3h}$ (S=3) $\star$	RB3LYP	-0.2755	-0.2980	0.2396	0.2292
$C_{24}H_{18}$	RHF	0.0974	0.0242	0.4805	0.4243
$D_{3h}$ (S=0)	RB3LYP	-0.1692	-0.1996	0.3459	0.3276
C24H18	RHF	-0.1002	-0.1460	0.2830	0.2542
$C_{3h}$ (S=3)	RB3LYP	-0.2170	-0.2441	0.2982	0.2831
$C_{24}H_{18}$	RHF	-0.3044	-0.3465	0.0788	0.0537
$\star C_{3h}$ (S=0) $\star$	RB3LYP	-0.4365	-0.4551	0.0787	0.0720
C <sub>20</sub> H <sub>16</sub>	RHF	-0.3061	-0.3342	0.0770	0.0660
$\star C_{2v}$ (S=2) $\star$	RB3LYP	-0.4152	-0.4290	0.0999	0.0981
$C_{20}H_{16}$	RHF	-0.1644	-0.2200	0.2187	0.1802
$C_{2v}$ (S=0)	RB3LYP	-0.3562	-0.3784	0.1589	0.1487
C <sub>20</sub> H <sub>16</sub>	RHF	-0.3024	-0.3259	0.0807	0.0743
$\star C_1$ (S=2) $\star$	RB3LYP	-0.4098	-0.4198	0.1054	0.1073
C <sub>20</sub> H <sub>16</sub>	RHF	-0.1607	-0.2072	0.2224	0.1930
$C_1$ (S=0)	RB3LYP	-0.3471	-0.3643	0.1680	0.1628

the small basis set MIDI and those obtained with the already large cc-pVDZ, differ in 4-6 Hartrees (approximately 0.6%), the difference is reduced to 0.1-0.3 Hartrees (approximately 0.02%) when cc-pVDZ is replaced by the largest basis used in this work, namely, the cc-pVTZ basis set. This indicates that convergence, as far as the basis set is concerned, is rather acceptable. In the case of hexahydrogenated coronene (briefly 6H-coronene), results clearly show that, no matter the method or the basis set used, the ground state of molecule  $D_{3h}$  is a septuplet and that of molecule  $C_{3h}$  a singlet. We have checked that other spin states lie between those two. In molecule  $D_{3h}$ the largest energy difference between the high spin ground state and the singlet occurs for RHF (0.23-0.26 Hartrees). This difference is reduced to approximately 0.1 Hartrees for RB3LYP, increasing again using the CISD method. On the other hand, all results for  $C_{3h}$  conformation show that the singlet is below the septuplet by more than 0.2 Hartrees. Similar results are obtained for 6H-corannulene, although energy differences are slightly smaller. Table I also reports total energy results for atomic and molecular hydrogen, coronene and corannulene that allow the calculation of fragmentation energies (Table II analysis). These are negative relative to atomic hydrogen but not relative to the molecular form. Therefore, actual synthesis of the hydrogenated molecules would need sophisticated reaction paths<sup>22</sup>. We also note that the singlet ground state of  $C_{3h}$  hydrogenated coronene is more stable than that of the molecule having a septuplet ground state  $(D_{3h})$ . Presumably, other forms of 6H-corannulene would also show deeper ground state energies than that of the studied magnetic conformation. Note also that hydrogenation of

the curved (stable) geometry of corannulene (see Fig. 2) is slightly less favorable than that of its planar geometry (compare results for  $C_{2v}$  and  $C_1$  in Table II). Anyhow, as in the planar geometry, the quintuplet has a lower energy than the singlet.

Fig. 3 depicts the total spin densities of the septuplet states (S=3) of 1,4,5,8,9,12-hexahydrocoronene and 1,3,5,7,9,11hexahydrocoronene (A and B) and the quintuplet (S=2)of planar 1,4,5,6,7,10-hexahydrocorannulene. Concerning 1,4,5,8,9,12-hexahydrocoronene, the most appealing result is that the spin density is finite only on the carbon atoms of one sublattice. More precisely, spin density is located in the sublattice to which no additional H atoms were attached. This result is highly illustrative allowing some intuition on the reasons for a magnetic ground state: electron-electron repulsion is minimized because each electron avoids sitting at nearestneighbors distances from the others. However, in 1,3,5,7,9,11hexahydrocoronene, a molecule with a singlet ground state, the spin is equally spread over the two sublattices implying larger electronic repulsions at the central hexagon. The case of 1,4,5,6,7,10-hexahydrocorannulene is even more interesting as, being a frustrated molecule, at least one bond between atoms of the same sublattice should be present. This is clearly visible in Fig. 3 once a sublattice is identified as the sites showing spin density while the rest belong to the other sublattice (Colors in Fig. 1 have anticipated this feature). We will show later that the model Hamiltonian calculations for 1,4,5,6,7,10-hexahydrocorannulene show frustration at the same bond than ab initio calculations (compare Figs. 3 and 4). Having identified the atoms at each sublattice, it is tempting to use the unbalance in the molecule  $(N_A - N_B = 4)$ to predict the total spin of the ground state using Lieb's formula. The result (S=2) is in perfect agreement with numerical results. This is particularly interesting as in principle Lieb's theorem should only work on non-frustrated systems.

Spin multiplicity of the ground state of a molecule is usually predicted by means of Hund rule applied to MO energies obtained by an appropriate method. We have checked that the spin of the ground states of the molecules here investigated is consistent with the degeneracy of the HOMO that Hückel's method gives for the skeleton of C atoms having an unsaturated  $\pi$  orbital. This is true not only for 6H-coronene, but also for 6H-corannulene. Although the extended Hückel's method used by ab initio codes to initialize the self-consistency process slightly lifts this degeneracy, the HOMO still appears as a narrow bunch containing a number of orbitals compatible with the spin of the ground states of the three planar molecules depicted in Fig. 1. Then, as in Hund rule, such a distribution of molecular orbitals favors high spin ground states through a winning competition of interaction energy gains against kinetic energy losses.

#### **IV. MODEL HAMILTONIANS**

Let us critically examine the applicability of Lieb's theorem as the predicting tool of the multiplicity of the ground state of hydrogenated PAHs. The underlying Hubbard model ignores that: (i) transfer integrals in any realistic system are not limited to nearest neighbors sites, (ii)  $\sigma$ -orbitals appear around the HOMO-LUMO gap in the same energy interval as  $\pi$ -orbitals, (iii) interaction among electrons is not limited to on-site Coulomb repulsion. In our opinion, the success of a theorem or rule based on the simplest interacting model comes from its actual capability of describing the correct antiferromagnetic spin-spin correlations between nearest  $\pi$  electrons. Strong correlation is the basis for the basic correctness of a simplified image in which up and down spins alternate<sup>23</sup>.

Even if the spin multiplicity of the ground state is predicted either by Hund rule or Lieb's theorem, a deeper understanding of underlying correlations calls for a complete numerical solution of simple interacting models. We have analyzed both Pariser-Parr-Pople (PPP) model Hamiltonian<sup>24,25</sup> and the local version of Hubbard Hamiltonian<sup>26</sup>, which actually is a particular case of the former. The PPP Hamiltonian contains a noninteracting part  $\hat{H}_0$  and a term that incorporates the electronelectron interactions  $\hat{H}_I$ :

$$\hat{H} = \hat{H}_0 + \hat{H}_I \tag{1}$$

The non-interacting term is written as,

$$\hat{H}_0 = \epsilon_0 \sum_{i=1,N;\sigma} c^{\dagger}_{i\sigma} c_{i\sigma} + t \sum_{\langle ij \rangle;\sigma} c^{\dagger}_{i\sigma} c_{j\sigma}$$
(2)

where the operator  $c_{i\sigma}^{\dagger}$  creates an electron at site *i* with spin  $\sigma$ ,  $\epsilon_0$  is the energy of carbon  $\pi$ -orbital, and *t* is the hopping between nearest neighbor pairs (kinetic energy). *N* is the number of unsaturated C atoms. The interacting part is in turn given by,

$$\hat{H}_{I} = U \sum_{i=1,N;\sigma} n_{i\uparrow} n_{i\downarrow} + \frac{1}{2} \sum_{i\neq j;\sigma,\sigma'} V_{|i-j|} n_{i\sigma} n_{j\sigma'} \qquad (3)$$

where U is the on-site Coulomb repulsion and  $V_{|i-j|}$  is the inter-site Coulomb repulsion, while the density operator is

$$n_{i\sigma} = c^{\dagger}_{i\sigma} c_{i\sigma} \ . \tag{4}$$

This Hamiltonian reduces to the Hubbard model for  $V_{|i-j|}=0$ 

We start discussing the fitting of spin state energies by means of Hubbard Hamiltonian. Lanczos algorithm in the whole Hilbert occupation space is used to get numerically exact many-body states<sup>27</sup>. Coulomb on-site repulsion has been adjusted to describe spin excitations of some PAHs. Because the interacting model cannot be solved exactly for 6Hcoronene (18 orbitals or equivalently sites lead to a Hilbert occupation space of dimension equal to 418 which is beyond actual computational facilities), the case of a coronene molecule with all peripheral C atoms saturated by additional H has been considered. This leaves a molecule with only 12  $\pi$  orbitals, a cluster size that can be easily handled by means of Lanczos algorithm. Also benzene (6 sites), anthracene (14 sites) and 6Hcorannulene (14 sites) have been fitted. Calculations were carried out by taking the hopping integral commonly used to describe graphene sheets, t = -2.71 eV, and varying the on-site

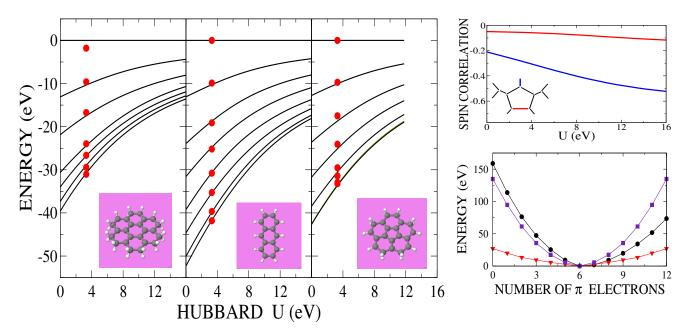


FIG. 4: (color online) **Left:** Total RB3LYP (circles) and Hubbard model (continuous curves) energies of spin S states versus the on-site Coulomb repulsion U for dodecahydrogenated coronene  $C_{24}H_{24}$  (each peripheral carbon atom saturated with an additional hydrogen), an-thracene and 6H-corannulene  $C_{20}H_{16}$  (Fig. 1C). The sequence from lowest to highest energy is S=0,1, ... for anthracene and  $C_{24}H_{24}$  and S=2,1,0,3,4, ... for  $C_{20}H_{16}$  (in this molecule the Hubbard model gives an almost twofold degenerate ground state). Energies are referred to the corresponding state of maximum spin, except for  $C_{24}H_{24}$  that were downward shifted by 1.8 eV to improve the overall fit (the state of S=6 is largely participated by H orbitals turning invalid the Hubbard model). Molecular geometries were only optimized for the ground state and taken unchanged for the calculation of excited spin states. Transfer integral was taken equal to -2.71 eV, and, as the results indicate, U = 3.3 eV nicely reproduces the *ab initio* energies. **Right up:** Spin-spin correlations in  $C_{20}H_{16}$  calculated by means of the Hubbard model (the skeleton of C atoms is shown as an inset) on blue pair (two atoms placed on the symmetry axis) and red pair (frustrated horizontal bond). **Right down:** *Ab initio* ground state energies (circles) of the charged states of a benzene molecule that is not allowed to relax. Energy differences are plotted relative to the neutral case. Results obtained by means of Hubbard (triangles) and Pariser-Parr-Pople (squares) models are also shown.

repulsion U. The results depicted in the left panel of Fig. 4 indicate that spin states of these molecules can be reasonably fitted with U = 3.3 eV (benzene, for which the fitting is as good as for anthracene, is not shown for the sake of clarity). Albeit noticeable deviations occur in the three lowest lying states of 6H-corannulene, the state ordering is the correct one. We have checked that the failure to correctly separate the lower excitations of 6H-corannulene is not exclusive of the simplest interacting model: a PPP calculation using Ohno's interpolation scheme<sup>28</sup> shows a similar weakness. Let us remark once more that, despite the rather small U(U/|t| = 1.27) resulting from the fittings shown in Fig. 4, anti-ferromagnetic correlations in these molecules, as calculated by means of the interacting model, are significant. Particularly attracting is the case of corannulene for which there is a bond at which the spin-spin correlation is significantly smaller than at other bonds of the molecule (top right panel of Fig. 4). Interestingly enough, placing frustration (two adjacent  $\pi$  orbitals of the same sublattice as shown in Fig. 1C) at that bond gives a difference between carbon atoms in the two sublattices of four atoms, which, using Lieb's formula, predicts a ground state of total spin 2, in agreement with our numerical results. Summarizing, U = 3.3 eV works satisfactorily describing the spin states of aromatic molecules and, in particular, the multiplicity of the ground state.

The same simple Hubbard model fails, however, in describing the charged states of these systems as results for benzene show (bottom right panel of Fig. 2). Lanczos results for the interacting Hamiltonian are compared with B3LYP results for a charged benzene ideally restricted to a fixed geometric structure. Actual energy differences are much higher than those predicted by the model. Our results do also illustrate the lack of electron-hole symmetry that characterizes any realistic selfconsistent field calculation as opposed to Lieb's model. The PPP model with t = -2.71 eV and values for the Coulomb repulsion integrals from Ref. 24, although greatly improves the fitting, still gives a symmetric curve by the well-known pairing between occupied and unoccupied molecular orbitals. A full fitting of charge and spin states will surely require including a larger number of parameters<sup>29,30</sup>.

## V. CONCLUDING REMARKS

We have proposed a new route to produce magnetic organic molecules that consists of hydrogenating PAHs. In the case of alternant PAHs the spin multiplicities of the molecules ground states agree with Lieb's prediction, even though *ab initio* Hamiltonians may significantly differ from Hubbard's model. A probably related result is that *ab initio* energies of the spin states of these molecules can be very satisfactorily fitted by means of the simplest version of the Hubbard model. It seems that the molecule topology is enough support for the main result. Energies of charged molecules, instead, cannot be described by the simple, most popular, interacting models, suggesting a critical examination of their use in, for instance, graphene. Results for total spin densities in molecules having a magnetic ground state clearly show that the spin is localized in only one of the two sublattices. On the other hand, ab initio and model Hamiltonian calculations for hydrogenated corannulene, place the frustrated bond at the same location. This produces an unbalance in the molecule which, using Lieb's formula, gives S=2 for the ground state of the molecule, in agreement with the numerical results. It is also worth noting that in a recent study<sup>31</sup> we have shown that dehydrogenation may also produce magnetic molecules. Although dehydrogenation is a highly unlikely process, dehydrogenated PAHs

- \* Electronic address: jav@icmm.csic.es
- <sup>1</sup> J.S. Miller, Inorg. Chem. **39**, 4392 (2000).
- <sup>2</sup> R. Jain, K. Kabir, J.B Gilroy, K.A.R. Mitchell, K.-C. Wong, R.G. Hicks, Nature, **445**, 291 (2007).
- <sup>3</sup> A. Rajca, in *Advances in Physical Organic Chemistry 40*, edited by J. Richard (Academic Press, London, 2005) and references therein.
- <sup>4</sup> A. Rajca, J. Wongsriratanakul, S. Rajca, Science **294**, 1503 (2001).
- <sup>5</sup> A. Rajca, S. Rajca, J. Am. Chem. Soc. **118**, 8121 (1996).
- <sup>6</sup> L.V. Slipchenko, T.E. Munsch, P.G. Wenthold, A.I. Krylov, Angew. Int. Ed. **43**, 742 (2004).
- <sup>7</sup> A.I. Krylov, J. Phy. Chem. A **109**, 10638 (2005).
- <sup>8</sup> G.P. Pez, A.R. Scott, A.C. Cooper, H. Cheng, *Hydrogen storage by reversible hydrogenation of pi-conjugated substrates* (US Patent no. 7101530, issued on September 5, 2006).
- <sup>9</sup> G. Zhong, B. Chan, L. Radom, J. Mol. Str.: THEOCHEM 811, 13 (2007).
- <sup>10</sup> E.H. Lieb, Phys. Rev. Lett. **62**, 1201 (1989).
- <sup>11</sup> A very restricted list of papers reporting on magnetic effects in fullerene and finite graphene systems follows: K. Kusakabe and M. Maruyama, Phys. Rev. B **67**, 092406 (2003); Y.-H. Kim, J. Choi, K. J. Chang, and D. Tomanek, Phys. Rev. B, **68**, 125420 (2003); N. Park, M. Yoon, S. Berber, J. Ihm, E. Osawa, and D. Tomanek, Phys. Rev. Lett. **91** 237204 (2003); De-en Jiang, B.G. Sumpter, and S. Dai, J. Chem. Phys. **127**, 124703 (2007); M. Ezawa, Phys. Rev. B **76**, 245415 (2007); P. Shemella, Y. Zhang, M. Mailman, P. M. Ajayan, and S. K. Nayak, Appl. Phys. Lett. **91**, 042101 (2007); J. Fernández-Rossier and J.J. Palacios, Phys. Rev. Lett. **99**, 177204 (2007); O. Hod, V. Barone, and G.E. Scuseria, Phys. Rev. B **77**, 035411 (2008); K.N. Kudin, ACS Nano **2**, 516 (2008); O. Hod and G.E. Scuseria, ACS Nano **2**, 2243 (2008); E. Rudberg, P. Salek, and Y. Luo, Nano Lett. **7**, 2211 (2007).
- <sup>12</sup> J. Andzelm, M. Klobukowski, E. Radzio-Andzelm, Y. Sakai, H. Tatewaki in *Gaussian basis sets for molecular calculations*, edited by S. Huzinaga (Elsevier, Amsterdam, 1984).
- <sup>13</sup> J. Thom H. Dunning, J. Chem. Phys. **90**, 1007 (1989).
- <sup>14</sup> A. D. Becke, J. Chem. Phys. **98**, 5648 (1993).

have been intensively investigated by astrophysicists<sup>32</sup> who believe they to form part of interstellar matter. Although the results presented here are encouraging, there is still a long way to go: finding procedures to synthesize these hydrogenated PAHs and crystallize them into solids that may eventually show magnetic properties.

### Acknowledgments

The authors are grateful to J. Feliu, M. Yus and A. Guijarro for useful suggestions and remarks. Financial support by the Spanish MCYT (grants FIS200402356, MAT2005-07369-C03-01 and NAN2004-09183-C10-08) and the Universidad de Alicante is gratefully acknowledged. GC is thankful to the Spanish MCYT for a Ramón y Cajal grant.

- <sup>15</sup> C. Lee, W. Yang and R. G. Parr, Phys. Rev. B **37**, 785 (1988).
- <sup>16</sup> R. Colle and O. Salvetti, Theor. Chim. Acta **37**, 329 (1975).
- <sup>17</sup> Remember that Unrestricted-Hartree-Fock calculations do not provide wavefunctions with a defined total spin (only one component is a good quantum number).
- <sup>18</sup> B.R. Brooks, H.F. Schaefer III, J. Chem. Phys. **70**, 5092 (1979).
- <sup>19</sup> M. W. Schmidt, M. S. Gordon, Annu. Rev. Phys. Chem. 49, 233 (1998).
- <sup>20</sup> B. Roos, Adv. Chem. Phys. **69**, 399 (1997).
- <sup>21</sup> M.W.Schmidt *et al.*, J. Comput. Chem. **14**, 1347 (1993).
- <sup>22</sup> C. Melero, R.P. Herrera, A. Guijarro, and M. Yus, *Chem. Eur. J.* 13, 10096 (2007).
- <sup>23</sup> Let us mention two recently published examples. Antiferromagnetic correlations have been found both at the edges of graphene nanoribbons, see, Y-W Son, M.L. Cohen and S.G. Louie, Nature 444, 347 (2006), and at the (110) surface of diamond, see, F. Yndurain, Phys. Rev. B 75, 195443 (2007). Some of the papers listed in Ref. 11 include further examples.
- <sup>24</sup> R. Pariser and R.G. Parr, J. Chem. Phys. **21**, 466 (1953).
- <sup>25</sup> J.A. Pople, Trans. Faraday Soc. **49**, 1365 (1953).
- <sup>26</sup> J. Hubbard, Proc. Roy. Soc. London A-Math and Phys. Sci. **276**, 238 (1963).
- <sup>27</sup> We use a straightforward Lanczos transformation starting from a random ground state candidate to generate a small Hamiltonian matrix that can be diagonalized to get a better approximation for the ground state. This process is iterated until convergence is reached. See G. Chiappe, E. Louis, J. Galán, F. Guinea and J. A. Vergés, Phys. Rev. B **48**, 16539 (1993) for details.
- <sup>28</sup> K. Ohno, Theor. Chim. Acta **2**, 219 (1964).
- <sup>29</sup> R. Oszwaldowski, H. Vázquez, P. Pou, J. Ortega, R. Pérez, and F. Flores, J. Phys.: Condens. Matter 15, S2665. (2003).
- <sup>30</sup> G. Chiappe, E. Louis, E. SanFabián and, J.A. Vergés, Phys. Rev. B **75**, 195104 (2007).
- <sup>31</sup> J.A. Vergés, E. San-Fabián, L. Pastor-Abia, G. Chiappe and, E. Louis, Phys. Stat. Solidi (to be published) (2009).
- <sup>32</sup> V. Le Page, T.P. Snow and and V.M. Bierbaum, Astrophys. Journal **584**, 316 (2003).