Improving the dE/dx calibration of the STAR TPC for the high- p_T hadron identification

Yichun Xu ^{a,b,*}, Olga Barannikova ^h, Hans Bichsel ^c,

Xin Dong ^{a,d}, Patricia Fachini ^b, Yuri Fisyak ^b,

Adam Kocoloski ^e, Bedanga Mohanty ^f, Pawan Netrakanti ^g,

Lijuan Ruan ^b, Maria Cristina Suarez ^h, Zebo Tang ^{a,b},

Gene van Buren ^b, Zhangbu Xu ^{a,b}

^aDepartment of Modern Physics, University of Science and Technology of China, Hefei, Anhui, China, 230026

^bDepartment of Physics, Brookhaven National Laboratory, Upton, NY 11973, USA

^cNuclear Physics Laboratory, University of Washington, Box 354290, Seattle, WA 98195-4290, USA

^dLawrence Berkeley National Laboratory, 1 Cyclotron Road, Berkeley, CA 94720, USA

^eMassachusetts Institute of Technology, 77 Massachusetts Avenue, Cambridge, MA 02139-4307, USA

f Variable Energy Cyclotron Centre, Kolkata 700064, India

^gPurdue University, West Lafayette, Indiana 47907, USA

^hUniversity of Illinois at Chicago, Department of Physics 845 W. Taylor St., M/C 273 Chicago, IL 60607-7059, USA

Abstract

We derive a method to improve particle identification (PID) at high transverse

momentum (p_T) using the relativistic rise of the ionization energy loss (dE/dx) when

charged particles traverse the Time Projection Chamber (TPC) at STAR. Electrons

triggered and identified by the Barrel Electro-Magnetic Calorimeter (BEMC), pure

protons(anti-protons) and pions from Λ ($\overline{\Lambda}$), and K_S^0 decays are used to obtain the

dE/dx value and its width at given $\beta \gamma = p/m$. We found that the deviation of the

dE/dx from the Bichsel function can be up to 0.4σ (\sim 3%) in p+p collisions at

 $\sqrt{s_{NN}}=200$ GeV taken and subsequently calibrated in year 2005. The deviation is

approximately a function of $\beta\gamma$ independent of particle species and can be described

with the function $f(x) = A + \frac{B}{C+x^2}$. The deviations obtained with this method are

used in the data sample from p+p collision for physics analysis of identified hadron

spectra and their correlations up to transverse momentum of 15 GeV/c. The ratio

of e^-/e^+ (dominantly from γ -conversion) is also used to correct for the residual

momentum distortion in the STAR TPC.

Key words: TPC, ionization energy loss, relativisitic rise

PACS: 29.40.Cs, 29.85.Fj

Introduction 1

Identified hadron $(\pi^{\pm}, K^{\pm}, p(\overline{p}))$ spectra at high p_T in p+p collisions provide a

good test of perturbative quantum chromodynamics (pQCD) [1] and a baseline

for studying color charge effect of parton energy loss in heavy ion collisions

[2,3]. Hadron identification at high p_T was achieved with the ionization energy

loss (dE/dx) at the relativistic rise using the STAR Time Projection Chamber

(TPC). The dE/dx for a given charged-particle track is calculated using a well-

+1-631-344-7635

Email address: xuychun@mail.ustc.edu.cn (Yichun Xu).

2

known method called "truncated mean". The dE/dx values of hits associated with the track have a typical Landau tail. The hits with the top 30% of high dE/dx values are discarded and an average of dE/dx value from the rest of the hits is derived for that track [9]. The dE/dx for a given particle at low momentum decreases with increasing momentum to reach a minimum 12 ionization, then increases due to the relativistic rise. For a minimum ionizing 13 particle (MIP) the dE/dx resolution in the STAR TPC is 6-8% for a track 14 with the maximum of 45 sampled dE/dx points. The pions are well separated 15 from the rest of the particles (e, K, p) at p_T of 0.3 to 0.6 GeV/c. This clear 16 separation has been used to calibrate the TPC dE/dx without other means of identification. It provides the fixed points for extrapolating the dE/dx function 18 to higher momentum. In the thin material (TPC gas) the Bichsel function has 19 proved to be a very good approximation for the dE/dx curves and has been adopted by STAR as a standard method of predicting the dE/dx value for 21 charged hadrons in all momentum ranges [4].

The Landau function is an approximation which does not include features related to atomic structure. With the Bichsel function [4], a decrease of the relativistic rise of dE/dx with increasing segment length x is seen and parameterized empirically. This effect, gas multiplication gains and noise of TPC electronics and pileup in high luminosity environment may make the dE/dx deviate from the Bichsel function. In the relativistic rise region, the dE/dx separations among π^{\pm} , K^{\pm} and $p(\bar{p})$ are about 1-3 σ with the dE/dx amplitude of pions the highest and that of protons the lowest. Pions are the dominant particle species for inclusive and jet hadrons, and they shadow kaons and protons in the dE/dx distribution. In a given momentum slice, clear peak separations of these three hadrons are not possible. This results in large systematic er-

rors due to the uncertainty of the dE/dx positions. From the minimum-bias triggered p+p collisions in the year 2003, the $p(\overline{p})$ spectra were measured to $p_T \lesssim 7 \text{ GeV}/c$ with significant systematic errors due to the uncertainties in determining the mean dE/dx position for proton and kaon [3]. Knowledge of the precise dE/dx positions for those hadrons is important to understand the efficiencies of PID selection and to reduce the systematic uncertainty in identified hadron yields. In order to improve the particle identification at high p_T , we develop a method to locate the dE/dx positions for different hadrons with good precision.

The p+p collision events with enhanced high- p_T charged particles used in this analysis were obtained from online jet trigger by the BEMC with $0 < \eta < 1$ in the year 2005, and full azimuthal coverage. $\Lambda \to p + \pi^- \ (\overline{\Lambda} \to \overline{p} + \pi^+)$ and $K_S^0 \to \pi^+\pi^-$ are reconstructed by their decay topology to identify their decay daughters – charged pions and protons. The identified electrons, pions and protons provide the necessary distinct dE/dx positions and widths as function of $\beta\gamma$. The deviation from the prediction of the Bichsel function was used to correct for the dE/dx fit when extracting pion and proton yields from the charged hadrons in an inclusive hadron distribution or in a jet. The same method can be applied to p+p, d+Au and A+A collisions in STAR.

Physics goals of the STAR Experiment at RHIC in recent (and future) years [5] drive the need to operate the STAR TPC at ever higher luminosity, and increase the ionization density in the TPC gas [6]. The resulting ionic space charge and grid leakage introduce field distortions in the detector, which systematically shift the reconstructed momentum of positive and negative particles in oppositive directions. The effect is expected to grow as a function of p_T . STAR has developed a method for correcting the track reconstruction due to space charge distortion. Performance of the corrections can be assessed by examining the distribution of signed DCA (Distance of Closest Approach of a primary track to the collision vertex) as a function of luminosity. In this paper, we use electrons and positrons dominantly from gamma conversion to check and correct for potential residuals from the distortion. We expect e^-/e^+ to be unity independent of p_T since $\gamma \to e^- + e^+$ and a significant fraction of leptons from heavy-flavor decays are also expected to be close to unity [7]. The high-statistics data set from BEMC trigger is ideal for such a study.

68 2 Experimental Setup and Data Analysis

69 2.1 Detectors and Datasets

The Solenoidal Tracker at RHIC (STAR) [8] is a powerful detector with a large and uniform acceptance capable of tracking charged particle and providing 71 particle identification (PID). Its main tracking detector – TPC [9] covers full azimuthal angle ($\Delta\phi$ = 2π) and -1.3 < η < 1.3 in pseudo-rapidity, and 73 provides identification of the charged hadrons by measuring momentum and dE/dx separation of the charged particles. The STAR TPC has 45 rows of pads with the first pad row at a radius of 60 cm and last at 180 cm, providing 76 a maximum of 45 sampled dE/dx points with 78 cm track length in a P10 gas (90% Argon and 10% CH_4) while Track lengths of up to 110 cm are possible. In order to obtain the dE/dx position of protons at the relativistic 79 rise range, protons (anti-protons) are selected from Λ (Λ) decays. Similarly, decay pions from K_S^0 can be used to get dE/dx and dE/dx positions of pions for $0.2 < p_T < 3 \text{ GeV}/c$. The precise track geometry allows the particle

- trajectories to be extrapolated to form a V0 away from the collision vertex [10].
- This provides dE/dx information from samples of pure protons and charged
- 85 pions.
- In addition, the sub-detector BEMC [11] is also used to enhance electron and positron yields and to confirm their identification. This study used about 16.7
- 88 million p+p collision events recorded through online High Tower (HT) and
- ⁸⁹ Jet Patch (JP) triggers in the BEMC. The HT trigger condition required the
- energy of a single calorimeter tower ($\Delta \eta \times \Delta \phi = 0.05 \times 0.05$) to be at least
- 2.6 (HT1) or 3.6 (HT2) GeV, and JP trigger required the total energy of one
- patch of towers ($\Delta \eta \times \Delta \phi = 1.0 \times 1.0$) to exceed 4.5 (JP1) or 6.5 (JP2)
- 93 GeV [12].
- 94 2.2 dE/dx distribution in the TPC at high p_T
- To formulate the dE/dx^{1} distribution and its associated Bichsel function for
- PID, we need to define a few terms. The normalized dE/dx is defined as
- 97 $n\sigma_X^Y = \log[(dE/dx)_Y/B_X]/\sigma_X$, where X,Y can represent π^{\pm} , K^{\pm} , $p(\overline{p})$ or e^{\pm} ;
- B_X is the expected mean dE/dx of particle X; and σ_X is the $\ln(dE/dx/B_X)$
- resolution of the TPC [13,14,15]. All the quantities are calculated in a track-
- by-track basis. Fig. 1 shows $n\sigma_{\pi}$ distribution of all the charged particles for
- $_{101}$ 3.75<pr/>c $p_T<4.0~{\rm GeV}/c$ and 8.0<pr/>c $p_T<10.0~{\rm GeV}/c$ at $\mid \eta \mid <$ 0.5. A sum of eight
- Gaussian functions is used to fit this distribution with thirteen parameters
- $_{\rm 103}$ $\,$ in order to obtain the identified hadron yields. Each Gaussian describes one
- $_{104}$ $\,$ dE/dx distribution for a charged particle species. The thirteen parameters are
- peak positions relative to pion peak ($n\sigma_\pi^\pi, n\sigma_\pi^K n\sigma_\pi^\pi, n\sigma_\pi^p n\sigma_\pi^\pi, n\sigma_\pi^e n\sigma_\pi^\pi$), eight

 $[\]overline{1 \ dE/dx}$ is used to represent the "track descriptor" C defined on p.170 of [4]

yields for the charged particles and one common Gaussian width. With ideal calibration, $n\sigma_{\pi}^{\pi}$ should be a normal Gaussian distribution centered at zero and 107 with a width of unity. The normality of Gaussians depends on the precision of 108 σ_X in a track-by-track basis. As presented in Ref. [4] (section 6.2 and Fig. 21, 109 22, and 23), the σ_X depends on the track length (t) in the dE/dx sample. An 110 empirical parameterization yields $\sigma_{\pi} = \sigma_0/t^s$ where 0.45 < s < 0.55 [4]. Fig. 2 111 shows the dE/dx resolution as a function of track length for this specific run 112 in p+p collisions at center of mass energy of 200 GeV in year 2005. The red 113 solid curve is a power-law fit with s = 0.52 in the range of 40 < t < 80 cm, 114 where the majority of the tracks come from. A polynomial function was also performed at larger range and was shown as dashed line.

Fig. 1 shows that the pion dE/dx position is different from the Bichsel function. This means that the dE/dx calibration is not perfect and it also implies 118 that dE/dx position of other particles relative to that of the pions may be off 119 from their expected values. In order to improve the particle identification and 120 reduce the systematic uncertainty in identified particle yields obtained from 121 dE/dx [2,3], we study in details the precise dE/dx positions of all charged par-122 ticles using the enhanced electron by the BEMC, pure proton decayed from 123 from Λ and pion decayed from K_S^0 in the TPC. Once all the dE/dx positions 124 and widths for all the charged hadrons are obtained by other means, we will be 125 able to constrain better the Gaussian fits, and understand the efficiency and 126 contamination better in the case of PID selections for other physics analysis.

Although electron dE/dx is relatively far away from those of the other charged 129 particles, the electron yields are orders of magnitudes lower than the yields 130 for pions. In order to identify the electron and obtain its dE/dx position, a 131 dataset with a special trigger based on the energy deposited in the BEMC 132 tower is used to enhance the yield of electrons relative to other particles. Ad-133 ditional hadron rejection is achieved from the shower shape and position from 134 a Shower Maximum Detector (SMD) [11], which is located at ~ 5.6 radiation 135 lengths depth in the BEMC. A unique feature of the SMD is its double layer 136 design which makes it possible to reconstruct the shower as two-dimensional 137 image, so that it can provide fine spatial resolution in ϕ and η directions and 138 reject hadrons according to the different shower shape between hadrons and 139 electrons. We require p/E to be 0.3 < p/E < 1.5 where p is track momentum in 140 the TPC and E is the energy of the BEMC tower, and the shower hits of the 141 SMD in η and ϕ direction to be $n_{\eta} \geq 2$ and ϕ direction $n_{\phi} \geq 2$, respectively. 142 The different positions between hit and track projection in ϕ and z directions 143 are restricted to be $\mid \phi_{dist} \mid \leq 0.01$ rad and $\mid z_{dist} \mid \leq 2$ cm [11]. The $n\sigma_{\pi}^{h}$ dis-144 tribution for track after these cuts are shown on Fig. 3 for $3.75 < p_T < 4.0$ 145 GeV/c and at much higher p_T range. With about 1.5-3 σ separation between 146 electron (positron) and other hadrons, electron position and yields could be 147 obtained from the eight-Gaussian function as above. From the same fit, we 148 can also obtain the dE/dx positions for pions, which are labeled as "pion with 149 EMC" for later use. 150

To correct for and to assess the systematic errors due to the residual momentum distortion, we use e^-/e^+ ratio as a function of p_T . Fig. 4 shows the

ratio as a function of p_T obtained from the BEMC triggered data described as above. If the electron and positron yields are a modified power-law function 154 $(f(p_T) \propto (p_0 + p_T)^{-n})$ without any distortion, the distortion due to space 155 charge in the TPC shifts all negatively charged tracks from p_T value to a 156 higher $p_T + A \times p_T^2$ while it shifts all positively charged tracks from p_T value 157 to a lower $p_T - A \times p_T^2$ [6]. The correction form is according to the effect of 158 sagitta displacement due to space charge on momentum distortion [16]. Data 159 points are fitted by the following function $f(p_T) = (\frac{2.67 + p_T + A * p_T^2}{2.67 + p_T - A * p_T^2})^{11.4}$, where 160 $A*p_T^2$ means Δp_T affected by charge distortion, and $p_0=2.67$ and n=11.4161 are parameters obtained from the inclusive electron spectra [7]. The p_T dependence of ratios indicates that the momenta of the charged particles obtained 163 from the TPC tracking still systematically shifted away from their true value 164 due to the space charge distortion. We note that the obtained distortion char-165 acterized by parameter A is only about 2σ from zero and this results in about 166 1.3% momentum shift for a single particle track at $p_T = 15 \text{ GeV}/c$.

168 2.4 Proton and pion from V0 reconstructed in the TPC

In order to obtain the dE/dx position of proton $(n\sigma_{\pi}^{p})$ for $\beta\gamma > 4$, protons (anti-protons) are selected from Λ ($\overline{\Lambda}$) through $\Lambda \to p + \pi^{-}$ ($\overline{\Lambda} \to \overline{p} + \pi^{+}$) decays, because it is difficult to get dE/dx position of proton by $h^{+} - h^{-}$ [13] with this data sample due to low statistics and small difference of yields of proton and anti-proton. At the same time, pions decayed from K_{S}^{0} through $K_{S}^{0} \to \pi^{+} + \pi^{-}$ decay can be used to get dE/dx and dE/dx positions of pion ($n\sigma_{\pi}^{\pi}$) at $0.2 < p_{T} < 3$ GeV/c. First, K_{S}^{0} and Λ are selected by topological cuts on a secondary vertex [10] according to long decay length of K_{S}^{0} ($c\tau$ =2.6 cm)

and Λ ($c\tau$ =7.89 cm). Fig. 5 shows the invariant mass distribution for K_S^0 (top panel) and Λ (bottom panel). Pure K_S^0 and Λ ($\overline{\Lambda}$) are selected via their in-178 variant mass cuts, 0.485<M(K_S^0)<0.505 GeV/ c^2 and 1.112< $M(\Lambda)$ < 1.12 179 GeV/c^2 , and their daughter particles $(\pi,p(\overline{p}))$ with high purity are obtained 180 to derive $n\sigma_{\pi}^{p}$ and $n\sigma_{\pi}^{\pi}$. Fig. 6 shows $n\sigma_{\pi}^{h}$ distribution of pions decayed from 181 K_S^0 (upper panel) fitted by a Gaussian function and protons decayed from Λ 182 (lower panel) fitted by a 2-Gaussian function. The protons from Λ decay have 183 higher background (signal-to-background ratio = 9:1) and a second Gaussian 184 representing the pion contamination is necessary. Meanwhile, the p_T depen-185 dence of the dE/dx width for protons and pions from the fits are shown in 186 Fig. 7, which also shows dE/dx width for electron. The width is consistently 187 smaller than unity (0.868 ± 0.004) . This means that the dE/dx resolution is 188 about 13% better than the prediction and the separations among particles 189 are better than what we expected. This may be due to the run to run vari-190 ation (luminosity, beam background, etc.), and our calibration only sampled 191 a small fraction of data($\sim 5\%$). The open triangles in Fig. 7 shows the sole 192 effect of the smearing of the dE/dx peak positions between proton and pion 193 due to the variation of the track quality (σ_{π}^{p}) . This effect $(<0.2\sigma)$, compared 194 quadratically to the dE/dx width, contributes < 4% to the final dE/dx width. 195

196 2.5 dE/dx deviation $vs \beta \gamma$

With identified pion, proton and electron mentioned above, the experimental results on the deviation of the normalized dE/dx $(n\sigma_{\pi}^{h})$ relative to the Bichsel theoretical values, as a function of $\beta\gamma$ are shown on Fig. 8. Since there is almost no particle species dependence of dE/dx, we can describe it with a function of $f(x) = A + \frac{B}{C+x^2}$. The fit parameters are listed in Tab. 1. With this, we can determine the dE/dx positions and widths of any given charged particles to better than $< 0.1\sigma$ or < 1%.

There are two ways to correct for this effect in the data. One can attempt 204 to understand the origin of this deviation and correct for the effect at the 205 hit level (the amplitudes of the ionization signal in each pad and row). This 206 requires re-processing of the hits and reconstructing tracks from scratch. In 207 order to take advantage of the existing compressed dataset with tracking in-208 formation only, we apply the corrections to the dE/dx Gaussian function for 209 each particle species without modifying the dE/dx itself. This empirical after-210 burner is applied in each p_T and rapidity bin to directly extract particle yields 211 required by the physics analyses. Fig. 9 shows p_T /mass dependence of the 212 normalized dE/dx deviation, which is fitted by the same function as for the 213 case of p/mass. The parameters from the function are shown in Tab. 1. With 214 the corrected deviation, differences of dE/dx between pion and other charged 215 particles $(n\sigma_{\pi}^{K} - n\sigma_{\pi}^{\pi}, n\sigma_{\pi}^{p} - n\sigma_{\pi}^{\pi})$ and $n\sigma_{\pi}^{e} - n\sigma_{\pi}^{\pi}$ are calculated and compared 216 with theoretical values and shown in Fig. 10. Clear offsets are depicted in 217 Fig. 10. 218

219 3 Summary

The dE/dx positions and widths of charged particles have been precisely determined using BEMC triggered events with enhanced electron content and pure samples of pions and protons from K0s and Lambda decays respectively. Their deviations relative to theoretical values versus $\beta\gamma$ and p_T/mass are described by the function $f(x) = A + \frac{B}{C+x^2}$ very well. With this method, dE/dx

positions of charged particles are re-calibrated to be better than 0.1σ . The particle identification of charged hadrons is thus improved, and the uncertainty is reduced significantly. These are important steps toward fulfilling the physics goals of the STAR experiment at RHIC in the future.

229 Acknowledgments

We thank the STAR Collaboration, the RHIC Operations Group and RCF at BNL, and the NERSC Center at LBNL for their support. This work was 231 supported in part by the Offices of NP and HEP within the U.S. DOE Office of 232 Science; Authors Yichun Xu and Zebo Tang are supported in part by NSFC 233 10475071, National Natural Science Foundation of China under Grant No. 10610286 (10610285) and Knowledge Innovation Project of Chinese Academy 235 of Sciences under Grant No. KJCX2-YW-A14. One of us (Lijuan Ruan) would 236 like to thank the Battelle Memorial Institute and Stony Brook University for 237 support in the form of the Gertrude and Maurice Goldhaber Distinguished 238 Fellowship.

240 References

[1] J. C. Collins and D. E. Soper, Ann. Rev. Nucl. Part. Sci. 37, 383 (1987);
J. C. Collins, D. E. Soper and G. Sterman, Adv. Ser. Direct. High Energy Phys.
5, 1 (1988) [arXiv:hep-ph/0409313]; S. Albino, B. A. Kniehl and G. Kramer,
Nucl. Phys. B 725 (2005) 181 [arXiv:hep-ph/0502188]; B. A. Kniehl, G. Kramer
and B. Potter, Nucl. Phys. B 597, 337 (2001) [arXiv:hep-ph/0011155]; D. de
Florian, R. Sassot and M. Stratmann, Phys. Rev. D 76, 074033 (2007)

- [arXiv:0707.1506 [hep-ph]]; S. Albino, B. A. Kniehl and G. Kramer, Nucl. Phys.
- ²⁴⁸ B **803**, 42 (2008) [arXiv:0803.2768 [hep-ph]].
- ²⁴⁹ [2] L. Ruan [STAR Collaboration], J. Phys. G **34**, S199 (2007)
- [arXiv:nucl-ex/0701070]; J. Adams et al. [STAR Collaboration], Phys. Lett. B
- 616, 8 (2005) [arXiv:nucl-ex/0309012]; B. I. Abelev et al. [STAR Collaboration],
- 252 Phys. Lett. B **655**, 104 (2007) [arXiv:nucl-ex/0703040]; J. Adams *et al.* [STAR
- ²⁵³ Collaboration], Phys. Rev. Lett. **97**, 162301 (2006) [arXiv:nucl-ex/0604018].
- ²⁵⁴ [3] J. Adams *et al.* [STAR Collaboration], Phys. Lett. B **637**, 161 (2006)
- 255 [arXiv:nucl-ex/0601033].
- ²⁵⁶ [4] H. Bichsel, Nucl. Instrum. Meth. A **562** (2006) 154.
- ²⁵⁷ [5] J. Adams *et al.* [STAR Collaboration], Nucl. Phys. A **757**, 102 (2005)
- [arXiv:nucl-ex/0501009].
- 259 [6] G. Van Buren *et al.*, Nucl. Instrum. Meth. A **566**, 22 (2006)
- 260 [arXiv:physics/0512157].
- ²⁶¹ [7] B. I. Abelev et al. [STAR Collaboration], Phys. Rev. Lett. **98**, 192301 (2007)
- [arXiv:nucl-ex/0607012]; J. Adams et al. [STAR Collaboration], Phys. Rev.
- Lett. **94**, 062301 (2005) [arXiv:nucl-ex/0407006]; B. I. Abelev *et al.* [STAR
- Collaboration], arXiv:0805.0364 [nucl-ex].
- ²⁶⁵ [8] K. H. Ackermann *et al.* [STAR Collaboration], Nucl. Instrum. Meth. A **499**,
- 624 (2003).
- ²⁶⁷ [9] M. Anderson *et al.*, Nucl. Instrum. Meth. A **499**, 679 (2003)
- 268 [arXiv:nucl-ex/0205014].
- [10] Yan Lu, PH.D. Thesis, Central China Normal University Wuhan, 2005.
- ²⁷⁰ [11] M. Beddo *et al.* [STAR Collaboration], Nucl. Instrum. Meth. A **499** (2003) 725.
- ²⁷¹ [12] F. S. Bieser *et al.*, Nucl. Instrum. Meth. A **499**, 766 (2003).

- [13] M. Shao, O. Y. Barannikova, X. Dong, Y. Fisyak, L. Ruan, P. Sorensen and
 Z. Xu, Nucl. Instrum. Meth. A 558, 419 (2006) [arXiv:nucl-ex/0505026].
- [14] B. I. Abelev *et al.* [STAR Collaboration], Phys. Rev. C **79**, 034909 (2009)
 [arXiv:0808.2041 [nucl-ex]].
- ²⁷⁶ [15] M. Aguilar-Benitez *et al.*, Z. Phys. C **50**, 405 (1991).
- ²⁷⁷ [16] C. Amsler *et al.* [Particle Data Group], Phys. Lett. B **667**, 1 (2008).

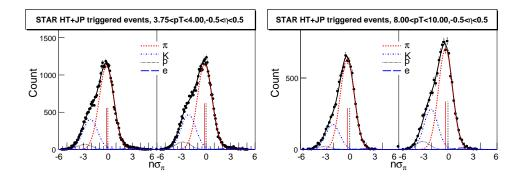


Fig. 1. $n\sigma_{\pi}^{h}$ distributions at 3.75 $< p_{T}<$ 4.0 GeV/c and 8.0 $< p_{T}<$ 10.0 GeV/c for the positive (left panel) and negative (right panel) particles. The solid lines are the 8-Gaussian function, which is a sum of the invidivual Gaussian functions from pion (dashed line), kaon (dot-dashed line), proton (dotted line), and electron (long-dash line). The solid vertical lines are the extracted pion dE/dx positions, while the dashed vertical lines are the previously expected positions.

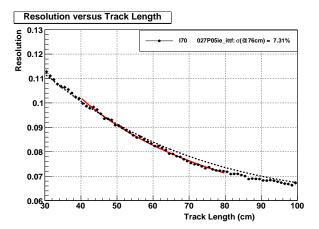


Fig. 2. dE/dx resolution (σ_{π}) as a function of track length. The red-solid line is a $\sigma_0/t^{0.52}$ power-law fit, and the dashed line is a polynomial function upto 4th power in $\ln(t)$.

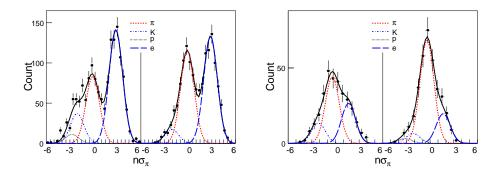


Fig. 3. $n\sigma_{\pi}^{h}$ distribution with high-tower trigger at $3.75 < p_{T} < 4.0 \text{ GeV}/c$ (left panel) and $8.0 < p_{T} < 10.0 \text{ GeV}/c$ (right panel). Also shown is the result from an 8-Gaussian fit. Both electron and positron yields are enhanced significantly by the trigger.

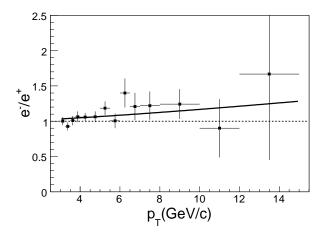
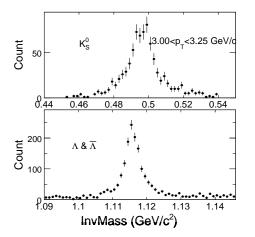


Fig. 4. The ratio of e^-/e^+ as a function of p_T . The curve is a power-law fit described in the text.

Table 1 Fit parameters from momentum and p_T dependence of $n\sigma_{\pi}^x$ with the function $f(x)=A+\frac{B}{C+x^2}$.

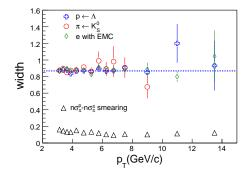
parameters	χ^2/ndf	A	В	С
p dependence	95/49	-0.423 ± 0.015	235 ± 23	464 ± 37
p_T dependence	94/48	-0.443 ± 0.015	234 ± 23	444 ± 35

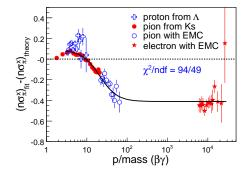


3.25<p_<3.50 GeV/c Count 100 50 300 200 Conut $\rightarrow p + \pi$ $\overline{\Lambda} \rightarrow \overline{p} + \pi$ $n\sigma_{\pi}$

ton) at $3.0 < p_T < 3.25 \text{ GeV}/c$.

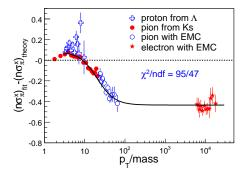
Fig. 5. Invariant mass distributions of K_S^0 Fig. 6. $n\sigma_\pi^h$ distributions of pions from (upper panel) and Λ (lower panel) with K_S^0 (upper) and protons (lower) from Λ . at least one daughter particle (π or pro- The solid line is for pions, and the dashed one for protons.





width for proton from Λ decay (crosses), tion of $\beta\gamma$. The crosses are for protons for pion from K_S^0 decay (circles), and from Λ , the filled dots are for pions from for electron enhanced by the EMC (di- $\,K_S^0$, and open circles and stars are for amond). The open triangle is the smear- pions and electrons from HT trigger, reing between proton and pion dE/dx peak spectively. positions due to the variation of the track quality (σ_{π}^p) .

Fig. 7. p_T dependence of dE/dx $n\sigma_\pi^h$ Fig. 8. The dE/dx deviation as a func-



■ $n\sigma_{\pi}^{p}$ - $n\sigma_{\pi}^{\pi}$ Bichsel $\Box n\sigma_{\pi}^{p}$ - $n\sigma_{\pi}^{\pi}$ corrected $n\sigma_{\pi}^{k}$ - $n\sigma_{\pi}^{\pi}$ Bichsel $*n\sigma_{\pi}^{k}$ - $n\sigma_{\pi}^{\pi}$ corrected σ_{π}^{e} - $n\sigma_{\pi}^{\pi}$ Bichsel $\Delta n\sigma_{\pi}^{e}$ - $n\sigma_{\pi}^{\pi}$ corrected p_T(GeV/c)

of p_T/mass (similar to Fig. 8).

Fig. 9. The dE/dx deviation as function Fig. 10. The relative dE/dx peak positions of $n\sigma_{\pi}^{K},\; n\sigma_{\pi}^{p},\; n\sigma_{\pi}^{e}$ as a function of p_T . The solid dots depict theoretical values, and open ones are re-calibrated results.