# W and Anomalous Single Top Production at HERA

Eram Rizvi\*

Queen Mary, University of London - Dept of Physics Mile End Rd, London, E1 4NS - UK

The analysis of W production and the search for anomalous single top production is performed with the H1 detector at HERA with an integrated luminosity of 0.5 fb<sup>-1</sup>, consisting of the complete high energy data from the HERA programme. Production cross section measurements of single W production, as well as W polarisation fractions in events containing isolated leptons and missing transverse momentum are also presented. In the context of a search for single top production an upper limit on the top production cross section  $\sigma_{ep\to etX} < 0.16$  pb is established at the 95% confidence level, corresponding to an upper bound on the anomalous magnetic coupling  $\kappa_{tu\gamma} < 0.14$ .

## 1 Events with Isolated Leptons and $P_T^{miss}$

Events containing a high  $P_T$  isolated electron or muon and associated with missing transverse momentum have been observed at HERA [1, 2]. An excess of HERA I data events (1994–2000, mostly in  $e^+p$  collisions) compared to the SM prediction at large hadronic transverse momentum  $P_T^X$  was reported by the H1 Collaboration [2].

The main SM contribution is the production of real W bosons via photoproduction with subsequent leptonic decay  $ep \rightarrow eW^{\pm}(\rightarrow l\nu)X$ , where the hadronic system X is typically of low  $P_T$ .

The event selection employed by the H1 [4] analysis may be summarised as follows: The identified lepton should have high transverse momentum  $P_T^l > 10$  GeV, be observed in the central region of the detector and be isolated with respect to jets and other tracks in the event. The event should also contain a large transverse momentum imbalance,  $P_T^{miss} > 12$  GeV. Further cuts are then applied, which are designed to reduce SM background, whilst preserving a high level of signal purity.

The analysis has recently been performed on the electron and muon channels using the complete HERA I+II data sets, which corresponds to 478 pb<sup>-1</sup> [4]. A total of 59 events are observed in the data, compared to a SM prediction of  $58.9 \pm 8.2$ . For  $P_T^X > 25$  GeV, a total of 24 events are observed.

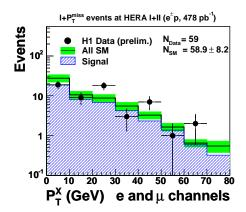


Figure 1: The  $P_T^X$  distribution of the data (points) compared to the SM expectation (open histogram). The signal component of the SM expectation is given by the hatched histogram.  $N_{\text{Data}}$  is the total number of data events observed,  $N_{\text{SM}}$  is the total SM expectation. The total error on the SM expectation is given by the shaded band.

served compared to a SM prediction of 15.8  $\pm$  2.5, of which 21 events are observed in the  $e^+p$ 

<sup>\*</sup>On behalf of the H1 Collaboration

data compared to a SM prediction of 8.9  $\pm$  1.5. The observed data excess in the HERA I  $e^+p$  data thus remains at the 3.0 $\sigma$  level for the complete H1  $e^+p$  dataset. The results of the analysis are summarised in Table 1.

Figure 1 shows the  $P_T^X$  distribution of the  $e^{\pm}p$  data for the combined electron and muon channels. The signal contribution, dominated by real W production, is seen to dominate the total SM expectation in all data samples. Overall there is good agreement with the SM expectation. A possible contribution from anomalous single top production would be expected to contribute at high  $P_T^X$ 

#### 2 Cross Sections and W Polarisation Fractions

The selection results described in section 1 are used to calculate production cross sections for events with an energetic isolated lepton and missing transverse momentum  $(\sigma_{\ell+P_T^{miss}})$  and for single W boson production  $(\sigma_W)$ , for which the branching ratio for leptonic W decay is taken into account [7]. The results are shown below with statistical (stat) and systematic (sys) uncertainties compared to the SM prediction, quoted with a theoretical systematic error (th.sys) of 15%.

H1	HERA I+II Data	SM
$\sigma_{\ell+P_T^{miss}}$	$0.24 \pm 0.05  (\mathrm{stat}) \pm 0.05  (\mathrm{sys})$	$0.26 \pm 0.04  (\text{th.sys})$
$\sigma_W$	$1.23 \pm 0.25  (\mathrm{stat}) \pm 0.22  (\mathrm{sys})$	$1.31 \pm 0.20  (th.sys)$

A measurement of the W polarisation fractions is also performed since new physics may modify the SM polarisation fractions of Ws from single top decays [6] and is described in [7]. Additional selection criteria are applied to ensure good reconstruction of the W and the missing  $\nu$ . Using a 2D fit, optimal values of the left-handed  $(F_{-})$  and longitudinal  $(F_{0})$  fractions are extracted, as shown in figure 2 (left) compared to the SM and a FCNC single top model [8]. The data are in agreement with the SM expectation albeit within large experimental uncertainties.

## 3 Search for Single Top Quark Production

The excess of events at high  $P_T^X$  may be interpreted in terms of anomalous single top production via flavour changing neutral currents with coupling  $\kappa_{tu\gamma}$  between t and u quarks and the exchange photon. Such a search has been reported by H1 previously [9, 10].

In this analysis, decays of top quarks into a b quark and a W boson with subsequent decay of the W in the leptonic electron and muon channels are studied. Therefore a top preselection is applied by requiring good top mass reconstruction and a lepton charge compatible top production.

A multivariate analysis is then performed to discriminate top from SM background (dominated by real W production) using the transverse momentum of the reconstructed b quark candidate  $P_T^b$ , the reconstructed top mass  $M_{\ell\nu b}$ , and the W decay angle  $\cos\theta_W^\ell$  calculated as the angle between the lepton momentum in the W rest frame and the W direction in the top quark rest frame. A multivariate discriminator is trained using ANOTOP [8] as the signal model and EPVEC [11] as the background model. The discriminator is based on a phase space density estimator using a range search algorithm [12].

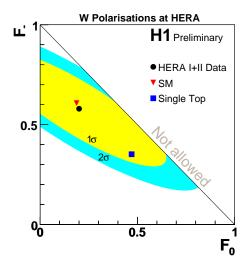
The observed data distributions of these quantities agree well with the SM expectation within the uncertainties. No evidence for single top production is observed. Using a maximum likelihood method an upper limit on the anomalous top production cross section of  $\sigma_{ep \to etX} < 0.16$  pb is established at 95% CL. The corresponding H1 limit on the coupling  $\kappa_{tu\gamma} < 0.14$  is shown in figure 2 (right) and is currently the best limit compared to those from other colliders [13, 14].

## References

- [1] C. Adloff et al. [H1 Collaboration] 1998 Eur. Phys. J. C 5 575 (Preprint hep-ex/9806009)
- [2] V. Andreev et al. [H1 Collaboration] 2003 Phys. Lett. B 561 241 (Preprint hep-ex/0301030)
- [3] S. Chekanov et al. [ZEUS Collaboration] 2003 Phys. Lett. B **559** 153 (Preprint hep-ex/0302010) —
- [4] H1 Collaboration, contributed paper to HEP-EPS 2007, Manchester, abstract 228, H1prelim-07-063
- [5] H1 Collaboration, contributed paper to HEP-EPS 2007, Manchester, abstract 227, H1prelim-07-064
- [6] K. Hagiwara, R. D. Peccei, D. Zeppenfeld and K. Hikasa Nucl. Phys. B 2821987253.
- [7] H1 Collaboration, contributed paper to HEP-EPS 2007, Manchester, abstract 775, H1prelim-07-161
- [8] E. Perez, unpublished.
- [9] A. Aktas et al. [H1 Collaboration] 2004 Eur. Phys. J. C 33 9 (Preprint hep-ex/0310032)
- [10] H1 Collaboration, contributed paper to HEP-EPS 2007, Manchester, abstract 776, H1prelim-07-163
- [11] U. Baur, J. A. Vermaseren and D. Zeppenfeld, Nucl. Phys.B375 1992 3.
- [12] A. Höcker et al. TMVA Users Manual, [physics/0703039v4].
- [13] P. Achard *et al.* [L3 Collaboration] 2002 *Phys. Lett.* B **549** 290 (*Preprint* hep-ex/0210041)
- [14] CDF Collaboration, CDF Public Note 9202, 2008
- [15] CDF Collaboration, CDF Public Note 8888, 2007; Amnon Harel, et al.

H1 Preliminary		Electron	Muon	Combined
$l+P_T^{\rm miss}$ events at		obs./exp.	obs./exp.	obs./exp.
HERA I+II		(Signal contribution)	(Signal contribution)	(Signal contribution)
$e^+p$	Full Sample	$26 / 27.3 \pm 3.8 (71\%)$	$15 / 7.2 \pm 1.1 \ (85\%)$	$41 / 34.5 \pm 4.8 (74\%)$
$294 \text{ pb}^{-1}$	$P_T^X > 25 \text{ GeV}$	$11 / 4.7 \pm 0.9 (75\%)$	$10 / 4.2 \pm 0.7 (85\%)$	$21 / 8.9 \pm 1.5 (80\%)$
$e^-p$	Full Sample	$16 / 19.4 \pm 2.7 (65\%)$	$2 / 5.1 \pm 0.7 (78\%)$	$18 / 24.4 \pm 3.4 (68\%)$
$184 \; \mathrm{pb^{-1}}$	$P_T^X > 25 \text{ GeV}$	$3 / 3.8 \pm 0.6 (61\%)$	$0 / 3.1 \pm 0.5 (74\%)$	$3 / 6.9 \pm 1.0 (67\%)$
$e^{\pm}p$	Full Sample	$42 / 46.7 \pm 6.5 (69\%)$	$17 / 12.2 \pm 1.8 (82\%)$	$59 / 58.9 \pm 8.2 (72\%)$
$478 \text{ pb}^{-1}$	$P_T^X > 25 \text{ GeV}$	$14 / 8.5 \pm 1.5 (68\%)$	$10 / 7.3 \pm 1.2 (79\%)$	$24 / 15.8 \pm 2.5 (73\%)$

Table 1: Summary of the H1 results of searches for events with isolated electrons or muons and missing transverse momentum for the  $e^+p$  data (294 pb<sup>-1</sup>),  $e^-p$  data (184 pb<sup>-1</sup>) and the full HERA I+II data set (478 pb<sup>-1</sup>). The results are shown for the full selected sample and for the subsample at large  $P_T^X > 25$  GeV. The number of observed events is compared to the SM prediction. The signal component of the SM expectation, dominated by real W production, is given as a percentage in parentheses. The quoted errors contain statistical and systematic uncertainties added in quadrature.



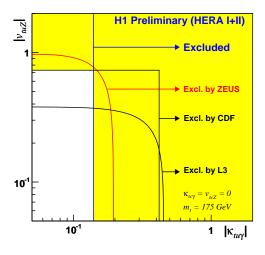


Figure 2: Left: The fit result for the simultaneously extracted left handed  $(F_{-})$  and longitudinal  $(F_{0})$  W boson polarisation fractions (point) at 1 and  $2\sigma$  CL (contours). Also shown are the values for the SM prediction (triangle) and anomalous single top production via FCNC (square). Right: Exclusion limits at the 95% CL in the search for single top production on the anomalous  $\kappa_{tu\gamma}$  and  $v_{tuZ}$  couplings obtained at LEP (L3 experiment [13]), the TeVatron (CDF experiment [14], the result shown is from [15]), and HERA (H1 [10] and ZEUS [3] experiments). Anomalous couplings of the charm quark are neglected  $\kappa_{tc\gamma} = v_{tcZ} = 0$ . Limits are shown assuming a top mass  $m_t = 175$  GeV.