
THE ANOMALOUS $\Upsilon(1S)\pi^+\pi^-$ AND $\Upsilon(2S)\pi^+\pi^-$ PRODUCTION NEAR THE $\Upsilon(5S)$ RESONANCE

K.-F. Chen

Department of Physics, National Taiwan University, No. 1, Sec. 4, Roosevelt Road, Taipei, 10617 Taiwan(R.O.C)



We report the study of $e^+e^- \rightarrow \Upsilon(1S)\pi^+\pi^-$, $\Upsilon(2S)\pi^+\pi^-$, $\Upsilon(3S)\pi^+\pi^-$, and $\Upsilon(1S)K^+K^-$, near the peak of the $\Upsilon(5S)$ resonance. The results are based on a data sample of 21.7 fb⁻¹ collected with the Belle detector at the KEKB e^+e^- collider. Attributing the signals to the $\Upsilon(5S)$ resonance, the partial widths $\Gamma(\Upsilon(5S) \rightarrow \Upsilon(1S)\pi^+\pi^-) = 0.59 \pm 0.04(\text{stat}) \pm 0.09(\text{syst})$ MeV and $\Gamma(\Upsilon(5S) \rightarrow \Upsilon(2S)\pi^+\pi^-) = 0.85 \pm 0.07(\text{stat}) \pm 0.16(\text{syst})$ MeV are obtained from the observed cross sections. These values exceed by more than two orders of magnitude the previously measured partial widths for dipion transitions between lower Υ resonances.

1 Introduction

The dipion transitions between ψ or Υ levels below the open flavor thresholds have been successfully described in terms of QCD multipole moments ¹. The measurements of $\Upsilon(4S) \rightarrow \Upsilon(1S)\pi^+\pi^-2^{,3,4}$ are consistent with this picture ⁵. However, The spectroscopy above open flavor threshold is complex, The recent discovery of a broad 1⁻⁻ state, the Y(4260), decaying with an unexpectedly large partial width to $J/\psi\pi^+\pi^-6$, has brought new challenges to the interpretation of its composition, with "hybrid" $c\bar{c}g$ (where g is a gluon) and $c\bar{c}q\bar{q}$ (where $q\bar{q}$ is a color-octet light quark pair) four quark state as possibilities. The observation of a bottomonium counterpart to Y(4260), which we shall refer to as Y_b^{-7} , could shed further light on the structure of such particles. The expected mass is above the $\Upsilon(4S)$. It has been suggested that a Y_b with lower mass can be searched for by radiative return from the $\Upsilon(5S)$, and one with higher mass through an anomalous rate of $\Upsilon(nS)\pi\pi$ events ⁷; scaling from $\Upsilon(4S) \rightarrow \Upsilon(1S)\pi\pi$, one expects $\Upsilon(5S) \rightarrow \Upsilon(1S)\pi\pi$ to have branching fraction ~ 10⁻⁵.

In our studies, the rates for $\Upsilon(1S)\pi^+\pi^-$ and $\Upsilon(2S)\pi^+\pi^-$ are found to be much larger than the expectations from scaling the comparable $\Upsilon(4S)$ decays to the $\Upsilon(5S)$. Since only one centerof-mass (CM) energy is used, one does not know whether these enhancements are an effect of the $\Upsilon(5S)$ itself, or due to a nearby or overlapping " Y_b " state. Throughout this proceeding, we use the notation $\Upsilon(10860)$ instead of $\Upsilon(5S)$.

2 The Analysis

This study is described in details in the reference ⁸. The $\Upsilon(10860) \rightarrow \Upsilon(nS)\pi^+\pi^-$ and $\Upsilon(1S)K^+K^-$ final states are reconstructed using $\Upsilon(nS) \rightarrow \mu^+\mu^-$ decays. Events with exactly four well-constrained charged tracks and zero net charge are selected. Two muons with opposite charge are selected to form a $\Upsilon(nS)$ candidate. The two remaining tracks are treated as pion or kaon candidates. To suppress the background from $\mu^+\mu^-\gamma \rightarrow \mu^+\mu^-e^+e^-$ with photon conversion, pion candidates with positive electron identification are rejected. The cosine of the opening angle between the π^+ and π^- (K^+ and K^-) momenta in the laboratory frame is required to be less than 0.95. The trigger efficiency is found to be very close to 100% for these final states. To reject (radiative) Bhabha and μ -pair backgrounds, the data are required to satisfy either $\theta_{\text{max}} < 175^\circ$, or 2 GeV $< \sum E_{\text{ECL}} < 10$ GeV, where θ_{max} is the maximum opening angle between any charged tracks in the CM frame, and $\sum E_{\text{ECL}}$ is the sum of the calorimeter energy.

The signal candidates are identified using the kinematic variable ΔM , defined as the difference between $M(\mu^+\mu^-\pi^+\pi^-)$ or $M(\mu^+\mu^-K^+K^-)$ and $M(\mu^+\mu^-)$ for pion or kaon modes. Sharp peaks are expected at $\Delta M = M_{\Upsilon(mS)} - M_{\Upsilon(nS)}$ for m > n. For $\Upsilon(10860) \rightarrow \Upsilon(nS)\pi^+\pi^-$ and $\Upsilon(1S)K^+K^-$, signal events should be concentrated at $\Delta M = \sqrt{s} - M_{\Upsilon(nS)}$, since a single CM energy is used.

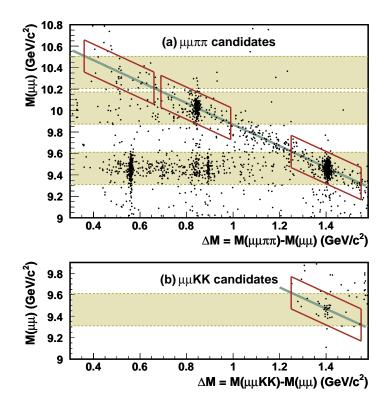


Figure 1: Scatter plot of $M(\mu^+\mu^-)$ vs. ΔM for the data collected at $\sqrt{s} \sim 10.87$ GeV, for (a) $\mu^+\mu^-\pi^+\pi^-$ and (b) $\mu^+\mu^-K^+K^-$ candidates. Horizontal shaded bands correspond to $\Upsilon(1S)$, $\Upsilon(2S)$ and $\Upsilon(3S)$ (only $\Upsilon(1S)$ for (b)), and open boxes are the fitting regions for $\Upsilon(10860) \rightarrow \Upsilon(nS)\pi^+\pi^-$ and $\Upsilon(1S)K^+K^-$. The lines indicate the kinematic boundaries, $M(\mu^+\mu^-\pi^+\pi^-,\mu^+\mu^-K^+K^-) = \sqrt{s}$.

Figure 1 shows the two-dimensional scatter plot of $M(\mu^+\mu^-)$ vs. ΔM for the data. Clear enhancements are observed, especially for $\Upsilon(10860) \rightarrow \Upsilon(1S)\pi^+\pi^-$ and $\Upsilon(2S)\pi^+\pi^-$ decays. The dominant background processes, $e^+e^- \rightarrow \mu^+\mu^-\gamma(\rightarrow e^+e^-)$ and $e^+e^- \rightarrow \mu^+\mu^-\pi^+\pi^-$ accumulate at the kinematic boundary, $M(\mu^+\mu^-\pi^+\pi^-) = \sqrt{s}$. The events with $|M(\mu^+\mu^-\pi^+\pi^-) - \sqrt{s}| < 150$ MeV or $|M(\mu^+\mu^-K^+K^-) - \sqrt{s}| < 150$ MeV are selected. The fitting regions are defined by 1.25 GeV/ $c^2 < \Delta M < 1.55$ GeV/ c^2 , 0.69 GeV/ $c^2 < \Delta M < 0.99$ GeV/ c^2 , and 0.36 GeV/ $c^2 < \Delta M < 0.66$ GeV/ c^2 for $\Upsilon(10860) \rightarrow \Upsilon(1S)\pi^+\pi^-$, $\Upsilon(2S)\pi^+\pi^-$, and $\Upsilon(3S)\pi^+\pi^-$, respectively. The fitting region in ΔM for $\Upsilon(10860) \rightarrow \Upsilon(1S)K^+K^-$ is the same as for the $\Upsilon(1S)\pi^+\pi^-$ mode. The oblique fitting regions are selected so that the background shape is monotonic along each band. The background distributions are verified using the off-resonance sample (recorded at $\sqrt{s} \sim 10.52$ GeV)⁴.

The ΔM distributions for the $\mu^+\mu^-\pi^+\pi^-$ candidates in the $\Upsilon(1S)$ and $\Upsilon(2S) \to \mu^+\mu^-$ mass bands are shown in Fig. 2. The peaks for $\Upsilon(10860) \to \Upsilon(1S)\pi^+\pi^-$ and $\Upsilon(2S)\pi^+\pi^-$ are located at $\Delta M \sim 1.41 \text{ GeV}/c^2$ and $\sim 0.84 \text{ GeV}/c^2$, respectively. Two other peaks at $\Delta M \sim 0.56 \text{ GeV}/c^2$ and $\sim 0.89 \text{ GeV}/c^2$ correspond to $\Upsilon(2S) \to \Upsilon(1S)\pi^+\pi^-$ and $\Upsilon(3S) \to \Upsilon(1S)\pi^+\pi^-$ transitions, respectively. The absence of a peak around $1.12 \text{ GeV}/c^2$ corresponding to $\Upsilon(4S) \to \Upsilon(1S)\pi^+\pi^$ is consistent with the rates measured in references ^{3,4}. The structure just below $\Upsilon(3S) \to$ $\Upsilon(1S)\pi^+\pi^-$ in the ΔM distribution is from the cascade decays $\Upsilon(10860) \to \Upsilon(2S)\pi^+\pi^-$ with $\Upsilon(2S) \to \Upsilon(1S)[\to \mu^+\mu^-]X$.

Signal yields are extracted by unbinned extended maximum likelihood (ML) fits to the ΔM distributions. The signal is described by a sum of two Gaussians while the background is approximated by a linear function. For the $\Upsilon(10860) \rightarrow \Upsilon(1S)\pi^+\pi^-$ and $\Upsilon(2S)\pi^+\pi^-$ modes, the remaining PDF parameters and yields of signal and background are floated in the fits. For the $\Upsilon(10860) \rightarrow \Upsilon(3S)\pi^+\pi^-$ and $\Upsilon(1S)K^+K^-$ transitions, where statistics are limited, the means and widths are established based on $\Upsilon(10860) \rightarrow \Upsilon(1S)\pi^+\pi^-$ events and fixed in the fits. We observe 325^{+20}_{-19} , 186 ± 15 , $10.5^{+4.0}_{-3.3}$, and $20.2^{+5.2}_{-4.5}$ events in the $\Upsilon(10860) \rightarrow \Upsilon(1S)\pi^+\pi^-$, $\Upsilon(2S)\pi^+\pi^-$, $\Upsilon(3S)\pi^+\pi^-$, and $\Upsilon(1S)K^+K^-$ channels, with significances of 20σ , 14σ , 3.2σ , and 4.9σ , respectively. The significance is calculated using the difference in likelihood values of the best fit and of a null signal hypothesis including the effect of systematic uncertainties. The Gaussian widths of the $\Upsilon(10860) \rightarrow \Upsilon(1S)\pi^+\pi^-$ and $\Upsilon(2S)\pi^+\pi^-$ peaks are found to be 8.0 ± 0.5 MeV/ c^2 and 7.6 ± 0.7 MeV/ c^2 , respectively, and are consistent with the MC predictions. The distributions of ΔM with the fit results superimposed are shown in Fig. 3.

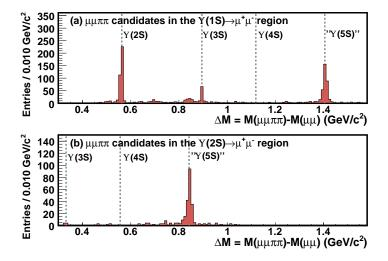


Figure 2: The ΔM distributions for $\mu^+\mu^-\pi^+\pi^-$ events in the (a) $\Upsilon(1S) \to \mu^+\mu^-$ and (b) $\Upsilon(2S) \to \mu^+\mu^-$ bands of Fig. 1(a). Vertical dashed lines show the expected ΔM values for the $\Upsilon(nS) \to \Upsilon(1,2S)\pi^+\pi^-$ transitions.

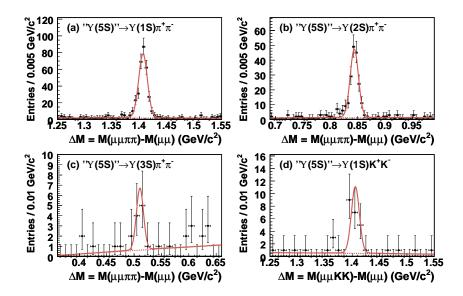


Figure 3: The ΔM distributions for (a) $\Upsilon(1S)\pi^+\pi^-$, (b) $\Upsilon(2S)\pi^+\pi^-$, (c) $\Upsilon(3S)\pi^+\pi^-$, and (d) $\Upsilon(1S)K^+K^-$ with the fit results superimposed. The dashed curves show the background components in the fits.

The yields for $\Upsilon(10860) \to \Upsilon(1S)\pi^+\pi^-$, $\Upsilon(2S)\pi^+\pi^-$ are found to be large; thus, the corresponding invariant masses of the $\pi^+\pi^-$ system, $M(\pi^+\pi^-)$, and the cosine of the helicity angle, $\cos \theta_{\text{Hel}}$, can be examined in detail. The helicity angle, θ_{Hel} , is the angle between the π^- and $\Upsilon(10860)$ momenta in the $\pi^+\pi^-$ rest frame. Figure 4 shows the $\Upsilon(10860)$ yields as functions of $M(\pi^+\pi^-)$ and $\cos \theta_{\text{Hel}}$, which are extracted using ML fits to ΔM in bins of $M(\pi^+\pi^-)$ or $\cos \theta_{\text{Hel}}$. The shaded histograms in the figure are the distributions from MC simulations using the model in the paper ¹, while the open histograms show a generic phase space model. As neither model agrees well with the observed distributions and the efficiencies are sensitive to both variables, the reconstruction efficiencies for $\Upsilon(10860) \to \Upsilon(1S)\pi^+\pi^-$ and $\Upsilon(2S)\pi^+\pi^-$ are obtained using MC samples reweighted according to the measured $M(\pi^+\pi^-)$ and $\cos \theta_{\text{Hel}}$ spectra. Comparison of the $M(\pi^+\pi^-)$ distribution obtained here with other $\Upsilon(nS) \to \Upsilon(mS)\pi^+\pi^-$ (m < n) decays could be important for the theoretical interpretation of the results ^{1,5}.

Assuming that signal events come only from the $\Upsilon(5S)$ resonance, the corresponding branching fractions and partial widths can be extracted using ratios to the $\Upsilon(5S)$ cross section at $\sqrt{s} \sim 10.87$ GeV, 0.302 ± 0.015 nb ¹⁰. The results, including the observed cross sections, are given in Table 1. The values include the world average branching fractions for $\Upsilon(nS) \to \mu^+ \mu^$ decays, and the total width of the $\Upsilon(5S)^9$. The measured partial widths, of order 0.6–0.8 MeV, are large compared to all other known transitions among $\Upsilon(nS)$ states.

Table 1: Signal yield (N_s) , significance (Σ) , reconstruction efficiency, and observed cross section (σ) for $e^+e^- \rightarrow \Upsilon(nS)\pi^+\pi^-$ and $\Upsilon(1S)K^+K^-$ at $\sqrt{s} \sim 10.87$ GeV. Assuming the $\Upsilon(5S)$ to be the sole source of the observed events, the branching fractions (\mathcal{B}) and the partial widths (Γ) for $\Upsilon(5S) \rightarrow \Upsilon(nS)\pi^+\pi^-$ and $\Upsilon(1S)K^+K^-$ are also given. The first uncertainty is statistical, and the second is systematic.

	0				0	
Process	N_s	Σ	Eff.(%)	$\sigma({ m pb})$	$\mathcal{B}(\%)$	$\Gamma({ m MeV})$
$\Upsilon(1S)\pi^+\pi^-$	325^{+20}_{-19}	20σ	37.4	$1.61 \pm 0.10 \pm 0.12$	$0.53 \pm 0.03 \pm 0.05$	$0.59 \pm 0.04 \pm 0.09$
$\Upsilon(2S)\pi^+\pi^-$	186 ± 15	14σ	18.9	$2.35 \pm 0.19 \pm 0.32$	$0.78 \pm 0.06 \pm 0.11$	$0.85 \pm 0.07 \pm 0.16$
$\Upsilon(3S)\pi^+\pi^-$	$10.5^{+4.0}_{-3.3}$	3.2σ	1.5	$1.44^{+0.55}_{-0.45} \pm 0.19$	$0.48^{+0.18}_{-0.15} \pm 0.07$	$0.52^{+0.20}_{-0.17} \pm 0.10$
$\Upsilon(1S)K^+K^-$	$20.2^{+5.2}_{-4.5}$	4.9σ	20.3	$0.185^{+0.048}_{-0.041} \pm 0.028$	$0.061^{+0.016}_{-0.014} \pm 0.010$	$0.067^{+0.017}_{-0.015}\pm0.013$

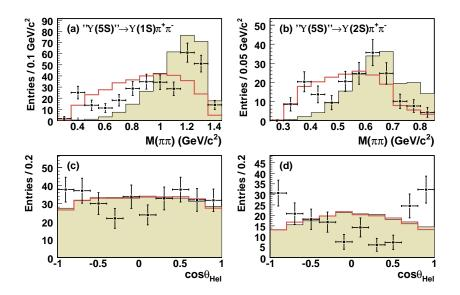


Figure 4: The $\Upsilon(10860)$ yields as functions of $M(\pi^+\pi^-)$ and $\cos\theta_{\text{Hel}}$ for (a,c) $\Upsilon(1S)\pi^+\pi^-$ and (b,d) $\Upsilon(2S)\pi^+\pi^-$ transitions. The shaded (open) histogram are from MC simulations using the model based on QCD multi-pole expansions (phase space model).

3 Summary

In conclusion, we report the observation of $e^+e^- \to \Upsilon(1S)\pi^+\pi^-$ and $\Upsilon(2S)\pi^+\pi^-$ transitions, and the evidence of $e^+e^- \rightarrow \Upsilon(3S)\pi^+\pi^-$ and $\Upsilon(1S)K^+K^-$ transitions at a CM energy near the $\Upsilon(5S)$ resonance of $\sqrt{s} \sim 10.87$ GeV. Clear signals are observed at the expected CM energy, with subsequent $\Upsilon(nS) \to \mu^+\mu^-$ decay. The measured cross sections are $1.61 \pm 0.10 \pm 0.12$ pb, $2.35 \pm 0.19 \pm 0.32$ pb, $1.44^{+0.55}_{-0.45} \pm 0.19$ pb, and $0.185^{+0.048}_{-0.041} \pm 0.028$ pb for $e^+e^- \to \Upsilon(1S)\pi^+\pi^-$, $\Upsilon(2S)\pi^+\pi^-, \Upsilon(3S)\pi^+\pi^-, \text{ and } \Upsilon(1S)K^+K^-$ transitions, respectively. The first uncertainty is statistical, and the second is systematic. Assuming the observed signal events are due solely to the $\Upsilon(5S)$ resonance, branching fractions are measured to be in the range (0.48-0.78)% for $\Upsilon(nS)\pi^+\pi^-$ channels, and 0.061% for the $\Upsilon(1S)K^+K^-$ channel. The corresponding partial widths are found to be in the range (0.52–0.85) MeV for $\Upsilon(nS)\pi^+\pi^-$, and 0.067 MeV for the $\Upsilon(1S)K^+K^-$ mode, more than two orders of magnitude larger than the corresponding partial widths for $\Upsilon(4S)$, $\Upsilon(3S)$ or $\Upsilon(2S)$ decays. The unexpectedly large partial widths disagree with the expectation for a pure $b\bar{b}$ state, unless there is a new mechanism to enhance the decay rate, such as the existance of an intermediate resonant state ¹¹. Such possibility can be examined with the Dalitz plots. As shown in Fig. 5, there is no clear structure observed for the signal candidates. A detailed energy scan within the $\Upsilon(5S)$ energy region had been carried out at the end of 2007. It would help to extract the resonant spectrum, and a comparison between the yield of $\Upsilon(nS)\pi^+\pi^-$ events and the total hadronic cross section may help us to understand the nature of such signal.

Acknowledgments

We thank the KEKB group for excellent operation of the accelerator, the KEK cryogenics group for efficient solenoid operations, and the KEK computer group and the NII for valuable computing and Super-SINET network support. We acknowledge support from MEXT and JSPS (Japan); ARC and DEST (Australia); NSFC (China); DST (India); MOEHRD, KOSEF, KRF and SBS Foundation (Korea); KBN (Poland); MES and RFAAE (Russia); ARRS (Slovenia); SNSF (Switzerland); NSC and MOE (Taiwan); and DOE (USA).

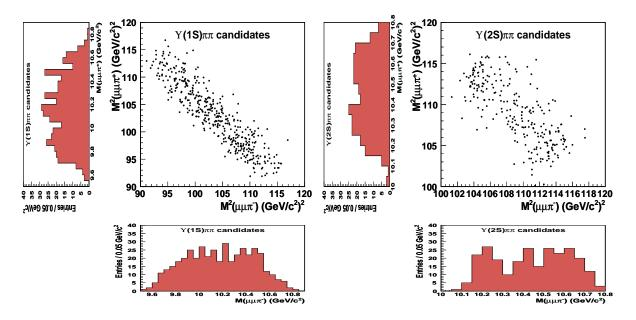


Figure 5: The Dalitz plots, and the corresponding mass projections for $\Upsilon(1S)\pi^+\pi^-$ and $\Upsilon(2S)\pi^+\pi^-$ candidates in the signal region.

References

- L. S. Brown and R. N. Cahn, Phys. Rev. Lett. 35, 1 (1975); M. B. Voloshin, JETP Lett.
 21, 347 (1975); Y. P. Kuang and T. M. Yan, Phys. Rev. D 24, 2874 (1981).
- F. Butler *et al.* [CLEO Collaboration], Phys. Rev. D 49, 40 (1994); D. Cronin-Hennessy *et al.* [CLEO Collaboration], Phys. Rev. D 76, 072001 (2007).
- 3. B. Aubert et al. [BaBar Collaboration], Phys. Rev. Lett. 96, 232001 (2006).
- 4. A. Sokolov et al. [Belle Collaboration], Phys. Rev. D 75, 071103 (2007).
- 5. Yu. A. Simonov, JETP Lett. 87, 147 (2008).
- 6. B. Aubert et al. [BaBar Collaboration], Phys. Rev. Lett. 95, 142001 (2005).
- 7. W. S. Hou, Phys. Rev. D 74, 017504 (2006).
- 8. K. F. Chen et al. [Belle Collaboration], Phys. Rev. Lett. 100, 112001 (2008).
- 9. W.-M. Yao *et al.*, J. Phys. G **33**, 1 (2006).
- 10. A. Drutskoy et al. [Belle Collaboration], Phys. Rev. Lett. 98, 052001 (2007).
- 11. M. Karliner and H. J. Lipkin, arXiv:0802.0649 [hep-ph].