The evolutionary status of W Ursae Majoris-type systems

Lifang Li^{1*}, Fenghui Zhang¹, Zhanwen Han¹, Dengkai Jiang^{1,2}, and Tianyu Jiang^{1,2} ¹National Astronomical Observatories, Yunnan Observatory, Chinese Academy of Sciences, P.O. Box 110, Kunming,

Yunnan Province, 650011, P.R. China

²Graduate University of Chinese Academy Sciences, Beijing, 100039

Accepted 2007 November 15. Received 2007 November 7; in original form 2007 May 11

ABSTRACT

Well-determined physical parameters of 130 W UMa systems have been collected from the literature. Based on these data, the evolutionary status and dynamical evolution of W UMa systems are investigated. It is found that there is no evolutionary difference between W- and A-type systems in M-J diagram which is consistent with the results derived from the analysis of observed spectral type, M-R and M-L diagrams of W UMa systems. M - R and M - L diagrams of W- and A-type systems indicate that a large amount of energy should be transferred from the more massive to the less massive component so that they are not in thermal equilibrium and undergo thermal relaxation oscillation (TRO). Meanwhile, the distribution of angular momentum, together with the distribution of mass ratio, suggests that the mass ratio of the observed W UMa systems is decreased with the decrease of their total mass. This could be the result of the dynamical evolution of W UMa systems which suffer angular momentum loss (AML) and mass loss due to magnetic stellar wind (MSW). Consequently, the tidal instability forces these systems towards the lower q values and finally to fast rotating single stars.

Key words: binaries: close – stars: magnetic fields – stars: mass-loss– stars: evolution

INTRODUCTION

W UMa stars are short-period, dumbbell-shaped binaries in which both stars are in contact or overflowing their Roche limiting surface. They are classified into A- and W-type systems on the base of the light curve (Binnendijk 1970). Atype systems are showing primary minima due to the eclipse of the larger, more massive component while the reversal is true for W-type systems. However, a satisfactory theory for the origin, structure and evolution of the W UMa binaries has not yet been suggested. The traditional view for the origin of contact binaries is that W UMa systems are formed from detached binaries of comparable periods through orbital decay by AML (Vilhu 1981; Rahunen & Vilhu 1981; Paczyński et al. 2006). Paczyński et al. (2006) have found too many contact binaries in comparison with the possible detached progenitors having orbital periods about one day. Then, W UMa systems seem to appear out of "nowhere". Even if it is possible that W UMa systems originate from detached progenitors through AML due to MSW if they are formed from detached binaries with periods $P \lesssim~2.24$ d (corresponding to a maximum lifetime of about $\tau \lesssim 3.23$ Gyr in pre-contact stage) and the lifetime of them are very long (Li et al. 2007). Otherwise, one should not find

so many contact binaries through ASAS. The excess of W UMa stars implies other channel of formation. Recently, Pribulla & Rucinski (2006) have found that up to 59 per cent of W UMa binaries have companions. This opens up a possibility that the Kozai (1962) cycle operates in some triples. But, the relative importance of the traditional origin of W UMa binaries through AML, and through the Kozai cycle, will be required further study (Paczyński et al. 2006). With regard to the lifetime of W UMa binaries, the different lifetimes have been derived for W UMa systems by various authors based on different materials, such as 0.1 - 1.0 Gyr (Guinan & Bradstreet 1988), 1.61 Gyr (Bilir et al. 2005), 4.7 Gyr (van't Veer 1996), 7.2 Gyr (Li, Han & Zhang 2005) and ≥ 5.68 Gyr (Li et al. 2007).

With regard to the evolutionary status of W UMa systems, Hilditch, King & McFarlane (1988) have argued that the primary components of the shallow-contact Wtype systems are unevolved main-sequence stars while those of A-type ones are near to the terminal-age main sequence. Meanwhile, there are other physical differences between these two subclasses. A-type systems usually have an earlier spectral type, a larger mass, a higher luminosity and a smaller mass ratio. The degree of overcontact is larger and a thick common envelope is present. Wtype systems are showing a later spectral type, a smaller mass, a lower luminosity, and a larger mass ratio. They have a shallow convective envelope. So A- and W-type systems are usually assumed to be in the different evolution schemes or evolutionary status. However, the observed spectral type does not indicate a difference in evolutionary state between A- and W-type subgroups (Van Hamme 1982, and references therein). In addition, some interesting ideas have been proposed concerning the evolutionary link between A- and W-type systems. Some theories suggest the possibility that W-type systems evolve into Atype through mass exchange (Hilditch, King & McFarlane 1988; Maceroni, Milano & Russo 1985) while others suggest the opposite (Rucinski 1985; Gazeas & Niarchos 2006). Here three questions arise: do both subtypes have the same genetic origin? regarding A types and W types, is one type the progenitor of the other one and what will be the final outcome of the evolution of each group? The above questions are still open for investigations (Van Hamme 1982; Gazeas & Niarchos 2006).

The components in a W UMa system have nearly equal surface temperatures in spite of their often greatly different masses. The canonical explanation of this phenomenon is that a large amount of energy is transferred from the more massive to the less massive component. However, the problem whether or not W UMa systems are in thermal equilibrium also remained an open question. It is interesting that there is controversy about it at present. Some authors claim that a contact configuration can achieve thermal equilibrium, such as Stepień (2006) argued that W UMa systems can achieve thermal equilibrium if the secondary, which was the former primary, is more advanced in its evolution, in analogy with the 'Algol paradox', so that W UMa systems should not undergo TRO. However, it is not clear that this assertion is generally correct (Paczyński 2007). Paczyński (2007) proposed that this is likely applicable to systems with extreme mass ratios. In addition, other authors claim that a contact configuration in thermal equilibrium is not possible so that W UMa systems are forced to undergo TRO (Li, Han & Zhang 2004; Yakut & Eggleton 2005; Paczyński et al. 2006).

In this work, we have collected the well determined parameters of 130 W UMa systems (69 W- and 61 A-types) from the literature. Based on these data, the evolutionary status and the dynamical evolution of these binary stars are discussed in the following Sections.

2 STATUS OF W UMA SYSTEMS

We collect the well-determined physical parameters of 78 W UMa contact binaries from the compiles of Yakut & Eggleton (2005); Awadalla & Hanna (2005) and Maceroni & van't Veer (1996). In addition, we collect the new physical parameters for 52 W UMa systems from other literature (listed in Table 1). Based on these data, the evolutionary status of W UMa systems has been analyzed. The relations of M - R and M - L for W- and A-type systems, together with the relations of M - R and M - L of zero age main sequence (ZAMS) stars (Tout et al. 1996), are plotted in Figures 1 and 2, respectively. It is seen in Figure 1a that most of the primaries of W-type systems are above ZAMS and seem to have evolved away from ZAMS, only the primaries of 13 W-type UMa systems (GZ And, 44i Boo, AC

Boo, EF Boo, VW Cep, TW Cet, TX Cnc, SW Lac, ET Leo, ER Ori, BB Peg, HT Vir, and BD+42° 2782) are under ZAMS. However, as seen from Figure 1b, apart from the primaries of 13 W UMa systems mentioned above, the primaries of 27 other W-type systems are found to have moved under ZAMS. Meanwhile, it is seen in Figure 2a that most of the primaries of A-type systems are above ZAMS and seem to have evolved away from ZAMS, only the primaries of 5 A-type systems (V417 Aql, BI CVn, V899 Her, VZ Lib, and EQ Tau) are under ZAMS. But as seen from Figure 2b, apart from the primaries of 5 W UMa systems mentioned above, the primaries of 23 other A-type systems are found to have moved under ZAMS. This indicates that the evolutionary status of the primaries of the W UMa systems (including Aand W-types) predicted by M-R relation seem to be more advanced than that predicted by M-L relation. Meanwhile, both M-R and M-L diagrams show that the secondaries of A- and W-type systems appear to have been evolved away from ZAMS. The appearance might be as a result of the energy transfer from the primary to the secondary in W UMa systems. According to Hazlehurst et al. (1977), the effects of energy transfer on the radii and effective temperatures of the primaries of W UMa systems can be given by

$$\Delta \log R(t) = \int_0^t \psi_{\rm R}(t-\tau) \dot{E} d\tau, \qquad (1)$$

$$\Delta \log T_{\rm e}(t) = \int_0^t \psi_{\rm T}(t-\tau) \dot{E} d\tau, \qquad (2)$$

where \dot{E} is the rate of energy transfer, $\psi_{\rm R}$ and $\psi_{\rm T}$ are the response functions for the radius and effective temperature with respect to energy transfer. The luminosity $L \propto R^2 T_{\rm e}^4$, the effect of energy transfer on the luminosity can be given by

$$\Delta \log L(t) = 2\Delta \log R(t) + 4\Delta \log T_{\rm e}(t)$$

=
$$\int_0^t (2\psi_{\rm R} + 4\psi_{\rm T})(t-\tau)\dot{E}d\tau.$$
 (3)

The primaries of W UMa systems always lose the energy in the common envelope, the energy loss would lead the effective temperature and radius of the primaries to be deceased. According Eqs. (1) and (2), $\psi_{\rm R}$ and $\psi_{\rm T}$ should be positive (also see Hazlehurst et al. 1977). Therefore, the response function $(\psi_{\rm L} = 2\psi_{\rm R} + 4\psi_{\rm T})$ for the luminosity with respect to energy transfer is larger than that $(\psi_{\rm B})$ for the radius, which implies that the luminosity of the primary is affected by energy transfer more greatly than its radius in the W UMa systems. Although the stellar evolution would lead to continuous increase of luminosity and radius, the energy transfer (loss) would lead their luminosities and radii to be decreased and attempt to draw them back to ZAMS line. Since the luminosity of the primary is affected by energy transfer more greatly than its radius, the positions of the primaries should be drawn back by energy loss more greatly in M - L diagram than in M - R diagram. It is a main reason why L values of the primaries appear to be lower than ZAMS line while R values of the primaries are higher than those of the systems on ZAMS. This suggests that the status of the primaries of W UMa systems indicated by M-Rdiagram seems to be more advanced than that predicted by M - L diagram.

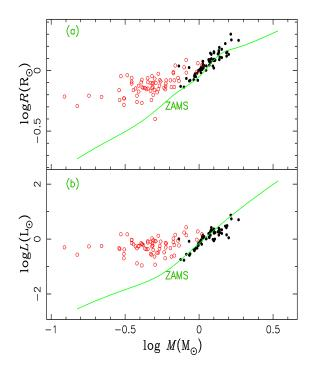


Figure 1. Relations of mass-radius and mass-luminosity for Wtype W UMa systems. Open and full dots represent the less massive and more massive components, respectively. The solid lines represent ZAMS from Tout et al. (1996).

Figures 1 and 2 also show that both radius and luminosity of the secondary of each W UMa system are evidently deviated from those of ZAMS stars, and that the evolutionary status of the secondaries appears to be more advanced than that of the primaries. Most probably, this must be the result of the energy transfer from the primary to the secondary in the W UMa systems. In general, the energy transferred from the primary to the secondary in the envelope of W UMa systems is severe or even tens of times more than the nuclear evolutionary effect on the secondaries so that the positions of the secondaries are significantly different from those of ZAMS stars.

3 THE POSSIBLE OUTCOME OF W UMA SYSTEMS

The angular momentum distribution of 78 W UMa systems had been discussed by Maceroni & van't Veer (1996). It is found that most of A-type systems seem to have no evolutionary link with W-type ones because A- and W-type systems can be divided into two separate parts in M - J diagram by a line which gives the angular momentum of a system with just in contact main sequence components and a primary mass of $1.35 M_{\odot}$. The orbital angular momentum of a binary can be written as

$$J_{\rm orb} = \frac{M_1 M_2}{M} A^2 \omega_{\rm o},\tag{4}$$

where M and $M_{1,2}$ are the total mass and the masses of both components, respectively, A the orbital separation and $\omega_{\rm o}$ the orbital angular velocity. The spin angular momentum of the binary is

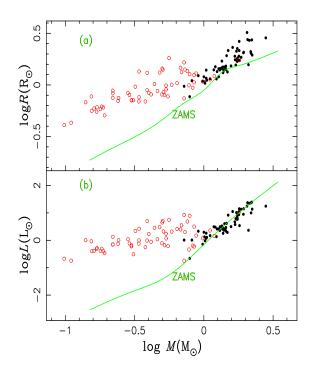


Figure 2. Relations of mass-radius and mass-luminosity for A-type W UMa systems. Solid lines and symbols are the same as Fig. 1.

$$J_{\rm s} = (k_1^2 M_1 R_1^2 + k_2^2 M_2 R_2^2) \omega_{\rm s}.$$
 (5)

where $R_{1,2}$ are the radii of the primary and secondary, $k_{1,2}$ the ratios of the gyration radius to the stellar radius for both stars and ω_s the spin angular velocity. In general, the rotational periods of the components are synchronized with the orbital periods for W UMa systems, due to strong tidal interaction (i.e. $\omega_s = \omega_o = \omega$). If the ratios of the gyration radius to the stellar radius are assumed to be equal (i.e. $k_1^2 = k_2^2 = k^2$), the total angular momentum of the binary is

$$J = \left\{\frac{M_1 M_2}{M} A^2 + k^2 (M_1 R_1^2 + M_2 R_2^2)\right\} \omega.$$
(6)

Taking $k^2 = 0.06$ as in Rasio (1995) and Li & Zhang (2006), the angular momentum distribution of 130 W UMa systems with well-determined parameters is investigated. A very interesting feature is shown in Figure 3, where the total angular momentum of 130 observed W UMa systems based on equation (6) is plotted vs the total mass with full and open dots for A-types and W-types, respectively. Figure 3 confirms the fact that the total angular momentum (J) decreases by decreasing total total mass (M) of W UMa binaries.

In order to obtain the information on the dynamical evolution of W UMa systems from the angular momentum distribution, it is necessary to give a theoretical distribution of angular momentum vs the total mass for W UMa systems. If ω is in units of day⁻¹, M in M_{\odot} and A in R_{\odot} , the Kepler's third law can be written as

$$\omega = 54.23 \left(\frac{M}{A^3}\right)^{1/2},\tag{7}$$

the total angular momentum of the binary reads

4 $Li \ et \ al.$

Table 1. New physical parameters of some contact binaries.

Stars	Type	P (dava)	M_1	M_2	R_1	R_2	L_1	L_2	q_{ph}	References
		(days)	(M_{\odot})	(M_{\odot})	(R_{\odot})	(R_{\odot})	(L_{\odot})	(L_{\odot})		
AB And	W	0.3319	1.042	0.595	1.025	0.780	0.648	0.492	0.571	1
GZ And	W	0.3050	1.115	0.593	1.005	0.741	1.017	0.717	0.532	1
V417 Aql	Α	0.3703	1.377	0.498	1.314	0.808	1.796	0.777	0.355	1
V402 Aur	W	0.6035	1.638	0.327	1.997	0.951	7.425	1.491	0.199	1
DN Cam	W	0.4983	1.849	0.818	1.775	1.224	5.062	2.668	0.442	1
YY CrB	А	0.3766	1.393	0.339	1.385	0.692	2.347	0.755	0.232	1
SX Crv	А	0.3166	1.246	0.098	1.347	0.409	2.590	0.213	0.0787	1
V2150 Cyg	А	0.5919	2.233	1.798	1.946	1.756	13.707	10.721	0.802	1
GM Dra	W	0.3387	1.213	0.219	1.252	0.606	2.190	0.562	0.210	1
UX Eri	А	0.4453	1.430	0.534	1.468	0.905	2.637	1.169	0.13	1
V829 Her	W	0.3582	0.856	0.372	1.058	0.711	0.829	0.541	0.435	1
SW Lac	W	0.3207	1.240	0.964	1.090	0.976	0.971	0.953	0.787	1
AP Leo	А	0.4304	1.359	0.416	1.433	0.809	2.596	0.882	0.297	1
AO Cam	W	0.3299	1.119	0.486	1.092	0.732	1.029	0.574	0.435	1
VZ Lib	А	0.3583	1.480	0.378	1.335	0.692	1.934	0.559	0.255	1
DZ Psc	А	0.3661	1.352	0.183	1.469	0.617	2.836	0.493	0.145	1
QW Gem	W	0.3581	1.262	0.413	1.239	0.726	1.633	0.645	0.334	1
GR Vir	А	0.3470	1.376	0.168	1.490	0.550	2.806	0.493	0.106	1
NN Vir	А	0.4807	1.730	0.850	1.717	1.246	5.905	3.155	0.61	1
DK Cyg	А	0.4707	1.741	0.533	1.708	0.986	8.157	1.731	0.306	1
AH Aur	А	0.4943	1.674	0.283	1.897	0.837	4.729	1.090	0.165	1
EF Boo	W	0.4295	1.547	0.792	1.431	1.064	3.084	1.731	0.534	1
HN UMa	А	0.3826	1.279	0.179	1.435	0.583	2.55	0.41	0.147	2
EQ Tau	А	0.3413	1.233	9.551	1.143	0.775	1.36	0.61	0.447	2
FU Dra	W	0.3067	1.173	0.312	1.110	0.588	1.13	0.42	0.256	2
BB Peg	W	0.3615	1.424	0.550	1.279	0.813	1.61	0.81	0.386	2
OU Ser	А	0.2968	1.109	0.192	1.148	0.507	1.48	0.34	0.172	2
V776 Cas	А	0.4404	1.750	0.242	1.821	0.748	5.90	1.01	0.138	2
UV Lyn	W	0.4150	1.344	0.501	1.376	0.858	1.86	0.84	0.372	2
V592 Per	А	0.7157	1.743	0.678	2.252	1.468	9.58	2.50	0.389	2
HT Vir	W	0.4077	1.284	1.046	1.223	1.107	1.72	1.50	0.815	2
CK Boo	А	0.3352	1.442	0.155	1.521	0.561	2.924	0.401	0.106	3
FP Boo	А	0.6405	1.604	0.154	2.310	0.774	11.193	0.920	0.096	3
XZ Leo	А	0.4877	1.742	0.586	1.689	1.004	6.926	2.073	0.336	3
ET Leo	W	0.3465	1.586	0.542	1.359	0.835	1.115	0.564	0.342	3
AQ Psc	А	0.4756	1.682	0.389	1.753	0.890	3.760	0.984	0.231	3
V921 Her	А	0.8774	2.068	0.505	2.752	1.407	23.526	5.094	0.244	3
V839 Oph	А	0.4090	1.572	0.462	1.528	0.874	3.148	1.097	0.53	3
V2357 Oph	W	0.4156	1.191	0.288	1.392	0.689	1.782	0.468	0.231	3
VY Sex	W	0.4434	1.423	0.449	1.497	0.864	2.174	0.832	0.315	3
FI Boo	А	0.3900	0.82	0.31	1.10	0.71	1.02	0.31	0.382	4
XY Boo	A	0.3706	0.912	0.169	1.230	0.607	2.138	0.515	0.1855	5
V523 Cas	W	0.2337	0.75	0.38	0.74	0.55	0.18	0.13	0.512	6
V781 Tau	W	0.3449	1.29	0.50 0.57	1.212	0.852	1.39	0.70	0.405	7
TV Mus	A	0.4457	1.35	0.22	1.70	0.83	3.33	0.71	0.166	8
$BD+42\ 2782$	W	0.3702	1.38	0.67	1.29	0.95	1.75	1.05	0.482	9
DX Tuc	A	0.3771	1.00	0.30	1.20	0.70	1.97	0.66	0.29	10
V870 Ara	W	0.3997	1.503	0.123	1.67	0.61	2.96	0.50	0.082	10
SS Ara	W	0.4060	1.343	0.406	1.369	0.797	1.83	0.00 0.71	0.302	11
AH Cnc	W	0.3605	1.21	0.18	1.36	0.62	2.62	0.54	0.610	12
V899 Her	A	0.4212	2.100	1.190	1.570	1.220	2.320	1.44	0.566	13
U Peg	W	0.3748	1.17	0.39	1.23	0.75	1.19	0.54	0.324	14

References in Table 1: (1) Gazeas et al. 2005; (2) Zola et al. 2005; (3) Gazeas et al. 2006; (4) Terrell et al. 2006;(5) Yang et al. 2005; (6) Zhang & Zhang 2004; (7) Yakut et al. 2005; (8) Qian et al. 2005;(9) Lu et al. 2007, (10) Szalai et al. 2007; (11) Lu 1991; (12) Zhang, Zhang & Deng 2005; (13) Özdemir et al. 2002; (14) Djurašvić et al. 2001

$$J = 54.23M^{3/2}A^{1/2}\mu\left\{(1-\mu) + k^2r_1^2\left(1 + \frac{1-\mu}{\mu}\left(\frac{r_2}{r_1}\right)^2\right)\right\}, (8)$$

where μ is a mass fraction of the primary of the system, and $r_{1,2}$ the relative radii of both components. According to Eggleton (1983, 2006), they can be approximately written as

in which

$$\mu = M_1/M,$$

(9)

$$r_{1} \simeq \frac{R_{\rm L1}}{A} = \frac{0.49\{(1-\mu)/\mu\}^{-2/3}}{0.6\{(1-\mu)/\mu\}^{-2/3} + \ln\{1+\{(1-\mu)/\mu\}^{-1/3}\}}, (10)$$
$$\frac{r_{2}}{r_{1}} \simeq \left(\frac{1-\mu}{\mu}\right)^{0.46}. \tag{11}$$

According to Binnendijk (1970), the contact condition can be expressed as

$$A = \frac{R_1 + R_2}{0.76} = 1.32R_1 \left\{ 1 + \left(\frac{1-\mu}{\mu}\right)^{0.46} \right\}.$$
 (12)

Mass-radius relation for the primary of W- and A-type systems can be expressed as

$$R_1 = c_\mathrm{r} M_1^\beta = c_\mathrm{r} \mu^\beta M^\beta. \tag{13}$$

Inserting the equations (10)–(13) into equation (8), one can obtain

$$J = 62.31 c_{\rm r}^{1/2} f(\mu) M^{(3+\beta)/2}, \tag{14}$$

in which

$$f(\mu) = \mu^{(2+\beta)/2} \left\{ 1 + \left(\frac{1-\mu}{\mu}\right)^{0.46} \right\}^{1/2} \left\{ (1-\mu) + k^2 r_1^2 \left\{ 1 + \left(\frac{1-\mu}{\mu}\right)^{1.92} \right\} \right\},$$
(15)

then

$$\log J = \frac{3+\beta}{2}\log M + c(\mu). \tag{16}$$

Based on Eqs. (14) and (16) in Awadalla & Hanna (2005), β can be derived to be 0.62 for A- and W-type systems, and $c_{\rm r}$ can be derived to be 1.05 (for W-types) or 1.23 (for A-types). Then, c_r is taken to be 1.23 since A-types are located near the two boundaries of M - J diagram, and μ is taken to be 0.5 (q = 1.0) and 0.93 (q = 0.075), respectively. Equation (16) is also shown in Figure 3 as two dashed lines with a slope of 1.81. It is seen in Figure 3 that all observed W UMa systems are located in a strip limited by the two dashed lines and the observed systems with extreme mass ratios, such as V870 Ara, CK Boo, FP Boo, V776 Cas, SX Crv, FG Hya, DZ Psc, AW UMa, GR Vir are on or near the lowest boundary (corresponding to a mass ratio close to a cutoff mass ratio of 0.076 for W UMa systems in Li & Zhang 2006). The mass ratio of W UMa systems is decreased from the upper boundary to the lower boundary.

Awadalla & Hanna (2005) have computed only the orbital angular momentum (OAM) of contact binaries and plotted it on a M - J diagram, then fit a quadratic function to it. However, a linear function can fit the distribution of the total angular momentum vs mass in their logarithmic scale for the observed W UMa systems well in present work, and a least-squares solution results a relationship between the total angular momentum and mass as the following

$$\log J = 2.06(8)\log M + 1.10(2), \tag{17}$$

with correlation coefficient r = 0.91 and standard deviation sd = 0.10. Equation (17) is also plotted in Figure 3 as a solid line with a higher slope than those of the two dashed lines based on Equation (16). This suggests that the mass ratio might be decreased with the decrease of the total mass for the observed W UMa systems.

The distribution of mass ratio vs the total mass for the above systems is shown in Figure 4. It is seen in Figure 4 that the W UMa systems seem to be located in a

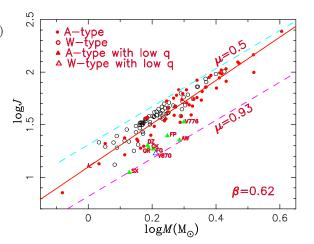


Figure 3. Total angular momentum of W UMa systems based on equation (6) as a function of total mass. Dashed lines represent the theoretical angular momentum distributions [based on equation (16)] of W UMa systems with mass ratio of 1.0 and 0.075, respectively. Solid line represents a fitting result of observations, i.e. equation (17).

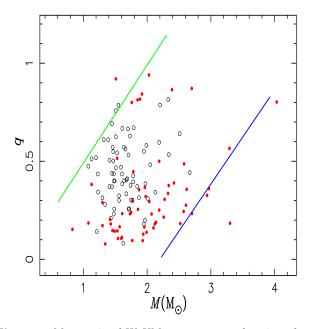


Figure 4. Mass ratio of W UMa systems as a function of total mass. Full and open dots represent the A-type and W-type systems, respectively.

strip and there is a tendency for a decreasing total mass M with decreasing mass ratio q, which is similar to the result given by van't Veer (1996). Meanwhile, as seen from Figure 4, the mass ratios of W-type systems are located in a region from 0.3 to 0.7 and the mass ratios of A-type systems seem to be located in two separated regions ($q \leq 0.5$ and $q \geq 0.7$). Meanwhile, it is seen in Figure 3 that there is no obvious difference between the angular momentum distributions of W-types and A-types. This is in good agreement with a result that the observed spectral type does not indicate a difference in evolutionary state between A- and W-type systems (Van Hamme 1982), and A- and W-type systems are probably in the different stages of TRO.

The difference in the slope of equations (16) and (17)can be attributed to many causes, such as rough assumptions, mean values of coefficients taken from empirical massradius relations, observational selection effects, initial mass and period distributions, and all effects including the effect of dynamical evolution. The rough assumptions and the coefficient c_r might only change the location (up or down) of the theoretical distribution given by equation (16) in Figure 3, rather than its slope. The slope of equation (16) is only influenced by the coefficient β of empirical mass-radius relation. However, equation (16) with a higher slope than equation (17) requires $\beta > 1.0$ which is much larger than a value derived by Awadalla & Hanna (2005). Rucinski (2006) has found that the contact binaries discovered by ASAS lacks those with photometric amplitudes < 0.4 mag. This might imply that a telescope has a detection threshold and some W UMa systems with smaller mass ratios will be difficult to be detected because of the very small amplitude of the corresponding light curves (van't Veer 1978; Rucinski 2001). Furthermore, spectroscopic mass ratios were always determined for the best observable double lined spectroscopic W UMa systems. This selection favours the high mass ratio binaries (van't Veer 1978). Figures 3 and 4 show that the W UMa systems with smaller total masses usually have smaller mass ratios. Therefore, the observational selection effects possibly lead the slope of equation (17) to be decreased. It is believed that the W UMa systems are formed from detached binaries through AML due to MSW or through Kozai (1962) cycle (Eggleton & Kiseleva 2001; Paczyński et al. 2006). Then, the initial mass and period distribution would affect the time dependent formation process of these systems (i.e. the lifetime in the pre-contact stage). The lifetime in the precontact would affect mass, mass ratio, and nuclear evolutionary degree of W UMa contact binaries just formed from the detached ones if their progenitors suffer mass loss and AML owing to MSW. The W UMa systems which originate from detached or semi-detached ones with main sequence components and short periods, usually spend a short time in precontact and have a high mass ratio of about 0.7 (Mochnacki 1981; Li, Han & Zhang 2004, 2005). W UMa contact binaries with a relatively long lifetime in pre-contact are usually formed from the detached ones which have a long period and a small radius ratio of the components to their Roche lobes. Since the more massive component evolves faster than the less massive one, the radius ratio of the secondary to its Roche lobe remains a relatively low value when the primary begins to fill its Roche lobe so that the more mass is required to transfer from the primary to the secondary in the duration from the semidetached binary to a W UMa contact binary, with result that W UMa contact binaries should have a higher mass ratios. In addition, a lower relative energy transfer rate is required for W UMa systems with a higher evolutionary degree (Liu & Yang 2000), the lower energy transfer rate should cause a smaller expansion of the radius of the secondary. In this case only the systems with a higher mass ratio might satisfy the requirement of Roche geometry. Therefore, W UMa systems with a relatively long lifetime in pre-contact should have a higher mass ratio and less mass. This would also lead the slope of equation (17) to be decreased.

A higher slope of equation (17) compared with equation (16) is probably caused by the dynamical evolution of the

W UMa systems. In fact, it is consistent with not only the prediction of the theoretical models (Lucy 1976; Flannery 1976; Robertson & Eggleton 1977; Li, Han & Zhang 2004, 2005) but also the observational mass ratio distributions given by van't Veer (1978) and Rucinski (2001), who have argued that the W UMa systems with low mass ratios are much more than those with high mass ratios. If this is true, the W UMa systems would merge into the fast-rotating stars within $10^3 - 10^4$ yrs when their mass ratios is decreased to the cutoff mass ratio (0.076 Li & Zhang 2006, 0.09 Rasio 1995). Furthermore, there is another possibility as suggested by Paczyński (2007) that W UMa type binaries, especially for those with extreme mass ratios have secondaries in an advanced evolutionary stage as Algol-type ones. However, the secondary with a much larger radius than it would be on the main sequence is not only a result of its advanced nuclear evolution but also a result of energy transfer from the primary to it. If so, W UMa systems with extreme mass ratios and those with high mass ratios should have the different formation processes.

4 DISCUSSIONS AND CONCLUSIONS

The status of the primaries of W UMa systems (including A- and W-type systems) predicted by M-R diagram seems to be more advanced than that indicated by M-L diagram. Meanwhile, the primaries are almost located on ZAMS line for A- and W-type systems in Figures 1b and 2b. The appearance might be caused by the energy transfer from the primary to the secondary in W UMa systems, and the luminosity of the primaries of W UMa systems is affected by energy loss more greatly than their radii. In addition, the secondaries are significantly deviated from ZAMS stars in M-R and M-L diagrams. This might also be the result of a large amount of energy transfer from the more massive to the less massive component in W UMa systems.

Since a large amount of energy is transferred from the primary to the secondary in W UMa systems, both components of W UMa systems can not achieve thermal equilibrium. At the beginning of contact stage, the efficiency of energy transfer is extremely low since the common envelope is too thin to undertake so much energy transfer, with the result that the mass is still transferred from the primary to the secondary as in semidetached stage. The decrease of orbital separation due to mass transfer should lead to the continued increase of the contact depth and energy transfer. The added mass on to the secondary would stop when the significant energy is transferred from the primary to the secondary. This followed by mass transfer back to the primary until the decrease in radius of the secondary caused by mass loss can not compensated by its increase caused by energy transfer. Once this has occurred, the full efficiency of energy transfer is lost. Then, the secondary contracts and the contact depth decreases rapidly although the mass is transferred from the primary to the secondary in this stage. The secondary breaks contact and continues to collapse towards a main sequence equilibrium configuration, with its temperature and luminosity falling rapidly. The luminosity of the primary decreases during the semidetached phase, since the Roche lobe again contracts to prevent its free expansion towards thermal equilibrium. Since the process of raising matter up through the star, for transfer to the secondary requires significant quantities of energy, at the expense of the surface luminosity. Meanwhile, the timescales of the primary and the secondary are very different, because of mass accretion of the secondary its radius will increase before it collapses to thermal equilibrium configuration. Therefore, the two components of W UMa systems are unlikely to be in thermal equilibrium, but each star attempts to reach thermal equilibrium. The attempt of the W UMa systems to reach a non-existent thermal equilibrium, coupled with Roche geometry, would force W UMa systems to undergo TRO on a period of about thermal timescale of the primary (Li, Han & Zhang 2004, and references therein). Although the primaries of W UMa systems do not reach thermal equilibrium, they are near to the thermal equilibrium and exhibit the property that the luminosity is affected by energy transfer more greatly than its radius. But, the thermal timescale of the secondaries is much longer than the cyclic period so that the secondaries are evidently deviated from thermal equilibrium.

Although Figures 1a and 2a show that the stage of evolution of A-type systems seems to be higher than that of W-type ones as suggested by Lucy & Wilson (1979). However, these objects are still within the main sequence band and we can hardly can speak of "evolved" objects, and this kind of binaries should last a very long time (Van Hamme 1982). Based on a simple assumption that the primaries of A- and W-type systems are ZAMS stars, according to Csizmadia & Klagyivik (2004), the nuclear luminosity ratio of the secondary to the primary can be approximately expressed as

$$\frac{L_2}{L_1} = \left(\frac{M_2}{M_1}\right)^{4.6} = q^{4.6}.$$
(18)

Since the two components of W UMa systems have almost equal effective temperatures, i.e. $T_1 \simeq T_2$, the observed luminosity ratio of them reads

$$\frac{L_{2,\text{observed}}}{L_{1,\text{observed}}} = \frac{L_2 + \Delta L}{L_1 - \Delta L} = \left(\frac{R_2}{R_1}\right)^2 = q^{0.92},\tag{19}$$

where ΔL is the energy transfer rate between the components. Insert equation (19) into equation (20), one can obtain a relative energy transfer rate as

$$\frac{\Delta L}{L_1} = \frac{q^{0.92} - q^{4.6}}{1 + q^{0.92}},\tag{20}$$

the relation of the relative energy transfer rate vs mass ratio is shown in Figure 5. It is seen in Figure 5 that the relative energy transfer rate of W UMa systems peaks at a mass ratio of about 0.55 which is just located in the region of mass ratio distribution of W-types, whilst the mass ratios of most A-types is significantly deviate from the maximum energy transfer rate of W UMa systems. Therefore, if the energy transfer is taken in account, we hardly can draw such a conclusion that A-types are evolved more greatly than W-types so that A- and W-type systems have the the different evolutionary status. This confirms the suggestions originally made by Van Hamme (1982), which there is no a difference in evolutionary state between A- and W-type systems. Combining with the different mass ratio distributions of A- and W-type systems, we conclude that A- and W-type systems might be in the different stages of TRO, i.e. A-type systems might be in the stages form contact evolution to semi-detached one or

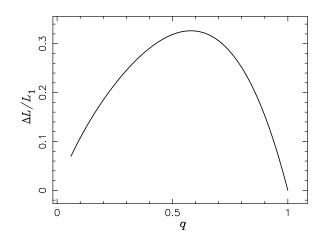


Figure 5. Relative energy transfer rate between both components as a function of mass ratio of W UMa systems.

from semi-detached configuration to contact one. This is exactly consistent with a relatively high temperature difference between the two components in A-type systems. However, no a TRO model can predict the observed number ratio of A-type systems with lower mass ratios to those with higher mass ratios. This suggests that present treatments of the energy transfer might be inadequate.

The distribution of angular momentum and mass ratio suggests that the smaller is the total mass of the observed W UMa systems, the smaller is their mass ratios. It might be caused by the dynamical evolution of the W UMa systems, or by mass ratio reversal of the progenitors of W UMa systems (Stepień 2006), especially for those with extreme mass ratios (Paczyński 2007). In addition, the first possibility is consistent with the present theoretical models (Lucy 1976; Flannery 1976; Robertson & Eggleton 1977; Li, Han & Zhang 2004, 2005) and the observed mass ratio distribution (van't Veer 1978; Rucinski 2001), i.e. the dynamical evolution would lead W UMa systems to evolve into those with smaller mass ratios, then lead them to merge into fast-rotating stars owing to tidal instability. However, the second possibility might exist and it indicates that W UMa systems with extreme mass ratios and those with high mass ratios might have different formation processes. Meanwhile, the relative importance of these two possibilities requires further study through more observations.

At present, it is not clear whether or not there is an evolutionary link between A- and W- type systems. If there is an evolutionary link between A- and W-type systems, based on the evolutionary tendency of mass ratio of W UMa systems, we can conclude that A-type systems with relatively high mass ratios would probably evolve into W-type systems, then evolve into A-type ones with relatively low mass ratios, and the opposite direction seems to be impossible. because it requires some W UMa systems with mass ratios close to 1 and different temperature between the two components. However, up to now there are in total of four contact binaries which are found to have mass ratios close to 1, they are V701 Sco (Bell & Malcolm 1987), CT Tau (Plewa & Wlodarczyk 1993), V803 Aql (Samec et al. 1993), and WZ And (Zhang & Zhang 2006). Moreover, only a system WZ And in which the components with almost equal mass have different temperature between the components is

8 $Li \ et \ al.$

found, it might be unequal mass system through mass transfer and mass reverse. In each of the other three systems, the components with equal mass have almost identical temperature between the components. They could be regarded as congenital twins, rather than an outcome due to mass transfer during the evolution.

ACKNOWLEDGEMENTS

The authors gratefully acknowledge an anonymous referee for many insightful comments and ideas about contact binaries, which improved the paper greatly. This work was partly supported by the Chinese Natural Science Foundation (10673029, 10773026, and 10433030), the Foundation of Chinese Academy of Sciences (KJX2-SW-T06), and by the Yunnan Natural Science Foundation (2007A113M and 2005A0035Q).

REFERENCES

- Awadalla N.S., Hanna M.A., 2005, J. Korean Astron. Soc., 38, 43
- Bell S.A., Malcolm G.J., 1987, MNRAS, 226, 899
- Bilir S., Karataş Y., Demircan O., Eker Z., 2005, MNRAS, 357, 497
- Binnendijk L., 1970, Vistas in Astronomy, 12, 217
- Csizmadia Sz., Klagyivik P., 2004, A&A, 426, 1001
- Djurašević G., Rovithis-Livaniou H., Rovithis P., Erkapić S., Milovanović N., 2001, A&A, 367, 840
- Eggleton P.P., 1983, ApJ, 268, 368
- Eggleton P.P, 2006, in "Evolutionary Processes in Binary and Multiple Stars", (Cambridge: Cambridge Univ. Press), p. 111
- Eggleton P.P., Kiseleva L., 2001, ApJ, 562, 1012
- Flannery B.P., 1976, ApJ, 205, 217
- Gazeas K.D., Baran A., Niarchos P.G., Zoła S., et al., 2005, Acta Astron., 55, 123
- Gazeas K.D., Niarchos P.G., 2006, MNRAS, L29
- Gazeas K.D., Niarchos P.G., Zoła S., Kreiner J.M., Rucinski S.M., 2006, Acta Astron., 56, 127
- Guinan E.F., Bradstreet D.H., 1988, in Formation and Evolution of Low-mass Stars, ed. A.K., Dupree & M.T. Lago (Dordrecht: Kluwer), 345
- Hazlehurst J., Refsdal S., Stobbe C., 1977, A&A, 58, 47
- Hilditch R.W., King J.D., McFarlane T.M., 1988, MNRAS, 231, 341
- Kozai Y., 1962, AJ, 67, 591
- Li L., Zhang, F., 2006, MNRAS, 369, 2001
- Li L., Han Z., Zhang F., 2004, MNRAS, 351, 137
- Li L., Han Z., Zhang F., 2005, MNRAS, 360, 272
- Li L., Zhang F., Han Z., Jiang D., 2007, ApJ, 662,596
- Liu Q., Yang Y., 2000, A&A, 361, 226
- Lu W.X., 1991, AJ, 102, 262
- Lu W.X., Hrivnak B.J., Rush B.W., 2007, AJ, 133, 255
- Lucy L.B., 1976, ApJ, 205, 208
- Lucy L.B., Wilson R.E., 1979, ApJ, 231, 502
- Maceroni C., Milano L., Russo G., 1985, MNRAS, 217, 843
- Maceroni C., van't Veer F., 1996, A&A, 311, 523
- Mochnacki S.W., 1981, ApJ, 245, 650

- Özdemir S., Demircan O., Erdem A., Çiçek C., Bulut I., et al., 2002, A&A, 387, 240
- Paczyński B., Szczygieł D.M., Pilecki B, Pojmański G., 2006, MNRAS, 368, 1311
- Paczyński B., Sienkiewicz R., Szczygieł D.M., 2007, MN-RAS, 378, 961
- Plewa T., Wlodarczyk K.J., 1993, Acta Astron., 43, 249
- Pribulla T., Rucinski S.M., 2006, AJ, 131, 2986
- Qian S.B., Yang Y.G., Soonthornthum B., Zhu L.Y., He J.J., Yuan J.Z., 2005, AJ, 130, 224
- Rahunen T., Vilhu O., 1982, in Binary and Multiple Stars as Tracers of Stellar Evolution, IAU Colloquium No. 69, edited by Z. Kopal and J. Rahe (Reidel Dordrecht), p. 289 Rasio F.A., 1995, ApJ, 444, L41
- Robertson J.A., Eggleton P.P., 1977, MNRAS, 179, 359
- Rucinski S.M., 1985, in *Interacting Binary Stars*, eds. P.P. Eggleton and J.E. Pringle (Reidel:Dordrecht), p. 13
- Rucinski S.M., 2001, AJ, 122, 1007
- Rucinski S.M., 2006, MNRAS, 368, 1319
- Samec R.G., Su W., Dewitt J.R., 1993, PASP, 105, 1441
- Stępień K., 2006, Acta Astron. 56, 199
- Szalai T., Kiss L.L., Mészáros Sz., Vinkó J., Csizmadia Sz., 2007, A&A, 465, 943
- Terrell D., Osborn W., Smolinski J., Gross J., 2006, AJ, 132, 1153
- Tout C.A., Pols O.R., Eggleton P.P., Han Z., 2006, MN-RAS, 281, 257
- Van Hamme W., 1982, A&A, 105, 389
- van't Veer F., 1996, ASP Conf. Ser., 90, The Origins, Evolutions and Destinies of Binary Stars, eds. E.F. Milone and J.-C. Mermilliod, 280
- van't Veer F., 1978, A&A, 70, 91
- Vilhu O., 1981, Ap&SS, 78, 401
- Yakut K., Eggleton P.P., 2005, ApJ, 629, 1055
- Yakut K., Ulaş B., Kalomeni B., Gülmen O., 2005, MN-RAS, 363, 1272
- Yang Y.G., Qian S.B., Zhu L.Y., 2005, AJ, 130, 2252
- Zhang X.B., Zhang R.X., 2004, MNRAS, 347, 307
- Zhang X.B., Zhang R.X., Deng, L., 2005, AJ, 129, 979
- Zhang X.B., Zhang R.X., 2006, New Astron., 11, 339
- Zoła S., Kreiner J.M., Zakrzewski B., Kjurkchieva D.P., et al., 2005, Acta Astron., 55, 389

This paper has been typeset from a $T_{E}X/$ IATEX file prepared by the author.