MILLI-ARCSECOND BINARIES

R. M. Torres,¹ L. Loinard,¹ A. Mioduszewki,² and L. F. Rodríguez¹

RESUMEN

Como parte de un programa astrométrico, hemos estado usando el Very Long Baseline Array para medir la paralaje trigonométrica a varias estrellas jóvenes en las regiones de formación estelar de Tauro y Ophiuchus con muy alta precisión. Adicionalmente, hemos obtenido una muestra de imágenes de muy alta resolución ($\sim 1 \text{ mas}$) sin precedentes. Estas imágenes revelan que alrededor de un 70% de las estrellas en nuestra muestra son estrellas binarias muy cercanas (con separaciones de unos cuantos milisegundos de arco). Debido a que es altamente improbable que 70% de todas las estrellas sean binarias con separaciones tan pequeñas, en éste trabajo discutimos los efectos de selección en el proyecto.

ABSTRACT

As part of an astrometric program, we have used the Very Long Baseline Array to measure the trigonometric parallax of several young stars in the Taurus and Ophiuchus star-forming regions with great accuracy. Additionally, we have obtained an unprecedented sample of high-resolution (~ 1 mas) images of several young stellar systems. These images revealed that about 70% of the stars in our sample are very tight binary stars (with separations of a few mas). Since it is highly unlikely that 70% of all stars are such tight binaries, we argue that selection effects are at work.

Key Words: astrometry — binaries: general — radiation mechanisms: nonthermal — stars: pre-main sequence — stars: individual (V773 Tau AB)

1. INTRODUCTION

In the last few decades, studies of the solar neighbourhood have led to the conclusion that most stars show a high multiplicity rate: $\sim 55\%$ for solar-type stars (Duquennov & Mayor 1991), and ~ 35 to 42%for M-dwarfs (Reid & Gizis 1997; Fischer & Marcy 1992). Young stars also exhibit a high multiplicity rate: $\sim 50\%$ with separations of between 0.02 and 1 arcseconds (Köhler & Leinert 1998; Duchêne et al. 2004; Konopacky et al. 2007). Indeed, several star-forming regions appear to show a multiplicity rate even higher than that of main sequence stars (Prosser et al. 1994; Duchêne et al. 1999; Bouvier et al. 1997). This shows that the multiplicity must be already established in the very early phases of starformation. It is still a matter of debate, however, if different environmental conditions of star formation lead to different degrees of multiplicity.

Observations have shown that non-thermal, highenergy processes often take place in young stellar objects, particularly in weak-line T Tauri stars (WTTS). These phenomena produce compact X-ray and radio emission (Strom & Strom 1994; Feigelson & Montmerle 1999). In this project, we will focus on T Tauri stars known to exhibit such strong non-thermal activity.

2. OBSERVATIONS

We have chosen from the literature a list of 9 young stellar objects: 5 in the Taurus complex, and 4 in the Ophiuchus complex. Those sources are low-mass stars (with the exception of S1 which is a main sequence B star). All 9 sources were previously known to be non-thermal radio emitters, and had been detected with VLBI techniques in the past (see Table 1). We will make use of several series of continuum 3.6 cm (8.42 GHz) Very Long Baseline Array observations of each source. The data were edited and calibrated in standard fashion using the Astronomical Image Processing System (AIPS).

3. RESULTS

In this work we find that $\sim 70\%$ of the stars in our sample are multiple stellar systems with separations of a few milli-arcseconds. In the Ophiuchus complex we found a new member in both DoAr 21 and VSSG 14, and two new members in WL 5 (Loinard et al. 2008; see Table 1 and Fig. 1). S1 was alredy known to be a binary (Richichi et al. 1994) and we did detect the two members in some of our images. In the case

¹Centro de Radioastronomía y Astrofísica, UNAM, Campus Morelia, Apartado Postal 3–72, 58090, Morelia, Michoacán, México (r.torres@astrosmo.unam.mx).

²National Radio Astronomy Observatory, Array Operations Center, 1003 Lopezville Road, Socorro, NM 87801, USA (amiodusz@nrao.edu).

Region	Source Phase ^a Evolution	$Phase^{a}$	Spectral	Members ^b			
		Type	Known	Detected	New	Total	
Taurus	T Tauri Sb	CTTS	M0-1	3	1	0	3
	Hubble 4	WTTS	K7	1	1	0	1
	HDE 283572	WTTS	G5	1	1	0	1
	V773 Tau AB	CTTS/WTTS	K2, K7	4	2	0	4
	HP Tau/G2 $$	WTTS	G0	3	1	0	3
Ophiuchus	S1	MS	B5 V	2	2	0	2
	DoAr 21	WTTS	K0	2	2	1	3
	VSSG 14	WTTS	A5-7	2	2	1	3
	WL 5	CTTS/WTTS	$\mathbf{F7}$	1	3	2	3

 TABLE 1

 OBSERVED STELLAR SYSTEMS CHARACTERISTICS IN THE PROJECT

^aCTTS: classical T Tauri star, WTTS: weak-lined T Tauri star, MS: main sequence star.

^bFrom column 5 to 8 are listed the members known before our observations, the members that we detected in non-thermal radio emission, the new detected members, and the total members for each system after our observations.

of Taurus, we knew that T Tauri Sb was a member of a triple system, but of these three members we only detect one in non-thermal radio emission (Loinard et al. 2005, 2007; see Table 1). V773 Tau AB was previously known to be a quadruple system, and we detect two of the four members. Hubble 4 and HDE 283572, as well as HP Tau/G2 are apparently single (Torres et al. 2007, 2008). It is interesting that the fraction of tight binaries appears to be larger in Ophiuchus than in Taurus.

Note that 1 milli-arcsecond at the distance of Taurus (137 pc; Torres et al. 2007) and Ophiuchus (120 pc; Loinard et al. 2008) are ~ 0.137 and ~ 0.120 AU, respectively.

In addition to the high multiplicity rate, we found extended emission in most sources of both complexes (see Fig. 1). This might be related to the extents of the magnetosphere. Young stellar objects often contain powerful flares and strong magnetic activity, that might explain the extended emission.

4. DISCUSSION

4.1. Binarity

It is quite unlikely that 70% of all stellar systems in the Solar neighborhood are tight binaries such as those found in our VLBA observations. The high binary rate found here, is instead likely the result of a selection effect. The systems considered in this project were selected because they were known to be

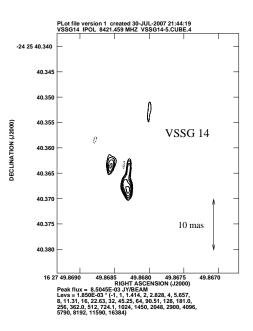


Fig. 1. VSSG 14, multiple stellar system in Ophiuchus complex. Note the extended structure.

non-thermal emitters that had been detected with VLBI techniques before. So the high binary rate may indicate that tight binaries are more likely to emit non-thermal radio emission than looser binaries or single stars. This idea is reinforced by the observations of V773 Tau AB (Fig. 2 and 3) where we find that the emitted flux is a clear function of

the separation between the two stars (see below).

4.2. V773 Tau

V773 Tau (HD 283447) is the strongest stellar radio source in the 5 GHz VLA survey of WTTS in the Taurus-Auriga molecular cloud complex (O'Neal et al. 1990). It was shown to be a triple system when it was almost simultaneously found to be a spectroscopic binary with an orbital period of 51.075 days (Welty 1995), and to have a companion at about 150 mas (Ghez et al. 1993, Leinert et al. 1993). A fourth stellar source was recently found in the system (Duchêne et al. 2003), so V773 Tau appears to be a young quadruple stellar system, with the spectroscopic binary (V773 Tau A and V773 Tau B) at the center, and the two companions V773 Tau C and V773 Tau D in wider orbit.

We have been collecting 19 VLBA observations of the compact non-thermal radio source associated with the spectroscopic binary V773 Tau A+B to measure its parallax and proper motions. The system almost always happened to be resolved into two sources. In Fig. 2 we show the binaries at the first 6 epochs. Note that as the separation between the sources varies from epoch to epoch, the brightness of the source increases from 0.3 mJy to 21 mJy.

The total flux is shown as a function of time in Fig. 4, where the bars indicate successive periastron passages. The brightness of the source increased from 0.3 mJy (fifth epoch) to 55 mJy (epoch 16). The flux density clearly tends to increase when the sources are near periastron. This is consistent with the results reported by Massi et al. (2002), who also found periodic radio flaring.

While the physical mechanisms leading to this behavior is not entirely clear, it certainly suggests a relation between radio flux and separation.

5. CONCLUSIONS AND PERSPECTIVES

We used the Very Long Baseline Array to obtain an unprecedent sample of high-resolution images of young stellar systems. We found that 70% of the stars in the sample are multiple stellar systems with separations of a few milli-arcseconds. We argue that the high binary rate indicates that tight binaries are more likely to emit non-thermal radio emission than looser binaries or single stars; this ideas reinforced by the observations of V773 Tau AB where we find that the flux density tends to increase when the sources are near periastron.

The mass is the most fundamental parameter of a star, because it determines its structure and evolution. For pre-main sequence stars, there are no reliable empirical mass determinations (mass estimates are usually based on comparisons with theoretical evolutionary models). For the binary stars detected here, a direct mass determination will be possible using Kepler's third law and the measured relative motions. We are currently obtaining new observations for those sources that were found to be multiple. These observations followed the sources during complete orbital periods, and will allow the determination of the orbital parameters, and therefore of the masses.

R.M.T, L.L., and L.F.R. acknowledge the financial support of DGAPA, UNAM and CONACyT, México. NRAO is a facility of the National Science Foundation operated under cooperative agreement by Associated Universities, Inc.

REFERENCES

- Bouvier, J., Rigaut, F., & Nadeau, D. 1997, A&A, 323, 139
- Duchêne, G., Bouvier, J., & Simon, T. 1999, A&A, 343, 831
- Duchêne, G., Ghez, A. M., McCabe, C., et al. 2003, ApJ, 592, 288
- Duchêne, G., Bouvier, J., Bontemps, S., et al. 2004, A&A, 427, 651
- Duquennoy, A. & Mayor, M. 1991, A&A, 248, 485
- Feigelson, E. D., & Montmerle, T. 1999, ARA&A, 37, 363
- Fischer, D. A. & Marcy, G. W. 1992, ApJ, 396, 178
- Ghez, A. M., Neugebauer, G., & Matthews, K. 1993, AJ, 106, 2005
- Köhler, R., & Leinert, C. 1998, A&A, 331, 977
- Konopacky, Q. M., Ghez, A. M., Rice, E. L., et al. 2007, ApJ, 663, 394
- Leinert, Ch., Zinnecker, H., Weitzel, N., et al. 1993, A&A, 278, 129
- Loinard, L., Mioduszewski, A. J., Rodríguez, L. F., et al. 2005, ApJ, 619L, 179
- Loinard, L., Torres, R. M., Mioduszewski, A. J., et al. 2007, ApJ, 671, 546
- Loinard, L., Torres, R. M., Mioduszewski, A. J., et al. 2008, ApJ, 675L, 29
- Massi, M., Menten, K., & Neidhöfer, J. 2002, A&A, 382, 152
- O'Neal, D., Feigelson, E. D., Mathieu, R. D., et al. 1990, AJ, 100, 1610
- Prosser, C. F., Stauffer, J. R., Hartmann, L., et al. 1994, ApJ, 421, 517
- Reid, I. N. & Gizis, J. E. 1997, AJ, 113, 2246
- Richichi, A., Leinert, Ch., Jameson, R., et al. 1994, A&A, 287, 145
- Strom, K. M. & Strom, S. E. 1994, ApJ, 424, 237
- Torres, R. M., Loinard, L., Mioduszewski, A. J., et al. 2007, ApJ, 671, 1813
- Torres, R. M., Loinard, L., Mioduszewski, A. J., et al. 2008, in prep.
- Welty, A. D. 1995, AJ, 110, 776

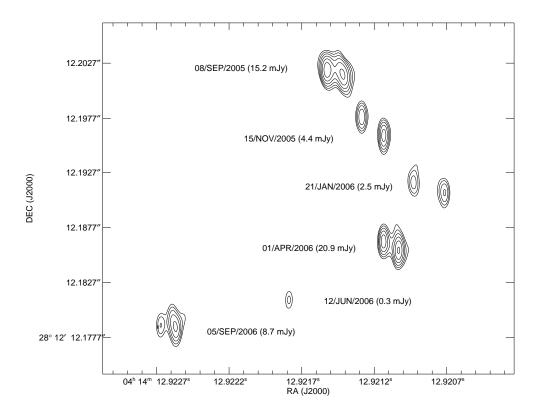


Fig. 2. 3.6 cm VLBA images of V773 Tau AB at six different epochs. The separation between V773 Tau A and V773 Tau B changes from epoch to epoch, and the flux density changes significantly with separation.

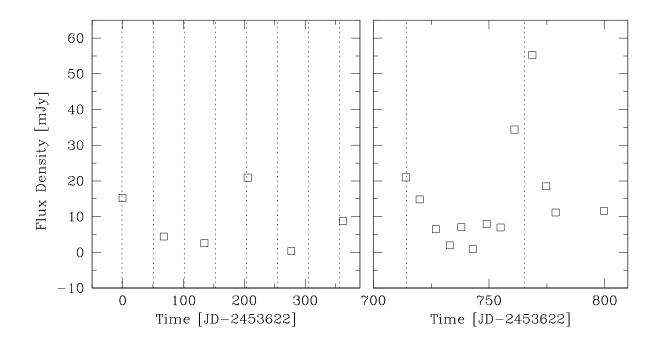


Fig. 3. Flux evolution of V773 Tau AB. The flux is shown as boxes, the sizes of wich represent the magnitudes of errors. The bars in the figure show the periastron passages assuming as initial epoch $t_0=2449330.94$ JD (Welty 1995)