Time reversal of Bose-Einstein condensates

J. Martin, B. Georgeot and D. L. Shepelyansky

Laboratoire de Physique Théorique, Université de Toulouse III, CNRS, 31062 Toulouse, France

(Dated: April 22, 2008. Revised: June 19, 2008.)

Using Gross-Pitaevskii equation, we study the time reversibility of Bose-Einstein condensates (BEC) in kicked optical lattices, showing that inside the regime of quantum chaos the dynamics can be inverted from explosion to collapse. The accuracy of time reversal decreases with the increase of atom interactions inside BEC, until it is completely lost. Surprisingly, quantum chaos helps to restore time reversibility. These predictions can be tested with existing experimental setups.

PACS numbers: 05.45.Mt, 67.85.Hj, 03.75.-b, 37.10.Jk

In recent years, there has been remarkable progress in the manipulation and control of the dynamics of BEC in optical lattices (see e.g. the review [1]). In such systems, the velocity spreading is very small. This allows to perform very precise investigations of the kicked rotator, known as a paradigm of quantum and classical chaos [2]. As a result, high order quantum resonances were recently observed experimentally [3], and various nontrivial effects in the kicked rotator dynamics were probed [4, 5]. It should be stressed that in BEC the interactions between atoms are of crucial importance, in contrast with other implementations of the kicked rotator with cold atoms [6, 7, 8, 9], where such interactions are negligible. Recently, a method of time reversal for atomic matter waves has been proposed for the kicked rotator dynamics of noninteracting atoms [10]. This method also allows to realize effective cooling of the atoms by a few orders of magnitude. The problem of time reversal of dynamical motion of atoms originates from the famous dispute between Boltzmann and Loschmidt on the origin of irreversible statistical behavior in time reversible systems [11, 12]. The results obtained in [10] showed that the quantum dynamics of noninteracting atoms can be reversed in time even if the corresponding classical dynamics is practically irreversible due to dynamical chaos [13, 14]. The investigation of the effect of interactions on time reversibility is of prime importance, since the original dispute between Boltzmann and Loschmidt concerned interacting atoms. In this paper, we study the effects of interactions between atoms in BEC on the time reversal accuracy. We emphasize that interactions bring new elements in the problem of time reversal compared to the case of one particle quantum dynamics [10], acoustic [15] and electromagnetic waves [16].

To describe the BEC dynamics in a kicked optical lattice we use the Gross-Pitaevskii equation (GPE) [17]:

$$i\hbar\frac{\partial}{\partial t}\psi = \left(-\frac{\hbar^2}{2m}\frac{\partial^2}{\partial x^2} - g|\psi|^2 + k\cos x \ \delta_T(t)\right)\psi \quad (1)$$

where the first two terms on the r.h.s. correspond to the usual GPE and the last term represents the effect of the optical lattice, with $\delta_T(t)$ being a periodic deltafunction with period T. The interaction between atoms is quantified by the nonlinearity parameter $g = Ng_{1D}$ where N is the number of atoms in the condensate and $g_{1D} = -2a_0\hbar\omega_{\perp}$ is the effective 1D coupling constant, ω_{\perp} being the radial frequency of the trap and a_0 the 3D scattering length. Here $\psi(x,t)$ is normalized to one. In the following, we choose units such that $\hbar = m = 1$, so that the momentum of atoms is measured in recoil units; time t is measured in units of T. For g = 0 Eq. (1) reduces to the usual kicked rotator model with the classical chaos parameter K = kT and effective Planck constant T (see e.g. [10]). In this case the time reversal can be done in the way described in [10]: the forward propagation in time is done with $T = 4\pi + \epsilon$ while the backward propagation is performed using $T \to T' = 4\pi - \epsilon$, with inversion of the sign of k at the moment of time reversal t_r . This procedure allows to perform approximate time reversal (ATR) for atoms with small velocities inside the central recoil cell. This ATR procedure works quite accurately for noninteracting atoms (q = 0), however for real BEC the nonlinear interaction $(q \neq 0 \text{ in } (1))$ may significantly affect the return probability. Indeed, in the regime of strong interactions and BEC size smaller than the optical lattice period, earlier investigations [18] of soliton dynamics in GPE with g > 0 and periodic boundary conditions showed that with good accuracy a soliton moves along chaotic classical trajectories of the Chirikov standard map [2]. As a result, even if one performs exact time reversal (ETR), the presence of very small numerical errors completely destroys reversibility due to instability of chaos. However, here we are mainly interested in the regime typical of BEC experiments where the BEC size is larger than the lattice period. Our studies show that in this regime time reversal can be achieved with good accuracy for moderate strength of interactions.

To investigate time reversibility for BEC, we numerically simulated the wave function evolution through (1), using up to $N_s = 2^{23}$ discretized momentum states with $\Delta p = 2.5 \times 10^{-5}$, space discretization $\Delta x = 2\pi/(N_s \Delta p)$, and with up to 4×10^4 integration time steps between two kicks. In this way we obtain the probability distribution in momentum space $W_p(t) = |\langle p | \psi(t) \rangle|^2$. The results of time reversal performed by ATR procedure are shown in Fig.1, for an initial Gaussian distribution in momen-

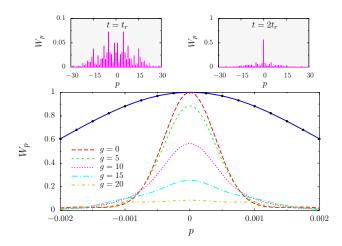


FIG. 1: (Color online) Initial (blue/black solid curve) and final return probability distributions W_p obtained by ATR procedure vs momentum p for various nonlinearities g. Insets : probability distribution W_p at $t = t_r = 10$ (left) and final one at $t = t_f = 2t_r$ (right) on a larger scale for g = 10. All probability distributions are scaled by their value at p =0, t = 0. Initial state is a Gaussian packet with rms $\sigma = 0.002$. Here $k = 4.5, T = 4\pi + \epsilon$ for $0 \le t \le t_r$ and $T' = 4\pi - \epsilon$ for $t_r < t \le 2t_r$ with $\epsilon = 2$ and $t_r = 10$. Black dots correspond to the wave function after ETR procedure.

tum with rms $\sigma = 0.002$ in recoil units (as in the experiment of [3]). After this procedure, the returned wave packet at $t = 2t_r$ becomes clearly squeezed in momentum compared to the initial one. In absence of interactions (g = 0) the maximum of the final returned distribution $W_0^f = W_{p=0}(t=2t_r)$ is equal to the maximum of the initial one $W_0^i = W_{p=0}(t=0)$ since ATR is exact for p=0[10]. The increase of nonlinearity parameter g leads to a reduction of the ratio W_0^f/W_0^i until complete destruction of reversibility for g = 20. However the half-width p_L of the returned peak is only weakly affected by q. It should be stressed that at the moment of time reversal t_r the wave packet is completely destroyed (Fig.1 left inset), and nevertheless the peak is recreated at $t = 2t_r$ (Fig.1) right inset). This process looks similar to the observed "Bosenova" explosion induced by the change of sign of the interactions in BEC [19]. In our case the sign of interactions is unchanged but the time reversal allows to invert the explosion which happens during $0 < t < t_r$ into a collapse for $t_r < t < 2t_r$. We also note that the ETR procedure $(\psi(x) \to \psi^*(x) \text{ at } t = t_r)$ leads to an almost perfect time reversal of the wave packet, indicating that exponential instability is rather weak on the considered time scales.

The dependence of the ratio W_0^f/W_0^i on the system parameters is shown in Fig.2. It can be approximately described through

$$W_0^f/W_0^i \approx e^{-\Gamma t_r} , \quad \Gamma = Cg^2 \sqrt{\sigma}/D_q , \qquad (2)$$

where C is a numerical constant and D_q is the quantum diffusion rate which determines the localization length l

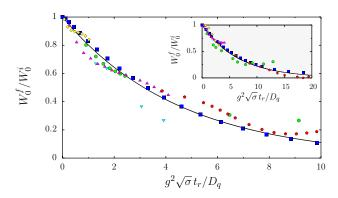


FIG. 2: (Color online) Ratio of final to initial probabilities at p = 0 as a function of $g^2 \sqrt{\sigma} t_r / D_q$. Symbols mark the numerical data for: k = 4.5, $\sigma = 0.002$, $t_r = 10$ ($0 \le g \le 20$, blue squares); k = 8, g = 10, $t_r = 10$ ($0.002 \le \sigma \le 0.2$, green circles); k = 4.5, g = 10, $\sigma = 0.002$ ($1 \le t_r \le 15$, magenta triangles); g = 10, $\sigma = 0.002$, $t_r = 10$ ($4 \le k \le 9$, cyan reversed triangles); k = 4.5, g = 10 (g = 15 for the inset), $t_r = 10$ ($0.002 \le \sigma \le 0.026$, red pentagons); k = 4.5, g = 5 (g = 15 for the inset), $\sigma = 0.002$ ($1 \le t_r \le 15$, yellow diamonds); the curve shows the dependence (2) with C =0.22. Inset : same ratio but for a change of sign of g during the reversed evolution, the curve has C = 0.15.

of quantum eigenstates in momentum space when g = 0: $l = D_q/2$ with $D_q \approx k^2/2$ (see exact expression for D_q in [10]). Surprisingly enough, the accuracy of time reversal increases with the increase of chaotic diffusion rate D_q (see Fig.2). Qualitatively, this is due to the faster spreading of the wave function in coordinate space, that leads to a decrease of the nonlinear term $g|\psi(x,t)|^2$ in (1), making the dynamics closer to the linear case for which $W_0^f = W_0^i$. An estimate for Γ can be obtained assuming that the nonlinear term generates additional corrections $k \rightarrow k + a(t)$ in (1), where a randomly varies in time and $a \sim g|\psi|^2 \sim g\sigma/\sqrt{l}$. This relation takes into account the normalization condition $(|\psi|^2/\sigma \sim 1)$ and assumes that inhomogeneities in $|\psi(x)|^2$ are smoothed over $l \sim D_q$ localized chaotic eigenstates. With these assumptions the decay rate of W_0^f/W_0^i is given by the Fermi golden rule $\Gamma \sim |a|^2 \sim g^2 \sigma^2/D_q$. Such a consideration assumes that σ remains constant during the dynamics while in fact it increases due to diffusion in momentum that probably leads to the smaller power of σ found numerically (2). These estimates qualitatively explain the surprising result of Fig. 2 which shows that the increase of quantum chaos diffusion D_q improves the time reversal at fixed g.

In addition to the ATR procedure described above, it is possible to perform additionally the inversion of the sign of the interactions g at $t = t_r$. In principle such an inversion of g can be realized in experiments similar to those of [19]. The numerical data for this case are shown in the inset of Fig.2. They can be described by the same formula as for the case of unchanged g, but with a smaller numerical constant C. The relatively small difference between the two cases indicates that the main mechanism of

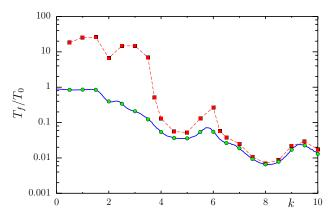


FIG. 3: (Color online) Loschmidt cooling of time reversed BEC atoms characterized by the ratio of final T_f and initial T_0 temperatures (solid curve) as a function of k for an initial Gaussian momentum distribution with rms $\sigma = 0.002$ and g = 0 (solid curve), g = 0.5 (green/gray circles), and g = 10(red/black squares). Here $t_r = 10$ and $\epsilon = 2$.

time reversal destruction is related to transitions to other momentum states induced by the nonlinear interaction.

The time reversal leads to a squeezing of the wave packet in momentum space near p = 0, that can be interpreted as an effective Loschmidt cooling [10]. The effect of interactions on this cooling process is analyzed in Fig.3. The temperature T_f of the returned atoms can be defined as the temperature of atoms inside the momentum interval $[-2p_L, 2p_L]$ at $t = 2t_r$ (see [10]). For g = 0, the ratio T_f/T_0 of final and initial temperatures drops significantly with k. At small q = 0.5, the ratio remains essentially unchanged for all values of k considered. In contrast, for stronger nonlinearity (g = 10), there is no cooling at low values of $k \leq 3$, but for strong chaos with k > 3 the cooling reappears and becomes very close to the case q = 0 at large k values. Thus surprisingly strong quantum chaos enhances the cooling of BEC. This result is the consequence of relation (2), according to which the return probability becomes larger and larger with the increase of the quantum diffusion rate $D_q \approx k^2/2$.

The results presented in Figs.1-3 show that time reversal can be performed for BEC through the ATR procedure even in presence of strong interactions. The cooling mechanism works in presence of these interactions, if the quantum chaos is sufficiently strong.

Up to now we discussed the case of spatial width of BEC much larger than the optical lattice period. It is also interesting to analyze the opposite situation where the BEC size becomes smaller than this period. In this case we start from the soliton distribution

$$\psi(x,t) = \frac{\sqrt{g}}{2} \frac{\exp\left(ip_0(x-x_0-p_0t/2)+ig^2t/8\right)}{\cosh\left(\frac{g}{2}(x-x_0-p_0t)\right)} \,. \tag{3}$$

For k = 0 this is the exact solution of Eq.(1), which describes the propagation of a soliton with constant velocity p_0 [20]. At moderate values of k the shape of the

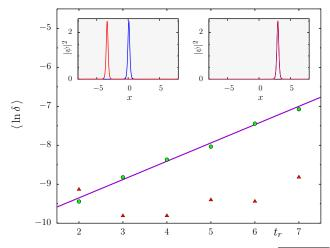


FIG. 4: (Color online) Phase space distance $\delta = \sqrt{\delta x^2 + \delta p^2}$ between initial soliton and its time reversed image obtained by ETR ($\psi(x) \rightarrow \psi^*(x)$) vs t_r for k = 1, T = 2 and g = 10; symbols show numerical data averaged over 50 trajectories inside the chaotic (green circles) and the regular (red triangles) domains. The solid line shows the linear fit $\langle \ln \delta \rangle = 0.47 t_r - 10.29$. The slope is close to the Kolmogorov-Sinai entropy $h \approx 0.45$ at K = kT = 2. Insets : soliton at initial time t = 0 (blue/black) and final time $t = 2t_r$ (red/grey) with $t_r = 40$ for initial conditions inside the chaotic domain (left) and regular domain (right, initial and final solitons are superimposed).

soliton is only slightly perturbed, and its center follows the dynamics described by the Chirikov standard map [18]: $\bar{p}_0 = p_0 + k \sin x_0$; $\bar{x}_0 = x_0 + \bar{p}_0 T$, where bars denote the values of the soliton position and velocity after a kick iteration. In the chaotic regime with K > 1 the soliton dynamics becomes truly chaotic. Indeed, two solitons with slightly different initial velocities or positions diverge exponentially with time. As a result of this instability, even the ETR procedure does not produce an exact return of the soliton to its initial state, due to the presence of numerical integration errors. This is illustrated in Fig.4, where the distance in phase space δ between initial and returned solitons is shown as a function of the time reversal moment t_r . If the initial position of the soliton is taken inside the chaotic domain, δ grows exponentially with t_r as $\delta \sim \exp(\lambda t_r)$. The numerical fit gives a value of λ very close to the Kolmogorov-Sinai entropy h of the standard map at the corresponding value of K. For large values of t_r the values of δ become so large that the time reversed soliton is located far away from the initial one, and thus time reversibility is completely destroyed (Fig.4 left inset). In contrast, if the soliton starts in the regular domain, the growth of δ remains weak during the whole integration time. In this regime, even for large values of t_r the values of δ remain small and the soliton returns very close to its initial state (Fig.4 right inset).

Another way to characterize the stability of nonlinear wave dynamics described by Eq.(1) is to study the be-

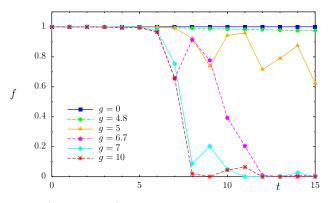


FIG. 5: (Color online) Fidelity of two solitons with close initial conditions vs time t for k = 1, T = 2 and different nonlinearities. The initial states are solitons (3) with g = 10 and initial conditions $(x_0, p_0) = (0.5, 1.25)$ and $(x'_0, p'_0) = (0.5, 1.255)$ inside the chaotic domain.

havior of the fidelity defined as $f(t) = |\langle \psi_1(t) | \psi_2(t) \rangle|^2$, where ψ_1 and ψ_2 are two solitons with slightly different initial conditions. It is important to note that for g = 0 the function f(t) is independent of t, thus variation with time appears only due to nonlinear effects. In a certain sense this quantity can be considered as a generalization of the usual fidelity [21] discussed for the Schrödinger evolution to the case of nonlinear evolution given by GPE. The dependence of f on time is shown in Fig.5 for different values of the nonlinearity parameter q. For small values of q the function is almost constant on the considered time interval, while for large values of q it drops quickly to almost zero after a logarithmically short time scale corresponding to the separation of the two solitons. These two qualitatively different behaviors can be understood as follows. For relatively weak nonlinearity, $f(t) \sim \exp(-\Gamma t)$ with $\Gamma \propto g^2$ (see Eq.(2)) that corresponds to the usual Fermi golden rule regime of the fidelity decay in linear quantum systems with perturbation [21]. For stronger g, we enter the regime where nonlinear wave packets move like chaotic individual particles that leads to an abrupt drop of fidelity as soon as the separation becomes larger than the size of wave packets. In this regime the size of BEC is smaller than the lattice period and the time reversal is destroyed. In the opposite limit of large BEC size shown in Fig. 1 the time reversal can be maintained at moderate values of q. The transition between these two regimes is rather nontrivial and requires further investigations.

The results of Figs.4-5 show that the soliton dynamics described by GPE (1) is truly chaotic. This leads to the destruction of time reversibility induced by exponential growth of small perturbations. However, the real BEC is a quantum object with a mass proportional to the number of atoms N. Thus it has effective $\hbar_{\text{eff}} \propto 1/\sqrt{N}$ and since the Ehrenfest time t_E for chaotic dynamics depends only logarithmically on \hbar [2, 21] this time remains rather short $t_E \sim |\ln \hbar_{\text{eff}}|/h \sim (\ln N)/2h$. Thus for conditions

of Fig.4 and $N = 10^5$ we have $t_E \approx 13$ and on larger times quantum BEC should have no exponential instability of motion. Hence, in the time reversal procedure the real quantum BEC remains stable and reversible contrary to the BEC described by GPE. We think that the resolution of this paradox relies on the absence of second quantization in GPE that makes the soliton dynamics essentially classical.

The dimensionless nonlinear parameter is $g = -Na_0\lambda/2\pi l_\perp^2$, where $l_\perp = \sqrt{\hbar/m\omega_\perp}$ and 2λ is the optical lattice period. Values of $g \approx 0.1$ have been achieved at radial frequency 800Hz and $N \approx 5000 \approx N_{max} = l_\perp/|a_0|[22]$. This value can be further increased up to $g \approx 10$ by increasing ω_\perp (e.g. 20 kHz [23]) and increasing λ using a CO₂-laser [24] or tilted laser beams. Thus experimental setups similar to [3, 4, 5, 22] can test the fundamental question of BEC time reversal discussed here.

We thank CalMiP for access to their supercomputers and the French ANR (project INFOSYSQQ) and the EC project EuroSQIP for support.

- O. Morsch and M. Oberthaler, Rev. Mod. Phys. 78, 179 (2006).
- [2] B. V. Chirikov, Phys. Rep. 52, 263 (1979); B. V. Chirikov et al., Sov. Scient. Rev. C 2, 209 (1981); Physica 33D, 77 (1988); B. Chirikov and D. Shepelyansky, Scholarpedia 3(3):3550 (2008).
- [3] C. Ryu et al., Phys. Rev. Lett. 96, 160403 (2006).
- [4] G. Behinaein et al., Phys. Rev. Lett. 97, 244101 (2006).
- [5] S. A. Wayper et al., Europhys. Lett. 79, 60006 (2007).
- [6] F. L. Moore et al., Phys. Rev. Lett. 75, 4598 (1995).
- [7] H. Ammann et al., Phys. Rev. Lett. 80, 4111 (1998).
- [8] S. Schlunk et al., Phys. Rev. Lett. 90, 124102 (2003).
- [9] J. Chabé *et al.*, preprint arXiv:0709.4320 (2007).
- [10] J. Martin *et al.*, Phys. Rev. Lett. **100**, 044106 (2008).
- [11] J. Loschmidt, Sitzungsberichte der Akademie der Wissenschaften, Wien, II, 73, 128 (1876).
- [12] L. Boltzmann, Sitzungsberichte der Akademie der Wissenschaften, Wien, II, 75, 67 (1877).
- [13] I. P. Kornfeld et al., Ergodic theory, Springer, N.Y., (1982).
- [14] A. Lichtenberg and M. Lieberman, Regular and Chaotic Dynamics, Springer, N.Y. (1992).
- [15] A. Derode *et al.*, Phys. Rev. Lett. **75**, 4206 (1995); J. de Rosny *et al.*, *ibid.* **84**, 1693 (2000).
- [16] G. Lerosey *et al.*, Phys. Rev. Lett. **92**, 193904 (2004);
 Science **315**, 1120 (2007).
- [17] F. Dalfovo et al., Rev. Mod. Phys. 71, 463 (1999).
- [18] F. Benvenuto et al., Phys. Rev. A 44, R3423 (1991).
- [19] E. A. Donley *et al.*, Nature **412**, 295 (2001).
- [20] V. E. Zakharov and A.B. Shabat, Sov. Phys. JETP 34, 62 (1972) [Zh. Eks. Teor. Fiz. 61, 118 (1971)].
- [21] T. Gorin et al., Phys. Rep. 435, 33 (2006).
- [22] K. E. Strecker et al., Nature 417, 150 (2002).
- [23] I. Llorente-Garcia *et al.*, J. Phys. Conf. Ser. **19**, 70 (2005).
- [24] S. Friebel et al., Phys. Rev. A 57, R20 (1998).