## MULTIPLE AND PRECESSING COLLIMATED OUTFLOWS IN THE PLANETARY NEBULA IC 4634

MARTÍN A. GUERRERO<sup>1,2</sup>, LUIS F. MIRANDA<sup>1</sup>, ANGELS RIERA<sup>3,4</sup>, PABLO F. VELÁZQUEZ<sup>5</sup>, LORENZO OLGUÍN<sup>6</sup>, ROBERTO VÁZQUEZ<sup>6</sup>, YOU-HUA CHU<sup>7</sup>, ALEJANDRO RAGA<sup>5</sup>, AND G. BENÍTEZ<sup>6</sup>

## ABSTRACT

With its remarkable double-S shape, IC 4634 is an archetype of point-symmetric planetary nebulae (PN). In this paper, we present a detailed study of this PN using archival HST WFPC2 and groundbased narrow-band images to investigate its morphology, and long-slit spectroscopic observations to determine its kinematics and to derive its physical conditions and excitation. The data reveal new structural components, including a distant string of knots distributed along an arc-like feature 40''-60'' from the center of the nebula, a skin of enhanced [O III]/H $\alpha$  ratio enveloping the inner shell and the double-S feature, and a triple-shell structure. The spatio-kinematical study also finds an equatorial component of the main nebula that is kinematically independent from the bright inner Sshaped arc. We have investigated in detail the bow shock-like features in IC 4634 and found that their morphological, kinematical and emission properties are consistent with the interaction of a collimated outflow with surrounding material. Indeed, the morphology and kinematics of some of these features can be interpreted using a 3D numerical simulation of a collimated outflow precessing at a moderate, time-dependent velocity. Apparently, IC 4634 has experienced several episodes of point-symmetric ejections oriented at different directions with the outer S-shaped feature being related to an earlier point-symmetric ejection and the outermost arc-like string of knots being the relic of an even much earlier point-symmetric ejection. There is tantalizing evidence that the action of these collimated outflows has also taken part in the shaping of the innermost shell and inner S-shaped arc of IC 4634. Subject headings: ISM: planetary nebulae: general – ISM: planetary nebulae: individual: IC 4634 – stars: winds, outflows

#### 1. INTRODUCTION

Planetary nebulae (PNe) represent the final phases of the stellar evolution of low- and intermediate-mass stars. The shape of a PN is thought to be determined by the interaction of the current fast, tenuous stellar wind (e.g., Patriarchi & Perinotto 1991) of its central star with the previous slow, dense wind of the Asymptotic Giant Branch (AGB) phase. In the so-called Interacting Stellar Winds (ISW) model of PN formation (Kwok et al. 1978), the critical parameter is the density distribution of the AGB wind (Balick 1987): a spherical symmetric AGB wind will result in a spherical PN, while a polar density gradient in the AGB wind will result in an elliptical or bipolar PN, depending on the degree of the density gradient.

This simplified view of PN formation has been challenged by the overwhelming body of observations of PNe showing small-scale features (e.g., NGC 7662, Perinotto et al. 2004), collimated bipolar outflows (e.g., NGC 7009, Fernández, Monteiro, & Schwarz 2004), and point-symmetric morphologies, including multiple point-

<sup>2</sup> Electronic address: mar@iaa.es

<sup>4</sup> Departament d'Astronomia i Meteorologia, Universitat de Barcelona, Av. Diagonal 647, 08028 Barcelona, Spain

<sup>5</sup> Instituto de Ciencias Nucleares, Universidad Nacional Autónoma de México, Ciudad Universitaria, 04510, Mexico City, Mexico

<sup>6</sup> Instituto de Astronomía, UNAM, Ensenada, Mexico

<sup>7</sup> University of Illinois at Urbana-Champaign, Department of Astronomy, 1002 W. Green St., Urbana, IL61801, USA symmetric bubbles (e.g., Hen 2-47 and M1-37, Sahai 2000) and point-symmetric collimated outflows (e.g., NGC 6884, Miranda, Guerrero, & Torrelles 1999). All these features are difficult to interpret in the framework of the ISW model and have inspired new theoretical ideas to explain the shaping of PNe. New scenarios of PNe formation and shaping include magnetic collimation (García-Segura & López 2000), the action of collimated fast winds (Lee & Sahai 2003), or the blowing up of a warped circumstellar disk by the fast stellar wind (Rijkhorst, Mellema, & Icke 2005).

Stanghellini, Corradi, & Schwarz (1993) recognized a new morphological class of PNe characterized by the point-symmetry with respect to their centers. The morphology of these PNe suggests that they are shaped by a mechanism involving precession, most likely the action of precessing or rotating collimated outflows. An investigation of PNe with point-symmetric morphologies is, thus, essential to evaluate the action of precessing collimated outflows in the formation of PNe and to assess the origin of the collimating mechanisms. Among the PNe with point-symmetric morphology, IC 4634 is an outstanding case. IC 4634 is an archetypical pointsymmetric PN as Schwarz (1993) found that its remarkable double-S-shaped morphology is reflected in its kinematics: each component of the two S-shaped features expands radially with its counterpart on the other side of the star expanding in opposite direction. The collimated outflows of IC 4634 are further revealed by bow shock features indicating their interaction with the surrounding medium. Therefore, both the morphology and kinematics of IC 4634 suggest the presence of highly symmetric fast collimated outflows, and the precession or rotation of the source that produced them.

<sup>&</sup>lt;sup>1</sup> Instituto de Astrofísica de Andalucía, CSIC, Apdo. Correos 3004, E-18080 Granada, Spain

<sup>&</sup>lt;sup>3</sup> Departament de Física i Enginyeria Nuclear, EUETIB, Universitat Politècnica de Catalunya, Compte d'Urgell 187, E-08036 Barcelona, Spain

Since the study of IC 4634 by Schwarz (1993), several studies have further investigated the kinematical and morphological properties of IC 4634 (Hajian et al. 1997; Toledano et al. 2003), but a detailed study is lacking. In this paper, we present a spatio-kinematical study of IC 4634 using narrow-band archival HST WFPC2 and ground-based images and complementary long-slit echelle and medium-dispersion spectroscopic observations. The observations, described in  $\S2$ , have allowed us to investigate the morphology, kinematics, and physical conditions of IC 4634 and the possible shock excitation of the bow shock features. A thorough description of the different structural components of IC 4634 derived from these observations is given in  $\S3$ , and the action of precessing collimated outflows is examined and modeled in  $\S4$ . The results are discussed in  $\S5$ .

## 2. OBSERVATIONS

#### 2.1. Narrow-Band Imaging Observations

Narrow-band HST WFPC2 images of IC 4634 in the H $\beta$ , H $\alpha$ , [N II]  $\lambda$ 6584, and [O III]  $\lambda$ 5007 lines were retrieved from the HST archive (Proposal ID 6856, PI: J.T. Trauger). The total integration times were 800 s for the H $\beta$  image and 1,000 s for the H $\alpha$ , [N II], and [O III] images. These images were calibrated via the pipeline procedure. Cosmic rays were removed by combining different exposures obtained with the same filter, using standard IRAF routines. The HST WFPC2-PC  $H\alpha$ , [N II], and [O III] images of IC 4634 are displayed in Figure 1-left. The H $\beta$  image, not shown here, has been used in conjunction with the  $H\alpha$  image to investigate the amount of extinction towards IC 4634 and its spatial distribution. The mosaiced HST WFPC2 H $\alpha$  and [N II] images have been added together to produce the deep  $H\alpha + [N II]$  image shown in Fig. 1-top-right.

The HST WFPC2-PC H $\alpha$ , [N II], and [O III] images of IC 4634 have been used to derive [N II]/H $\alpha$ , [O III]/H $\alpha$ , and [N II]/[O III] ratio maps. In Fig. 1-*right-center* and -bottom, the [N II]/H $\alpha$  and [O III]/H $\alpha$  ratio maps are shown, respectively. The [N II]/[O III] ratio map is not presented here because it is very similar to the [N II]/H $\alpha$  ratio map.

Additional narrow-band images of IC 4634 were obtained at the 2.5m Nordic Optical Telescope (NOT) of the Roque de los Muchachos Observatory (La Palma, Spain) on 2005 August 1. The images were acquired through filters that included the H $\alpha$  ( $\lambda_c$ =6563 Å, FWHM=9 Å,  $t_{exp}=900$  s) and H $\alpha$ +[N II] ( $\lambda_c$ =6562 Å, FWHM=46 Å,  $t_{exp}=1800$  s) emission lines using the ALFOSC (Andalucia Faint Object Spectrograph and Camera) camera in imaging mode. The detector was an E2V 2K×2K CCD with a pixel size of 13.5 $\mu$ m, providing a plate scale of 0.19 pixel<sup>-1</sup> and a field of view of ~6.5. The angular resolution during the observations, as derived from the FWHM of stars in the field of view, was 0.8-0.99.

#### 2.2. Echelle Observations

High-dispersion spectroscopic observations of the H $\alpha$ and [N II]  $\lambda\lambda 6548,6584$  Å lines of IC 4634 were obtained using the echelle spectrograph on the 4m Blanco Telescope of the Cerro Tololo Inter-American Observatory (CTIO) on 2002 June 22. The spectrograph was used in the long-slit mode to obtain single-order observations of the H $\alpha$  and [N II]  $\lambda\lambda$ 6548,6584 Å lines. The unvignetted slit length is ~3'. The 79 line mm<sup>-1</sup> echelle grating and the long-focus red camera were used, resulting in a reciprocal dispersion of 3.4 Å mm<sup>-1</sup>. The data were recorded with the SITe 2K No. 6 CCD with a pixel size of 24  $\mu$ m. This configuration provides a spatial scale of 0''26 pixel<sup>-1</sup> and a sampling of 3.7 km s<sup>-1</sup> pixel<sup>-1</sup> along the dispersion direction. The slit width was set to 0''.9, and the resultant instrumental resolution (*FWHM*) was 8 km s<sup>-1</sup>. The angular resolution, determined by the seeing, was ~1''.0. The echelle observations were made with the slit placed at the central star of IC 4634 and oriented along the position angles (PA) 60° ( $t_{exp}$ =1050 s), 120° and 180° ( $t_{exp}$ =900 s), and 150° and 166° ( $t_{exp}$ =1200 s).

High-dispersion spectroscopic observations of the  $H\alpha$ , [N II]  $\lambda 6584$  Å, and [O III]  $\lambda 5007$  Å lines were also obtained using the IACUB spectrograph (M<sup>c</sup>Keith et al. 1993) on the 2.5m NOT of the Roque de los Muchachos Observatory (La Palma, Spain) on 2004 June 29. The spectrograph was used in the long-slit mode to obtain single-order observations of the H $\alpha$  and [N II]  $\lambda 6584$  Å lines in the 9<sup>th</sup> order, and of the [O III]  $\lambda 5007$  Å line in the 11<sup>th</sup> order. IACUB provides a reciprocal dispersion of 1.74 Å mm<sup>-1</sup> in the 9<sup>th</sup> order and 1.43 Å mm<sup>-1</sup> in the 11<sup>th</sup> order. The data were recorded with a Thomson CCD with a pixel size of 19  $\mu$ m. This configuration provides a spatial scale of 0.139 pixel<sup>-1</sup>, and a sampling along the dispersion direction of 1.5 km s<sup>-1</sup> pixel<sup>-1</sup> for the spectrum of the H $\alpha$  and [N II]  $\lambda$ 6584 Å lines, and 1.6 km s<sup>-1</sup> pixel<sup>-1</sup> for the spectrum of the [O III]  $\lambda$ 5007 Å line. The unvignetted slit length is 40'' and the slit width was set to 0.65, resulting in an instrumental resolution (FWHM) of 9.5 km s<sup>-1</sup> for the H $\alpha$  and [N II]  $\lambda 6584$  Å lines, and 8.5 km s<sup>-1</sup> for the [O III]  $\lambda 5007$  Å line. The angular resolution, determined by the seeing, was  $\sim 0^{\prime\prime}$ . The echelle observations of the H $\alpha$  and [N II]  $\lambda 6584$  Å lines was made along a slit offset 2" West and 46".4 North of the central star of IC 4634 and oriented along PA=0° ( $t_{exp}$ =1200 s). The echelle observations of the [O III]  $\lambda 5007$  Å line was made along a slit placed at the central star of IC 4634 and oriented along  $PA=150^{\circ}$  $(t_{\rm exp} = 1800 \text{ s}).$ 

## 2.3. Medium-Dispersion Spectroscopic Observations

Medium-dispersion long-slit spectroscopic observations of IC 4634 were obtained using the Boller & Chivens spectrograph on the 2.1m telescope of the Observatorio Astronómico Nacional de San Pedro Mártir (Baja California, Mexico) on 2002 June 16 and 2004 May 20 and August 12. Multiple observations were obtained at several slit positions as listed in Table 1. In all cases, the 400 line mm<sup>-1</sup> grating was used, the slit length was 5', and its width was set to 150  $\mu$ m, projecting to 2" on the sky. The data were recorded on a SITe3 1K CCD with pixel size of 24 $\mu$ m. This configuration provides a spatial scale of 1".05 pixel<sup>-1</sup> and a spectral scale of 3 Å pixel<sup>-1</sup> with a spectral coverage from 4240 Å to 7310 Å. The long-slit spectra were reduced and calibrated following standard

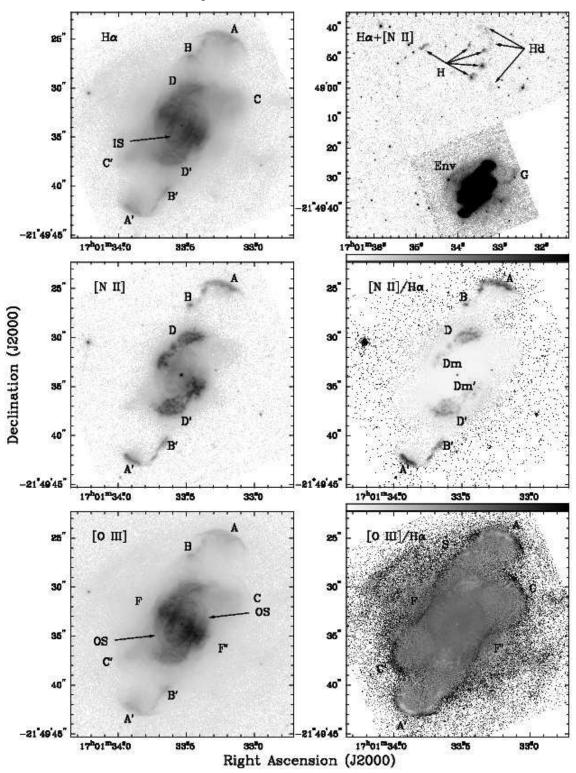


FIG. 1.— (left column) HST WFPC2 narrow-band images of the central region of IC 4634 in the H $\alpha$  (top), [N II] (center), and [O III] (bottom) emission lines. (right column) HST WFPC2 H $\alpha$ +[N II] image of IC 4634 (top) showing the outermost emission found in this nebula, and [N II]/H $\alpha$  (center), and [O III]/H $\alpha$  (bottom) ratio maps of the central region of IC 4634. The different features identified in the nebula and described in the text are marked on these images. The images are displayed in a logarithmic scale, while the ratio maps are shown in linear scale. The grayscale upper limits of the ratio maps are 1.0 and 4.0 for the [N II]/H $\alpha$  and [O III]/H $\alpha$  ratio maps, respectively.

procedures using the XVISTA package  $\!\!\!^8$  . For the wave-

length calibration, we used a He-Ar lamp. The spectral

 $^{8}$  XVISTA was originally developed as Lick Observatory Vista. It is currently maintained by Jon Holtz-

man at New Mexico State University and is available at http://ganymede.nmsu.edu/holtz/xvista.

 TABLE 1

 Log of the Medium-Dispersion Spectroscopic Observations

Date	Slit Position	Position Angle [arcdeg]	$t_{\exp}$ [s]	Number of Spectra
2002 June 16	Central Star	153	900	1
	Central Star	153	300	4
	Central Star	153	60	3
	Central Star	153	20	3
2004 May 24	Central Star	153	300	3
	Central Star	153	10	3
2004 August	Central Star	90	120	3
	Central Star	90	30	1
	Central Star	90	20	1
	Central Star	90	10	4
	А	90	300	3
	$\mathbf{A}'$	90	600	3
	D	90	30	4
	$\mathrm{D}'$	90	300	3

resolution was  $\sim 6.8$  Å. For the flux calibration, several standard stars were observed each night.

#### 3. STRUCTURAL COMPONENTS OF IC 4634

The HST narrow-band images and ratio maps of IC 4634 shown in Fig. 1 reveal a wealth of structural components in this nebula. In Fig. 1, we have labeled the most prominent structures in IC 4634:

- a bright inner shell (*IS*), surrounded by a dim outer shell (OS),
- an inner S-shaped feature formed by two knotty point-symmetric arcs (*D-D'*) that present distinct properties along the minor axis of *IS* (*Dm-Dm'*),
- an outer S-shaped feature formed by two pairs of bow shock-like structures (A-A' and B-B') along different PAs and located at different distances from the central star,
- a pair of bow shock-like structures, C-C', along PA $\sim 120^{\circ}$ ,
- a skin of enhanced [O III]/H $\alpha$  ratio (S) that encloses the inner shell and bow shock-like structures,
- an outer envelope (Env) surrounding all previous components and where some individual features (F-F' and G) can be distinguished,
- a string of knots (H) distributed along an arc-like feature at  $\sim 40''$  North of IC 4634 and accompanied by diffuse emission (Hd).

In the following, we will describe in greater detail the morphology, kinematics, excitation, and physical conditions of the different structural components present in IC 4634.

The H $\beta$  fluxes, and measured and intrinsic line intensity ratios of the emission lines detected in the mediumdispersion spectra in regions IS, A-A', and D-D' are listed in Table 2. The H $\alpha$  to H $\beta$  ratio measured in the medium dispersion spectra and in the HST images imply an extinction coefficient,  $c_{H\beta} = 0.34$ . The HST H $\alpha$ /H $\beta$  ratio map indicates that there are no significant extinction variations across IC 4634. The measured line intensity ratios have been dereddened accordingly using the wavelength-dependent extinction law from Savage & Mathis (1979). The plasma diagnostics ( $T_{\rm e}$  and  $N_{\rm e}$ ), and ionic and elemental abundances listed in Table 3 were derived from the intrinsic line intensity ratios listed in Tab. 2 for the different regions of IC 4634 using the nebular abundance package ELSA (Johnson et al. 2006).

## 3.1. The Inner Shells of IC 4634

From the center outward, the first component of IC 4634 is the inner shell, IS, around the central star. This inner shell has a size of  $2''_{.5} \times 5''_{.2}$  and a major axis along  $PA \sim 150^{\circ}$ . The edge of the inner shell is sharp and its surface brightness is enhanced with respect to the shell interior. This morphology suggests a thin shell, although it must be noted that an intricate pattern of filaments is superimposed on the shell. The shell brightness is also notably enhanced along its minor axis, marking a bright equatorial belt. The shape of the inner shell can be roughly described as elliptical (Figure 2), but, at the tips of its major axis, several protrusions of different sizes extend outwards. Further distortion of the shell shape is introduced by the bending of the shell edge at its equator, making the edge of the inner shell along its major axis to show a subtle S-shape. It is worthwhile to note that the central star of IC 4634 is not located at the exact center of the shell, but displaced by  $\sim 0^{\prime\prime}_{...20}$  towards the South.

The echellogram of the [O III] emission line along the major axis of the inner shell at PA  $150^{\circ}$  (Figure 3) reveals a prolate expanding shell with an expansion velocity at the position of the central star of 15.3 km s<sup>-1</sup>. The systemic radial velocity in the Local Standard of Rest (LSR) system is -20.1 km s<sup>-1</sup>, in agreement with other estimates (e.g., Durand et al. 1998). The line tilt is small, indicating a low inclination of the shell with respect to the plane of the sky, but the S-shaped pattern of the line suggests accelerating features at the tips of the shell major axis. These blowout structures correspond to the protrusions observed at the tips of the major axis of the shell, with the Northwest protrusion receding from the observer and the Southeast protrusion approaching. The echellogram of the [N II] emission line along the major  $(PA=150^{\circ})$  and minor  $(PA=60^{\circ})$  axes (Fig. 3) also reveal an expanding shell, but its kinematics cannot be studied in detail in this line because the bright emission from the adjacent D-D' and Dm-Dm' regions overwhelms the emission from IS. The expansion velocity at the position of the central star is illustrated in the [N II] echellogram along the minor axis by an ellipse with spatial semi-axis  $\sim 1''_{...3}$  and expansion velocity of 18 km s<sup>-1</sup>. In the H $\alpha$  echellogram along the major axis of IC 4634, also shown in Fig. 3, the thermal broadening of the line is larger than the line split and no shell can be clearly identified.

The inner shell of IC 4634 is the region where the  $[N \text{ II}]/\text{H}\alpha$  ratio map (Fig. 1) shows its lowest values, ~0.04. The high excitation is confirmed by the  $[N \text{ II}]/\text{H}\alpha$  line ratio map presented in Fig. 3 that shows this ratio to be nearly zero in the central regions of IC 4634. The  $[O \text{ III}]/\text{H}\alpha$  ratio (Fig. 1) is very flat in this region, with a typical dereddened value of ~3.0. This is also the only region where emission lines of He II are detected in the low-dispersion spectra (Tab. 1), although the intensities of

	IS		A		A'		D		D'	
Line	F	Ι	F	Ι	F	Ι	F	Ι	F	Ι
H i $\lambda 4340$	$40 \pm 2$	44	$41 \pm 3$	45	$42 \pm 5$	46	$41 \pm 3$	45	$37 \pm 6$	41
$[O III] \lambda 4363$	$5.7 \pm 0.3$	6.3	$7.5 \pm 1.6$	8.3	$6.0 {\pm} 0.8$	6.6	$6.0 {\pm} 0.4$	6.6	$5.0 {\pm} 0.9$	5.5
He 1 λ4387	$1.2 \pm 0.2$	1.3								
He i $\lambda 4471$	$5.2 \pm 0.3$	5.6	$5.4 \pm 1.2$	5.8	$5.2 \pm 0.7$	5.6	$5.2 \pm 0.4$	5.6	$4.6 {\pm} 0.6$	5.0
N III $\lambda$ 4641 + O II $\lambda$ 4649										
$+ C IV\lambda 4658$	$1.1 \pm 0.2$	1.1								
He II $\lambda 4686$	$0.5 {\pm} 0.2$	0.5								
$[Ar IV] \lambda 4714$	$1.5 \pm 0.1$	1.5					$1.0 {\pm} 0.2$	1.0	$1.2 \pm 0.4$	1.2
$[Ar IV] \lambda 4740$	$1.2 \pm 0.1$	1.2					$0.5 {\pm} 0.2$	0.5	$0.8 {\pm} 0.3$	0.8
H I $\lambda 4861$	100	100	100	100	100	100	100	100	100	100
He i $\lambda 4920$	$1.7 \pm 0.2$	1.7	$2.0{\pm}0.6$	2.0	$1.8 {\pm} 0.6$	1.8	$1.9 {\pm} 0.3$	1.9	$1.8 {\pm} 0.5$	1.8
$[O III] \lambda 4959$	$330 \pm 10$	322	$291 \pm 8$	284	$260 \pm 20$	254	$290 \pm 15$	283	$285 \pm 20$	278
$[O III] \lambda 5007$	$995 \pm 30$	963	$876 \pm 18$	847	$850\pm25$	822	$870 \pm 30$	841	$835 \pm 30$	808
[N 1] λ5199	$0.14{\pm}0.05$	0.13							$1.7 \pm 0.5$	1.6
[Fe III] $\lambda 5270$	$0.15 {\pm} 0.06$	0.14			$0.3 {\pm} 0.1$	0.3				
$[Cl III] \lambda 5517$	$0.40 {\pm} 0.06$	0.35	$0.7 \pm 0.2$	0.6	$0.6 {\pm} 0.2$	0.5	$0.6 {\pm} 0.2$	0.5	$0.4{\pm}0.2$	0.4
$[Cl III] \lambda 5535$	$0.58 {\pm} 0.05$	0.51	$0.8 {\pm} 0.3$	0.7	$0.6 {\pm} 0.2$	0.5	$0.7 {\pm} 0.2$	0.6	$0.6 {\pm} 0.2$	0.5
[N 11] λ5755	$0.35 {\pm} 0.04$	0.30	$1.5 \pm 0.6$	1.3	$2.2 \pm 0.7$	1.9	$1.2 \pm 0.3$	1.0	$1.1 \pm 0.4$	0.9
C IV λ5801-12	$0.55 {\pm} 0.06$	0.46								
He 1 $\lambda 5876$	$17 \pm 1$	14.1	$16.9 \pm 1.0$	14.0	$16.2 \pm 1.2$	13.4	$17.0 \pm 1.5$	14.1	$19.7 \pm 1.3$	16.4
[O 1] λ6300	$0.8 {\pm} 0.2$	0.6	$9.6 {\pm} 0.5$	7.4	$9.6 {\pm} 0.5$	7.5	$4.4 \pm 0.5$	3.4	$4.9 \pm 0.7$	3.8
$[S III] \lambda 6312$	$1.3 \pm 0.15$	1.0	$2.3 \pm 0.5$	1.8	$2.7 {\pm} 0.4$	2.1	$1.9 \pm 0.4$	1.5	$2.3 \pm 0.6$	1.8
O 1] λ6363	$0.30 {\pm} 0.10$	0.23	$3.5 \pm 0.4$	2.7	$3.3 {\pm} 0.4$	2.5	$1.7 \pm 0.4$	1.3	$1.7 \pm 0.5$	1.3
$[N II] \lambda 6548$	$4.2 \pm 0.4$	3.2	$37 \pm 4$	28	$42 \pm 4$	31	$20\pm 2$	15.0	$22\pm5$	16.5
Η 1 λ6563	$355 \pm 20$	264	$379 \pm 10$	283	$365 \pm 10$	272	$390 \pm 10$	290	$373 \pm 8$	278
$[N II] \lambda 6584$	$11.2 \pm 0.8$	8.4	$110 \pm 6$	82	$107 \pm 6$	80	$56\pm5$	42	$65 \pm 6$	49
He $1\lambda 6678$	$5.2 \pm 0.4$	3.8	$5.9 {\pm} 0.5$	4.3	$5.1 {\pm} 0.5$	3.8	$5.0 {\pm} 0.3$	3.7	$5.8 {\pm} 0.5$	4.3
$[S II] \lambda 6717$	$0.70 {\pm} 0.15$	0.5	$11.2 \pm 1.5$	8.2	$10.7 \pm 1.5$	7.8	$4.6 \pm 1.0$	3.4	$4.8 \pm 1.1$	3.5
$[S II] \lambda 6731$	$1.4{\pm}0.2$	1.0	$17.5 \pm 1.5$	12.7	$14.0 \pm 1.5$	10.2	$7.8 \pm 1.2$	5.7	$8.7 \pm 1.2$	6.4
He I $\lambda$ 7065	$8.0 {\pm} 0.7$	5.6	$5.3 \pm 0.3$	3.7	$5.2 \pm 0.4$	3.6	$5.5 \pm 0.6$	3.9	$7.2 \pm 0.7$	5.1
$[Ar III] \lambda 7135$	$13.5 \pm 0.8$	9.4	$18.1 \pm 1.0$	12.5	$16.5 \pm 1.1$	11.5	$18.3 \pm 1.3$	12.7	$20.2 \pm 1.5$	14.0
He I $\lambda$ 7281	$1.1 \pm 0.2$	0.8					$1.1 \pm 0.2$	0.8	$1.1 \pm 0.2$	0.8
[O II] λ7320	$3.0 \pm 0.3$	2.0	$9.4{\pm}0.8$	6.3	$9.0 {\pm} 0.7$	6.1			$9.8 {\pm} 0.7$	6.7
$[O II] \lambda 7330$	$2.8 {\pm} 0.3$	1.9	$7.4 \pm 0.9$	5.0	$8.1 {\pm} 0.8$	5.5			$8.2 {\pm} 0.8$	5.6
$\rm F(H\beta)~(ergs~cm^{-2}~s^{-1})$	$1.4 \times 10^{-11}$		$4.0 \times 10^{-12}$		$3.5 \times 10^{-12}$		$2.6 \times 10^{-12}$		$2.1 \times 10^{-12}$	

TABLE 2 Measured and Intrinsic Line Intensity Ratios for IC 4634  $\,$ 

TABLE 3 Plasma Diagnostics and Ionic and Elemental Abundances for  ${\rm IC}\,4634$ 

	IS	А	$\mathbf{A}'$	D	$\mathrm{D}'$
Plasma Diagnostics					
$N_{\rm e}  [{\rm S}  {\rm II}]  ({\rm cm}^{-3})$	10,600	2,800	1,500	3,800	5,200
$T_{\rm e}$ [N II] (K)	$13,\!150$	9,600	11,600	11,550	10,250
$T_{\rm e}$ [O III] (K)	9,850	11,350	10,700	10,550	$10,\!050$
Ionic Abundances					
$He^+/H^+$	0.096	0.097	0.098	0.098	0.113
$He^{++}/H^{+}$	0.001	0.000	0.000	0.000	0.000
$O^0/H^+ (\times 10^7)$	6.2	150	95	44	70
$O^{+}/H^{+}$ (×10 <sup>6</sup> )	7.1	110	60		77
$O^{++}/H^+$ (×10 <sup>4</sup> )	3.7	2.0	2.4	2.6	2.8
$N^{+}/H^{+}$ (×10 <sup>6</sup> )	1.3	16	12	6.6	9.9
$S^{+}/H^{+}$ (×10 <sup>8</sup> )	7.1	70	41	27	43
$Cl^{++}/H^{+}$ (×10 <sup>8</sup> )	6.5	6.6	6.2	6.7	6.0
$Ar^{+3}/H^{+}(\times 10^{7})$	2.1	8.7	9.2	10	13
Elemental Abundances					
He/H	0.097	0.097	0.098	0.098	0.113
$O/H (\times 10^4)$	3.7	3.1	3.0	2.6	3.6
$N/H (\times 10^4)$	0.67	0.47	0.62		0.46
$S/H (\times 10^4)$	0.025	0.059	0.043		0.053
$Cl/H(\times 10^4)$	0.0007	0.0007	0.0006	0.0007	0.0006
$Ar/H (\times 10^4)$	0.011	0.009	0.012	0.021	0.018

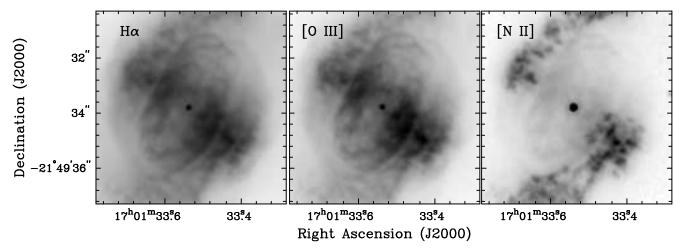


FIG. 2.— HST WFPC2 narrow-band images of the inner shell of IC 4634 in the H $\alpha$  (left), [O III] (center), and [N II] (right) emission lines.

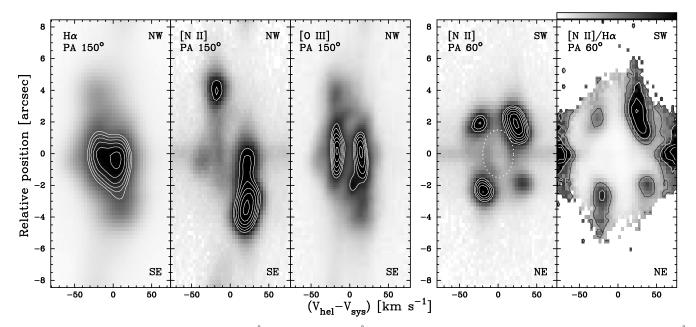


FIG. 3.— Echellograms of the H $\alpha$ , [N II]  $\lambda 6584$  Å, and [O III]  $\lambda 5007$  Å emission lines along PA 150°, and echellogram of [N II]  $\lambda 6584$  Å emission line and [N II]/H $\alpha$  line ratio map along PA 60° of the inner shell of IC 4634. In the [N II] echellograms, the emission is dominated by the adjacent regions D-D' and Dm-Dm', but still a hollow cavity can be distinguished, as marked by an ellipse in the [N II] echellogram along PA 60°. The echellograms are displayed in a logarithmic scale, while the line ratio map is shown in linear scale with lower limit 0 and upper limit 0.25.

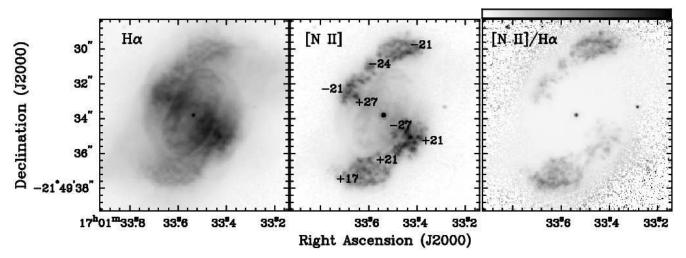


FIG. 4.— HST WFPC2 narrow-band images of IC 4634 in the H $\alpha$  (left) and [N II] (center) emission lines, and [N II]/H $\alpha$  ratio map (right) emphasizing the emission from regions D-D' and Dm-Dm'. The radial velocities with respect to the systemic velocity along the D-D' arc-like features and at the location of Dm-Dm' are marked on the [N II] image. The images and ratio maps are presented in a linear scale. The greyscale of the ratio map has a lower limit of 0 and and an upper limit of 1.

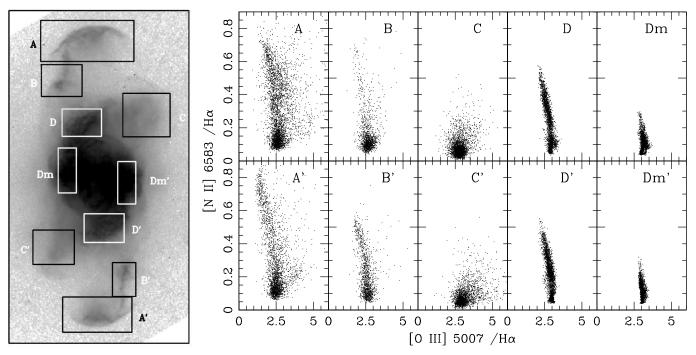


FIG. 5.— (left) [O III]/H $\alpha$  vs. [N II]/H $\alpha$  diagnostic diagrams of different morphological components of IC 4634. The exact spatial regions from which these diagnostic diagrams have been extracted are overlaid on an H $\alpha$  image of IC 4634 (*right*).

these lines are low with I (He II 4686 Å)/I(H $\beta$ ) ~ 0.005. Besides the [Ar IV]  $\lambda\lambda4715,4740$  Å lines, no other highexcitation lines are present in the spectrum of the inner shell of IC 4634. The [Fe III]  $\lambda5270$  Å emission line and the Wolf-Rayet complex of C IV  $\lambda5801$ -12 Å are weakly detected in this spectrum.

The electron density and temperature of the inner shell of IC 4634 can be derived using the density sensitive [S II]  $\lambda\lambda 6716,6731$  Å doublet line ratio and the temperature sensitive [N II] and [O III] auroral to nebular line ratios. Using the line intensities listed in Tab. 2, we have computed an electron density of ~10,600 cm<sup>-3</sup> from the [S II] line ratios, and electron temperatures of 13,000 K

from the [N II] lines and of 10,000 K from the [O III] lines. These values are consistent with previous estimates of the physical conditions in the central region of IC 4634 (Aller & Czyzak 1983; de Freitas Pacheco et al. 1992; Hyung et al. 1999) that also find higher electron temperature from the [N II] lines than from the [O III] lines. The nebula does not show any evidence of N or He enrichment, thus it can be classified as a type II PN based on its chemical abundances (Peimbert 1978).

The inner shell of IC 4634 is surrounded by a faint shell of radius 3" best seen at PAs  $85^{\circ}-150^{\circ}$  and  $265^{\circ}-330^{\circ}$ (Fig. 2), the outer shell *OS*, as marked in Fig. 1. At other PAs, the low surface brightness of this shell is overwhelmed by the bright *D-D'* and *Dm-Dm'* features. The visible portion of OS suggests that it is round or, at least, less aspherical than the innermost IS.

#### 3.2. The Inner Point-Symmetric Structure

One of the most prominent features in IC 4634 is the pair of low-excitation arcs that we named D-D' in Fig. 1. A close-up of these features is presented in Figure 4. D-D' have a point-symmetric morphology, bending around IS in arc-like features that extend from the IS equator, at PA  $\simeq 60^{\circ}$  (240°), to the IS tips, at PA  $\simeq 330^{\circ}$ (150°). These features do not look like filaments, but rather like broad ( $\simeq 1''$ ), clumpy strips, particularly in the [N II] image. The morphology is reminiscent of the low-excitation *polar caps* of NGC 6543 (Miranda & Solf 1992; Balick 2004) and of the *south fuzz* of NGC 2392 (O'Dell et al. 2002).

The surface brightness of these structures does not change significantly in the [N II] line, but there is a clear enhancement of the H $\alpha$  and [O III] emission in the equatorial regions that we denote as Dm-Dm'. To investigate these changes in more detail, we have used the well established  $[O III]/H\alpha$  vs.  $[N II]/H\alpha$  line diagnostic diagram. To construct this diagram, we have selected the rectangular regions encompassing D - D' and Dm - Dm' shown in Figure 5-*right* and computed the dereddened [O III]/H $\alpha$ and  $[N \text{ II}]/H\alpha$  ratios at every pixel with surface brightness above a threshold value of  $3\sigma$ . The resulting values are plotted in the  $[O III]/H\alpha$  vs.  $[N II]/H\alpha$  diagrams shown in Fig. 5-left. In these diagrams, D and D' present very similar distributions in their excitation conditions, and the same applies between Dm and Dm'. These show slightly higher [O III]/H $\alpha$  values than D-D', but very different  $[N II]/H\alpha$  distributions, with Dm-Dm' values lower than  $\sim 0.15$ , while D-D' present values of this ratio up to 0.6. Therefore, there is a notable segregation in the [O III]/H $\alpha$  vs. [N II]/H $\alpha$  plane between D-D' and Dm-Dm', indicating different excitation conditions.

The different nature of D-D' and Dm-Dm' is further substantiated by their kinematics in the [N II] echellogram at PA  $60^{\circ}$  (Fig.3). In this echellogram, four distinct compact knots are detected at the location of D-D' and Dm-Dm'. Of these four knots, the pair of knots located at the same side of the nebula have opposite velocities, i.e., D and Dm have very similar locations, but very different radial velocities, and the same applies to D' and Dm'. The position-velocity (PV) map of the  $[N II]/H\alpha$  ratio (Fig. 3) shows that the brighter two [N II] knots, corresponding to D-D', have lower excitation, while the two fainter knots show higher excitation and can be identified with Dm-Dm'. Therefore, Dand Dm' are blueshifted, with systemic radial velocities of  $-21 \text{ km s}^{-1}$  and  $-27 \text{ km s}^{-1}$ , respectively, while D'and Dm are redshifted, with systemic radial velocities of  $+21 \text{ km s}^{-1} \text{ and } +27 \text{ km s}^{-1}$ , respectively.

The kinematics along D-D' has been further mapped at PAs 150°, 166° and 180°. In the corresponding echellograms, D-D' appear as bright, compact knots with a velocity FWHM of ~18 km s<sup>-1</sup> in the [N II]  $\lambda$ 6584 Å line. D is blueshifted and its radial velocity shows little variations along this structure as shown in Fig. 4. D'is redshifted and shows velocity variations symmetric to those presented by D. It must be noted that these velocities are opposed to the line tilt shown by the inner shell, whose Northwest protrusion is redshifted, while its Southeast tip is blueshifted.

The physical conditions at the tips of D-D' have been derived using temperature and density sensitive line ratios obtained from the medium dispersion spectroscopy. Using the line intensities listed in Tab. 2, we have computed an electron density of 3,800 cm<sup>-3</sup> for D and 5,200 cm<sup>-3</sup> for D', i.e., the density of D-D' is 2–3 times lower than the density of the inner shell. The [N II] electron temperature is found to be 11,500 K and 10,200 K for D and D', respectively. The [O III] electron temperature is 10,500 K for D and 10,000 K for D'.

#### 3.3. The System of Bow Shock-Like Structures

The system of bow shock-like structures observed at PAs  $\sim 150^{\circ}$  (A-A'),  $\sim 166^{\circ}$  (B-B'), and  $\sim 120^{\circ}$  (C-C') is one of the most remarkable features of IC 4634. There are very few examples of bow shock structures among PNe (e.g., IC 4593, Corradi et al. 1996). In the following subsections, we describe in further detail the structure, excitation, physical conditions, and kinematics of these features.

#### 3.3.1. Small-Scale Structure

The H $\alpha$ , [N II] and [O III] composite pictures of A and A' shown in Figure 6 reveal a wealth of small-scale structures in these features. The bow shock-like feature A lies 10" NW of the central star. The counter bow shock (feature A') is precisely symmetric on the opposite side of the central star (see Fig. 1). A chain of knots extends towards the SE from structure A and towards the NW from structure A', ending in a smaller sized bow shock labeled B and B' in the NW and SE, respectively, that lie at  $\sim 7''$  from IC 4634 central star.

Both in A and A' there are well-defined bow-shaped structures with sharp edges that emit predominantly in [O III] (shown in blue in Fig. 6-top). Fainter [O III], [N II] and H $\alpha$  diffuse emission is observed in the region between the bow shock and the inner nebula. In the brightest regions of A and A', several knots can be resolved appearing distinct in [N II] (Fig. 6), but surrounded by diffuse emission in [O III]. The twisted distribution of these [N II] knots is indicative of the development of instabilities at this location.

The bow shock structures B and B' show faint wings that are also more prominent and extended in the [O III] image. Only one knot, located at the cap of the bow shock structure, is resolved within B. The [O III] image shows that the spatial distribution of this knot is considerably more extended than the corresponding H $\alpha$  and [N II] intensity peaks. In the emission line images of the counter bow shock B', three knots are resolved.

C and C (Fig. 1) are a pair of low-emissivity features located along an axis at PA ~120°. In the [N II] image, they show pointed, triangular tips, that are surrounded by round, cap-like structures in the [O III] and H $\alpha$  images. At the outermost skin of these cap-like structures, the [O III]/H $\alpha$  line ratio is enhanced.

#### 3.3.2. Excitation and Physical Conditions

The [O III]/H $\alpha$  and [N II]/H $\alpha$  ratio maps show abrupt changes in these line ratios throughout A-A', B-B', and C-C' (Fig. 6). At the leading edge of the bow shock structures, the [O III] emission is enhanced, with [O III]/H $\alpha$ 




FIG. 6.— HST WFPC2 H $\alpha$  (green), [O III] (blue), and [N II] (red) composite color picture (top), and [O III]/H $\alpha$  (center) and [N II]/H $\alpha$  (bottom) ratio maps of the bow shock features A and B (left) and A' and B' (right). The color pictures and ratio maps are displayed in logarithmic scale. As in Fig. 1, the greyscale of the ratio maps have lower limit of 0, and upper limits of 1.0 for the [N II]/H $\alpha$  ratio maps and 4.0 for the [O III]/H $\alpha$  ratio maps.

values of 2–3. At the brightest regions of A-A' and B-B' (i.e., at the emitting knots of the bow shock structure), the [O III]/H $\alpha$  ratio declines to 1–1.5, while the [N II] emission is enhanced, with [N II]/H $\alpha$  values of 0.8–0.9, significantly raised from the value of 0.05–0.15 behind the bow shock. Similarly, there are abrupt changes in these ratios across the B-B' features (Fig. 6), with the lowest [O III]/H $\alpha$  ratios and the highest [N II]/H $\alpha$  ratios at the location of the knots (i.e., at the head of the bow shock). The spatial offset between the [O III] enhanced capshaped bow shocks and the low-ionization [N II] bright knots is  $\sim 0''_{...}3$ . We note that the wings at the A-A' bow shocks show the highest excitation among these structures, with [O III]/H $\alpha$  values of  $\sim 4$ , and [N II]/H $\alpha$  values lower than  $\sim 0.2$ .

As in §3.2, we have computed the [O III]/H $\alpha$  vs. [N II]/H $\alpha$  diagrams for the different rectangular regions encompassing A-A', B-B', and C-C' shown in Fig. 5right. In these diagrams, shown in Fig. 5-left, it is noticeable the strong similarity between the distribution of the data points of each structure in the NW and SE regions. Data points from structures A-A' and B-B'

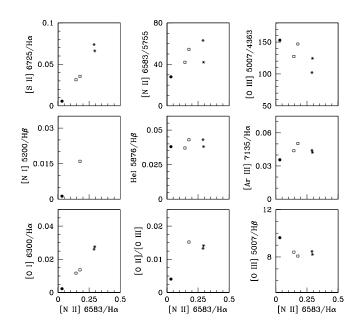


FIG. 7.— Different diagnostic diagrams for the inner shell IS (solid dots), the arc-like features D-D' (open squares), and the bow shock-like features A-A' (stars) as derived from the undereddened line ratios measured in the low-dispersion spectra.

tend to occupy an extended region in Fig. 5-left, implying large variations in the excitation conditions on small scales. Most points fall in the region of the diagram with [O III]/H $\alpha$  values ~2–3 and [N II]/H $\alpha$  ~0.05–0.20, corresponding to the gas behind the bow shock. There is a locus in this diagram characterized by low values of  $[O III]/H\alpha$  and large values of  $[N II]/H\alpha$ , which correspond to the bright emitting knots. On the other hand, there are also points characterized by large values of the  $[O III]/H\alpha$  ratio, >3, and very low values of the  $[N II]/H\alpha$ ratio; these points correspond to the "skin" of [O III] observed at the leading edge of the knots. The excitation of the bow shock-like structures B-B' is similar to that of A - A'. Most of the data points of B - B' fall in the region having  $[O III]/H\alpha$  in the range 2–3 and  $[N II]/H\alpha$  ranging from 0.05 to 0.20. The points with low  $[O III]/H\alpha$  values and high  $[N II]/H\alpha$  values corresponds to the [N II]bright knots. Note the presence of several data points with large  $[O III]/H\alpha$  values (ranging from 3 to 4), which correspond to the leading edge of the bow shocks.

The data points from features C - C' occupy a small region in the [O III]/H $\alpha$  vs. [N II]/H $\alpha$  diagram (Fig. 5*right*). Most points fall in the region with large [O III]/H $\alpha$ ratio (~ 2.25 to 3.5) and low [N II]/H $\alpha$  ratio ( $\leq 0.15$ ). Data points corresponding to the outer "skin" of [O III] show [O III]/H $\alpha$  larger than 3.5. There are noticeable differences between the distribution of the data points of A-A' and B-B' in the [O III]/H $\alpha$  vs. [N II]/H $\alpha$  diagram, and this of C-C'. In particular, the data points of C-C'have a smaller scatter in the [O III]/H $\alpha$  vs. [N II]/H $\alpha$  diagram than those of A-A' and B-B', implying small variations in the excitation conditions across C-C'. Moreover, C-C' have higher excitation than A-A' and B-B'.

Our ground-based medium-dispersion spectroscopy (Tab. 2) cannot resolve the rapidly changing ionization structure seen in the HST images, but the use of additional line diagnostic diagrams from a variety of emission line ratios can provide further information on the excitation and physical conditions of A-A'. To better compare the overall excitation of A - A' with that of the inner shell, IS, and D-D', the line diagnostic diagrams shown in Figure 7 also include emission line ratios from these regions. The spectra of A-A' show enhanced emission of low-excitation lines: the relative intensities of [O I], [O II], [N II], and [S II] are up to 10 times higher than those in the spectrum of *IS*, while the relative intensities of [O I], [N II], and [S II] are larger than these of D-D' by a factor of  $\sim 2$ . The relative intensity of the [O III] lines of both A-A' and D-D' is only 10%–15% lower than these in IS, while the He I and [Ar III] lines have similar intensities among these different regions, indicating that the radiation field reaching both A-A' and D-D', modified by the absorption in the IS, is similar in both cases and capable of ionizing species with ionization potential  $\leq 30$ eV. We have obtained the [O III]/[O II] intensity ratio, which is indicative of the ionizing parameter for a photoionized gas, for the three different regions. The largest value (i.e., the largest ionizing parameter) corresponds to the inner shell, as expected, with a value of  $\sim 250$ . A-A' and D-D' show lower values in the narrow range from  $\sim 70$  to  $\sim 80$ , thus indicating that these structures have similar local ionizing conditions (somewhat lower in A-A'). Even though the ionizing parameters are similar in D-D' and A-A', the latter shows stronger emission of low excitation lines (see above), indicating shock excitation.

Fig. 7 also reveals the progressive change in the [N II] and [O III] temperatures with distance from the central star of IC 4634: the [N II] 6584/5755 emission line ratio increases (and so the temperature inferred from this line ratio decreases) from IS to A-A', while the [O III] 5007/4363 emission line ratio decreases (and so the temperature derived from this line ratio increases) as we move outwards from regions of low [N II]/H $\alpha$  values at IS to regions with larger values of this ratio. The electron temperatures of A and A' are, respectively, 10,200 K and 12,200 K from the [N II] lines, and 10,800 K and 11,400 K from the [O III] lines. Similarly, the electron density from the [S II] doublet line ratio is found to be 2,800 cm<sup>-3</sup> in A and 1,500 cm<sup>-3</sup> in A', i.e., 3–7 times lower than in IS.

## 3.3.3. Kinematics

The large opening angle of these bow shock-like structures (A and A' have almost flat morphologies) suggests a low inclination angle with the plane of the sky. This is confirmed by the PV diagrams of the bow shock-like structures A-A' and B-B' displayed in Figure 8 that show low radial velocities with respect to the systemic velocity:  $\pm 20 \text{ km s}^{-1}$  for A-A', and  $\pm 3 \text{ km s}^{-1}$  for B-B'. The H $\alpha$  and [N II]  $\lambda 6584$  Å echellogram along PA=120° (not shown in Fig. 8) shows faint emission from C and C'moving at radial velocities with respect to the systemic velocity of  $\pm 30 \text{ km s}^{-1}$ . We note that A, B, and C (A', B', and C') are receding from (approaching) us, opposite to the motion of D (D').

It is also interesting to note the detailed line shape in the PV diagrams of Fig. 8 at A-A' and B-B'. At the location of A-A', the H $\alpha$  and [O III] emission lines are wedge-shaped with the widest side at the line tip (the

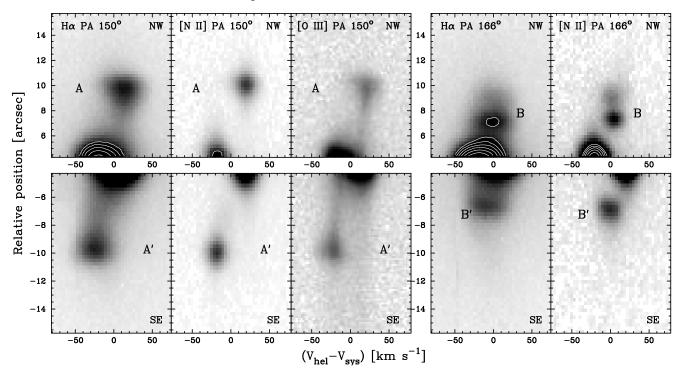


FIG. 8.— Echellograms of the H $\alpha$ , [N II]  $\lambda$ 6584 Å, and [O III]  $\lambda$ 5007 Å emission lines along PA 150°, and echellogram of the H $\alpha$  and [N II]  $\lambda$ 6584 Å emission lines along PA 166° of the bow shock-like features A-A' and B-B'.

leading edge of the bow shock), while the [N II] line shape is nearly round. The FWHM of the H $\alpha$  emission line of both A-A' increases from ~30 km s<sup>-1</sup> at the narrow end of this wedge-shaped feature to ~70 km s<sup>-1</sup> at its wide end. A close examination of the H $\alpha$  and [O III] 5007 Å PV diagrams reveals a velocity gradient at the leading edge of A-A', whereas the velocities in the region behind the bow shock seem to be rather constant. The lowest velocities are found at the leading edge of the bow shock, facing away from the central star of IC 4634, where the radial velocity of the H $\alpha$  line decreases ~10 km s<sup>-1</sup> within 1". Across B-B', the radial velocity is roughly constant. The H $\alpha$  emission line profiles show a mean FWHM of ~40 km s<sup>-1</sup>. The emission ends in a sharp drop at the outer edge of B-B'.

Finally, the string of [N II] knots that arises from the edge of the A and A' bow shocks may be suggestive of a trail of material left in their motion forward. Indeed, the radial velocity in the outer low-ionization arcs shows an abrupt change from the bow shock structure to the linear string of knots, suggesting a deceleration. We will show in §4.2 that the interaction between a precessing collimated outflow with time-dependent velocity and the surrounding medium offers an alternative explanation to the string of [N II] knots.

## 3.4. The [O III] Skin

It has been mentioned that the [O III]/H $\alpha$  ratio is clearly enhanced in cap-like structures just outside the bow shocks A-A', B-B', and C-C'. The [O III]/H $\alpha$  ratio map (Fig. 1-*right-center*) reveals that these [O III] enhanced cap-like structures extend on a strip that inscribe the inner regions of IC 4634, like a thin shell or skin of enhanced [O III] emission. Only the outer envelope (Env) and helical structures (H and Hd) are located outside this skin of enhanced  $[O III]/H\alpha$  ratio.

The presence of a skin of enhanced  $[O III]/H\alpha$  ratio is rare among PNe; only in NGC 6543 a structure of this kind has been reported (Balick 2004). In his detailed analysis of narrow-band HST WFPC2 images of NGC 6543, Balick noticed that there is no observational artifact (contamination of [N II] emission in the H $\alpha$  image or incorrect correction for wavelength-dependent geometric distortions in the camera optics), nor ionization effects or local variations of the O/H abundances or the electronic temperature in NGC 6543 able to produce the observed increase of the  $[O III]/H\alpha$  ratio at the nebular edge. Observational artifacts can also be dismissed as the origin of the observed morphology in the  $[O III]/H\alpha$ ratio map of IC 4634, as the emission in [N II] is much weaker than in  $H\alpha$ , as well as a local variation of the O/H abundances which are rather constant throughout the nebula. Emission from the main nebula scattered in the PN outer layers can also be excluded as the  $[O III]/H\alpha$ ratio in this skin is significantly different from the ratio value measured in the bright, innermost regions of the nebula. The only plausible cause of the observed enhancement in the  $[O III]/H\alpha$  ratio is a local increase of  $O^{++}/H^+$  or  $T_e$ .

The origin of the skin of enhanced  $[O \text{ III}]/\text{H}\alpha$  ratio in NGC 6543 was concluded to be uncertain (Balick 2004). In IC 4634, this structure is related to the bow shock structures A-A', B-B', and C-C and, therefore, it can be speculated that it originates in the interaction of fast collimated outflows with the nebular material. The shocks produced by fast collimated outflows would excavate a cavity in the low density nebular envelope and propagate outwards, inducing a marginal increase of the electronic temperature in a forward shock that enhances the [O III] as also observed in wind-blown bubbles around WR stars (Gruendl et al. 2000). A similar origin can be attributed to such structure in NGC 6543, as suggested by the caps of enhanced [O III]/H $\alpha$  associated with the jet-like features of NGC 6543 (see Figure 2 of Balick 2004).

## 3.5. The Outer Envelope

The HST images of IC 4634 reveal an envelope of faint emission surrounding its central regions that we have labeled as Env in Fig. 1. This envelope has a patchy appearance, with a distinct arc towards the East, and individual filamentary (F-F') and arc-like (G) features towards the West. Some of these features are best seen in the [O III]/H $\alpha$  ratio map shown in Fig. 1-right-bottom. Overall, the morphology of the envelope can be classified as elliptical, with its major axis along PA~120°.

Since the envelope is more clearly detected in the H $\alpha$  and [O III] images than in the [N II] image, it suggests a high excitation. Its surface brightness is low, up to  $\sim$ 1,000 lower than that of the inner shell in the H $\alpha$  line. If we assume the same electron temperature as in the inner shell, its density can be scaled down from that of the inner shell to  $\approx$ 100 cm<sup>-3</sup>.

Finally, the envelope is detected in the high-dispersion spectra, especially in the echellograms of the H $\alpha$  line. Its emission shows a broad, unresolved line with a radial velocity similar to the systemic velocity. This structure seems to be an inert irregularly shaped, low-density outer envelope.

#### 3.6. The Outer Helical Structure

The existence of a distant string of faint knots associated with IC 4634 was first reported by Guerrero et al. (2004). This feature, labeled H and Hd in Fig. 1-righttop, is shown in greater detail in the deep NOT H $\alpha$ +[N II] image presented in Figure 9. In this figure, H and Hdare composed of several knots detected from PA  $\simeq -5^{\circ}$ to  $20^{\circ}$  at angular distances 37''-64'' from the central star of IC 4634. In the HST images, the knots in the structure H are resolved into compact cores surrounded by clumpy emission or show the appearance of a string of knots. Morphologically, component H forms an arc-like string of knots whose orientation is different from that of the major nebular axis, but similar to this of components B-B' and D-D'. Component Hd consists of several faint diffuse knots, including a large ( $\sim 25''$ ) corkscrew-shaped structure oriented along the South-North direction. We have obtained deep narrow-band images to search for a possible Southern counterpart of H and Hd, but our search has yielded negative results.

The H $\alpha$  and [N II] emission from H and Hd is detected in the high-dispersion spectroscopic observations. The emission lines can be fit with a single Gaussian profile with FWHM of ~25 km s<sup>-1</sup> in the H $\alpha$  line and ~20 km s<sup>-1</sup> in the [N II]  $\lambda$ 6584 line. The systemic radial velocity derived from these lines is very similar to the nebula systemic radial velocity.

## 4. A PRECESSING COLLIMATED OUTFLOW IN IC 4634

## 4.1. Observational Evidence and Similarities with Herbig-Haro Objects

The morphology of the bow-shaped features A-A', B-B', and C-C' resembles that of Herbig-Haro (HH)

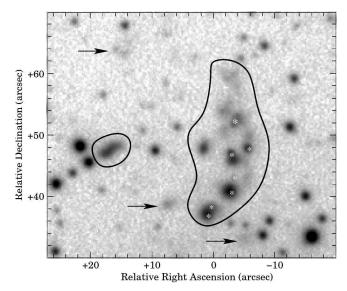


FIG. 9.— Grey scale representation of the NOT  $\text{H}\alpha + [\text{N II}]$  image of the string of faint knots forming component H (see Fig. 1). The arrows and closed curves overlaid on the image mark the nebulosities associated with this component, while the white stars indicate the position of field stars overimposed onto some of the line emission knots, as identified by comparing this narrow-band image with an *HST* WFPC2 broad-band V image. The origin (0,0) is at the position of the central star of IC 4634.

jets. These jets are morphologically characterized by chains of aligned knots with bow shock-like appearance, and a leading bow shock, the "head" of the jet, where the supersonic flow slams into the surrounding material. Observations of the knots of HH jets have been interpreted by several authors as the result of timedependent variations in the velocity of the flow (see, e.g., Raga et al. 1990). Such a jet model with variable ejection velocity has been shown to reproduce the overall morphology and kinematical properties of the highvelocity jets of the proto-planetary nebula Hen 3-1475 (Velázquez, Riera & Raga 2004). The bow shock structure of A-A', B-B', and C-C' is consistent with those features being the result of a jet, ejected with variable velocity, interacting with the AGB remnant.

The suggestion drawn from the morphology of IC 4634 is reinforced by the kinematics of A-A'. Its H $\alpha$  and [O III] PV diagrams clearly show a wedge-shaped feature analogous to those observed in several HH objects (e.g., Böhm & Solf 1985). A wedge-shaped feature in the PV diagram is expected for a bow shock moving nearly on the plane of the sky, as predicted by the traditional "3/2"-dimension bow shock model which is a reasonable approximation to the leading bow shock of an HH jet (Raga & Böhm 1985, 1986; Hartigan et al. 1987). In such case, the radial velocity dispersion increases suddenly at the stagnation point of the bow shock, producing a line broadening that looks like an horizontal edge in the PV diagram. The amount of broadening of the emission line profiles can be related to the velocity of the bow shock (Hartigan et al. 1987). In the case of A-A', the observed width of the line would indicate a bow shock velocity of ~ 100 km s<sup>-1</sup>. We conclude that the PV diagrams of A-A' are, at least qualitatively, compatible with the predictions of a leading bow shock (i.e., the "head" of a jet) nearly on the plane of the sky.

Further support for this scenario is provided by the spectral properties of A-A'. The dereddened emission line ratios in these regions with intense emission in lowionization lines are reminiscent of shock-excited nebula such as HH objects. While shocks might be collisionally exciting the low ionization emission lines of A - A', a detailed comparison of the observed emission line ratios with spectra predicted by photoionized shock models (e.g., Dopita 1997) is not straightforward, since the bow shocks in IC 4634 are illuminated by the stellar ionizing flux from the post-shock direction. A more realistic comparison is enabled by the axisymmetric numerical simulations of a shocked, dense cloudlet moving away from a source of ionizing photons through a uniform and photoionized environment that have been recently obtained by Riera & Raga (2007) and Raga et al. (2007). These simulations not only produce synthetic spectra that are qualitatively consistent with the spectra of A - A', but also reproduce the ionization stratification of A - A', with the gas in the downstream region being more highly ionized than the outward-facing edge and the [O III] emission showing a larger extension towards the photoionizing source.

It is thus tempting to interprept the point-symmetry morphology of IC 4634 as the result of moderate velocity jets with a time-dependent ejection velocity. Furthermore, the point-symmetric morphology of IC 4634, which gives its S-shaped appearance to the nebula, and the varying sign of the radial velocity are commonly interpreted as the direct result of a time-dependent direction of ejection of the source. In the next section, we explore into further detail this supposition that can, in general, be of interest to other point-symmetric PNe (Cliffe et al. 1995; Lee & Sahai 2003; García-Arredondo & Frank 2004; Velázquez, Riera & Raga 2004; Soker & Bisker 2006).

# 4.2. Modeling a Precessing Collimated Outflow in IC 4634

#### 4.2.1. Initial Conditions and Numerical Methods

The morphology and kinematics derived for IC 4634 place important constrains and clues on some of the parameters describing the motion of such a precessing outflow. The bow shock morphology of A-A', and the spatial distribution of the [O III] and H $\alpha$  emission, preceding the [N II] emission, reveals shock excitation. The observed radial velocities are low, suggesting that the angle between the precession axis and the plane of the sky, the inclination angle i, is small. We will thus assume that the precession axis is on the plane of the sky. Finally, the semi-angle of the aperture of the precession cone,  $\alpha$ , can be derived by measuring the angle subtended by A and B with respect to the central star. This angle is estimated to be  $\sim 11^{\circ}$ .

Numerical simulations were carried out with the 3D code Yguazú-a (Raga, Navarro-González, & Villagran-Muniz 2000:Raga et al. 2002), using a 5-level binary adaptive grid. The dimensions of the computational domain are  $2.2 \times 10^{17}$  cm, in the x- and y-directions, and  $4.4 \times 10^{17}$  cm in the z-direction, i.e.,  $6''_{.3} \times 12''_{.7}$  at a distance of 2.3 kpc, with a maximum resolution of  $8.6{\times}10^{14}$  cm, This code integrates the gas-dynamic i.e.,  $\sim 0.025$ .

equations by using the "flux vector splitting" scheme of Van Leer (1982). Together with the gas-dynamic equations, several rate equations for the atomic/ionic species are also integrated. These species are: H I, H II, He I, He II, He III, C II, C III, C IV, N I, N II, N III, O I, O II, O III, O IV, S II, and S III (see details about the reaction and the cooling rates in Raga et al. 2002). These rate equations enable the computation of a non-equilibrium function for the radiative losses. Given a set of initial conditions for the jet and surrounding circumstellar medium (CSM), Yguazú-a determines the temperature and density distributions at a given time. The temperature and density distributions allow us to compute the emission line coefficients of the H $\alpha$ , [N II]  $\lambda 6584$ , and [O III]  $\lambda 5007$  emission lines. The intensity of the H $\alpha$  line is computed considering the contributions from the recombination cascade and from  $n = 1 \rightarrow 3$  collisional excitations. The intensity of the forbidden lines [N II]  $\lambda 6584$  and [O III]  $\lambda 5007$  are calculated by solving 5-level atom problems, using the parameters of Mendoza (1983). These intensities can be integrated along the line of sight to produce synthetic emission maps and PV diagrams for a wide slit covering completely the working surfaces.

A jet of number density  $n_j$  is injected in the base of the computational domain (z = 0) at position ( $1.1 \times 10^{17}$  cm,  $1.1 \times 10^{17}$  cm) in the *xy*-plane, with a radius and length of  $2.6 \times 10^{15}$  cm and  $4.3 \times 10^{15}$  cm, respectively. The jet density is assumed to be  $10^4$  cm<sup>-3</sup>. The jet velocity is modeled by the relationship:

$$v_{\rm j} = v_0 + \Delta v \, \sin\left(2\pi \frac{t}{\tau_{\rm v}}\right) \tag{1}$$

where  $v_0$  is the mean velocity,  $\Delta v$  is the amplitude of the velocity variation, t is the time, and  $\tau_v$  is the period of the velocity variation. The symmetry axis of this jet precesses with period  $\tau_p$ .

The surrounding CSM has been assumed to be produced by an AGB wind of constant mass-loss rate,  $\dot{M}$ , and expansion velocity,  $v_{AGB}$ . The dependence of the density of such medium with the radial distance to the central star, r, is given by:

$$\rho(r) = \rho_0 \left(\frac{r_0}{r}\right)^2 \tag{2}$$

where the density,  $\rho_0$ , at radius  $r_0$  is determined by the mass loss-rate and expansion velocity of the AGB wind as  $\rho_0 = \dot{M}/(4 \pi r_0^2 v_{\rm AGB})$ . In our simulations, the mass-loss rate and expansion velocity of the AGB wind were assumed to be  $10^{-6} M_{\odot} {\rm yr}^{-1}$  and 20 km s<sup>-1</sup>, respectively. The temperature of the CSM has been set to 100 K.

## 4.2.2. Results of the Numerical Simulations

Several numerical simulations were carried out varying  $v_{\rm j}$ ,  $\Delta v$ ,  $\tau_{\rm p}$ , and  $\tau_{\rm v}$ , to produce synthetic emission maps and PV diagrams that can be directly compared to the observed images and long-slit echellograms of A-A', B-B', and D-D'. There is a qualitative agreement between the synthetic and observed images and PV diagrams for  $v_0=300 \text{ km s}^{-1}$ ,  $\Delta v=25 \text{ km s}^{-1}$ ,  $\tau_{\rm p}=460 \text{ yr}$ , and  $\tau_{\rm v}=110 \text{ yr}$  (Figures 10 and 11). The jet expansion velocity implies a jet mass-loss rate of  $\sim 2 \times 10^{-7} M_{\odot} \text{ yr}^{-1}$ .

Fig. 10 displays the H $\alpha$ , [N II], and [O III] simulated emission maps obtained for a calculation time of 500 yr. At this time, the jet structure achieves a length of  $3.3 \times 10^{17}$  cm, which corresponds to an angular size of  $9^{\prime\prime}\!/8$  at a distance to IC 4634 of 2.3 kpc. The upper panels correspond to the yz-projection (i.e., the line of sight is along the x-axis), while the bottom panels represent the xz-projection (i.e., the line of sight is along the yaxis), basically meaning the initial direction along which the jet is emitted. Several working surfaces are observed in these maps at distances of  $1.4 \times 10^{17}$  cm,  $2.4 \times 10^{17}$  cm, and  $3.3 \times 10^{17}$  cm, which are produced by the variability of the jet velocity, when slow gas is swept up by fast material. The observed morphology and spatial distribution of A - A' and B - B' are more closely reproduced by the yz-projection than by the xz-projection. We notice that the spatial separation seen at the head of the A-A'features between the H $\alpha$  and [O III] emissions are not reproduced by the synthetic emission maps because the spatial structure of the region behind the shock, where the [O III] emission arises mainly, is poorly resolved in our simulations.

Fig. 11 displays the H $\alpha$ , [N II], and [O III] simulated PV diagrams obtained at the same calculation time as Fig. 10. The centroids of the working surfaces in these PV diagrams do not show exactly the alternate positive and negative velocities observed in A - A' and B - B', although they display similar sinusoidal variations with respect to the systemic velocity. This indicates that the initial direction along which the jet is emitted is not coincident with neither the yz- and xz-projections, or that the inclination angle differs from the one that has been assumed. On the other hand, a close examination of the PV diagrams in Fig. 11 reveals a good agreement with the detailed kinematics of the working surfaces: the velocity widths or FWHM of the synthetic emission lines are comparable to the observed ones, with larger values of the FWHM for the H $\alpha$  line, and the wedge-shaped tips of the H $\alpha$  and [O III] emission line profiles of A-A' are also well reproduced.

## 5. DISCUSSION

## 5.1. Multiple Shaping Agents in IC 4634

The data presented in the previous sections reaffirm the known complexity of IC 4634. The nebula is composed of a series of morphological components that clearly reveal the action of different shaping agents. Among the prevalent shaping mechanisms in IC 4634, we shall consider the interaction of the current fast stellar wind with the slow AGB wind, the ionizing flux of photons from its central star, and a series of fast collimated outflows. We discuss below the effects that the fast stellar wind and fast collimated outflows have had in the shaping of IC 4634.

*IUE* observations of the central star of IC 4634 uncovered prominent P Cygni profiles in the C III, C IV, N V, and O V lines superposed on the stellar continuum. These P Cygni profiles manifest the presence of a fast stellar wind whose terminal velocity has been derived to be  $3,500-4,000 \text{ km s}^{-1}$  (Hyung et al. 1999). This fast stellar wind has excavated a central cavity within the nebula, compressing the nebular material into a thin shell. This thin shell and the central cavity can be iden-

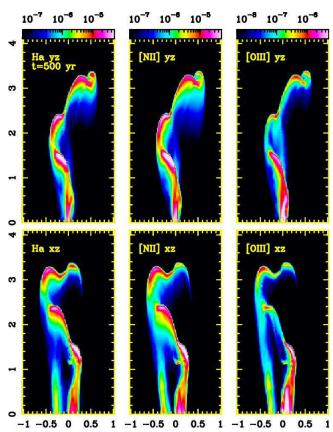


FIG. 10.— H $\alpha$  (left), [N II] (center), and [O III] (right) simulated emission maps of a velocity time-dependent precessing collimated outflow at a time of 500 yr. The uppers panels show the simulated emission maps for the yz-projection, while the xz-projection is displayed in the bottom panels. The spatial axes show the distance to the central star of IC 4634 in units of 10<sup>17</sup> cm. The maps are displayed in logarithmic scale with the flux level in units of ergs s<sup>-1</sup> cm<sup>-2</sup> str<sup>-1</sup> shown in the colorbar located at the top of each upper panel.

tified with the inner shell IS, while the nebular envelope can be associated with the faint shell OS surrounding this inner shell. In this respect, the double-shell morphology of the inner regions of IC 4634 compares well with other PNe (e.g., NGC 6826).

The bow shock morphology and spatial distribution of A-A', B-B', and C-C' are highly indicative of the interaction of precessing collimated outflows with surrounding material. Indeed, the detailed morphology and kinematics of A-A' and B-B' are successfully reproduced assuming the interaction of a precessing jet with a timedependent velocity in the range of 300 km s<sup>-1</sup> and a precession period ~460 yrs. This jet is interacting with material in the outer regions of IC 4634 that forms the envelope, Env, a region of rough elliptical symmetry that may represent an episode of major mass loss prior to the one that formed IC 4634 inner regions. In their interaction, the collimated outflows generate bow-shocks structures and drive a forward shock that produces a high excitation skin.

One of the new nebular components revealed in this work is the outermost features H and Hd. The location of H and Hd with respect to IC 4634 and their similar radial velocities make it unlikely that these components are unrelated to the nebula. The morphology of the H

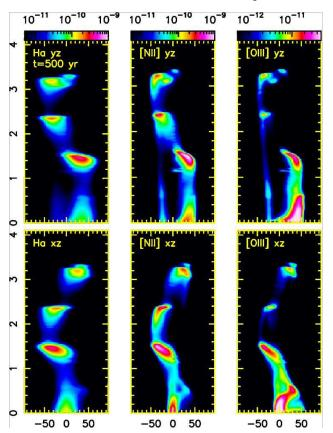


FIG. 11.— Simulated PV diagrams for the H $\alpha$  (left), [N II] (center), and [O III] (right) emission lines of a velocity time-dependent precessing collimated outflow at a time of 500 yr. The bottom panels display the xz-projection, while the upper panels show the yz-projection. In the panels, the horizontal axis displays the systemic radial velocity in units of km s<sup>-1</sup>, and the vertical axis the distance to the central star of IC 4634 in units of 10<sup>17</sup> cm. The maps are displayed in logarithmic scale with the flux level in units of ergs s<sup>-1</sup> cm<sup>-2</sup> str<sup>-1</sup> (cm s<sup>-1</sup>)<sup>-1</sup> shown in the colorbar located at the top of each upper panel.

feature, composed of a series of knots distributed along an arc-like structure, can be interpreted as a loop on the surface of an imaginary cone whose vertex is coincident with the central star of IC 4634. Therefore, H and Hdmay correspond to an ancient precessing ejection. It is worth emphasizing that the precession axis of this ancient ejection would be almost orthogonal to the axis of the precessing ejection that has been considered for A-A'and B-B'.

There are, thus, clear signs that IC 4634 innermost shell, IS, and the envelope, Env, formed by the action of the current fast stellar wind on material associated to episodes of mildly asymmetric mass loss produced during the late AGB, while the bow shock structures A-A', B-B', and C-C', and the arc-like features H and Hdhave been produced by the action of fast, precessing collimated outflows. These collimated outflows may have also played some role in the shaping of the innermost regions of IC 4634, although the evidence is not overwhelming. The inner shell of IC 4634, IS, is elongated and shows morphological and kinematical signs of blowout along its tips. While the origin of the asymmetry of IS can be attributed to a density enhancement in the equator of the nebular envelope as suggested by the bright emission in the surrounding material along the minor axis in the H $\alpha$ and [O III] images, it is worthwhile noting that the orientation and inclination of the collimated outflows associated with A-A' are coincident with those of the blowout along the tips of the inner shell. Therefore, it is possible that the collimated outflows responsible of A-A' may have been involved in the emergence of the blowout structures of IS and in the development of the axisymmetry of this shell. This may also be the case of the inner shells of several PNe with collimated outflows (e.g., NGC 6210 and NGC 6884) that also show the mild point-symmetry exhibited by the inner shell of IC 4634.

Similarly, the origin of the D-D' features may be associated with the action of collimated outflows. The kinematics and morphology of D-D' are very similar to those of the low-ionization polar caps described in NGC 6543 (Miranda & Solf 1992; Balick 2004), although these structures may have different inclinations. A thorough discussion of the possible origins of knots and lowionization structures in PNe is provided by O'Dell et al. (2002). As in NGC 6543, the D-D' arcs of IC 4634 can be interpreted as intrusions of low-ionization, high-density knots that are expanding with the shell that surrounds its inner shell (Balick & Hajian 2004). These features may represent the relic of the interaction of a collimated outflow with the nebular envelope. On the other hand, Dm-Dm', that has higher excitation than D-D', and that are separated from these in the velocity space, can be related to the density enhancement around the equatorial region of IS.

## 5.2. Bow Shocks in Planetary Nebulae

PNe display a large variety of low-ionization structures of which fast collimated outflows deserve special attention because of their outstanding kinematical properties (e.g., Gonçalves, Corradi, & Mampaso 2001). The origin and nature of the fast collimated outflows seen in PNe has been disputed, but the morphological, kinematical, and physical properties of some of them seem to be suggestive of high-density bullets moving supersonically through the nebular material (Balick et al. 1994). If this were the case, the interaction of the PN fast collimated outflows with the nebular material should lead to the formation of bow shocks whose morphologies would share some similarities with these of HH objects. Bow shocks would then be expected to be common among PNe with fast collimated outflows; the number of bow shocks identified in PNe, however, is small. In IC 4634, we find one of the rare cases of bow shocks in PNe. The detailed morphology and kinematics of the bow shock structures A - A'and B-B' of IC 4634 can be unambiguously ascribed to a precessing fast collimated outflow, and the morphology and ionization of the bow shock structures C - C are reminiscent of the interaction of a fast, dense bullet with the nebular material. In view of these findings, it is worthwhile to revisit other cases of bow shocks in PNe.

So far, the best studied case of a bow shock in a PN is that of IC 4593 (Corradi et al. 1996). In this nebula, we find several systems of knots and inward facing tails that have been interpreted as multiple collimated outflows propagating along different directions. These knots are preceded by outward facing caps with bow shock morphologies. The bow shock structures in IC 4593 share many similarities with those of IC 4634. Both have low

radial velocities, show a decrease in the observed radial velocity and the broadening of the emission profile, and display caps of enhanced [O III] emission as expected in bow shock models. All these properties suggest the motion of medium velocity jets near the plane of the sky that are interacting with the surrounding material.

The ansae of NGC 7009 are another promising example of fast, dense bullets ramming through the outer shells of the nebula. This interpretation was questioned as the ionization state of the gas declines at the head of the bow shock (Balick et al. 1998), while the opposite is expected in bow shocks (Hartigan et al. 1987). However, the observed ionization gradient can be reproduced by the numerical simulations of a shocked cloudlet moving away from the central star if the stellar ionizing photon flux, which modifies the ionization and excitation structure of the shock, is included (Riera & Raga 2007; Raga et al. 2007). In their study of IC 4593 bow shocks, Corradi et al. (1996) noted that the ionizing flux from the central star can play a predominant role in the ionization stratification of bow shocks in PNe. At any rate, an examination of a deep HST WFPC2 [O III]/H $\alpha$  ratio map of NGC 7009 reveals that the ansae of NGC 7009 are preceded by caps of enhanced [O III] as expected in bow shocks (Medina et al. 2007; Guerrero et al. 2008).

Besides IC 4593, IC 4634, and NGC 7009, there are very few other cases of bow shock associated with PNe. The [O III]/H $\alpha$  ratio image of NGC 6543 (Balick 2004) shows a bow shock structure enveloping the precessinglike collimated outflows along the polar directions of this nebula (Miranda & Solf 1992), although this structure is not discussed in detail. A bow shock structure has also been described in NGC 6572, although the limited spatial resolution of ground-based images do not allow the authors to study the ionization stratification at the bow shock (Miranda et al. 1999). A comprehensive investigation of the occurrence of bow shocks associated with the expansion of fast collimated outflows or bullets in PNe is in progress (Guerrero et al. 2008).

## 6. SUMMARY

Our spatio-kinematical study of IC 4634 has revealed new structural components in this nebula, including what seems to be the relic of ancient precessing collimated ejections, a triple shell morphology, and a thin skin of enhanced [O III]/H $\alpha$  enveloping the nebula and the bow shock structures at the tip of the collimated outflows. Furthermore, the HST images and ground-based echelle spectroscopy provide a detailed view of the physical structure of the bow shock associated with a collimated outflow in a PN. Their morphology and kinematics have been successfully modeled using hydro-dynamical simulations in which a precessing fast collimated outflow

interacts with nebular material.

IC 4634 seems to have experienced a series of mildly asymmetric mass loss episodes that have removed the stellar envelope, yielding to the current fast stellar wind. These periods of mass loss are interspersed with two episodic ejections of collimated outflows that have interacted with the nebular material, having important consequences in the shaping of IC 4634. The most recent episode of ejection of collimated outflows is directly responsible of the formation of the bow shock structures A-A', B-B', and C-C' within the envelope, and has played a significant role in the asymmetry and orientation of the inner shell. The probable interaction of this collimated outflow with circumstellar material might be linked to the formation of D-D'. Finally, the oldest episode of ejection of collimated outflows formed H and Hd in the outermost regions. The two ejections of collimated outflows took place at different times during the PN formation. The large misalignment between the ejection axes of the collimated outflows giving raise to A - A', B - B', and C-C', on one hand, and H and Hd, on the other, imply that the collimating source had experienced important changes between the ejections.

The data presented here have been taken using AL-FOSC, which is owned by the Instituto de Astrofísica de Andalucía (IAA) and operated at the Nordic Optical Telescope under agreement between IAA and the NBIfAFG of the Astronomical Observatory of Copenhagen.

Part of this work was supported by the Spanish MCvT projects number AYA 2002-00376 and AYA 2005-01495 cofunded by FEDER funds. The work of A.R. was supported by the Spanish MCvT grants AYA 2005-08523-C03-01 and AYA 2005-08013-C03-01 cofunded by FEDER funds. PFV and ACR acknowledge support from CONACyT (Mexico) grant 46628-F, and DGAPA-UNAM grants IN108207 and IN100407. The work of PFV and ACR is also supported by the "Macroprovecto de Tecnologías para la Universidad de la Información y la Computación" (Secretaría de Desarrollo Institucional de la UNAM, Programa Transdisciplinario en Investigación v Desarrollo para Facultades v Escuelas, Unidad de Apovo a la Investigación en Facultades y Escuelas). PFV and ACR thank to Enrique Palacios and Martín Cruz (ICN) for maintaining and supporting our Linux servers and their assistance provided. LO, RV, and GB acknowledge kind support from CONACyT (Mexico) grant 45848 and DGAPA-PAPIIT-UNAM grant IN111903.

We would like to dedicate this paper in memory of our colleague and friend, Dr. Hugo Schwarz, who recently passed away.

#### REFERENCES

- Aller, L. H., & Czyzak, S. J. 1983, ApJS, 51, 211
  Balick, B. 1987, AJ, 94, 671
  Balick, B. 2004, AJ, 127, 2262
  Balick, B., Alexander, J., Hajian, A. R., Terzian, Y., Perinotto, M., & Patriarchi, P. 1998, AJ, 116, 360
  Balick, B., & Hajian, A. R. 2004, AJ, 127, 2269
  Balick, B., Perinotto, M., Maccioni, A., Terzian, Y., & Hajian, A, D. 1004, AD, 1204
- A. R. 1994, ApJ, 424, 800 Böhm, K.-H. & Solf, J. 1985, ApJ, 294, 533 Cliffe, J. A., Frank, A., Livio, M., & Jones, T. W. 1995, ApJ, 447,
- L49
- Corradi, R. L. M., Guerrero, M. A., Manchado, A., & Mampaso,
- A. 1996, New Astr, 2, 461 de Freitas Pacheco, J. A., Maciel, W. J., & Costa, R. D. D. 1992,
- de Freitas Pacheco, J. A., Maciel, W. J., & Costa, R. D. D. 198, A&A, 261, 579
   Dopita, M. A. 1997, ApJ, 485, L41
   Durand, S., Acker, A., & Zijlstra, A. 1998, A&AS, 132, 13
   Fernández, R., Monteiro, H., & Schwarz, H. E. 2004, ApJ, 603,
- García-Arredondo, F., & Frank, A. 2004, ApJ, 600, 992
- García-Segura, G., & López, J. A. 2000, ApJ, 544, 336

- Gonçalves, D.R., Corradi, R.L.M., & Mampaso, A. 2001, ApJ, 547, 302
- <sup>547</sup>, 302
  Gruendl, R. A., Chu, Y.-H., Dunne, B. C., & Points, S. D. 2000, AJ, 120, 2670
  Guerrero, M.A., Medina, J.J., Luridiana, V., Miranda, L.F., Riera, A., & Velázquez, P.F. 2008, in preparation
  Guerrero, M. A., Miranda, L. F., & Chu, Y.-H. 2004, Asymmetrical Planetary Nebulae III: Winds, Structure and the Thunderbird, 313, 30
  Hoiion, A. B. Balick, B. Terzian, Y. & Perinotto, M. 1997, ApJ

- Hajian, A. R., Balick, B., Terzian, Y., & Perinotto, M. 1997, ApJ,
- 487, 304

- 481, 304 Hartigan, P., Raymond, J. & Hartmann, L. 1987, ApJ, 316, 323 Hyung, S., Aller, L. H., & Feibelman, W. A. 1999, ApJ, 525, 294 Johnson, M. D., Levitt, J. S., Henry, R. B. C., & Kwitter, K. B. 2006, Planetary Nebulae in our Galaxy and Beyond, 234, 439 Kwok, S., Purton, C. R., & Fitzgerald, P. M. 1978, ApJ, 219,
- L125 Lee, C.-F., & Sahai, R. 2003, ApJ, 586, 319
- McKeith, C. D., García-López, R. J., Rebolo, R., Barnett, E. W., Beckman, J. E., Martín, E. L., & Trapero, J. 1993, A&A, 273, 331
- Medina, J.J., Guerrero, M.A., Luridiana, V., Miranda, L.F., Riera, A., & Velázque, P.F. 2007, proceedings of the Asymmetrical Planetary Nebulae IV Conference, eds. R.L.M.
- Corradi, A. Manchado and N. Soker, in press Mendoza, C. 1983, in Planetary Nebulae, IAU Symp., 103, 143 Miranda, L. F., Guerrero, M. A., & Torrelles, J. M. 1999, AJ,
- 117, 1421
- Miranda, L. F., & Solf, J. 1992, A&A, 260, 397
- Miranda, L. F., & Joh, J. 1922, A&A, 200, 591
   Miranda, L. F., Vázquez, R., Corradi, R.L.M., Guerrero, M. A., López, J.A., & Torrelles, J. M. 1999, ApJ, 520, 714
   O'Dell, C. R., Balick, B., Hajian, A. R., Henney, W. J., & Burkert, A. 2002, AJ, 123, 3329

- Patriarchi, P., & Perinotto, M. 1991, A&AS, 91, 325
  Peimbert, M. 1978, IAU Symp. 76: Planetary Nebulae, 76, 215
  Perinotto, M., Patriarchi, P., Balick, B., & Corradi, R. L. M. 2004, A&A, 422, 963
- Raga, A. C., Binette, L., Canto, J., & Calvet, N. 1990, ApJ, 364, 601

- Raga, A.C. & Böhm, K.-H. 1985, ApJS, 58, 201
  Raga, A.C. & Böhm, K.-H. 1986, ApJ, 308, 829
  Raga, A.C., de Gouveia Dal Pino, E.M., Noriega-Crespo, A., Mininni, P.D., & Velázquez, P.F. 2002, A&A, 392, 267
  Raga, A.C., Navarro-González, R., & Villagran-Muniz, M. 2000, Porieta Maviena da Astr. y Astrof. 36, 67
- Raga, A.C., Navarro-Gonzalez, R., & Vinagrah-Multiz, M. 2000, Revista Mexicana de Astr. y Astrof., 36, 67
  Raga, A.C., Riera, A., Mellema, G., Esquivel, A. & Velázquez, P.F. 2007, A&A(submitted)
  Riera, A. & Raga, A.C. 2007, proceedings of the Asymmetrical Planetary Nebulae IV Conference, eds. R.L.M. Corradi, A.
- Manchado and N. Soker, in press Rijkhorst, E.-J., Mellema, G., & Icke, V. 2005, A&A, 444, 849
- Sahai, R. 2000, ApJ, 537, L43
   Savage, B.D., & Mathis, J.S. 1979, ARA&A, 17, 23
   Schwarz, H. E. 1993, Mass Loss on the AGB and Beyond, Second ESO/CTIO Workshop, eds. H. E. Schwarz (ESO; Garching), 202 223
- Soker, N., & Bisker, G. 2006, MNRAS, 369, 1115 Stanghellini, L., Corradi, R. L. M., & Schwarz, H. E. 1993, A&A, 279, 521
- <sup>10</sup>, <sup>10</sup>,