arXiv:0804.0544v1 [cond-mat.other] 3 Apr 2008

Oscillations and interactions of dark and dark-bright solitons in Bose-Einstein condensates

C. Becker,¹ S. Stellmer,¹ P. Soltan-Panahi,¹ S. Dörscher,¹ M. Baumert,¹

E.-M. Richter,¹ J. Kronjäger,¹ K. Bongs,² and K. Sengstock¹

¹Institut für Laserphysik, Universität Hamburg, Luruper Chaussee 149, D-22761 Hamburg, Germany.

²MUARC, School of Physics and Astronomy, University of Birmingham, Edgebaston, Birmingham B15 2TT, UK

(Dated: October 23, 2018)

Solitons are among the most distinguishing fundamental excitations in a wide range of non-linear systems such as water in narrow channels, high speed optical communication, molecular biology and astrophysics. Stabilized by a balance between spreading and focusing, solitons are wavepackets, which share some exceptional generic features like form-stability and particle-like properties. Ultracold quantum gases represent very pure and well-controlled non-linear systems, therefore offering unique possibilities to study soliton dynamics. Here we report on the first observation of long-lived dark and dark-bright solitons with lifetimes of up to several seconds as well as their dynamics in highly stable optically trapped ⁸⁷Rb Bose-Einstein condensates. In particular, our detailed studies of dark and dark-bright soliton oscillations reveal the particle-like nature of these collective excitations for the first time. In addition, we discuss the collision between these two types of solitary excitations in Bose-Einstein condensates.

PACS numbers: 03.75.-b,03.75.Lm,05.45.Yv,

The dynamics of non-linear systems plays an essential role in nature, ranging from strong non-linear interactions of elementary particles to non-linear wave phenomena in oceanography and meteorology. A special class of non-linear phenomena are solitons with interesting particle and wave-like behaviour. Reaching back to the observation of "waves of translation" in a narrow water channel by Scott-Russell in 1834 [1], solitons are nowadays recognized to appear in various systems as different as astrophysics, molecular biology and non-linear optics [2]. They are characterized as localized solitary wavepackets that maintain their shape and amplitude caused by a self-stabilization against dispersion via a non-linear interaction. While an early theoretical explanation of this non-dispersive wave phenomenon was given by Korteweg and de Vries in the late 19th century it was not before 1965 that numerical simulations of Zabusky and Kruskal theoretically proved that these solitary waves preserve their identity in collisions [3, 4]. This revelation led to the term "soliton" for this type of collective excitation.

Nowadays solitons are a very active field of research in many areas of science. In the field of non-linear optics they attract enormous attention due to applications in fast data transfer.

Bose-Einstein condensates (BEC) of weakly interacting atoms offer fascinating possibilities for the study of nonlinear phenomena, as they are very pure samples of ultracold gases building up an effective macroscopic wave function of up to mm size. Non-linear effects like collective excitations [5], four-wave mixing [6] and vortices [7, 8] have been studied, to name only a few examples. The existence and some fundamental properties of solitons have been deduced from few experiments employing ultra-cold quantum gases. Bright solitons, characterized as non-spreading matter-wave packets, have been observed in BEC with attractive interaction [9, 10, 11] where they represent the ground state of the system. In a repulsively interacting condensate confined in a periodic potential, bright gap solitons have been realized [12, 13] by modelling a suitable anomalous dispersion.

BEC with repulsive interactions allow for dark soliton solutions, characterized by a notch in the density distribution. In contrast to bright solitons, dark solitons are truly excited states with energies greater than the underlying BEC ground state. Dark solitons have been generated in few pioneering experiments [14, 15, 16] boosting an immense theoretical interest in these non-linear structures in BEC. Dynamical [16, 17, 18, 19, 20, 21, 22, 23] and thermodynamical [24, 25, 26] instabilities as well as collisional properties [27, 28] have been analyzed theoretically in great detail. Moreover, the existence of bright solitons stabilized by the presence of dark solitons in another quantum state in repulsive BEC has been proposed [22] and confirmed in a proof-of-principle experiment [16]. The occurrence of undamped oscillations of solitons in axially harmonic traps comparable to a single particle with a large negative mass has been predicted by mean field theory [22, 25] and supported by numerical simulations [24] for dark solitons and appears as one of the paradigms of soliton physics in BEC as it clearly demonstrates the particle character of the soliton. Limited by very short lifetimes in previous experiments however, oscillations of dark solitons have not been observed vet.

In this paper, we show that very long-lived dark solitons can be generated in BEC, facilitating detailed studies of soliton oscillations as well as the creation of dark-bright solitons by filling the dark soliton with atoms in another hyperfine state. In addition the reflection of a dark soliton off a filled soliton has been observed and is presented. In the following we give a brief introduction to the description of solitons in BEC and characteristic properties of soliton dynamics. Close to absolute zero temperature, where thermal fluctuations can be neglected to first order, the condensate is well described within the framework of the non-linear Gross-Pitaevskii equation (GPE) [29], which is known to support soliton solutions as it is closely related to the cubic non-linear equation vastly employed in non-linear optics to describe solitary wave propagation in optical fibers [2]

$$i\hbar\dot{\psi}(z,t) = -\frac{\hbar^2}{2m}\psi''(z,t) + \left[V_{ext}(z) + g |\psi(z,t)|^2\right]\psi(z,t).$$
(1)

Here ψ denotes the condensate wavefunction, $g = 2\hbar\omega_{\perp}a$ is a measure of the non-linear atomic interaction in quasi-1D geometries with strong transverse confinement. g is determined by the s-wave scattering length a in quasi-1D and the transverse trapping frequency ω_{\perp} . V_{ext} describes a confining external potential. A dark soliton solution to the GPE of a homogeneous BEC describing a density notch at position q propagating along z with a velocity \dot{q} can be written as [30]

$$\psi_D(z,t) = \sqrt{n_0} \left\{ i \frac{\dot{q}}{\bar{c}_s} + \sqrt{1 - \frac{\dot{q}^2}{\bar{c}_s^2}} \tanh\left[\kappa \left(z - q(t)\right)\right] \right\} \times e^{-ign_0 t/\hbar},$$
(2)

where the speed of sound in a quasi-1D condensate is given by $\bar{c}_s = \sqrt{n_0 g/2m}$. n_0 is the peak density of the condensate. The inverse size of the soliton κ is determined by the healing length $\bar{\xi} = \hbar/m\bar{c}_s$ and the soliton speed \dot{q} through $\kappa = \bar{\xi}^{-1} \times \sqrt{1 - (\dot{q}/\bar{c}_s)^2}$. Note that in a quasi-1D condensate, the averaging of the density over the radial degrees of freedom effectively changes the speed of sound to $\bar{c}_s = c_s/\sqrt{2}$ and the healing length to $\bar{\xi} = \sqrt{2}\xi$ as compared to their 3D values c_s and ξ respectively. The phase and density distributions of a dark soliton are schematically shown in Fig.1b. As depicted, the phase only shows significant changes in the vicinity of the nodal plane of the soliton and is constant otherwise. Crossing the nodal plane of the soliton, the wavefunction accumulates a specific phase slip between 0 and π depending on the depth and speed of the soliton related by $n_s/n_0 = 1 - (\dot{q}/\bar{c}_s)^2 = \sin^2(\phi/2)$ where n_s denotes the missing density at the position of the soliton. A phase jump of $\Delta \phi = \pi$ corresponds to a fully modulated soliton with zero velocity representing the only time independent soliton solution of the GPE. As the phase difference diminishes the soliton velocity grows while it gets shallower and wider ultimately vanishing at the speed of sound. The preceeding considerations have led to the idea and experimental realization of creating dark solitons in BEC by optically imprinting a phase gradient of approximately π over a spatial region not larger than the healing length [14, 15, 31].

While solitons in quasi one dimensional BEC are dynamically stable [18, 25], experiments [15, 16] and intensive theoretical studies suggest that in less constrained

geometries, where the condition $\gamma = n_0 g / \hbar \omega_{\perp} \ll 1$ is not perfectly met, the growth of dynamically unstable modes will lead to a transfer of kinetic energy of the soliton to radial excitation modes of the condensate, mediated by the atomic interaction and resulting in a bending of the soliton plane [15], which may ultimately decay into vortex pairs as reported in Ref. [16]. Since the energy of a dark soliton is always greater than the energy of the ground state condensate it is thermodynamically unstable in any case and shows fast decay even at reasonable low temperatures [24, 26, 32] as observed in experiment [14, 15]. The dissipation accelerates the soliton according to its negative kinetic energy until it vanishes and smoothly transforms to the BEC ground state as it approaches the speed of sound [25]. This interesting aspect can be interpreted as an accelerating instability [22] and implies that a negative mass can be assigned to a dark soliton. Lifetimes on the order of 10 ms have been reported preventing the observation of more complex soliton physics like oscillations or collisions.

We have developed a reliable, robust method to produce elongated ⁸⁷Rb-BEC at extremely low temperatures in an optical trapping potential overcoming former technical limitations. We produce a BEC composed of $5 \times 10^4 \, {}^{87}\text{Rb}$ atoms in the $5^2 S_{1/2}$, F = 1, $m_F = -1$ state in an optical dipole trap with trapping frequencies $\omega_z = 2\pi \times 5.9 \,\text{Hz}$, $\omega_{\perp}^{\text{ver}} = 2\pi \times 85 \,\text{Hz}$ and $\omega_{\perp}^{\text{hor}} = 2\pi \times 133 \,\text{Hz}$ with no discernable thermal fraction. Trap frequencies have been cross-checked by the measurement of various collective oscillations. Typical atomic peak densities are $5.8 \times 10^{13} \,\text{cm}^{-3}$ implying a speed of sound of $\bar{c}_s = 1.0 \,\text{mm/s}$. The chemical potential is on the order of 20 nK.

Ultra-stable laboratory conditions ensure an exceptional reproducibility enabling us to record time series of soliton dynamics with unprecedented precision. The low trap depth guarantees a slight but constant evaporative cooling, so that no heating can be detected for time scales as large as the lifetime of the condensate, which is greater than 10s. Solitons are produced by optically imprinting a phase gradient as shown in Fig. 1a: a part of the condensate is exposed to the dipole potential $U_{\rm dip}$ of a laser beam detuned by some tens of GHz from atomic resonance. We image an optical mask pattern onto the BEC with diffraction-limited optical resolution of better than $2\,\mu m$. This results in a phase evolution of the masked relative to the unmasked part of the condensate of $\Delta \phi = U_{\rm dip} t / (i\hbar)$. The pattern is generated by a spatial light modulator (SLM) with an effective pixel size of $0.8 \,\mu\text{m}$ allowing for almost arbitrary optical potentials [33]. To imprint a phase slip of order π , we choose a pulse time $t_{\pi} = 40 \,\mu s$, much smaller than the correlation time $\tau_{\rm corr} = \bar{\xi}/\bar{c}_s = 700 \,\mu {\rm s}$ for our experimental parameters to avoid a simultaneous disturbance of the atomic density. This phase gradient leads to a local superfluid velocity of the condensate according to $v_{SF} = \hbar/m\partial_z \phi$ which can also be interpreted as a local potential gradient

transferring momentum to the BEC, thus assisting the formation of a density minimum [14]. Since a dark soliton can be regarded as a hole rather than a particle it moves in the direction opposite to the superfluid flow of the condensate. The appropriate equation of motion for small velocities \dot{q} reads $M_s \ddot{q}(t) = -1/2 \partial_z V(z)$ where M_s is the negative mass of the soliton. This implies a soliton oscillation frequency of $\omega = \omega_z/\sqrt{2}$ for harmonic confinement [22, 25].

Fig. 2a shows the time evolution of a dark soliton created by the aforementioned phase imprinting method. Absorption images were taken after a time-of-flight of 11.5 ms to allow the condensate and soliton to expand since the soliton size $l_s \approx \bar{\xi} \approx 0.8 \,\mu\text{m}$ in the trap is beyond optical resolution. The soliton clearly propagates axially along the condensate with an initial velocity of $\dot{q} = 0.56 \,\mathrm{mm/s} = 0.56 \,\bar{c}_s$ indicating a relative soliton depth of 0.68. We were able to detect nearly pure dark solitons after times as long as 2.8 s in single experimental realizations (see Fig. 1e), surpassing lifetimes of dark solitons in any former experimental realization by more than a factor of 200. Fluctuations in the soliton position due to small preparation errors however prevent the observation of soliton oscillations for evolution times $\tau_{\rm evol} \gg 250 \, {\rm ms.}$ The extraordinary long lifetimes facilitate the first observation of an oscillation of a dark soliton in a trapped BEC. An oscillation period of $\Omega = 2\pi \times (3.8 \pm 0.1) \,\mathrm{Hz}$ has been recorded and could be followed for more than one period. In contrast to the theoretical prediction of $\omega_z/\sqrt{2}\,=\,2\pi\,\times\,4.2\,{\rm Hz}$ for a dark soliton in an axially harmonic trap the observed period indicates that the harmonic approximation for the trapping potential starts to break down. Caused by the shallowness of our dipole trap the atoms rather experience a Gaussian potential, which is less steep than harmonic leading to a larger amplitude-dependent oscillation period for the soliton. We have calculated the oscillation frequency in a Gaussian potential created by a laser beam with a waist of $125\,\mu\mathrm{m}$ with the observed soliton amplitude of $Z_s = 33 \,\mu \text{m}$ and find an oscillation frequency of 4.0 Hz. This is in good agreement with our experimental data. Furthermore, the observed amplitude allows for a consistency check of the soliton depth. At the turning point of the soliton motion Z_s the constant soliton depth equals the Thomas-Fermi density $n_{TF}(Z_s)$ of the condensate and interrupts the superfluid flow of atoms. At this point the soliton starts to move in the opposite direction. Given the measured initial speed of the soliton and the observed density distribution of the condensate Z_s can be calculated to be 36 μ m and is in very good agreement with the measured value.

Another feature extracted from Fig. 2a is a density wave that travels in the opposite direction at a velocity equal to the speed of sound. The occurrance of such a density wave has been investigated theoretically and experimentally [14] and has been attributed to the method of soliton generation via phase imprinting while leaving the instantaneous density distribution unchanged. The density waves die out after approximately 50 ms leaving a flat BEC with only one soliton excitation.

Calculating the dimensionality parameter $\gamma := n_0 g/\hbar \omega_{\perp} = 3.7$ and comparing this value to the critical ratio γ_c given by Muryshev *et al.* [26] we find our soliton to be right on the edge of the region of dynamical stability. This is confirmed regarding the observed soliton lifetimes.

We have performed numerical simulations of the GPE showing that the phase imprinting method cannot create single perfect dark solitons but always creates density waves that carry away part of the imprinted phase gradient. Moreover the occurrence of a second small soliton can be extracted from the simulations as shown in Fig. 2b.

The crucial feature to the observed long lifetimes of dark solitons seems to be the very low temperature of our samples. The critical temperature for Bose-Einstein condensation for our experimental parameters is (67 ± 5) nK. Estimating that a thermal fraction of at least 10% could have been detected in absorbtion imaging –which was not the case– an upper limit for the temperature of $T \leq 0.5 T_c = 30$ nK can be given which is on the order of the chemical potential μ . We assume a significantly smaller temperature, since temperatures of $T \approx 0.2 T_c$ would already considerably limit the solitons lifetime [24], which has not been observed in our experiment.

Despite the interesting physics that can be investigated using dark solitons, so called dark-bright solitons appearing in multi-component BEC show even more fascinating physical properties, such as enhanced dynamical stability and the possibility of bright-component particle exchange in soliton collisions. A dark-bright soliton is basically a dark soliton filled with atoms of a different species or in another internal state of an atomic matter wave. A dark-bright soliton can be generated in a ⁸⁷Rb BEC by imprinting a dark soliton in state $|F=1, m_F=0\rangle$ and filling the density dip with atoms in state $|F = 2, m_F = 0\rangle$ [34, 35] leading to the density distribution depicted in Fig. 3b. While dark solitons are unstable to transverse excitations with wavelengths greater than their extension $l_s \approx \bar{\xi}$ large dark-bright solitons are expected to overcome this restriction since their size can be much larger than ξ when the number of atoms in the other hyperfine state becomes very large. Dark-bright solitons should therefore be robust in traps geometries, which are not truly 1D. We have employed a method to simultaneously imprint the phase gradient and transfer atoms to the other hyperfine state via a coherent Raman pulse technique using a laser system phase-locked on the two-photon hyperfine resonance $|F=1, m_F=0\rangle \rightarrow |F=2, m_F=0\rangle$ (see Fig. 3a). Performing a 2π pulse of duration 40 μ s on one side of the condensate leaves the population effectively unchanged, but introduces a phase difference of π compared to the unperturbed part of the condensate. In a small region around the edge of the mask $l \approx \xi$, a transfer of the population to the $|F = 2, m_F = 0\rangle$ state occurs (Fig. 3b).

By employing a step-like intensity pattern rather than a simple edge it is possible to vary the number of atoms transferred to the other hyperfine state by changing the width of the intermediate step. The mask pattern used in the experiment described here resulted in a bright component population $N_B = 0.08 N_{\text{tot}}$, where $N_{\rm tot}$ is the total number of atoms. A time series of the propagation of such a dark-bright soliton is shown in Fig. 3c. After a short time of flight of 9 ms the atoms are first exposed to a light pulse resonant only with $|F=2\rangle$. After another 2 ms the $|F=1\rangle$ atoms are subsequently imaged. The dynamics of the dark-bright soliton could be followed for more than 2s as seen in Fig. 3d. We observe an oscillation with a frequency of $\Omega_{\rm db} = 2\pi \times (0.90 \pm 0.02) \,\mathrm{Hz} = 0.24 \times \Omega$ much smaller than the frequency of the corresponding dark soliton. An expression for the oscillation frequency can be given employing the equation of motion for very strongly populated dark-bright solitons [35] and leads to

$$\Omega_{\rm db} = \Omega \,\alpha_{z_{\rm max}} \frac{2N_{\rm tot}\,\bar{\xi}}{N_{\rm b}\,R_z}.\tag{3}$$

where R_z denotes the radius of the BEC along the axial direction and $\alpha_{z_{\text{max}}}$ is an amplitude-dependent numerical factor which takes into account, that the total potential experienced by the bright component depends on the inhomogeneous density of the dark component. For the observed values of $N_{\rm b}$, R_z and $N_{\rm tot}$ we calculate an oscillation frequency of 1.27 Hz which is in very good agreement with the observed value.

Another spectacular feature that can be extracted from this measurement is the interaction of a dark soliton with the much slower dark-bright soliton. Owing to the method of initial state preparation, an extra dark soliton is always generated in addition to the dark-bright soliton. As shown in Fig. 4 the dark soliton propagates in the opposite direction as compared to the dark-bright one and oscillates back with the same frequency as a dark soliton in an unperturbed experiment. After 120 ms it thus approaches the position of the dark-bright soliton which has only moved very little due to its much smaller oscillation frequency. The dark soliton is reflected off the dark-bright one comparable to a hard-wall reflection and moves back. To our knowledge this is the first observation of collisions of different types of matter wave solitons. In conclusion we have realized long-lived solitons in ⁸⁷Rb BEC and observed soliton oscillations for the first time. Via a combination of a local Raman transfer and phase imprinting method we could realize two-component solitary excitations called dark-bright solitons which clearly exhibit very slow oscillatory dynamics in a trapped BEC. As a first striking example for soliton interaction the reflection of a dark soliton bouncing off a filled soliton could be observed. These experiments pave the way for further studies on solitons and soliton dynamics in ultracold quantum gases.

Methods

Creation of solitons

We create Bose-Einstein condensates of ⁸⁷Rb atoms via trapping of up to 5×10^9 atoms in a 3D magnetooptical trap (MOT), sub-doppler cooling of these atoms and subsequently transferring them into a magnetic trap. We evaporatively cool the atoms slightly above the critical temperature T_c for Bose-Einstein condensation within 20 s. Afterwards we superimpose a crossed dipole trap realized by a Nd:YAG laser beam focused to a waist of $35 \,\mu\text{m}$ and a perpendicular Ti:Sa laser beam (830 nm) focused to a waist of $125 \,\mu\text{m}$. The atoms are loaded in this dipole trap and further cooled evaporatively by smoothly lowering the optical power of the dipole trap beams until we end up with an almost pure BEC of $5 - 10 \times 10^4$ atoms. We reduce the dipole trap power as much as possible in order to ensure smallest temperatures of the BEC. The trapping frequencies for this configuration have been determined by several independent approaches and read $2\pi \times (6.3, 85, 133)$ rad s⁻¹. At this stage the condensate consists of atoms in the $|F = 1, m_F = -1\rangle$ state and can be transferred to any other state or superposition of states via rf- or microwave-pulse or -sweep techniques. The state preparation is carried out at a sufficiently large magnetic offset field to avoid undesired spin mixing dynamics [36]. Moreover, the creation of darkbright solitons demands a spatially selective transfer to the $|F=2, m_F=0\rangle$ state which is accomplished by the use of a phase-locked Raman laser system with a relative phase error of not more than 0.44 rad. The optical transfer and phase imprinting is achieved by imaging a computer-generated pattern displayed on a spatial light modulator with a pixel size of 8 μ m onto the BEC with an optical resolution of better than $2\,\mu m$. This is achieved via a high-quality imaging optics with a magnification of 1/10. This optics is also used for the detection of BEC then yielding a magnification of 10. After creation of BEC in the optical dipole trap and the application of the phase imprinting light pattern via the SLM for a duration of $40 \,\mu s$, we allow the BEC to evolve in the trap for a variable time τ_{evol} . Subsequently, we switch off the optical trapping potential within $1 \,\mu s$. In the experiments presented here we take an absorption image of the expanded atomic cloud after a time-of-flight of 11 ms. Note that this is a destructive detection technique. For the measurements presented here, each data point therefore corresponds to a new realization of BEC, phase imprinting, evolution time and detection.

Determination of soliton parameters

We have determined soliton parameters such as position, width and amplitude from 2D-fits to the absorption images. The employed function consists of a Thomas-Fermi like density distribution for the BEC modulated with individual solitons basically given by the square of Eqn. 2. The bright component has been fitted employing a function derived from the wavefunction of the bright component of the dark-bright soliton [35]

$$\psi_B(z(t)) = \sqrt{\frac{N_B \kappa}{2}} \operatorname{sech}\{\kappa(x - q(t))\}.$$
 (4)

- J. Scott-Russell. Report on Waves. Proc. Roy. Soc. Edinburgh, page 319, 1849.
- [2] Y. S. Kivshar and B. Luther-Davies. Dark optical solitons: physics and applications. *Physics Reports*, **298**:81– 197, 1998.
- [3] N. J. Zabusky and M. D. Kruskal. Interaction Of "Solitons" In A Collisionless Plasma And The Recurrence Of Initial States. *Phys. Rev. Lett.*, **15**(6):240, 1967.
- [4] N.J. Zabusky. Soliton and bound states of the time-independent schrdinger equation. *Phys. Rev.*, 168(1):124, 1968.
- [5] M. O. Mewes et al. Collective Excitations of a Bose-Einstein Condensate in a Magnetic Trap. *Phys. Rev. Lett.*, **77**:988, 1996.
- [6] L. Deng et al. Four-wave mixing with matter waves. *Nature*, **398**:218, 1999.
- [7] M. R. Matthews et al. Vortices in a Bose-Einstein Condensate. *Phys. Rev. Lett.*, 83(13):2498–2501, 1999.
- [8] K. W. Madison, F. Chevy, W. Wohlleben, and J. Dalibard. Vortex Formation in a Stirred Bose-Einstein Condensate. *Phys. Rev. Lett.*, 84:806, 2000.
- [9] K.E. Strecker, G.B. Partridge, A.G. Truscott, and R.G. Hulet. Formation and propagation of matter-wave soliton trains. *Nature*, 417:149, 2002.
- [10] L. Khaykovich et al. Formation of a matter-wave bright soliton. *Science*, **296**:1290, 2002.
- [11] S.L. Cornish, S.T. Thompson, and C.E. Wieman. Formation of Bright Matter-Wave Solitons during the Collapse of Attractive Bose-Einstein Condensates. *Phys. Rev. Lett*, **96**:170401, 2006.
- [12] B. Eiermann et al. Dispersion Managment for Atomic Matter Waves. Phys. Rev. Lett., 91:060402, 2003.
- [13] B. Eiermann et al. Bright Bose-Einstein Gap Solitons of Atoms with Repulsive Interaction. *Phys. Rev. Lett.*, 92:230401, 2004.
- [14] S. Burger et al. Dark Solitons in Bose-Einstein Condensates. Phys. Rev. Lett., 83(25):5198–5201, 1999.
- [15] J. Denschlag et al. Generating solitons by phase engineering of a bose-einstein condensate. *Science*, 287:97, 2000.
- [16] B. Anderson et al. Watching Dark Solitons Decay into Vortex Rings in a Bose-Einstein Condensate. *Phys. Rev. Lett.*, 86(14):2926–2929, 2001.
- [17] W. P. Reinhardt and C. W. Clark. Soliton dynamics in the collisions of Bose-Einstein condensates: an analouge of the Josephson effect. J. Phys. B, 30:L785–L789, 1997.
- [18] B. Jackson, G. M. Kavoulakis, and C. J. Pethick. Solitary waves in clouds of Bose-Einstein condensed atoms. *Phys. Rev. A*, 58(3):2417–2422, 1998.
- [19] D. L. Feder, M. S. Pindzola, L. A. Collins, B. I. Schneider, and C. W. Clark. Dark-soliton states of Bose-

Einstein condensates in anisotropic traps. *Phys. Rev. A*, **62**:053606, 2000.

- [20] J. Brand and W. P. Reinhardt. Solitonic vortices and the fundamental modes of the snake instability: Possibility of observation in the gaseous Bose-Einstein condenstate. *Phys. Rev. A*, 65(25):043612, 2002.
- [21] A. Muryshev and G. V. van Linden van den Heuvell, H. B.and Shlyapnikov. Stability of standing matter waves in a trap. *Phys. Rev. A*, **60**(4):R2665–R2668, 1999.
- [22] Th. Busch and J.R. Anglin. Motion of Dark Solitons in Trapped Bose-Einstein Condensates. *Phys. Rev. Lett*, 84(11):2298–2301, 2000.
- [23] G. Theocharis, P. G. Kevrekidis, M. K. Oberthaler and D. J. Frantzeskakis. Dark matter-wave solitons in the dimensionality crossover. *Phys. Rev. A*, **76**:045601, 2007.
- [24] B. Jackson, N. P. Proukakis, and C. F. Barenghi. Darksoliton dynamics in bose-einstein condensates at finite temperature. *Phys. Rev. A*, **75**(5):051601, 2007.
- [25] P. O. Fedichev, A. E. Muryshev, and G. V. Shlyapnikov. Dissipative dynamics of a kink state in a bose-condensed gas. *Phys. Rev. A*, **60**(4):3220–3224, 1999.
- [26] A. Muryshev, G. V. Shlyapnikov, W. Ertmer, K. Sengstock, and M. Lewenstein. Dynamics of Dark Solitons in Elongated Bose-Einstein Condensates. *Phys. Rev. Lett.*, 89(11):110401, 2002.
- [27] L. D. Carr, J Brand, S. Burger, and A. Sanpera. Darksoliton creation in Bose-Einstein condensates. *Phys. Rev.* A, 63:051601, 2001.
- [28] S. Burger, L. D. Carr, P. Öhberg, K. Sengstock, and A. Sanpera. Generation and interaction of solitons in Bose-Einstein condensates. *Phys. Rev. A*, **65**:043611, 2002.
- [29] L. Pitaevskii and S. Stringari. Bose-Einstein Condensation. Oxford Science Publications, Oxford, 2003.
- [30] V.E. Zakharov and A.B. Shabat. Exact theory of two-dimensional self-focusing and one-dimensional selfmodulation of waves in nonlinear media. *Soviet Physics JETP*, 34(1):62, 1972.
- [31] L. Dobrek et al. Optical generation of vortices in trapped bose-einstein condensates. *Phys. Rev. A*, **60**(5):R3381– R3384, 1999.
- [32] N.G. Parker, N. P. Proukakis, M. Leadbeater, and C.S. Adams. Soliton-Sound Interactions in Quasi-One-Dimensional Bose-Einstein Condensates. *Phys. Rev. Lett.*, **90**(22):220401, 2003.
- [33] V. Boyer et al. Dynamic Manipulation of Bose-Einstein Condensates with a Spatial Light Modulator. *Phys. Rev.* A, 73:031402, 2006.
- [34] R. Dum, J. I. Cirac, M. Lewenstein, and P. Zoller. Creation of Dark Solitons and Vortices in Bose-Einstein Condensates. *Phys. Rev. Lett.*, 80(14):2972–2975, (1998).

- [35] Th. Busch and J.R. Anglin. Dark-bright solitons in inhomogeneous bose-einstein condensates. *Phys. Rev. Lett*, 87(1):010401, 2001.
- [36] J. Kronjäger, C. Becker, P. Navez, K. Bongs, and K. Sengstock. Magnetically Tuned Spin Dynamics Resonance. *Phys. Rev. Lett.*, **97**:110404, 2006.

Acknowledgements

We thank the Deutsche Forschungsgemeinschaft DFG for funding within the Forschergruppe FOR801. K. B. thanks EPSRC for financial support in grant EP/E036473/1.

Competing financial interest

The authors declare no competing financial interests.

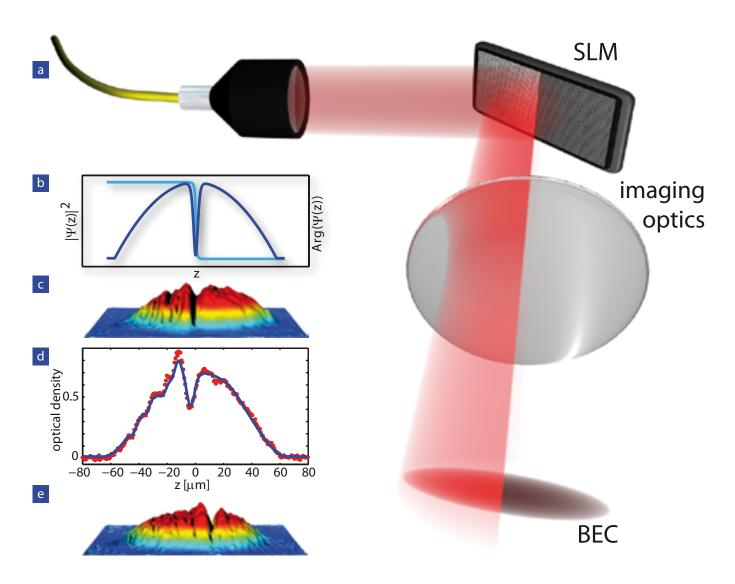


FIG. 1: Figure 1 — Principle of dark soliton generation. a Optical setup: A spatial light modulator (SLM) is used to imprint a phase step by exposing part of the condensate to a far-detuned laser beam. b Theoretical curve of a dark soliton's density $|\Psi|^2$ (—) and phase ϕ (—), as described by Eqn. 2. c A typical absorption image of the condensate, taken directly after preparation of the soliton and a subsequent free expansion of 11 ms. Optical density is color- and height-coded for better visibility. d Integrated column density (•) of the data in c together with a fit to the data (—). e Image of a soliton after an evolution time of 2.8 s.

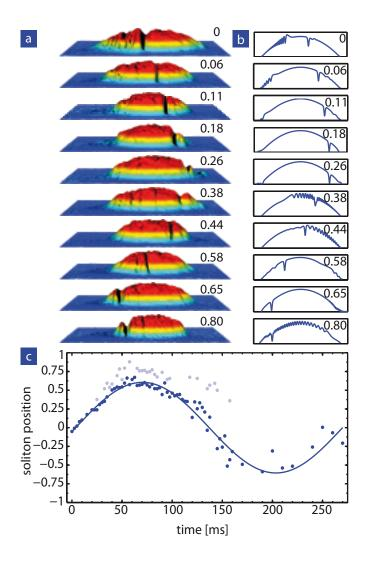


FIG. 2: Figure 2 — Dark soliton oscillations in a trapped BEC. a A set of absorption images showing the soliton position at various times after phase imprinting. The soliton propagates to the right and is reflected off the edge of the condensate after $t \approx 80$ ms. The corresponding evolution time for each image is given in units of the oscillation period T. **b** Results of a numerical calculation solving the 1D Gross-Pitaevski equation corresponding to our parameters in units of T are presented. Experimentally observed features like density modulations caused by a density wave on the left side of the condensate as well as the development of a tiny second soliton are reproduced. c Axial positions of the soliton (•) with respect to the center of mass and normalized to the width of the condensate. The oscillation frequency is $\Omega = 2\pi \times (3.8 \pm 0.1)$ Hz. The positition of a second tiny soliton (•) as well as a sinusoidal fit (—) to the position of the soliton are shown. Each data point was obtained from a different experimental run. The scatter is due to small fluctuations in the preparation process. Errors in extracting the solitons position from the individual images are typically less than 0.02 and therefore not plotted.

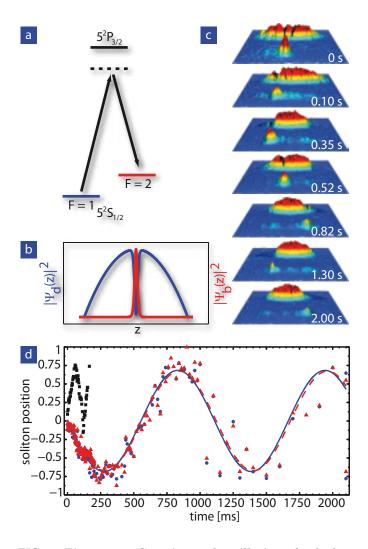


FIG. 3: Figure 3 — Creation and oscillation of a darkbright soliton. a A local population transfer in the center of the trapped BEC is achieved by a coherent two-photon Raman process between the two hyperfine states F = 1 and F = 2 leading to the generation of a dark-bright soliton (b). c A set of double exposure absorption images showing the density distributions of the two components which undergo slow oscillations in the axial direction. d Time series of the axial positions of the dark (•) and bright (\blacktriangle) component of the soliton in addition to corresponding sinusoidal fits to the position. Note that the time scale is different by almost an order of magnitude as compared to Fig. 2c. For details of the first 175 ms see Fig. 4.

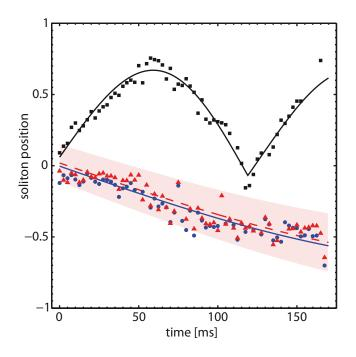


FIG. 4: Figure 4 — Collision of a dark and a darkbright soliton. A detailed plot of the first 175 ms of Figure 3 reveals the reflection of an extra dark soliton off the darkbright soliton. The axial position of the extra dark soliton (\blacksquare) is plotted together with a fit to the data (\frown). The mean e^{-2} width of the bright soliton is indicated (\frown). The reflection of the extra dark soliton is very close to that expected from a hard-wall reflection. The fit corresponds to a sine-function mirrored at the reflection time $t_r = 117$ ms.