The Connection between Gamma-Ray Bursts and Extremely Metal-Poor Stars as Nucleosynthetic Probes of the Early Universe

K. Nomoto^{1,2}, N. Tominaga¹, M. Tanaka¹, K. Maeda², and H. Umeda¹

¹Department of Astronomy, University of Tokyo, Bunkyo-ku, Tokyo 113-0033, Japan email: nomoto@astron.s.u-tokyo.ac.jp

²Institute for the Physics and Mathematics of the Universe, University of Tokyo, Kashiwa, Chiba 277-8582, Japan

Abstract

The connection between the long GRBs and Type Ic Supernovae (SNe) has revealed the interesting diversity: (i) GRB-SNe, (ii) Non-GRB Hypernovae (HNe), (iii) X-Ray Flash (XRF)-SNe, and (iv) Non-SN GRBs (or dark HNe). We show that nucleosynthetic properties found in the above diversity are connected to the variation of the abundance patterns of extremely-metal-poor (EMP) stars, such as the excess of C, Co, Zn relative to Fe. We explain such a connection in a unified manner as nucleosynthesis of hyper-aspherical (jet-induced) explosions of Pop III core-collapse SNe. We show that (1) the explosions with large energy deposition rate, $\dot{E}_{\rm dep}$, are observed as GRB-HNe and their yields can explain the abundances of normal EMP stars, and (2) the explosions with small $\dot{E}_{\rm dep}$ are observed as GRBs without bright SNe and can be responsible for the formation of the C-rich EMP (CEMP) and the hyper metal-poor (HMP) stars. We thus propose that GRB-HNe and the Non-SN GRBs (dark HNe) belong to a continuous series of BH-forming massive stellar deaths with the relativistic jets of different $\dot{E}_{\rm dep}$.

Keywords. Galaxy: halo — gamma rays: bursts — nuclear reactions, nucleosynthesis, abundances — stars: abundances — stars: Population II — supernovae: general

1. Introduction

Among the most interesting recent developments in the study of supernovae (SNe) is the establishment of the Gamma-Ray Burst (GRB)-Supernova Connection (Woosley & Bloom 2006). Three GRB-associated SNe have been observed so far: GRB 980425/SN 1998bw (Galama et al. 1998, Iwamoto et al. 1998), GRB 030329/SN 2003dh (Stanek et al. 2003, Hjorth et al. 2003), and GRB 031203/SN 2003lw (Malesani et al. 2004). They are all very energetic supernovae, whose kinetic energy E exceeds 10^{52} erg, more than 10 times the kinetic energy of normal core-collapse SNe. In the present paper, we use the term 'Hypernova (HN)' to describe such a hyper-energetic supernova with $E_{51} = E/10^{51}$ erg $\gtrsim 10$ (Fig.1; Nomoto et al. 2004, Nomoto et al. 2006). The above three SNe associated with GRBs are called "GRB-HNe".

In contrast, "non-SN GRBs" (or dark HNe) have also been discovered (GRBs 060605 and 060614) (Fynbo et al. 2006, Gal-Yam et al. 2006, Della Valle et al. 2006, Gehrels et al. 2006). Upper limits to brightness of the possible SNe are about 100 times fainter than SN 1998bw. These correspond to upper limits to the ejected ⁵⁶Ni mass of $M(^{56}\text{Ni}) \sim 10^{-3} M_{\odot}$ (see, e.g., Nomoto et al. 2007 for prediction).

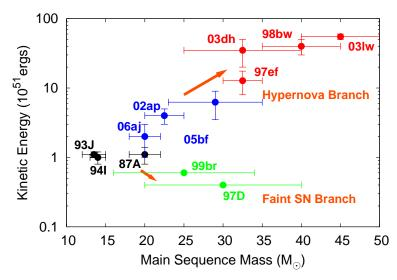


Figure 1. The kinetic explosion energy E as a function of the main sequence mass M of the progenitors for several supernovae/hypernovae. Hypernovae are the SNe with $E_{51} > 10$.

Such hypernovae and GRBs are also likely to be hyper-aspherical explosions induced by relativistic jet(s) as suggested from photometric and spectroscopic observations.

We calculate nucleosynthesis in such hyper-energetic and hyper-aspherical explosions and find that resultant abundance features show some important differences from normal supernova explosions (e.g., Maeda et al. 2002, Maeda & Nomoto 2003, Tominaga et al. 2007, Tominaga 2007). We show that such features can explain the peculiar abundance patterns observed in the extremely metal-poor (EMP), and hyper-metal-poor (HMP) halo stars (e.g., Hill, François, & Primas 2005, Beers & Christlieb 2005). This approach would lead to identifying the First Stars in the Universe, which is one of the important challenges of the current astronomy.

2. Nucleosynthesis in Jet-Induced Explosions

We calculate hydrodynamics and nucleosynthesis of the explosions induced by relativistic jets (jet-induced explosions) (Fig. 2) (Tominaga et al. 2007, Tominaga 2007). For the $40M_{\odot}$ stars (Umeda & Nomoto 2005, Tominaga, Umeda, & Nomoto 2007), the jets are injected at a radius $R_0 \sim 900$ km (corresponding to an enclosed mass of $M_0 \sim 1.4M_{\odot}$). The most important parameter in our models is the energy deposition rate $\dot{E}_{\rm dep}$. We investigate the dependence of nucleosynthesis outcome on $\dot{E}_{\rm dep}$ for a range of $\dot{E}_{\rm dep}$, We investigate the dependence of nucleosynthesis outcome on $\dot{E}_{\rm dep}$ for a range of $\dot{E}_{\rm dep}$, $10^{51} \, {\rm erg s \, s^{-1}} = 0.3 - 1500$. The diversity of $\dot{E}_{\rm dep}$ is consistent with the wide range of the observed isotropic equivalent γ -ray energies and timescales of GRBs (Amati et al. 2006 and references therein). Variations of activities of the central engines, possibly corresponding to different rotational velocities or magnetic fields, may well produce the variation of $\dot{E}_{\rm dep}$.

The upper panel of Figure 3 shows the dependence of the ejected $M(^{56}\mathrm{Ni})$ on \dot{E}_{dep} . Generally, higher \dot{E}_{dep} leads to the synthesis of larger $M(^{56}\mathrm{Ni})$ in explosive nucleosynthesis because of higher post-shock densities and temperatures (e.g., Maeda & Nomoto 2003, Nagataki et al. 2006). If $\dot{E}_{\mathrm{dep},51} \gtrsim 60$, we obtain $M(^{56}\mathrm{Ni}) \gtrsim 0.1 M_{\odot}$, which is consistent with the brightness of GRB-HNe. Some C+O core materials are ejected along the jet-direction, but a large amount of materials along the equatorial plane fall back (Fig. 2).

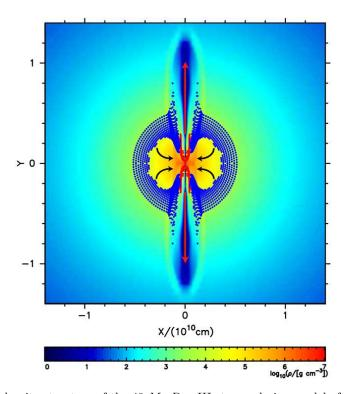


Figure 2. The density structure of the $40~M_{\odot}$ Pop III star explosion model of $\dot{E}_{\rm dep,51}=15$ at 1 sec after the start of the jet injection. The jets penetrate the stellar mantle (red arrows) and material falls on the plane perpendicular to the jets (black arrows). The dots represent ejected Lagrangian elements dominated by Fe (56 Ni, red) and by O (blue).

For $\dot{E}_{\rm dep,51} \gtrsim 60$, the remnant mass is initially $M_{\rm rem}^{\rm start} \sim 1.5 M_{\odot}$ and grows as materials are accreted from the equatorial plane (Fig. 2). The final BH mass is generally larger for smaller $\dot{E}_{\rm dep}$. The final BH masses range from $M_{\rm BH}=10.8 M_{\odot}$ for $\dot{E}_{\rm dep,51}=60$ to $M_{\rm BH}=5.5 M_{\odot}$ for $\dot{E}_{\rm dep,51}=1500$, which are consistent with the observed masses of stellar-mass BHs (Bailyn *et al.* 1998). The model with $\dot{E}_{\rm dep,51}=300$ synthesizes $M(^{56}{\rm Ni})\sim 0.4 M_{\odot}$ and the final mass of BH left after the explosion is $M_{\rm BH}=6.4 M_{\odot}$.

For low energy deposition rates ($\dot{E}_{\rm dep,51} < 3$), in contrast, the ejected $^{56}\rm Ni$ masses ($M(^{56}\rm Ni) < 10^{-3} M_{\odot}$) are smaller than the upper limits for GRBs 060505 and 060614.

If the explosion is viewed from the jet direction, we would observe GRB without SN re-brightening. This may be the situation for GRBs 060505 and 060614. In particular, for $\dot{E}_{\rm dep,51} < 1.5$, ⁵⁶Ni cannot be synthesized explosively and the jet component of the Fepeak elements dominates the total yields (Fig. 4). The models eject very little $M(^{56}{\rm Ni})$ ($\sim 10^{-6}M_{\odot}$).

For intermediate energy deposition rates (3 $\lesssim \dot{E}_{\rm dep,51} <$ 60), the explosions eject $10^{-3} M_{\odot} \lesssim M(^{56} \rm Ni) < 0.1 M_{\odot}$ and the final BH masses are $10.8 M_{\odot} \lesssim M_{\rm BH} < 15.1 M_{\odot}$. The resulting SN is faint $(M(^{56} \rm Ni) < 0.01 M_{\odot})$ or sub-luminous $(0.01 M_{\odot} \lesssim M(^{56} \rm Ni) < 0.1 M_{\odot})$.

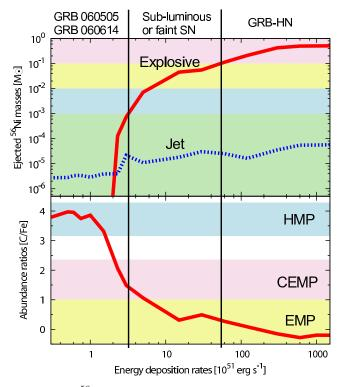


Figure 3. Upper: the ejected ⁵⁶Ni mass (red: explosive nucleosynthesis products, blue: the jet contribution) as a function of the energy deposition rate. The background color shows the corresponding SNe (red: GRB-HNe, yellow: sub-luminous SNe, blue: faint SNe, green: GRBs 060505 and 060614). Vertical lines divide the resulting SNe according to their brightness. Lower: the dependence of abundance ratio [C/Fe] on the energy deposition rate. The background color shows the corresponding metal-poor stars (yellow: EMP, red: CEMP, blue: HMP stars).

3. Abundance Patterns of Extremely Metal-Poor Stars

Table 1 summarizes the abundance features of various EMP stars. In addition to HMP stars, we focus on the recently discovered first Ultra Metal-Poor (UMP) star (Norris *et al.* 2007) and the very peculiar Si-poor star (Cohen *et al.* 2007). Many of these EMP stars have high [Co/Fe], suggesting the HN-connection.

3.1. C-rich Metal-Poor Stars (CEMP)

The lower panel of Figure 3 shows the dependence of the abundance ratio [C/Fe] on $\dot{E}_{\rm dep}$. Lower $\dot{E}_{\rm dep}$ yields larger $M_{\rm BH}$ and thus larger [C/Fe], because the infall decreases the amount of inner core material (Fe) relative to that of outer material (C) (see also Maeda & Nomoto 2003). As in the case of $M(^{56}{\rm Ni})$, [C/Fe] changes dramatically at $\dot{E}_{\rm dep,51} \sim 3$.

The abundance patterns of the EMP stars are good indicators of SN nucleosynthesis because the Galaxy was effectively unmixed at [Fe/H] < -3 (e.g., Tumlinson 2006). They are classified into three groups according to [C/Fe]:

- (1) $[C/Fe] \sim 0$, normal EMP stars (-4 < [Fe/H] < -3, e.g., Cayrel et al. 2004);
- (2) [C/Fe] \gtrsim +1, Carbon-enhanced EMP (CEMP) stars (-4 < [Fe/H] < -3, e.g., CS 22949–37, Depagne *et al.* 2002);
- (3) [C/Fe] $\sim +4$, hyper metal-poor (HMP) stars ([Fe/H] < -5, e.g., HE 0107–5240, Christlieb et al. 2002, Bessell & Christlieb 2005; HE 1327–2326, Frebel et al. 2005).

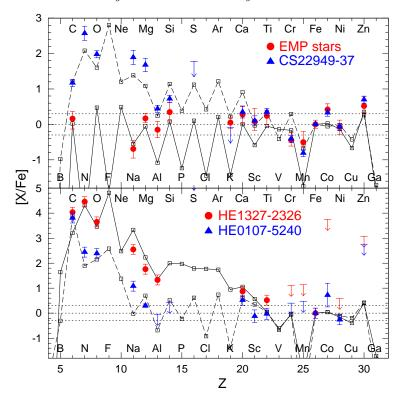


Figure 4. A comparison of the abundance patterns between the metal-poor stars and our models. Upper: typical EMP (red dots, Cayrel et al. 2004) and CEMP (blue triangles, CS 22949–37, Depagne et al. 2002) stars and models with $\dot{E}_{\rm dep,51}=120$ (solid line) and = 3.0 (dashed line). Lower: HMP stars: HE 1327–2326, (red dots, e.g., Frebel et al. 2005), and HE 0107–5240, (blue triangles, Christlieb et al. 2002, Bessell & Christlieb 2005) and models with $\dot{E}_{\rm dep,51}=1.5$ (solid line) and = 0.5 (dashed line).

Figure 4 shows that the abundance patterns of the averaged normal EMP stars, the CEMP star CS 22949–37, and the two HMP stars (HE 0107–5240 and HE 1327–2326) are well-reproduced by models with $\dot{E}_{\rm dep,51}=120,\,3.0,\,1.5,\,{\rm and}\,0.5,\,{\rm respectively}.$ The model for the normal EMP stars ejects $M(^{56}{\rm Ni})\sim0.2M_{\odot},\,{\rm i.e.},\,{\rm a}$ factor of 2 less than SN 1998bw. On the other hand, the models for the CEMP and the HMP stars eject $M(^{56}{\rm Ni})\sim8\times10^{-4}M_{\odot}$ and $4\times10^{-6}M_{\odot},\,{\rm respectively},\,{\rm which}$ are always smaller than the upper limits for GRBs 060505 and 060614. The N/C ratio in the models for CS 22949–37 and HE 1327–2326 is enhanced by partial mixing between the He and H layers during presupernova evolution (Iwamoto et al. 2005).

3.2. UMP Star HE 0557-4840 and CEMP-no Star HE 1300+0157

The abundance pattern of the first Ultra Metal-Poor (UMP) star (HE 0557–4840: Norris et al. 2007) is shown in Figure 5 and compared with the HN ($E_{51}=20$) and SN ($E_{51}=1$) models of the $25M_{\odot}$ stars. The Co/Fe ratio ([Co/Fe] \sim 0) requires a high energy explosion and the high [Sc/Ti] and [Ti/Fe] ratios require a high-entropy explosion. As shown in Figure 5 (upper), a HN model with a "low-density" modification (Tominaga et al. 2007) is in a good agreement with the abundance pattern of HE 0557–4840. The model indicates $M(^{56}{\rm Ni}) \sim 10^{-3} M_{\odot}$ being similar to faint SN models for CEMP stars. The [Cr/Fe] ratio in the model is much higher than that of HE 0557–4840.

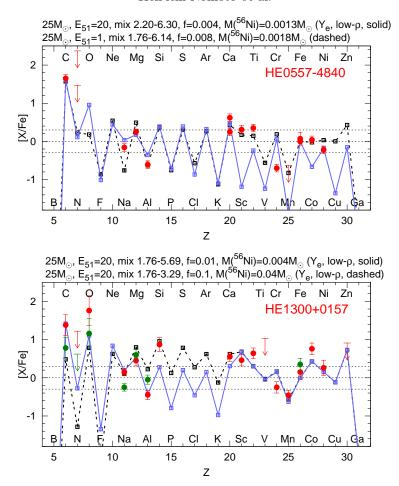


Figure 5. Comparisons of the abundance patterns between the mixing-fallback models and the UMP star $\rm HE0557-4840$ (upper: Norris *et al.* 2007), and the CEP star $\rm HE1300+0157$ (lower: Frebel *et al.* 2007).

 ${\bf Table \ 1.} \ {\bf Metal\text{-}poor \ stars.}$

Name	$[\mathrm{Fe/H}]$	Features	Reference
HE 0107-5240	-5.3	C-rich, Co-rich?, $[Mg/Fe] \sim 0$	Christlieb et al. 2002
HE $1327-2326$	-5.5	C, O, Mg-rich	Frebel et al. 2005, Aoki et al. 2006
HE 0557-4840	-4.8	C, Ca, Sc, Ti-rich, $[Co/Fe] \sim 0$	Norris et al. 2007
HE $1300+0157$	-3.9	C, Si, Ca,Sc,Ti, Co-rich	Frebel et al. 2007
HE 1424–0241	-4.0	Co,Mn-rich, Si,Ca,Cu-poor	Cohen et al. 2007
CS 22949-37	-4.0	C,N,O,Mg,Co,Zn-rich	Depagne et al. 2002
CS 29498–43	-3.5	$C,N,O,Mg-rich, [Co/Fe] \sim 0$	Aoki et al. 2004
BS 16934-002	-2.8	O,Mg-rich, C-poor	Aoki <i>et al.</i> 2007

The abundance pattern of the CEMP-no star (i.e., CEMP with no neutron capture elements) HE 1300+0157 (Frebel *et al.* 2007) is shown in Figure 5 (lower) and marginally reproduced by the hypernova model with $M_{\rm MS}=25M_{\odot}$ and $E_{51}=20$. The large [Co/Fe] particularly requires the high explosion energy.

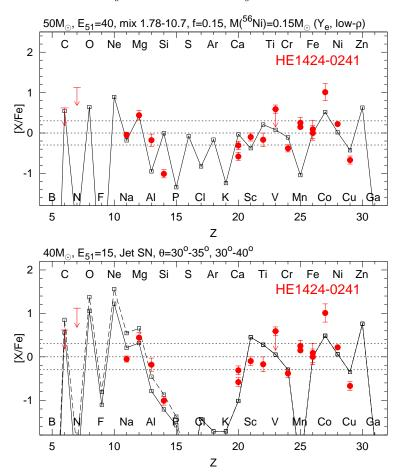


Figure 6. Comparisons between the abundance patterns of HE1424–0241 (Cohen *et al.* 2007) and the mixing-fallback model (upper), and the angle-delimited yields integrated over $30^{\circ} - 40^{\circ}$ (*dashed line*) and $30^{\circ} - 35^{\circ}$ (*solid line*) of the jet-induced SN model with $\dot{E}_{\rm dep} = 1.2 \times 10^{53}$ ergs s⁻¹ (lower).

3.3. Si-Poor Star: HE 1424-0241

The very peculiar Si-poor abundance pattern of HE 1424–0241 (Cohen *et al.* 2007) is shown in Figure 6 (upper) and compared with the model of $M_{\rm MS} = 50 M_{\odot}$ and $E_{51} = 40$. The high [Mg/Si] ratio cannot be reproduced by this model. The peculiar abundance pattern of HE 1424–0241 is a challenge to the explosion models.

The angle-delimited yield provides a possibility to explain the high [Mg/Si] and normal [Mg/Fe]. Figure 6 (lower) shows that the yields integrated over $30^{\circ}-40^{\circ}$ or $30^{\circ}-35^{\circ}$ reproduce the abundance pattern of HE 1424–0241. The yields consist of Mg in the inner region and Fe in the outer region.

Thus the most difficult pattern can be reproduced by the angular dependence of the yield. The high [Mg/Si] and normal [Mg/Fe] are realized if the heavy elements penetrate into the stellar mantle and expand laterally (i.e., the duration of the jet injection is long) and if Mg along the equatorial plane is not accreted onto the central region (i.e., $\dot{E}_{\rm dep}$ is large).

4. Concluding Remarks

We show that (1) the explosions with large energy deposition rate, $\dot{E}_{\rm dep}$, are observed as GRB-HNe and their yields can explain the abundances of normal EMP stars, and (2) the explosions with small $\dot{E}_{\rm dep}$ are observed as GRBs without bright SNe and can be responsible for the formation of the CEMP and the HMP stars. We thus propose that GRB-HNe and GRBs without bright SNe belong to a continuous series of BH-forming massive stellar deaths with the relativistic jets of different $\dot{E}_{\rm dep}$. The very peculiar Si-poor EMP star can also be explained by the angle-delimited yield.

References

Amati, L., Della Valle, M., Frontera, F., et al. 2007, A&A 463, 913

Aoki, W., et al. 2004, ApJ 608, 971

Aoki, W., et al. 2006, ApJ 639, 897

Aoki, W., et al. 2007, ApJ 660, 747

Bailyn, C.D., Jain, R.K., Coppi, P., & Orosz, J.A. 1998, ApJ 499, 367

Beers, T., & Christlieb, N. 2005, ARA&A 43, 531

Bessell, M. S., & Christlieb, N. 2005, in V. Hill *et al.* (eds.), *From Lithium to Uranium*, Proc. IAU Symposium No. 228 (Cambridge: Cambridge Univ. Press), p. 237

Cayrel, R., et al. 2004, A&A 416, 1117

Christlieb, N., et al. 2002, Nature 419, 904

Cohen, J.G., et al. 2007, ApJ 659, L161

Della Valle, M., et al. 2006, Nature 444, 1050

Depagne, E., et al. 2002, A&A 390, 187

Fynbo, J.P.U., et al. 2006, Nature 444, 1047

Frebel, A., et al. 2005, Nature 434, 871

Frebel, A., et al. 2007, ApJ 658, 534

Galama, T., et al. 1998, Nature~395,~670

Gal-Yam, A., et al. 2006, Nature 444, 1053 Gehrels, N., et al. 2006, Nature 444, 1044

Hill, V., François, P., & Primas, F. (eds.) 2005, From Lithium to Uranium: Elemental Tracers of Early Cosmic Evolution, Proc. IAU Symp. No. 228 (Cambridge: Cambridge Univ. Press)

Hjorth, J., et al. 2003, Nature 423, 847

Iwamoto, K., Mazzali, P.A., Nomoto, K., et al. 1998, Nature 395, 672

Iwamoto, N., Umeda, H., Tominaga, N., Nomoto, K., & Maeda, K. 2005, Science 309, 451

Maeda, K., Nakamura, T., Nomoto, K., et al. 2002, ApJ 565, 405

Maeda, K., & Nomoto, K. 2003, ApJ 598, 1163

Malesani, J., et al. 2006, ApJ 609, L5

Nagataki, S., Mizuta, A., & Sato, K. 2006, ApJ 647, 1255

Nomoto, K., et al. 2004, in C.L. Fryer (ed.), Stellar Collapse (Astrophysics and Space Science: Kluwer), p. 277 (astro-ph/0308136)

Nomoto, K., et al. 2006, Nuclear Phys A 777, 424 (astro-ph/0605725)

Nomoto, K., et al. 2007, Nuovo Cinento 121, 1207 (astro-ph/0702472)

Norris, J. E., et al. 2007, ApJ 670, 774

Stanek, K.Z., et al. 2003, ApJ 591, L17

Tominaga, N., Tanaka, M., Nomoto, K., et al. 2005, ApJ 633, L97

Tominaga, N., Maeda, K., Umeda, H., Nomoto, K., Tanaka, et al. 2007, ApJ 657, L77

Tominaga, N., Umeda, H., & Nomoto, K. 2007, ApJ 660, 516

Tominaga, N. 2007, ApJ submitted (arXiv:0711.4815)

Tumlinson, J. 2006, ApJ 641, 1

Umeda, H., & Nomoto, K. 2002, ApJ 565, 385

Umeda, H., & Nomoto, K. 2005, ApJ 619, 427

Woosley, S. E., & Bloom, J.S. 2006, ARA&A 44, 507