## Kramer-Pesch approximation for analyzing field-angle-resolved measurements made in unconventional superconductors: A calculation of the zero-energy density of states

Yuki Nagai<sup>1,2</sup> and Nobuhiko Hayashi<sup>3,4</sup>

<sup>1</sup>Department of Physics, University of Tokyo, Tokyo 113-0033, Japan

<sup>2</sup>Condensed Matter Theory Laboratory, RIKEN, Saitama, 351-0198, Japan

<sup>3</sup>CCSE, Japan Atomic Energy Agency, 6-9-3 Higashi-Ueno, Tokyo 110-0015, Japan

<sup>4</sup>CREST(JST), 4-1-8 Honcho, Kawaguchi, Saitama 332-0012, Japan

(Dated: November 1, 2018)

By measuring angular-oscillation behavior of the heat capacity with respect to the applied field direction, one can detect the details of the gap structure. We introduce the Kramer-Pesch approximation (KPA) as a new method to analyze the field-angle-dependent experiments quantitatively. We calculate the zero energy density of states for various combinations of typical Fermi surfaces and superconducting gaps. The KPA yields a merit that one can quantitatively compare theoretical calculations with experimental results without involving heavy numerical computations, even for complicated Fermi surfaces. We show an inadequacy of the frequently-used Doppler-shift technique, which is remedied by application of the KPA.

PACS numbers: 74.20.Rp, 74.25.Op, 74.25.Bt

Much attention has been paid to investigation on the mechanism of exotic superconductivity emerged in highly-correlated materials like high- $T_c$  cuprates and heavy-fermion compounds, in metallic materials like nonmagnetic borocarbides, and in organic materials like BEDT-TTF salts. Many exotic superconductors (SCs) have zeros of the single-particle excitation gap called nodes on the Fermi surface (FS). It is then important to identify the detailed gap structure; either line or point nodes and their locations on the FS. The identification of them is crucial for understanding the unconventional pairing mechanism of exotic SCs [1].

To this end, various experimental methods have been developed. The power-law temperature dependence of physical quantities such as specific heat and nuclear magnetic relaxation rate provides partial information on the gap structure, namely a difference between line and point nodes. In the last decade, the angular dependence on an applied magnetic field has facilitated us deducing more directly the gap structure including the information on the positions of gap nodes [2, 3]. One of such powerful methods is the angular-resolved heat capacity measurement [2]. By measuring angular-oscillation behavior of the heat capacity  $C(\mathbf{H})$  with respect to the applied field H direction, one can detect the details of the gap structure, especially for the locations of its nodes. The angular-resolved thermal conductivity is also such an experimental technique [3]. These measurements are capable of achiving high precision enough to discuss details of the oscillatory structure. Owing to potential abilities to reveal the gap structure in much more various exotic SCs, experimental and theoretical progresses in this direction are highly influential developments in the condensed matter physics.

For instance, it is believed that  $YNi_2B_2C$  is the first important material in which superconductivity with a point-node gap was confirmed experimentally [4, 5]. One of the evidences of point nodes in this material has been considered to be an experimental result that the polarangle dependence of the thermal conductivity is strong as shown by Izawa et al. in Fig. 2 of Ref. [4] (and in Fig. 7 of Ref. [3]). They proposed that the polar-angle dependence would be weak if YNi<sub>2</sub>B<sub>2</sub>C had line nodes, instead of point nodes, as shown in Fig. 4(b) of Ref. [3]. Their proposition is based on a Doppler-shift (DS) analysis [3, 4] for an ellipsoidal FS [6]. The DS method, which was crucial for that proposition of point nodes in YNi<sub>2</sub>B<sub>2</sub>C, has been frequently utilized to analyze data also for other various materials [3]. As noted below, however, the DS method faces certain difficulties, making it highly questionable for quantitative analyses, unfortunately. It should also be noted that YNi<sub>2</sub>B<sub>2</sub>C has highlyanisotropic complicated FSs [7] in comparison to rather simple models of FSs adopted in usual studies.

There is a twofold problem in the DS method for analyzing experimental results. One of the problems is an overestimation of the angular-oscillation amplitude. The DS method gives rise to an inflated oscillation amplitude of the order 30 % of the maximum amplitude [8], albeit actual oscillation amplitudes are only of the order a few percents in many experiments [2]. Indeed, a full numerical calculation [9] leads to an oscillation amplitude consistent with those experiments, suggesting an inadequacy of the DS method. The other problem is related to an issue whether or not a cusp-like minimum appears for the magnetic field  $H \parallel$  gap-nodal direction. Miranović etal. [9] showed that a broad (non-cusp-like) minimum appears in a full numerical calculation for a spherical FS. In experiments, the cusp-like minima do not appear in most materials [2]. Only in  $YNi_2B_2C$  the cusps were observed [4, 5]. As discussed later, for addressing this issue the DS method appears to be inadequate in materials with complicated FSs because of an approximation inherent in its formulation. Although full numerical calculations could resolve both of these problems in principle, they require significantly long computational time and it is hard

to conduct such direct calculations in systems with realistically complicated FSs. The Brandt-Pesch-Tewordt (BPT) method is alternatively proposed, which is an approximation adequate near the upper critical fields  $H_{c2}$ [10]. The BPT is also not an easy-to-calculate method in low magnetic fields H and at low temperatures T, unfortunately. In this respect the DS method has been a favorably easy tool, but it faces the above mentioned problems. Therefore, it is now highly desirable to develop a new tractable method that provides quantitatively correct results.

In this Letter, we first introduce the Kramer-Pesch approximation (KPA) as an efficiently applicable method to analyze the angular-resolved experiments. We will show that the KPA yields the zero energy density of states (ZEDOS) consistent quantitatively with results of direct numerical calculations. The computational time required for the KPA is almost the same as for the DS method and is significantly less than for direct numerical calculations. Using the KPA, one can also obtain the density of states (DOS) in a system with realistically complicated FSs without involving heavy numerical computations. In addition, we will show that the DS method is inadequate and the KPA would be indispensable for analyzing experimental results, since some information on the FS is neglected in the DS method.

The DOS is the basis for analyzing physical quantities such as the specific heat and the thermal conductivity [10]. It is obtained from the regular Green function g within the quasiclassical theory of superconductivity, which is represented by a parametrization with a and b as g = -(1 - ab)/(1 + ab). They follow the Riccati equations ( $\hbar = 1$ ) [11]:

$$\boldsymbol{v}_{\mathrm{F}} \cdot \boldsymbol{\nabla} a + 2\tilde{\omega}_n a + a\Delta^* a - \Delta = 0, \qquad (1)$$

$$\boldsymbol{v}_{\mathrm{F}} \cdot \boldsymbol{\nabla} b - 2\tilde{\omega}_n b - b\Delta b + \Delta^* = 0.$$
 (2)

Here,  $\boldsymbol{v}_{\mathrm{F}}$  is the Fermi velocity, and  $i\tilde{\omega}_n = i\omega_n + (e/c)\boldsymbol{v}_{\mathrm{F}}\cdot\boldsymbol{A}$ with the Matsubara frequency  $\omega_n$  and the vector potential  $\boldsymbol{A}$ .

First, we show what is the difference between the DS method and the KPA from a fundamental viewpoint. In the DS method, we separate the pair potential  $\Delta$  into the amplitude and the phase  $\Phi(x, \mathbf{k})$  as  $\Delta(x, \mathbf{k}) = |\Delta| \exp(i\Phi)$ , and consider that the solution of Eq. (1) is written as  $a = \exp(-i\Phi)\bar{a}$  [12]. Here, x is the coordinate along the direction of  $v_{\rm F}$ . Assuming  $\partial \bar{a}/\partial x = 0$ , the equation can be exactly solved in an analytical way and the solution is equivalent to that in the bulk region replacing the energy  $\omega_n$  by the Doppler shifted energy  $\omega_n + i \boldsymbol{v}_{\rm F} \cdot m \boldsymbol{v}_s$ . The DS method is based on the fact that the energy of a quasiparticle (QP) shifts by the Doppler-shift energy  $\delta E = m \boldsymbol{v}_{\rm F} \cdot \boldsymbol{v}_{\rm s}$  due to circulating supercurrents [13], where  $v_{\rm s}$  means the superfluid velocity around a vortex and  $v_{\rm s} \perp H$ . Consequently, the ZEDOS is obtained as ~  $\operatorname{Re}\langle |\delta E|/\sqrt{(\delta E)^2 - |\Delta|^2} \rangle$ [8, 13, 14], where the angular brackets mean averaging over both a FS and a unit cell of vortex lattice. For  $H \parallel$ gap-nodal direction, near gap nodes the QPs whose Fermi

velocities are parallel to  $\boldsymbol{H} (\boldsymbol{v}_{\rm F} \parallel \boldsymbol{H})$  lead to  $\delta E = 0$ . As a result, those QPs are excluded from the contribution to the ZEDOS. Therefore,  $C(\boldsymbol{H})/T$ , which is proportional to the ZEDOS in the limit  $T \to 0$ , has a minimum for  $\boldsymbol{H} \parallel$  gap-nodal direction [8]. The DS method  $(\partial \bar{a}/\partial x = 0)$  is an approximation neglecting the spatial variation of  $|\bar{a}| = |a|$ , so that it breaks down near a vortex core, around which the pair potential  $\Delta$ , a, and b substantially change. The KPA avoids this neglect. Indeed, Dahm *et al.* [12] showed that the DS method misses important contributions from vortex-core states extending into the gap-nodal directions far away from a vortex core.

To take account of those contributions, in the KPA we expand the Riccati equations up to first order in the impact parameter y and the energy  $\omega_n$  ( $i\omega_n \to E + i\eta$  and y is the coordinate along the direction perpendicular to  $v_{\rm F}$ ) [15, 16]. It follows that only the Andreev bound states around a vortex core is taken into account by the KPA and this approximation is appropriate in the low-energy region  $|\omega_n| \ll |\Delta|$ . The KPA is based on the fact that the delocalized states due to the QPs near gap nodes can be regarded as the Andreev bound states spreading to infinite distances, so that the Andreev bound states predominantly contribute to the DOS in the low energy. Indeed, Kopnin and Volovik [13] confirmed that, for the DOS, the DS method and a calculation by considering only the bound states (corresponding to the KPA here) yielded results of the same order in the case of two-dimensional (2D) isotropic FS under a magnetic field applied perpendicular to the 2D plane. It should also be noted that the KPA works well widely far away from a vortex core since the relation  $|\omega_n| \ll |\Delta|$  is marginally satisfied even near gap nodes in the low energy and the KPA correctly describes vortex core states extending into the gap-nodal directions [16]. Hence, the KPA appears to be adequate for calculating the low-energy DOS in the vortex state.

By the expansion procedure based on the KPA [16], an analytic solution of the Riccati equations can be obtained around a vortex. The DOS is calculated as  $\langle -\text{Re}g^{\text{R}} \rangle$  with the retarded Green function  $g^{\text{R}}$  accordingly. We find the new expression for the angular-resolved DOS in general form,

$$N(E, \alpha_{\rm M}, \theta_{\rm M}) = \frac{v_{\rm F0}\eta}{2\pi^2\xi_0} \left\langle \int \frac{dS_{\rm F}}{|\boldsymbol{v}_{\rm F}|} \frac{\lambda \left[\cosh(x/\xi_0)\right]^{\frac{-2\lambda}{\pi\hbar}}}{(E-E_y)^2 + \eta^2} \right\rangle_{\rm SP}$$
(3)

Here, the azimuthal (polar) angle of  $\boldsymbol{H}$  is  $\alpha_{\rm M}$  ( $\theta_{\rm M}$ ) in a spherical coordinate frame fixed to crystal axes, and  $dS_{\rm F}$  is an area element on the FS [e.g.,  $dS_{\rm F} = k_{\rm F}^2 \sin\theta d\phi d\theta$  for a spherical FS in the spherical coordinates ( $k, \phi, \theta$ ), and  $dS_{\rm F} = k_{\rm Fab} d\phi dk_c$  for a cylindrical FS in the cylindrical coordinate ( $k_{ab}, \phi, k_c$ )]. In the cylindrical coordinate frame ( $r, \alpha, z$ ) with  $\hat{z} \parallel \boldsymbol{H}$  in the real space, the pair potential is  $\Delta \equiv \Delta_0 \Lambda(\boldsymbol{k}_{\rm F}) \tanh(r/\xi_0) \exp(i\alpha)$  around a vortex,  $\Delta_0$  is the maximum pair amplitude in the bulk,  $\lambda = |\Lambda|$ , and  $\langle \cdots \rangle_{\rm SP} \equiv \int_0^{r_a} r dr \int_0^{2\pi} \cdots d\alpha/(\pi r_a^2)$  is the real-space average around a vortex, where  $r_a/\xi_0 = \sqrt{H_{c2}/H}$ 

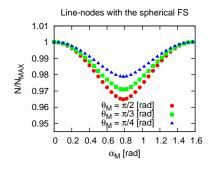


FIG. 1: (Color online) Angular dependence of the ZEDOS calculated by the KPA in a  $d_{x^2-y^2}$ -wave SC with the spherical FS. Circle  $\circ$ , box  $\Box$ , and triangle  $\triangle$  indicate the results for the polar angles  $\theta_{\rm M} = \pi/2$ ,  $\pi/3$ , and  $\pi/4$ , respectively. The smearing factor  $\eta = 0.05\Delta_0$  and the cut-off length  $r_a = 7\xi_0$ .

 $\begin{array}{ll} [H_{c2} \equiv \Phi_0/(\pi\xi_0^2), \ \Phi_0 = \pi r_a^2 H]. & x = r\cos(\alpha - \theta_v), \\ y = r\sin(\alpha - \theta_v), \mbox{ and } E_y = \Delta_0 \lambda^2 y/(\xi_0 h). \ \theta_v(\mathbf{k}_{\rm F}, \alpha_{\rm M}, \theta_{\rm M}) \end{array}$ is the angle of  $v_{\rm F\perp}$  in the plane of z = 0, where  $\alpha$  and  $\theta_v$  are measured from a common axis [14, 16].  $v_{\rm F\perp}$ is the vector component of  $\boldsymbol{v}_{\rm F}(\boldsymbol{k}_{\rm F})$  projected onto the plane normal to  $\hat{\boldsymbol{H}} = (\alpha_{\mathrm{M}}, \theta_{\mathrm{M}})$ .  $|\boldsymbol{v}_{\mathrm{F}\perp}(\boldsymbol{k}_{\mathrm{F}}, \alpha_{\mathrm{M}}, \theta_{\mathrm{M}})| \equiv$  $v_{\rm F0}(\alpha_{\rm M},\theta_{\rm M})h(\boldsymbol{k}_{\rm F},\alpha_{\rm M},\theta_{\rm M})$  and  $v_{\rm F0}$  is the FS average of  $|\boldsymbol{v}_{\mathrm{F}\perp}|$  [14].  $\xi_0$  is defined as  $\xi_0 = v_{\mathrm{F}0}/(\pi\Delta_0)$ . We consider here a clean SC in the type-II limit. The impurity effect can be incorporated through the smearing factor  $\eta$ . We should note that the expression by the KPA includes only the contribution of the Andreev states as mentioned above and it excludes the bulk DOS under the zero magnetic field. This is, however, sufficient for considering the H dependence of the DOS in low energies E because the bulk DOS does not depend on H and the Andreev states dominate in low E. While Eq. (3) might seem more complicated than the DS expression, a load of required numerical integrations is of the same order and is much less than direct numerical calculations of the Riccati equations efficiently.

We show results for two cases comparing the KPA with direct numerical calculations to prove the quantitative correctness of the KPA. We consider a  $d_{x^2-u^2}$ wave SC. First, we calculate the ZEDOS (E = 0) by the KPA for the spherical FS (and the d-wave pairing  $\Lambda = \cos 2\phi \sin^2 \theta$ ). As shown in Fig. 1, the cusp-like minimum does not appear and the oscillation amplitude is of the order 3.5 %, coinciding well with the full numerical results by Miranović et al. [9] where no cusp-like minimum appears and the amplitude is of the order 3.5 %. We have also conducted a DS calculation under the same condition and obtained a result that there is indeed no cusp, but the amplitude is of the order 4.9 % with less coincidence. Second, we calculate the ZEDOS by the KPA for the cylindrical FS (and  $\Lambda = \cos 2\phi$ ). As shown in Figs. 2(a) and 2(b), the cusp-like minimum appears and the oscillation amplitude is of the order 20-23 %. We also calculate the ZEDOS numerically by solving directly the Riccati equations to compare with the KPA

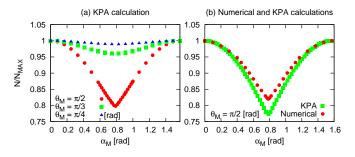


FIG. 2: (Color online) Angular dependence of the ZEDOS obtained by (a) the KPA and (b) the direct numerical and KPA calculations in the  $d_{x^2-y^2}$ -wave SC with the cylindrical FS. (a) The magnetic field tilts from the *c* axis by polar angle  $\theta_{\rm M}$ .  $\eta = 0.05\Delta_0$  and  $r_a = 7\xi_0$ . (b)  $\theta_{\rm M} = \pi/2$ ,  $\eta = 0.001\Delta_0$ , and  $r_a = 5\xi_0$ .

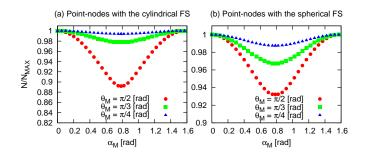


FIG. 3: (Color online) Angular dependence of the ZEDOS calculated by the KPA in SCs with a point-node gap on (a) the cylindrical and (b) the spherical FS.  $\eta = 0.05\Delta_0$  and  $r_a = 7\xi_0$ .

result, and find that the cusp structure appears and the oscillation amplitude is of the order 18 % as shown in Fig. 2(b). The DS method, in contrast, gives rise to a too large amplitude of the order 30 % [8]. In summary the above two cases show that the results of the KPA is quantitatively equivalent to those of the direct numerical calculations. We have also confirmed that within the KPA the dependence of the ZEDOS on the field strength shows  $H^{0.5}$  behavior [13] in gap-nodal SCs.

We consider the polar-angle dependence of the oscillation amplitude of the ZEDOS, motivated by the experiments on YNi<sub>2</sub>B<sub>2</sub>C. We discuss the difference of the shape of FSs and of the gap structure. We calculate the ZEDOS for the following four combinations; SCs with the line-node or the point-node gap on the cylindrical or the spherical FS. Here, the point-node gap is the s + gwave [4]  $\Lambda = (1 + \sin^4\theta \cos 4\phi)/2$  for the spherical FS and is  $\Lambda = (1 + \cos^4(k_z/2)\cos 4\phi)/2$  for the cylindrical FS. As shown in Figs. 1 and 3(b), for the spherical FS the polar-angle dependence in the line-node case [Fig. 1] is different from that in the point-node case [Fig. 3(b)]. The polar-angle dependence is relatively weak in the case of the line-node gap and spherical FS [Fig. 1]. In contrast,

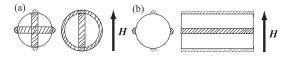


FIG. 4: Schematic figures of (a) the spherical and (b) the cylindrical FS in the *d*-wave case. The left and right panel denote a top and a side view, respectively. The hatched regions indicate the low-energy QPs around gap nodes.

as shown in Figs. 2(a) and 3(a), for the cylindrical FS the polar-angle dependence is strong both in the cases of line nodes and point nodes. These results suggest, that one cannot readily determine whether a SC has point nodes or line nodes on the basis of the polar-angle dependence of angular-resolved measurements, since the polar-angle dependence of the ZEDOS depends more eminently on the shape of FSs than on the type of gap nodes.

We understand the difference in the results between the spherical and cylindrical FSs in the d-wave case as follows. The QPs near gap nodes (the nodal QPs) predominantly contribute to the low-energy DOS. The QPs with  $v_{\rm F}$  parallel to H are excluded from the contribution to the DOS for the same reason as mentioned before, so that the ZEDOS becomes small when  $v_{\rm F}$  of the nodal QPs becomes parallel to H. Now, on the spherical FS, the nodal QPs with  $v_{\rm F}$  parallel to H are located only in narrow pole regions, and therefore the decrease of the ZEDOS due to such a QP exclusion is not so significant. In contrast, on the cylindrical FS (see, Fig. 4(b)) the nodal QPs with  $\boldsymbol{v}_{\mathrm{F}} \parallel \boldsymbol{H}$  are located around long line-like regions. The QP exclusion occurs in such wide regions, so that the ZEDOS dramatically decreases for  $H \parallel$  gapnodal direction. As a result, the ZEDOS prominently changes near this gap-nodal direction and such behavior leads to the cusp-like structure as in Fig. 2. One can understand the difference in the polar-angle dependence in the same way.

We show that the DS method is inadequate to analyze the angular-resolved experiments. In the DS method, only the nodal QPs that satisfy the relation  $|m\boldsymbol{v}_{\rm F}\cdot\boldsymbol{v}_{\rm s}| >$  $|\Delta|$  contribute to the ZEDOS as noticed from the DS expression. That is, the contribution of the anti-nodal QPs in the region where  $|m\boldsymbol{v}_{\rm F}\cdot\boldsymbol{v}_{\rm s}| < |\Delta|$  is completely neglected. This means that the DS method overestimates the relative contribution of the QPs near gap nodes on the FS. As a result, the contrast in the angular-resolved ZEDOS between the nodal and anti-nodal directions is exaggerated, leading to too large oscillation amplitudes as mentioned before. This problem in the DS method would be fatal when analyzing the angular-resolved ZE-DOS for general SCs with complicated FSs where the contributions of various FS regions are equally expected

to be important. For example, if a FS has a narrow region where its shape is similar to the cylindrical FS, a point-node gap in this region gives rise to unexpected cusp structure similar to the cusped ZEDOS for a linenode gap because the DS method considers only regions near gap nodes and does not clearly distinguish whether those gap nodes are distributed in side-by-side array (i.e., a line node) or in isolation (i.e., point nodes). Indeed, we have confirmed that a DS calculation under the same condition as in Fig. 3(a) gives rise to inappropriate cusp-like structure. In contrast, the whole region on a FS is considered by the KPA because, through the vortex-core states, the KPA takes account also of the QPs in the anti-nodal region on the FS, which are neglected in the DS method. In other words, the DOS obtained by the KPA includes correctly both the contributions of the "gap node" in the real space (i.e., the vortex core) and the gap nodes on a FS in the momentum space.

The cusp-like minimum was observed in YNi<sub>2</sub>B<sub>2</sub>C [4, 5]. From the results for the typical FSs shown in Figs. 1–3, it is anticipated that, as realized in the case of the cylindrical FS with the line-node gap, the cusplike minimum appears in the case when there exist many nodal QPs with  $v_{\rm F}$  directed in a common direction. This suggests that, if YNi<sub>2</sub>B<sub>2</sub>C has a point-node gap, the directional distribution of  $v_{\rm F}$  around gap nodes should have singular structure under favor of the highly anisotropic FSs [7] in this material. This anticipation would be consistent with a claim [14] that the point nodes would be situated in the regions on the FS connected by nesting vectors. The importance of the FS structure has been emphasized by Udagawa *et al.* with the BPT calculation[17]. Further detailed analyses based on the realistic FSs are necessary to gain conclusive insight, for which the main result of the present work, Eq. (3), applicable to general shapes of FSs will play an efficient role.

In conclusion, we introduced the KPA as a new method that allows us to analyze angular-resolved experiments without heavy numerics. According to the results for the typical FSs, the FS shape eminently affects the angularresolved ZEDOS, suggesting that one cannot readily identify a superconducting gap in a material without considering its realistic FS shape. The KPA is a useful method as a more proper approximation in a low-Hand low-T region than the DS technique and is complementary to the BPT method [10] appropriate near  $H_{c2}$ . We expect that the present work will stimulate further experimental efforts to detect precise oscillatory structure.

We thank Y. Kato, K. Izawa, M. Udagawa, P. Miranović, N. Nakai, M. Ichioka, K. Machida, and M. Machida for helpful discussions and comments.

- [1] M. Sigrist and K. Ueda, Rev, Mod. Phys. 63, 239 (1991).
- [2] T. Sakakibara et al., J. Phys. Soc. Jpn. 76, 051004

(2007).

[3] Y. Matsuda et al., J. Phys.: Condens. Matter 18, R705

(2006).

- [4] K. Izawa et al., Phys. Rev. Lett. 89, 137006 (2002).
- [5] T. Park *et al.*, Phys. Rev. Lett. **90**, 177001 (2003).
- [6] K. Izawa, private communication (2007).
- [7] K. Yamauchi et al., Physica C 412-414, 225 (2004).
- [8] I. Vekhter *et al.*, Phys. Rev. B **59**, R9023 (1999).
- [9] P. Miranović et al., Phys. Rev. B 68, 052501 (2003).
- [10] A. B. Vorontsov and I. Vekhter, Phys. Rev. Lett. 96, 237001 (2006); Phys. Rev. B 75, 224501 (2007); Phys. Rev. B 75, 224502 (2007).
- [11] N. Schopohl and K. Maki, Phys. Rev. B 52, 490 (1995);
  N. Schopohl, arXiv:cond-mat/9804064.
- [12] T. Dahm et al., Phys. Rev. B 66, 144515 (2002).
- G. E. Volovik, JETP Lett. 58, 469 (1993); N. B. Kopnin and G. E. Volovik, JETP Lett. 64, 641 (1996).
- [14] Y. Nagai et al., Phys. Rev. B 76, 214514 (2007).
- [15] L. Kramer and W. Pesch, Z. Phys. 269, 59 (1974).
- [16] Y. Nagai et al., J. Phys. Soc. Jpn. 75, 104701 (2006).
- [17] M. Udagawa et al., Phys. Rev. B 71, 024511 (2005).