

How do binaries affect the derived dynamical mass of a star cluster?

Kouwenhoven, M.B.N.¹ • de Grijs, R.^{1,2}

© Springer-Verlag ••••

Abstract The dynamical mass of a star cluster can be derived from the virial theorem, using the measured half-mass radius and line-of-sight velocity dispersion of the cluster. However, this dynamical mass may be a significant overestimation of the cluster mass if the contribution of the binary orbital motion is not taken into account. In these proceedings we describe the mass overestimation as a function of cluster properties and binary population properties, and briefly touch the issue of selection effects. We find that for clusters with a *measured* velocity dispersion of $\sigma_{\text{los}} \gtrsim 10 \text{ km s}^{-1}$ the presence of binaries does not affect the dynamical mass significantly. For clusters with $\sigma_{\text{los}} \lesssim 1 \text{ km s}^{-1}$ (i.e., low-density clusters), the contribution of binaries to σ_{los} is significant, and may result in a major dynamical mass overestimation. The presence of binaries may introduce a downward shift of $\Delta \log(L_V/M_{\text{dyn}}) = 0.05 - 0.4$ in the $\log(L_V/M_{\text{dyn}})$ vs. age diagram.

Keywords Star clusters: general — methods: numerical — binaries: general

1 Introduction

An estimate for the mass of star clusters can be obtained from the virial theorem, using the projected half-mass radius R_{hm} and line-of-sight velocity dispersion σ_{los} . This dynamical mass estimate, M_{dyn} , is obtained

using the equation derived by Spitzer (1987):

$$M_{\text{dyn}} = \eta \frac{R_{\text{hm}} \sigma_{\text{los}}^2}{G}, \quad (1)$$

where $\eta \approx 9.75$ is a dimensionless proportionality constant. The derivation of M_{dyn} using the expression above is valid under the following assumptions: (1) the cluster dynamics are described by the Plummer model, (2) all stars are single and of equal mass, (3) the cluster is in virial equilibrium, and (4) no selection effects are present. Dynamical mass estimates for numerous clusters have been obtained this way (e.g., Mandushev et al. 1991; Smith & Gallagher 2001; Maraston et al. 2004; Bastian et al. 2006; Larsen et al. 2007; Moll et al. 2007). When binary stars are present, however, Eq. (1) results in an overestimation of the cluster mass.

Observations have shown that the majority of the field stars are part of a binary or multiple system (Duquennoy & Mayor 1991; Fischer & Marcy 1992). It is believed that most (if not all) binary stars are formed in binary systems, which is supported by both observations (Mathieu 1994; Mason et al. 1998; Kobulnicky & Fryer 2007; Kouwenhoven et al. 2005, 2007) and theory (Goodwin & Kroupa 2005). Stars in binary systems exhibit not only motion in the gravitational potential of the cluster (*particle motion* σ_{part}), but also *orbital motion* σ_{orb} in the binary system. Eq. (1) is applicable for σ_{part} (the centre-of-mass motion of the binaries), but results in an overestimation if σ_{los} , the superposition of σ_{part} and σ_{orb} , is measured. In this paper we therefore address the question: “How do binaries affect the dynamical mass of a star cluster?”

2 Method and terminology

We evaluate the effect of binarity on M_{dyn} using numerical simulations. We use the STARLAB package (e.g.,

Kouwenhoven, M.B.N.

de Grijs, R.

¹Department of Physics and Astronomy, University of Sheffield, Hicks Building, Hounsfield Road, Sheffield S3 7RH, United Kingdom

²National Astronomical Observatories, Chinese Academy of Sciences, 20A Datun Road, Chaoyang District, Beijing 100012, P.R. China

Table 1 The default properties of the model used in our analysis, which we refer to as model R. In our analysis we vary the properties of modelled star clusters in order to find the effect of these changes on the derived dynamical mass M_{dyn} . At the bottom of the table we list the line-of-sight velocity dispersion σ_{los} of the individual stars, σ_{part} of the centre-of-mass motion of the binaries, and σ_{orb} of solely the orbital motion of the binary components. Each value represents the width of the best-fitting Gaussian.

Property	Model R
Model	Plummer
Half-mass radius	$R_{\text{hm}} = 5 \text{ pc}$
Particles $N = S + B$	$N = 18\,600$
Total mass	$M_{\text{cl}} = 10^4 M_{\odot}$
Mass segregation	No
Virial equilibrium	Yes
Primary mass	$f_{\text{Kroupa};0.08-20 M_{\odot}}(M_1)$
Binary fraction	$F_{\text{M}} = 100\%$
Mass ratio	$f_q(q) = 1; 0 < q \leq 1$
Eccentricity	$f_e(e) = 2e; 0 \leq e < 1$
Orbital size	$f_{\text{Opik}}(a); 10 R_{\odot} - 0.02 \text{ pc}$
Orientation	Random
σ_{los} (measured)	1.20 km s^{-1}
σ_{part} (centres-of-mass)	0.91 km s^{-1}
σ_{orb} (binaries)	0.14 km s^{-1}

Portegies Zwart et al. 2001) to model star clusters with different structural and binary population properties. The default properties of our cluster model are listed in Table 1; we refer to these as ‘model R’. We determine the best-fitting velocity dispersion from the velocity distributions, and do not weigh by mass or luminosity.

In the introduction we described three velocity dispersions: the *measured* line-of-sight velocity dispersion σ_{los} , the particle (centre-of-mass) velocity dispersion σ_{part} , and the binary orbital velocity dispersion σ_{orb} . Whether binarity is important depends on which of these σ_{part} or σ_{orb} dominate the measured σ_{los} . We discriminate between three types of clusters:

- Particle-dominated clusters. The measured σ_{los} is dominated by σ_{part} ; Eq. (1) is a reasonable approximation and $M_{\text{dyn}}/M_{\text{cl}} \lesssim 110\%$.
- Intermediate-type clusters. The contribution of σ_{part} and σ_{orb} to σ_{los} is comparable; the dynamical mass overestimation is $110\% \lesssim M_{\text{dyn}}/M_{\text{cl}} \lesssim 200\%$.
- Binary-dominated clusters. The measured σ_{los} is dominated by σ_{orb} . The dynamical mass overestimation is significant: $M_{\text{dyn}}/M_{\text{cl}} \gtrsim 200\%$.

Typically, binary-dominated clusters have $\sigma_{\text{los}} \lesssim 1 \text{ km s}^{-1}$, while particle-dominated clusters have $\sigma_{\text{los}} \gtrsim 10 \text{ km s}^{-1}$ (see Sect. 6).

When changing certain properties of the binary population in a star cluster, such as the increasing the average mass ratio $\langle q \rangle$ or binary fraction F_{M} , the total mass of the cluster increases. The latter increase results in larger particle velocity, which should not be fully attributed to the change in the distribution mass ratio $f(q)$ or in F_{M} . The increase in particle velocity is partially caused by the increased cluster mass. The latter affect can be compensated for by adjusting the number of particles $N = S + B$ in the cluster. In this way the total cluster mass “before” and “after” the change in the binary population is equal. The effect of the changed binary property can now be studied accurately. Throughout these proceedings we keep the total mass for each comparison fixed to $10^4 M_{\odot}$, a typical value for open cluster-like objects.

3 Dependence on cluster properties

In the sections below we describe how the derived dynamical mass depends on the structural parameters of a cluster and on its stellar mass distribution.

3.1 Mass distribution and number of particles N

Eq. (1) assumes that all stars are single, equal-mass stars. In reality, the stellar mass spectrum is defined by the mass function, such as the Kroupa (2001) IMF. The effect of the mass distribution on the dynamical mass determination, in particular as a function of time, is studied in detail by Fleck et al. (2006), and will not be discussed further here.

The number of particles $N = S + B$ in a star cluster is related its total mass via $M_{\text{cl}} = \langle M \rangle N$, where $\langle M \rangle$ is the average mass of a particle (singles/binaries), which is defined by the mass distribution and the pairing properties of the binaries. For a cluster consisting of single stars only, the dynamical mass given by Eq. (1); the determination of M_{dyn} is not dependent on the value of N . This is *not* the case if binaries are present. In this case, a larger N (or larger total mass) results in an increased σ_{part} , while the orbital motion of the binaries (reflected in σ_{orb}) remains unaffected. Clusters with a large N are thus less affected by binarity, and allow for a more accurate determination of M_{dyn} than those with small N .

3.2 The half-mass radius R_{hm} and stellar density ρ_{hm}

For a cluster with a given total mass and virial ratio, the velocity dispersion depends strongly on its size: $\sigma_{\text{part}} \propto R_{\text{hm}}^{-1/2}$; see Eq. (1). Particles in a large (i.e.,

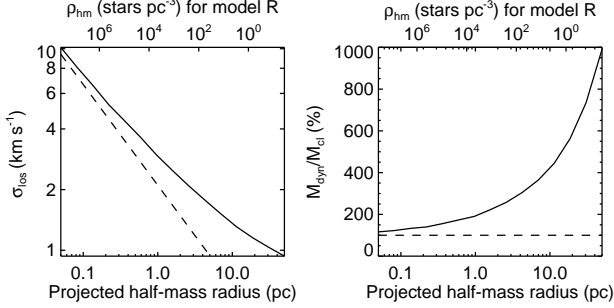


Fig. 1 The effect of the half-mass radius R_{hm} and density ρ_{hm} on the measured line-of-sight velocity dispersion σ_{los} and the overestimation of the dynamical mass of the cluster. The dashed lines indicate the results calculated from the centre-of-mass motion, and the solid curve the results for the *measured* line-of-sight velocities.

sparse) cluster move slower in the potential than in a tight, high-density cluster. The orbital motion of binary systems is independent of the cluster properties. In a low-density cluster the binary orbital motion is thus expected to dominate σ_{los} , while the presence of binaries is negligible in high-density clusters. The dependence on R_{hm} and the average density within the half-mass radius ρ_{hm} is illustrated in Fig. 1. Note that the dynamical mass of a distant massive OB association ($M_{\text{cl}} \approx 10^4 M_{\odot}$; $R_{\text{hm}} \approx 20$ pc) can be overestimated by almost an order of magnitude, if its binaries are not properly taken into account.

3.3 The virial ratio Q

After star formation the remaining gas from which the stars have formed is ejected by stellar winds and supernova explosions. During this phase a star cluster may loose a significant fraction of its mass, resulting in a reduced gravitational potential. The cluster is now out of virial equilibrium, possibly even unbound, and starts expanding. Although Eq. (1) assumes that the cluster is in virial equilibrium, a correction for expanding or contracting clusters is easily made. Let $Q \equiv -E_K/E_P$ be the virial ratio, with E_K the total kinetic energy and E_P the total potential energy of the cluster. Clusters with $Q < 0.5$, $Q = 0.5$ and $Q > 0.5$ are contracting, in virial equilibrium, and expanding, respectively. For any value of Q , the relation between the true mass and the dynamical mass of a star cluster is given by $M_{\text{cl}} = (2Q)^{-1} M_{\text{dyn}}$. Goodwin & Bastian (2006) define the effective star forming efficiency (eSFE) ϵ as the star-forming efficiency that one would derive from the virial ratio under the assumption that the star-forming cloud was originally in virial equilibrium: $Q = (2\epsilon)^{-1}$. Under this assumption, the dynamical mass overestimation is given by $M_{\text{dyn}}/M_{\text{cl}} = \epsilon^{-1}$.

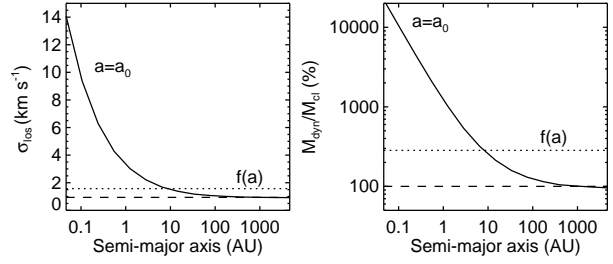


Fig. 2 The effect of the binary semi-major axis a on the measured line-of-sight velocity dispersion σ_{los} and the overestimation of the dynamical mass of the cluster. All cluster properties are listed in Table 1. The solid curves show the results for clusters in which all binaries have an identical $a = a_0$, with a_0 along the horizontal axis. The dotted curve indicate the results for two realistic distributions: $f(a) \propto a^{-1}$ (Öpik's law) and the Duquennoy & Mayor (1991) period distribution. The results for both distributions are indistinguishable in this figure. The dashed lines indicate the results calculated from the centre-of-mass motion.

4 Dependence on binary population properties

The reliability of a dynamical mass determination depends not only on the properties of the cluster (which are reflected in σ_{part}), but also the properties of the binary population (which are reflected in σ_{orb}), in particular on the size of the binary orbits and the binary fraction. The effect of each of these binary population properties is discussed in the sections below.

4.1 The semi-major axis distribution $f(a)$

The distribution over semi-major axes (or periods) is one of the most important parameters that affect the interpretation of the observed σ_{los} , as the orbital velocity of a component in a binary system is proportional to $a^{-1/2}$. Clusters containing wide binaries are less affected by binarity than those containing tight binaries. This effect is clearly shown in Fig. 2. In binary-dominated clusters, which have $\sigma_{\text{los}} \approx \sigma_{\text{orb}}$, the velocity dispersion scales as $\sigma_{\text{los}} \propto a^{-1/2}$, and therefore $M_{\text{dyn}}/M_{\text{cl}} \propto a^{-1}$. In the particle-dominated case (which occurs if most binaries are wide), the dynamical mass is a good representation of the true cluster mass. The intermediate case occurs approximately at $\log(a/R_{\text{hm}}) \approx -4.7$, where R_{hm} is the half-mass radius of the cluster. Note that the two most commonly used orbital size distributions, $f(a) \propto a^{-1}$ (Öpik's law; e.g. Poveda & Allen 2004) and the log-normal period distribution (Duquennoy & Mayor 1991) practically give the same results.

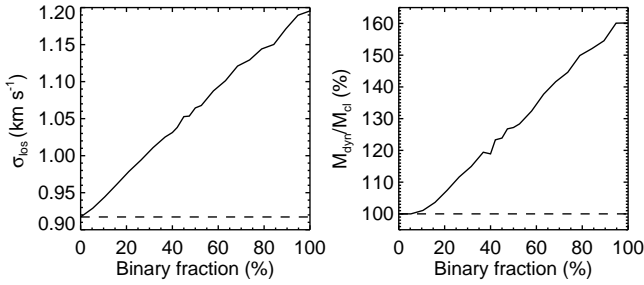


Fig. 3 The effect of the binary fraction F_M on the measured line-of-sight velocity dispersion σ_{los} and the overestimation of the dynamical mass of the cluster. Model parameters are listed in Table 1. The dashed lines indicate the results calculated from the centre-of-mass motion, and the solid curve the results for the *measured* line-of-sight velocities.

4.2 The binary fraction F_M

The binary fraction is an important parameter, as it determines the relative weight that is given by σ_{part} (the single stars) and σ_{orb} (the binaries) to the measured value of σ_{los} . The dynamical mass of a star cluster with a low binary fraction is expected to be only barely overestimated. As the binary fraction increases, the overestimation gradually becomes larger. In the intermediate-case, the dynamical mass overestimation scales more or less linearly with F_M , which is illustrated in Fig. 3.

4.3 The eccentricity distribution $f(e)$

Stars in an eccentric orbit spend most of their time near apastron, where their velocity is small, and a small fraction of their time near periastron, where their velocity is large. The average velocity of a set of eccentric binaries at a certain point in time is therefore relatively small. For a cluster with highly eccentric orbits, the contribution of σ_{orb} to σ_{los} is therefore smaller than for a similar cluster with circular binaries. The dynamical mass overestimation thus decreases with increasing average eccentricity. However, the effect of an incorrectly adopted eccentricity distribution on the calculated M_{dyn} is small, as compared to that of the uncertainty in $f(a)$, F_M , and the selection effects. For model R our simulations show $M_{\text{dyn}}/M_{\text{cl}} = 80\%$ for a cluster with circular binaries, while $M_{\text{dyn}}/M_{\text{cl}} = 50\%$ if all binaries have $e = 0.95$.

4.4 The mass ratio distribution $f(q)$

Equal-mass stars in a binary system orbit each other at equal velocities. For a very low mass ratio binary,

the massive primary star barely moves, while the low-mass companion orbits at high velocity. Depending on which star is measured, the orbital velocity contribution to σ_{los} can be small or large. Most frequently the velocity of the brightest, and therefore most massive star is measured. A higher average mass ratio thus leads to a larger dynamical mass overestimation. However, in practice the effect of an uncertainty in the mass ratio distribution is much smaller than for an uncertainty in $f(a)$, F_M and the selection effects.

5 Selection effects

Selection effects play an important role for the interpretation of the measured σ_{los} , in particular (i) the projected radius from the cluster centre at which the measurement is performed and (ii) the stellar mass range that is included in the observations. The line-of-sight velocity dispersion of the centres-of-mass at a certain projected distance ρ from the cluster centre is

$$\sigma_{\text{part}}^2(\rho) = \frac{3\pi}{64} \frac{GM_{\text{cl}}}{R_{\text{hm}}} \left(1 + \frac{\rho^2}{R_{\text{hm}}^2}\right)^{-1/2} \quad (2)$$

(Heggie & Hut 2003). An expression for the dynamical mass overestimation as a function of ρ is obtained by substituting Eq. (2) into Eq. (1):

$$\frac{M_{\text{dyn}}}{M_{\text{cl}}} \approx \sqrt{2} \left(1 + \frac{\rho^2}{R_{\text{hm}}^2}\right)^{-1/2}. \quad (3)$$

For velocity dispersions measured in the cluster centre this results in a mass overestimation by $\sim 40\%$. Measurements at the half-mass radius provide the correct M_{dyn} , while measurements in the cluster outskirts result in an underestimation of the mass. A possibly more important selection effect is introduced by the large brightness difference between stars of different masses. In reality, the determination of σ_{los} is dominated by the properties of stars in a certain mass range (more specifically, a certain brightness range). The measured σ_{los} may therefore not be representative for the cluster as a whole. This may result in a further dynamical mass overestimation (e.g., Kouwenhoven & de Grijs 2007). A detailed analysis of the selection effects is necessary to properly take these selection effects into account.

6 When can binaries be ignored?

When studying a star cluster in detail, it is important to find out how reliable the measured dynamical mass is.

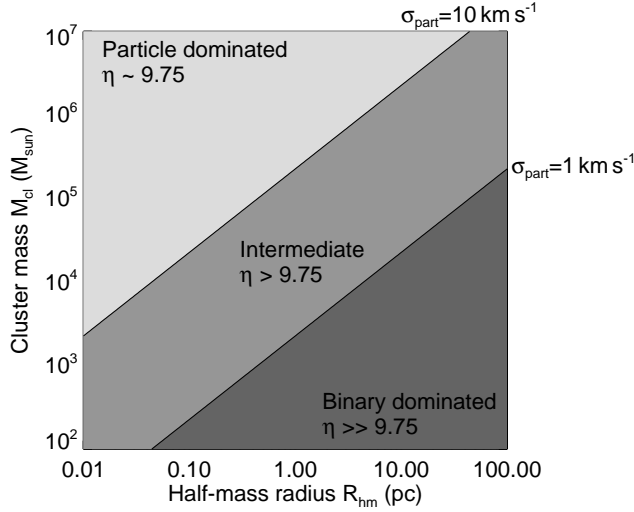


Fig. 4 The effect of binarity on the dynamical mass determination for a cluster with a mass M_{cl} and a half-mass radius R_{hm} . For young massive clusters, binarity generally has a small effect on M_{dyn} , while for distant OB associations the overestimation of M_{dyn} can be up to an order of magnitude.

Fig. 4 shows for clusters of different size R_{hm} and mass M_{cl} whether they are particle-dominated, intermediate-case, or binary-dominated. The figure shows that the low-density OB associations are generally binary-dominated; their dynamical mass as obtained from integrated spectral lines would significantly overestimated their true mass. Young massive clusters, with masses of 10^5 – 10^6 M_{\odot} and typical half-mass radii of a few parsec, are of the intermediate case. Their dynamical masses are overestimated by a few per cent. From a practical point-of-view, Fig. 5 shows how the *measured* velocity dispersion σ_{los} should be interpreted, and how the results depend on the intrinsic binary fraction. In the right-hand panel of Fig. 5 we additionally indicate the downwards shift $\Delta \log(L_V/M_{\text{dyn}}) = \log(M_{\text{dyn}}/M_{\text{cl}})$ in the luminosity-to-mass vs. age diagram as a result of binarity.

7 Conclusions

The total mass of a star cluster is often inferred from its line-of-sight velocity dispersion σ_{los} and half-mass radius R_{hm} , assuming virial equilibrium. The latter approach includes the assumption that no binaries are present. However, most stars are known to be in binary systems, and their orbital motions provide an additional contribution to the measured σ_{los} . The latter value is now no longer representative for the (centre-of-mass) motion of the stars and binaries in the cluster

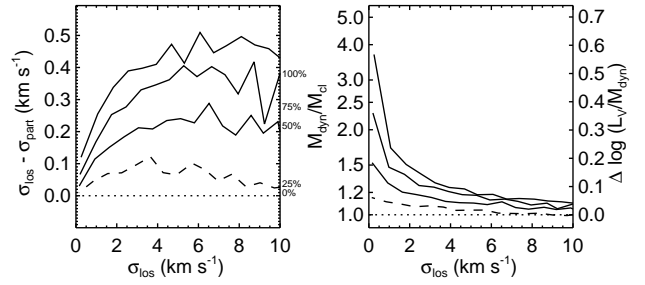


Fig. 5 Given the *measured* line-of-sight velocity dispersion σ_{los} , what is the effect of binarity? Can the effect of binarity on the dynamical mass derivation be ignored? And if not, how severe is the overestimation of the inferred dynamical mass? For a given σ_{los} , the curves indicate the difference $\sigma_{\text{los}} - \sigma_{\text{part}}$ (left-hand panel), and the dynamical mass overestimation $M_{\text{dyn}}/M_{\text{cl}}$ (right-hand panel). Results are shown for models with $F_M = 0\%$ (dotted curves), $F_M = 25\%$ (dashed curves), and for 50%, 75% and 100% (solid curves). We additionally indicate the shift $\Delta \log(L_V/M_{\text{dyn}})$ in the (L_V/M_{dyn}) vs. age diagram that is introduced by the presence of binaries.

potential. This effect may result in a significant dynamical mass overestimation. Depending on the magnitude of the dynamical mass overestimation, we distinguish between three types of clusters: particle-dominated ($\sigma_{\text{orb}} \ll \sigma_{\text{part}}$), intermediate-case ($\sigma_{\text{orb}} \approx \sigma_{\text{part}}$), and binary-dominated clusters ($\sigma_{\text{orb}} \gg \sigma_{\text{part}}$).

The orbital velocity of binaries is independent of the cluster properties (size, mass, etc.). Whether or not binary motion affects σ_{los} is thus depends on the cluster properties. For clusters with a high stellar density (i.e., large M_{cl} or small R_{hm}), M_{dyn} is generally unaffected. In the latter case $\sigma_{\text{part}} > 10$ km s^{-1} . The dynamical mass overestimation increases strongly with (i) a higher binary fraction and (ii) a smaller average orbital size. The dependence on the mass ratio distribution and eccentricity distribution is small: $\Delta(M_{\text{dyn}}/M_{\text{cl}}) \lesssim 5\%$. We additionally show that observing a certain subset of the cluster introduces a selection effects, which may result in a further mass overestimation by up to 40%. Analysis of the brightest (generally massive) stars in the cluster may further overestimate the dynamical mass. The dynamical mass overestimation can be negligible for the most massive clusters, while it may overestimate the true mass by up to an order of magnitude for sparse OB associations. The full results of this study have been presented in Kouwenhoven & de Grijs (2007). A follow-up paper, which treats the selection effects properly, is in preparation.

Acknowledgements M.B.N. Kouwenhoven was supported by PPARC/STFC (grant PP/D002036/1).

References

- Bastian, N., Saglia, R. P., Goudfrooij, P., et al. 2006, *Astron. Astrophys.*, 448, 881
- Duquennoy, A. & Mayor, M. 1991, *Astron. Astrophys.*, 248, 485
- Fischer, D. A. & Marcy, G. W. 1992, *Astrophys. J.*, 396, 178
- Fleck, J.-J., Boily, C. M., Lançon, A., & Deiters, S. 2006, *Mon. Not. R. Astron. Soc.*, 369, 1392
- Goodwin, S. P. & Bastian, N. 2006, *Mon. Not. R. Astron. Soc.*, 373, 752
- Goodwin, S. P. & Kroupa, P. 2005, *Astron. Astrophys.*, 439, 565
- Heggie, D. & Hut, P. 2003, *The Gravitational Million-Body Problem: A Multidisciplinary Approach to Star Cluster Dynamics* (Cambridge University Press)
- Kobulnicky, H. A. & Fryer, C. L. 2007, *Astrophys. J.*, 670, 747
- Kouwenhoven, M. B. N., Brown, A. G. A., Portegies Zwart, S., & Kaper, L. 2007, *Astron. Astrophys.*, 474, 77
- Kouwenhoven, M. B. N., Brown, A. G. A., Zinnecker, H., Kaper, L., & Portegies Zwart, S. F. 2005, *Astron. Astrophys.*, 430, 137
- Kouwenhoven, M. B. N. & de Grijs, R. 2007, *Astron. Astrophys.*, in press (ArXiv:0712.1748)
- Kroupa, P. 2001, *Mon. Not. R. Astron. Soc.*, 322, 231
- Larsen, S. S., Origlia, L., Brodie, J. P., & Gallagher, III, J. S. 2007, *Mon. Not. R. Astron. Soc.*, in press (ArXiv:0710.0547)
- Mandushev, G., Spasova, N., & Staneva, A. 1991, *Astron. Astrophys.*, 252, 94
- Maraston, C., Bastian, N., Saglia, R. P., et al. 2004, *Astron. Astrophys.*, 416, 467
- Mason, B. D., Gies, D. R., Hartkopf, W. I., et al. 1998, *Astron. J.*, 115, 821
- Mathieu, R. D. 1994, *Annu. Rev. Astron. Astrophys.*, 32, 465
- Moll, S. L., Mengel, S., de Grijs, R., Smith, L., & Crowther, P. 2007, *Mon. Not. R. Astron. Soc.*, 382, 1877
- Portegies Zwart, S. F., McMillan, S., Hut, P., & Makino, J. 2001, *Mon. Not. R. Astron. Soc.*, 321, 199
- Poveda, A. & Allen, C. 2004, in *Revista Mexicana de Astronomia y Astrofisica Conference Series*, ed. C. Allen & C. Scarfe, 49
- Smith, L. J. & Gallagher, J. S. 2001, *Mon. Not. R. Astron. Soc.*, 326, 1027
- Spitzer, L. 1987, *Dynamical evolution of globular clusters* (Princeton University Press)