Nucleosynthesis in novae: experimental progress in the determination of nuclear reaction rates

Alain Coc

CSNSM, CNRS/IN2P3, Université Paris Sud, Bâtiment 104, F-91405 Orsay Campus, France

Abstract. The sources of nuclear uncertainties in nova nucleosynthesis have been identified using hydrodynamical nova models. Experimental efforts have followed and significantly reduced those uncertainties. This is important for the evaluation of nova contribution to galactic chemical evolution, gamma–ray astronomy and possibly presolar grain studies. In particular, estimations of expected gamma–ray fluxes are essential for the planning of observations with existing or future satellites.

Keywords: Nuclear Astrophysics, Novae **PACS:** 26.30.Ca,26.50.+x

INTRODUCTION

Novae are thermonuclear runaways occurring at the surface of a white dwarf accreting hydrogen rich matter from its companion in a close binary system[1, 2, 3, 4]. Material from the white dwarf ¹²C and ¹⁶O (CO nova) or ¹⁶O, ²⁰Ne plus some Na, Mg and Al isotopes (ONe nova) provide the seeds for the operation of the CNO cycle and further nucleosynthesis. Novae are supposed to be at the origin of galactic ¹⁵N and ¹⁷O and contribute to the galactic chemical evolution of ⁷Li and ¹³C. In addition they produce radioactive isotopes that could be detected by their gamma-ray emission: ⁷Be (478 keV), 18 F (\leq 511 keV), 22 Na (1.275 MeV) and 26 Al (1.809 MeV). The yields of these isotopes depend strongly on the hydrodynamics of the explosion but also on nuclear reaction rates involving stable and radioactive nuclei. Tests of sensitivity to the reaction rates uncertainties have been done using parametrized[5], semi-analytic[6], post-processed[7] nova models but also with a 1-D hydrodynamical model. Indeed, in a series of papers the impact of nuclear uncertainties in the hot-pp chain[8], the hot-CNO cycle[9], the Na-Mg-Al region[10] and Si-Ar region[11] have been investigated with the Barcelona (SHIVA) hydrocode. In this way, the temperature and density profiles, their time evolution, and the effect of convection time scale were fully taken into account. The nuclear reaction rates whose uncertainties affected most nova nucleosynthesis having been identified, many nuclear physics experiments were conducted to reduce these uncertainties. In this review, we will shortly summarize the experimental progress made in this domain.

HOT CNO CYCLE

The hot–CNO cycle deserves special attention as it is the main source of energy for both type of novae and is the source for the production of ¹³C, ¹⁵N, ¹⁷O (galactic

chemical evolution) and ¹⁸F (gamma–ray astronomy). The positrons produced by ¹⁸F β^+ decay annihilate and are the dominant source of gamma rays during the first hours of a nova explosion[12]. Following a series of hydrodynamical calculations, major nuclear uncertainties on the production of ¹⁷O and ¹⁸F were pointed out in Ref. [9] (hereafter CJHT).

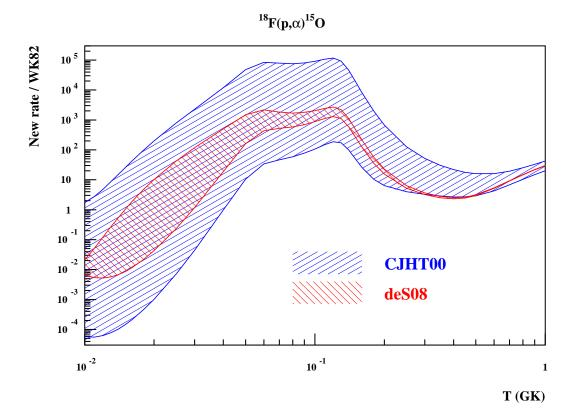


FIGURE 1. Reduced relative uncertainty[18] on the ${}^{18}F(p,\alpha){}^{15}O$ reaction rate. (An update of Fig. 6 in CJHT[9].)

In particular, the ¹⁸F(p, α)¹⁵O reaction was recognized as the main source of uncertainty for the ¹⁸F production, due to the unknown contributions of two low energy resonances. They are postulated at 8 and 38 keV following the spectroscopic work of Utku et al.[13] who identified two ¹⁹Ne levels at $E_X = 6.419$ and 6.449 MeV and assumed that they are the analogs of the $E_X = 6.497$ and 6.528 MeV $3/2^{+19}$ F levels. Two (d,p) transfer reaction experiments, in inverse kinematics with a ¹⁸F beam, were conducted at Louvain–la–Neuve (LLN)[14] and Oak–Ridge (ORNL)[15]. They enabled to extract the neutron spectroscopic factor(s) of the (experimentally unresolved) ¹⁹F analog levels. Since the one to one assignments of these analog levels separated by only 30 keV is not settled, even when assuming the equality of spectroscopic factors between analog levels, it is not possible yet to determine the two resonance relative contributions. However, the extracted spectroscopic factor value imply that they must be included in the calculation of the reaction rate.

In addition, if the spin and parity assignment is correct they should interfere with an

other $3/2^+$ broad resonance located at $E_R = 665$ keV. This latter resonance and the 330 keV, 3/2⁻ have been precisely measured directly[16, 17] at ORNL and LLN. Interferences between the 8, 38 and 665 keV are expected to have a maximum effect right in the energy range of interest for nova. It is hence extremely important to determine their constructive or destructive nature. Until recently, the only constraint in this energy region was provided by an off-resonance measurement[17] at 380 keV with a large error bar. A new direct measurement of the ${}^{18}F(p,\alpha){}^{15}O$ cross section was recently performed at LLN[18] at E_{CM} = 726, 666, 485 and 400 keV. The higher energies correspond to the top of the 665 keV resonances while the lower ones with respectively 180 and 35 counts are located close to the limit of the interference region. With these new results, R-matrix calculations including up to four $3/2^+$ levels were performed to help constrain the Sfactor. Even though more experiments are needed in the interference region, when taking into account those recent measurements[14, 15, 17, 18] the reduction of the uncertainty on the ${}^{18}\text{F}(p,\alpha){}^{15}\text{O}$ reaction rate is important as shown in Figure 1. In CJHT, the uncertainty on ¹⁸F production due to this reaction was a factor of ~ 300 ; it can now be estimated to a factor of ~ 10 .

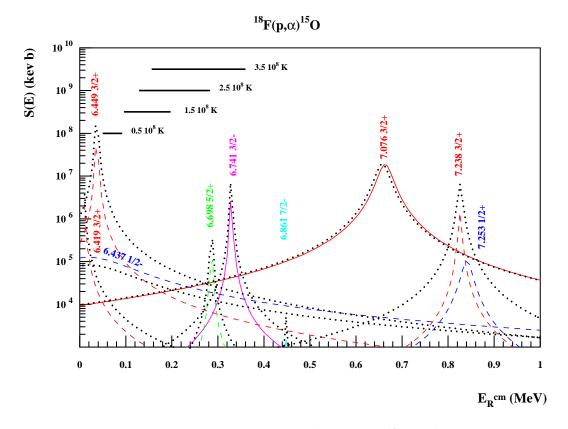


FIGURE 2. (On–line only.) Contributions of known ¹⁹F levels to ¹⁸F(p,α)¹⁵O astrophysical factor (color) compared to the previous situation (black dots) from Fig. 4 in CJHT[9].

We have up to now assumed that the reaction rate is dominated by the three $3/2^+$ and the $3/2^-$ resonances but the comparison with ¹⁹F spectrum suggest that several levels are missing in ¹⁹Ne. In particular two $1/2^+$ ($\ell=0$) broad levels have been predicted by

microscopic[19] calculations, one at ≈ 1 MeV above and another below threshold. If they exist they would lead to a significant contribution in the relevant energy range. Data analysis of an inelastic scattering experiment performed at LLN could provide information on this possible ≈ 1 MeV level[20].

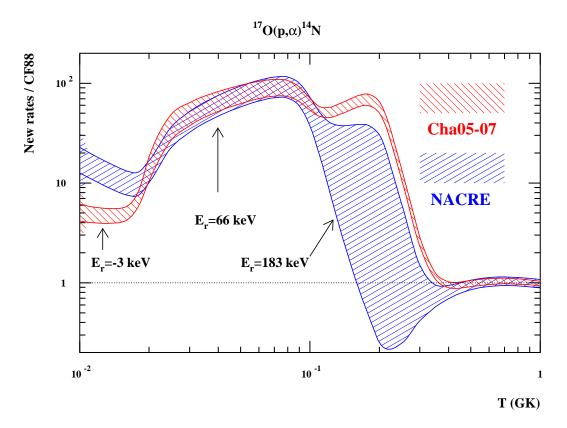


FIGURE 3. Reduced relative uncertainty on the ${}^{17}O(p,\alpha){}^{14}N$ reaction rate[22]. (An update of Fig. 8 in CJHT[9].)

The ¹⁷O(p, α)¹⁴N and ¹⁷O(p, γ)¹⁸F reaction were also identified as sources of uncertainties for the production of ¹⁸F. The latter leads to the formation of ¹⁸F from the ¹⁶O seed nuclei trough the ¹⁶O(p, γ)¹⁷F(β^+)¹⁷O(p, γ)¹⁸F chain while the former diverts the flow reducing both ¹⁸F and ¹⁷O yields. According to the NACRE compilation[21], the uncertainty on these rates came from the, at that time unobserved, resonance around 190 keV resulting in a factor of ~10 additional uncertainty on ¹⁸F production[9]. The NACRE rates were based on experimental data which were found to be inaccurate after several measurements performed first at LENA[23] and in Orsay[22]. There is now a good agreement, on the resonance energy (e.g. 183.2±0.6 keV[22]) and (p, α) strength (e.g. 1.6±0.2 meV[22]) but a small discrepancy concerning the (p, γ) strength (1.2±0.2 μ eV[23] and 2.2±0.4 μ eV[22]).

Figures 3 and 4 display the evolution of the ¹⁷O+p rates since the NACRE compilation showing that they are now both known with sufficiently good accuracy for nova applications. At nova temperatures, the ¹⁷O(p, γ)¹⁸F rate is lower while the ¹⁷O(p, α)¹⁴N rate is higher. As a result, the ¹⁸F and ¹⁷O nova production is smaller. (See Fox et al.[23]

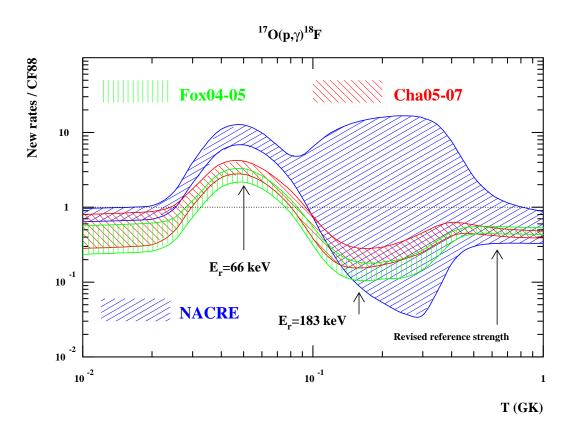


FIGURE 4. Reduced relative uncertainty according to Chafa et al.[22] or Fox et al.[23] on the ${}^{17}O(p,\gamma){}^{18}F$ reaction rate. (An update of Fig. 9 in CJHT[9].)

for reanalysis of of the 66 keV and subthreshold resonance contributions.)

The reaction rates involved in ¹⁸F and ¹⁷O are now much better known and new hydrodynamical calculations are underway to update their yields but also to better understand their nucleosynthesis.

OTHER REGIONS OR REACTIONS

Nuclear uncertainties on the production of ⁷Li and ⁷Be are negligible compared with the hydrodynamics (rise time in temperature)[8]. Even though some nuclear reaction rates are still uncertain, leaks from the CNO cycle are negligible at novae temperatures. In particular, experimental data on the ¹⁵O(α, γ)¹⁹Ne[24] and ¹⁹Ne(p, γ)²⁰Ne[25] are now sufficient to rule out any significant nuclear flow out the CNO cycle. Production of heavier elements rely on the presence of ^{20–22}Ne, ²³Na, ^{24–26}Mg and ²⁷Al in ONe white dwarfs.

²²Na production

The decay of ²²Na ($\tau_{1/2} = 2.6 \text{ y}$) is followed by the emission of a 1.275 MeV photon. Observations have up to now only provided upper limits, compatible with model predictions, for this gamma ray emission. Its detection remains a goal for present (Integral) and future gamma-ray observatories. Calculating the expected ²²Na yields used to be hampered by the nuclear uncertainties on the ²¹Na(p, γ)²²Mg and ²²Na(p, γ)²³Mg reaction rates[10].

Destruction of ²²Na in nova proceeds through the ²²Na(p, γ)²³Mg reaction. Since the NACRE compilation a Gammasphere experiment[26] and a β -decay experiment[27] have improved the ²³Mg spectroscopy, reducing by a factor of ~10 the uncertainty below 10⁸ K. Unfortunately, they also discovered a new level which could lead to a yet unobserved resonance at 190 keV. The rate uncertainty at nova temperatures remains large: a factor of ~10.

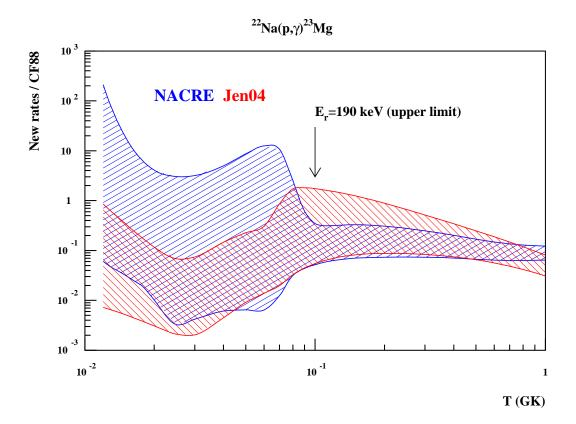


FIGURE 5. (On–line only.) Evolution of the 22 Na(p, γ) 23 Mg reaction rate uncertainty since Ref. [10].

Photodisintegration of ²²Mg, important at nova temperatures, prevents further processing but the ²¹Na(p, γ)²²Mg reaction remains important for ²²Na production. It is a branching point between ²¹Na(p, γ)²²Mg(β^+)²²Na and ²¹Na(β^+)²¹Ne(p, γ)²²Na, affecting the timescale and hence the ²²Na production[10]. The uncertainty on this rate used to come from the unknown contributions of three unobserved resonances associated with the $E_X = 5.714$, 5.837 and 5.962 MeV ²²Mg levels. Thanks to experiments conducted at

the TRIUMF-ISAC facility with a ²¹Na beam, *i*) the $E_R = 206 \text{ keV}$ ($E_X = 5.714 \text{ MeV}$) resonance strength has been precisely measured[28] and *ii*) the contribution of the others was found to be negligible[29].

²⁶Al production

With its long lifetime, ${}^{26g.s.}$ Al ($\tau_{1/2} = 0.717$ My) a single nova gamma ray emission (1.809 MeV) is far too faint to be observable but novae can contribute to the accumulation of this isotope in the Galaxy. The major nuclear uncertainties affecting its production were identified to be the 25 Al(p, γ) 26 Si and ${}^{26g.s.}$ Al(p, γ) 27 Si[10]. The ${}^{26g.s.}$ Al(p, γ) 27 Si reaction governs 26 Al ground state destruction in novae. For

The ^{26g.s.} Al(p, γ)²⁷Si reaction governs ²⁶Al ground state destruction in novae. For nucleosynthesis calculations, its rate was often adopted from the *unpublished* work of Vogelaar. The NACRE compilation excluding unpublished results assigns a large uncertainty to this rate at nova temperature. The strength of the $E_R = 188$ keV resonance was at the origin of this uncertainty and influenced directly the ²⁶Al production [10]. It has now been measured directly with a ²⁶Al beam at the TRIUMF-ISAC facility and found[30] to be within a factor of 1.6 from the unpublished Vogelaar's value. Nevertheless, the uncertainty remains large (orders of magnitudes) below 10⁸ K because of the lack of information on lower energy resonances.

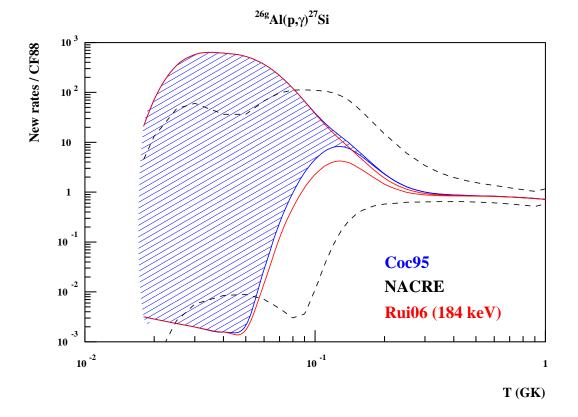


FIGURE 6. (On–line only.) Evolution of the ${}^{26}Ap(p,\gamma){}^{27}Si$ reaction rate uncertainty since Ref. [10].

Depending on the initial ²⁴Mg abundance, the ²⁵Al(p, γ)²⁶Si can have a crucial role in the formation of ^{26g.s.}Al as it provides a diversion from the ²⁴Mg(p, γ)²⁵Al(β^+)²⁵Mg(p, γ)²⁶g.s.</sup>Al flow. Following ²⁵Al(p, γ), ²⁶Si can either decay to the short lived isomeric ²⁶Al level or be destroyed by subsequent proton capture[31]. In either cases, it bypasses the long lived ²⁶Al and gamma emitting ground state. (At nova temperature, ²⁶Al isomer and ground states have to be considered as separate species[32].) Orders of magnitudes uncertainties arose from missing ²⁶Si levels, in particular a 3⁺ (ℓ =0). Spectroscopic studies[33, 34, 35, 36, 37] of ²⁶Si have lead to the localization of a 4⁺ and a 1⁺ level and the probable localization of the 3⁺ level at $E_X = 5.912$ MeV and 0⁺ level at $E_X = 5.946$ MeV. The corresponding resonance strengths have not been measured, but the uncertainty on this rate has been considerably reduced.

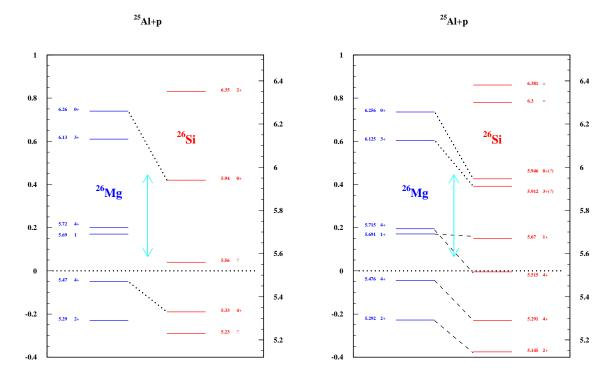


FIGURE 7. (On–line only.) Progress in ²⁶Si spectroscopy for the ²⁵Al(p, γ)²⁶Si reaction rate since Ref. [10]. The arrow represent the region of interest for nova nucleosynthesis.

Heavy elements production

There is normally no significant amount of elements beyond aluminum found in white dwarfs composition. Hence, the production of "heavy elements", i.e. from silicon to argon, rely on the nuclear flow out of the Mg-Al region through ²⁸Si and subsequently through ³⁰P whose relatively long lifetime ($\tau_{1/2}$ = 2.5 mn) may halt the flow unless the ³⁰P(p, γ)³¹S is fast enough. This reaction is also important to calculate the silicon

isotopic ratios to be compared to values measured in some presolar grains that may have a nova origin[38]. Due to the limited spectroscopic data available for the ³¹S nucleus, up to now an Hauser–Feshbach rate was used in nova nucleosynthesis calculations. This statistical model, assuming a high level density, is certainly not appropriate for such a low mass nucleus and temperature domain. The uncertainty was difficult to determine but two orders of magnitudes was the usual estimate. The ³¹S spectroscopy is not yet completed in the range of excitation energy important for nova but about ten levels have been observed[39, 40, 41, 42, 43] in that region with spins and parities generally assigned. The relatively high level density prevented all these levels to be experimentally resolved so that confirmations would be welcomed. The resonance strength used to calculate the thermonuclear reaction rate are also obtained by *assuming* typical values for spectroscopic factors. The resulting reaction rate, even though still uncertain, present a significant improvement and seems[43] close to the Hauser–Feshbach one used in previous nucleosynthesis calculations.

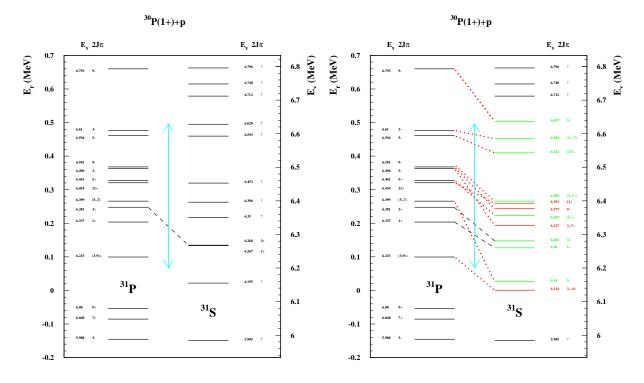


FIGURE 8. (On–line only.) Progress in ³¹S spectroscopy for the ${}^{30}P(p,\gamma){}^{31}S$ reaction rate since Ref. [11].

CONCLUSIONS

Detailed calculations performed with the SHIVA hydrodinamical code have enable the identification of nuclear uncertainties affecting nova nucleosynthesis. We see that less than ten years after, great progress have been made thanks to experimental efforts, in particular for the ¹⁷O(p, γ)¹⁸F, ¹⁷O(p, α)¹⁴N, ¹⁸F(p, γ)¹⁹Ne, ¹⁸F(p, α)¹⁵O, ²¹Na(p, γ)²²Mg, ²²Na(p, γ)²³Mg ²⁵Al(p, γ)²⁶Si, ^{26g.s.}Al(p, γ)²⁷Si and ³⁰P(p, γ)³¹S reactions that were identified as the most influential. However, further efforts are required for the ²²Na(p, γ)²³Mg, ²⁵Al(p, γ)²⁶Si, ³⁰P(p, γ)³¹S reactions and especially for the ¹⁸F(p, α)¹⁵O reaction. For this last reaction where contribution of interfering broad resonance tails are essential, progress should come from direct measurements with intense ¹⁸F beam (TRIUMF) or from indirect (THM[44]) measurement planned at the CRIB of the Center for Nuclear Studies (Wako).

ACKNOWLEDGMENTS

I am indebted to Margarita Hernanz and Jordi José for a now more than twelve years collaboration on nova nucleosynthesis and to Nicolas de Séréville for frequent discussions. Many thanks also to Carmen Angulo, Christian Iliadis, Faïrouz Hammache, François de Oliveira Santos and Claudio Spitaleri for long time collaborations.

REFERENCES

- 1. S. Starrfield, J.W. Truran, W.M. Sparks, and G.S. Kutter, Astrophys. J., 176, 169 (1972).
- R.D. Gehrz, J.W. Truran, R.E. Williams, and S. Starrfield, Publ. Astron. Soc. Pacific, 743, 3–26 (1998).
- 3. J. José and M. Hernanz, Astrophys. J., 494, 680 (1998).
- 4. J. José and M. Hernanz, J. Phys., G34, R431–R458 (2007).
- 5. L. van Wormer, J. Goerres, C. Iliadis, M. Wiescher and F.-K. Thielemann, Astrophys. J., **432**, 326 (1994).
- 6. A. Coc, R. Mochkovitch, Y. Oberto, J.-P. Thibaud and E. Vangioni-Flam, Astron. Astrophys., **299**, 479-492 (1995).
- 7. C. Iliadis, A. Champagne, J. José, S. Starrfield, and P. Tupper, Astrophys. J. S., 142, 105 (2002).
- 8. M. Hernanz, J. José, A. Coc, and J. Isern, Astrophys. J., 465, L27-L30 (1996) [astro-ph/9604102].
- 9. A. Coc, M. Hernanz, J. José, and J.P. Thibaud (CJHT), Astron. Astrophys., **357**, 561–571 (2000) [astro-ph/0003166].
- 10. J. José, A. Coc and M. Hernanz, Astrophys. J., 520, 347-360 (1999) [astro-ph/9902357].
- 11. J. José, A. Coc, and M. Hernanz Astrophys. J., 560, 897–906 (2001) [astro-ph/0106418].
- 12. J. Gomez-Gomar, M. Hernanz, J. José and J. Isern, Mon. Not. R. Astron. Soc., 296, 913 (1998).
- 13. S. Utku, J.G. Ross, N.P.T. Bateman, D.W. Bardayan, A.A. Chen et al., Phys. Rev., C57, 2731 (1998).
- 14. N. de Séréville, A. Coc, C. Angulo, M. Assunção, D. Beaumel et al., Phys. Rev., C67 052801(2003)[nucl-ex/0304014] and Nucl. Phys., A791, 251–266 (2007) [nucl-ex/0702034].
- 15. R.L.Kozub, D.W.Bardayan, J.C.Batchelder, J.C.Blackmon, C.R.Brune et al., Phys. Rev., C71, 032801 (2005) and Phys. Rev., C73, 044307 (2006).
- 16. R.Coszach, M.Cogneau, C.R.Bain, F.Binon, T.Davinson et al. Phys. Lett., **353B**, 184 (1995); see also references in Ref. [14].
- 17. D.W.Bardayan, J.C.Batchelder, J.C.Blackmon, A.E.Champagne, T.Davinson et al., Phys. Rev. Lett., **89**, 262501 (20002) *and references therein*.
- 18. N. de Séréville, C. Angulo, A. Coc, N. L. Achouri, A. Casarejos et al., submitted.
- 19. M.Dufour & P.Descouvemont, Nucl. Phys., A785, 381 (2007).
- 20. F. de Oliveira-Santos and J.C. Dalouzy, private communication.
- 21. C. Angulo, M. Arnould, M. Rayet, P. Descouvemont, D. Baye et al. (NACRE), Nucl. Phys., A656, 3-183 (1999) and http://pntpm.ulb.ac.be/nacre.htm.

- 22. A. Chafa, V. Tatischeff, P. Aguer, S. Barhoumi, A. Coc et al., Phys. Rev. Lett., **95**, 031101 (2005) and Phys. Rev., **C75**, 035810 (2007).
- 23. C. Fox, C. Iliadis, A.E. Champagne et al., Phys. Rev. Lett., **93**, (2004) 081102 and Phys. Rev., **C71**, 055801 (2005).
- 24. W.P. Tan, J.L. Fisker, J. Görres, M. Couder, and M. Wiescher, Phys. Rev. Lett., 98, 242503 (2007).
- 25. M. Couder, C. Angulo, E. Casarejos, P. Demaret, P. Leleux, and F. Vanderbist, Phys. Rev., C69, 022801 (2004).
- D.G. Jenkins, C.J. Lister, R.V.F. Janssens, T.L. Khoo, E.F. Moore et al., Phys. Rev. Lett., 92, 031101 (2004)
- 27. V.E. Iacob, Y. Zhai, T. Al-Abdullah, C. Fu, J.C. Hardy et al., Phys. Rev., C74, 045810 (2006).
- 28. S. Bishop, R.E. Azuma, L. Buchmann, A.A. Chen, M.L. Chatterjee et al., Phys. Rev. Lett., **90**, 162501 (2003).
- 29. J.M. D'Auria, R.E. Azuma, S. Bishop, L. Buchmann, M.L. Chatterjee et al., Phys. Rev., C69, 065803 (2004).
- 30. C. Ruiz, A. Parikh, J. José, L. Buchmann, J.A. Caggiano et al., Phys. Rev. Lett., 96, 252501 (2006).
- 31. Y. Togano et al., these proceedings.
- 32. A. Coc, M.-G. Porquet and F. Nowacki Phys. Rev., C61, 015801 (2000) [astro-ph/9910186].
- 33. D.W. Bardayan, J.C. Blackmon, A.E. Champagne, A.K. Dummer, T. Davinson et al., Phys. Rev., C65, 032801 (2002).
- 34. J.A. Caggiano, W. Bradfield-Smith, R. Lewis, P.D. Parker, D.W. Visser et al., Phys. Rev., 65, 055801 (2002).
- 35. Y. Parpottas, S.M. Grimes, S. Al-Quraishi, C.R. Brune, T.N. Massey et al., Phys. Rev., C70, 065805 (2004).
- 36. D.W. Bardayan, J.A. Howard, J.C. Blackmon, C.R. Brune, K.Y. Chae et al., Phys. Rev., C74, 045804 (2006).
- D. Seweryniak, P.J. Woods, M.P. Carpenter, T. Davinson, R.V.F. Janssens et al., Phys. Rev., C75, 062801 (2007).
- 38. S. Amari, X. Gao, L.R. Nittler, E. Zinner, J. José et al., Astrophys. J., 551, 1065 (2001).
- 39. D.G. Jenkins, C.J. Lister, M.P. Carpenter, P. Chowdhury, N.J. Hammond et al., Phys. Rev., C72, 031303 (2005)
- 40. D.G. Jenkins, A. Meadowcroft, C.J. Lister, M.P. Carpenter, P. Chowdhury et al., Phys. Rev., C73, 065802 (2006).
- 41. A. Kankainen, T. Eronen, S.P. Fox, H.O.U. Fynbo, U. Hager et al., European Physical Journal, A27, 67 (2006).
- 42. Z. Ma, D.W. Bardayan, J.C. Blackmon, R.P. Fitzgerald, M.W. Guidry et al., Phys. Rev., C76, 015803 (2007).
- 43. C. Wrede, J.A. Caggiano, J.A. Clark, C. Deibel, A. Parikh, and P.D. Parker, Phys. Rev., C76, 052802(R) (2007).
- 44. C. Spitaleri, these proceedings; L. Sergi et al., these proceedings.