## Measurement of *b*-baryons with the CDF II detector

Joachim Heuser for the CDF Collaboration

Institut für Experimentelle Kernphysik, University of Karlsruhe, Wolfgang-Gaede-Str. 1, 76131 Karlsruhe, Germany

E-mail: joachim.heuser@ekp.uka.de

Abstract. We report the observation of new bottom baryon states. The most recent result is the observation of the baryon  $\Xi_b^-$  through the decay  $\Xi_b^- \to J/\psi\Xi^-$ . The significance of the signal corresponds to 7.7 $\sigma$  and the  $\Xi_b^-$  mass is measured to be 5792.9 ± 2.5(stat.) ± 1.7(syst.) MeV/c<sup>2</sup>. In addition we observe four resonances in the  $\Lambda_b^0 \pi^{\pm}$  spectra, consistent with the bottom baryons  $\Sigma_b^{(*)\pm}$ . All observations are in agreement with theoretical expectations.

### 1. Introduction

The quark model has been very successful in describing the spectroscopy of hadrons, both for light hadrons as well as for hadrons with heavy quarks. The spectroscopy of heavy baryons (or mesons) provides an interesting laboratory for understanding the theory of strong interactions, Quantum Chromodynamics (QCD), in a regime where perturbation calculations cannot be applied. In effective models of the heavy hadron systems, like heavy quark effective theory (HQET) [1], the degrees of freedoms of the heavy quark are considered decoupled from those of the light quarks, so that a heavy baryon system can be modeled in a similar way as the helium atom is modeled.

Experimental results in the *b*-baryon sector have so far been limited to one single state, the  $\Lambda_b^0$  with quark content (udb). In these proceedings we present the observation and the mass measurement of further *b*-baryon states: the  $\Xi_b^-$  state [2] and the  $\Sigma_b^{(*)\pm}$  states [3].

### 2. Observation of the bottom baryon $\Xi_h^-$

The baryon with quark content (dsb) and spin  $S = \frac{1}{2}$  is labelled  $\Xi_b^-$  in the baryon naming scheme. Using 1.9 fb<sup>-1</sup> of data collected with the CDF II detector,  $\Xi_b^-$  candidates are reconstructed in the decay chain  $\Xi_b^- \to J/\psi \Xi^-$ , where  $J/\psi \to \mu^+\mu^-$ ,  $\Xi^- \to \Lambda\pi^-$ , and  $\Lambda \to p\pi^-$ .

An important feature of the analysis is that the intermediate  $\Xi^-$  baryon can be tracked by precision measurements in the silicon layers of the CDF II detector, since the  $\Xi^-$  is a charged and long-lived particle. This significantly improves the secondary vertex resolution and strongly helps to suppress background of random  $\Lambda\pi^-$  combinations.

It is expected that the mass splitting between the *b*-baryons  $\Lambda_b$  and  $\Xi_b$  is similar to that between the *c*-baryons  $\Lambda_c$  and  $\Xi_c$ , leading to an expected value of ~ 5.8 GeV/c<sup>2</sup> for the  $\Xi_b$  mass [5, 6]. Furthermore the decay properties should be dominated by the weak transition of the *b*-quark, so that the decay of the  $\Xi_b$  should show similarities to those of other weakly decaying *b*-hadrons. The last fact is exploited to choose an unbiased selection procedure of the  $\Xi_b^-$ -candidates. A

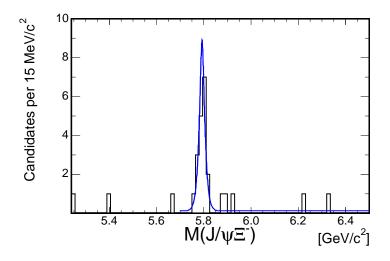


Figure 1. The mass distribution of  $\Xi_b^-$  candidates after cut optimization. Also shown is the projection of the used fit function, yielding 17.5±4.3  $\Xi_b^-$  candidates.

sample of ~ 30,000  $B^+ \rightarrow J/\psi K^+$  decays, which are kinematically similar to the desired  $\Xi_b^- \rightarrow J/\psi \Xi^-$  decays, is used to optimize the selection. The result is shown in Fig. 1. A clear signal is visible and its mass is measured to be 5792.9 ± 2.5(stat.) ± 1.7(syst.) MeV/c<sup>2</sup>. This is in good agreement with a recent measurement from D0 [4] and with theory predictions. The probability to observe a background fluctuation of this size is evaluated to be  $6.6 \times 10^{-15}$ , corresponding to a signal significance of 7.7 $\sigma$ .

# 3. Observation of the bottom baryon states $\Sigma_b^{\pm}$ and $\Sigma_b^{\pm *}$

The charged  $\Sigma_b$  baryon states have quark content (uub) and (ddb). In HQET, the light diquark system, treated separately from the *b*-quark, has isospin I = 1 and spin j = 1. Together with the *b*-quark the light quarks form the isospin triplet  $\Sigma_b^+$ ,  $\Sigma_b^0$ ,  $\Sigma_b^-$  (the corresponding isospin singlet baryon state is the  $\Lambda_b^0$ ). The spin j = 1 of the diquark system can couple with that of the *b*-quark to either  $J = \frac{1}{2}$  or  $J = \frac{3}{2}$ . The triplet states with  $J = \frac{1}{2}$  form the ground state  $\Sigma_b$ baryons, while the states with  $J = \frac{3}{2}$  are labelled  $\Sigma_b^*$ . The range of theoretical predictions for the expected masses is shown in Tab. 1.

**Table 1.** Mass and width predictions for the  $\Sigma_b^{\pm(*)}$ . See [3] for an extensive list of references.

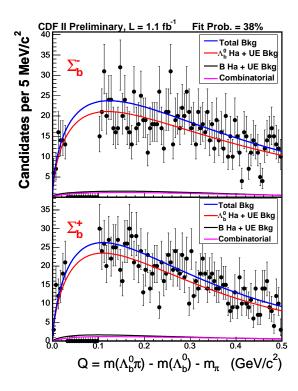
Quantity	$\left(\mathrm{MeV}/\mathrm{c}^2\right)$
$m(\Sigma_b) - m(\Lambda_b^0)$ $m(\Sigma_b^*) - m(\Sigma_b)$ $m(\Sigma_b^-) - m(\Sigma_b^+)$	$180 - 210 \\ 10 - 40 \\ 5 - 7$
$\frac{\Gamma(\Sigma_b), \Gamma(\Sigma_b^*)}{\Gamma(\Sigma_b)}$	$\sim 8, \sim 15$

**Table 2.** Measured masses for the  $\Sigma_b^{\pm(*)}$  states, calculated from the Q values with  $m(\Lambda_b^0)$  from [7].

State	Mass $(MeV/c^2)$
$\begin{array}{c} \Sigma_b^+ \\ \Sigma_b^- \\ \Sigma_b^{*+} \\ \Sigma_b^{*-} \end{array}$	$\begin{array}{l} 5807.8^{+2.0}_{-2.2}(\mathrm{stat.})\pm1.7(\mathrm{syst.})\\ 5815.2^{+1.0}_{-1.0}(\mathrm{stat.})\pm1.7(\mathrm{syst.})\\ 5829.0^{+1.6}_{-1.8}(\mathrm{stat.})^{+1.7}_{-1.8}(\mathrm{syst.})\\ 5836.4^{+2.0}_{-2.0}(\mathrm{stat.})^{+1.8}_{-1.7}(\mathrm{syst.})\end{array}$

The search is based on 1.1 fb<sup>-1</sup> of data using the decay mode  $\Sigma_b^{\pm(*)} \to \Lambda_b^0 \pi^{\pm}$ , where  $\Lambda_b^0 \to \Lambda_c^+ \pi^-$  and  $\Lambda_c^+ \to p K^- \pi^+$ . A sample with ~ 3200  $\Lambda_b^0$  baryons is combined with charged pion tracks to obtain the  $\Sigma_b^{\pm(*)}$  candidates. The search is performed in the variable  $Q = m(\Lambda_b^0 \pi^{\pm}) - m(\Lambda_b^0) - m(\pi^{\pm})$  to minimize the contribution of the mass resolution of each  $\Lambda_b^0$  candidate. During the cut optimization process and the determination of the background contributions, the signal region, estimated from theory predictions, is kept blinded (see Fig. 2).

After unblinding the spectrum, an excess is observed in the signal region. The  $\Sigma_b^{-(*)}$  and  $\Sigma_b^{+(*)}$  spectra are fitted simultaneously with an unbinned maximum likelihood fit, where  $m(\Sigma_b^{+*}) - m(\Sigma_b^{+})$  is constrained to be identical to  $m(\Sigma_b^{-*}) - m(\Sigma_b^{-})$ . The projection of the fit result is shown in Fig. 3 and the measured  $\Sigma_b^{\pm(*)}$  masses are listed in Tab. 2. The null hypothesis (no signal) is excluded by more than five standard deviations and, except for the  $\Sigma_b^+$  signal, each single signal has a significance exceeding three standard deviations.



**Figure 2.** The Q spectra and the background estimation of the  $\Sigma_b^{-(*)}$  (top figure) and  $\Sigma_b^{+(*)}$  (bottom figure) candidates after cut optimization.

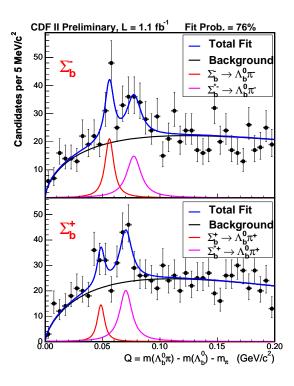


Figure 3. The fit to the Q spectra after unblinding the signal region.

### 4. Conclusions

In summary, the CDF Collaboration has observed both the four lowest-lying charged  $\Sigma_b^{\pm(*)}$  baryons as well as the negatively charged  $\Xi_b^-$  baryon. All results are in good agreement with theoretical predictions.

#### References

- [1] Manohar A V and Wise M B 1994 Phys. Rev. D49 1310-1329 (Preprint arXiv:hep-ph/9308246v2)
- [2] Aaltonen T et al. (CDF) 2007 Phys. Rev. Lett. 99 052002 (Preprint arXiv:0707.0589v2 [hep-ex])
- [3] Aaltonen T et al. (CDF) 2007 First observation of heavy baryons  $\Sigma_b$  and  $\Sigma_b^*$  (*Preprint* arXiv:0706.3868v1 [hep-ex])
- [4] Abazov V M et al. (D0) 2007 Phys. Rev. Lett. 99 052001 (Preprint arXiv:0706.1690v3 [hep-ex])
- [5] Jenkins E E 1996 Phys. Rev. **D54** 4515-4531 (Preprint arXiv:hep-ph/9603449v2)
- [6] Ebert D, Faustov R N and Galkin V O 2005 Phys. Rev. D72 034026 (Preprint arXiv:hep-ph/0504112v2)
- [7] Acosta D et al. (CDF) 2006 Phys. Rev. Lett. 96 202001 (Preprint arXiv:hep-ex/0508022v1)