Structure and Nuclear Composition of General Relativistic, Magnetohydrodynamic Outflows from Neutrino-Cooled Disks

Yudith Barzilay and Amir Levinson¹

ABSTRACT

We compute the structure and degree of neutronization of general relativistic magnetohydrodynamic (GRMHD) outflows originating from the inner region of neutrinocooled disks. We consider both, outflows expelled from a hydrostatic disk corona and outflows driven by disk turbulence. We show that in outflows driven thermally from a static disk the electron fraction quickly evolves to its equilibrium value which is dominated by neutrino capture. Those outflows are generally proton rich and, under certain conditions, can be magnetically dominated. They may also provide sites for effective production of ⁵⁶Ni. Centrifugally driven outflows and outflows driven by disk turbulence, on the other hand, can preserve the large in-disk neutron excess. Those outflows are, quite generally, subrelativistic by virtue of the large mass flux driven by the additional forces.

Subject headings: accretion, accretion disks - gamma rays: bursts - MHD - nuclear reactions, nucleosynthesis, abundances - relativity

1. Introduction

The structure and nuclear composition of outflows from a disk accreting rapidly onto a central black hole is a topic of considerable interest. Such systems are believed to form following the collapse of rotating massive stars in failed supernovae events (collapsars), or the merger of neutron stars and black holes, and there is some evidence that link them to GRBs. For the range of accretion rates ($\dot{M}_{acc} \sim 0.01 - 10 \ M_{\odot} \ yr^{-1}$) and viscosity parameters ($\alpha_{vis} \sim 0.01 - 0.1$) anticipated, the disk surrounding the black hole is sustained at MeV temperatures and its midplane density is high, in excess of $10^{10} \ \text{gr cm}^{-3}$ (e.g., Popham et al., 1999). Under such conditions the inner parts of the disk, within about 10 to $100r_g$ depending on parameters, consist of neutron rich matter that cools predominantly via emission of MeV neutrinos (Popham et al. 1999; Di Matteo et al. 2002; Kohri & Mineshing 2002; Pruet at al. 2003; Chen & Beloborodov 2007, hereafter CB07). For $\dot{M}_{acc} \gtrsim 0.1$ and $\alpha_{vis} \lesssim 0.03$ the neutron-to-proton ratio within $10r_g$ exceeds 30 (CB07).

Viscous and neutrino heating of the upper disk layers drives a powerful wind from the disk. This wind is most likely baryon rich and expands at sub or mildly relativistic speeds except, perhaps,

¹School of Physics & Astronomy, Tel Aviv University, Tel Aviv 69978, Israel; Levinson@wise.tau.ac.il

inside a core containing the putative baryon poor GRB jet. The baryon rich wind emanating from the disk is a potential site for efficient nucleosynthesis (Pruet et al. 2003, 2004), and may account for the SN-like features observed in several long GRBs. It may also play an important role in the collimation of the central GRB-producing jet (Levinson & Eichler 2000; Alloy et al. 2000; Rosswog & Ramirez-Ruiz 2003; Alloy et al. 2005; Bromberg & Levinson 2007). The latter may be launched magnetically from the very inner regions of the disk (e.g., Vlahakis & Konigl 2003; Levinson 2006) or may be produced via a Blandford-Znajek mechanism (Levinson & Eichler 1993; Meszaros & Rees 1997; Van Putten 2001; Van Putten & Levinson 2003). If, as often assumed, the GRB jet picks up nuclei from the disk (e.g., Derishev et al. 1999; Beloborodov 2003) then it may contain matter with a large neutron excess that is likely to affect its dynamics (Fuller et al. 2000; Vlahakis, Peng & Konigl 2003; Rossi et al. 2005), as well as some of the characteristics of the afterglow emission (e.g., Derishev et al. 1999; Bachall & Meszaros 2000).

Whether disk outflows can preserve the large in-disk neutron excess is yet an open issue. Pruet et al. (2004) constructed a simple model of hydrodynamic disk winds and argued that in such winds the electron fraction typically evolves to $Y_e \gtrsim 0.5$. They also pointed out that lower values of the asymptotic electron fraction are expected in centrifugally driven winds. Their model assumes effectively that the outflow is ejected from a hydrostatic corona, where the density is high and the flow velocity is very small. As proposed by Beloborodov (2003), turbulent mixing can lift up neutron-rich matter from the inner disk layers to its surface on a timescale much shorter than the neutronization time. A fraction of this circulating material may then be ejected as an outflow, in which case the conditions at the base of the flow may be vastly different than those expected in the case of an outflow from a hydrostatic corona.

In a recent paper (Levinson 2006; hereafter LE06) a model for GRMHD outflow from a neutrino-cooled disk has been developed and employed to calculate the structure of the outflow in the sub-slow magnetosonic region and the mass loading of the outflow. The method used to compute the mass flux is outlined in §2 below. The principle conclusion drawn in that paper is that ejection of relativistic outflows from the innermost disk radii, within several r_g or so, is possible in principle for certain magnetic field configurations even in non-rotating black holes, provided the neutrino luminosity is sufficiently low, $L_{\nu} \leq 10^{52}$ erg s⁻¹, and the magnetic field is sufficiently strong, $B \sim 10^{15}$ G. The conditions found to be optimal for the launching of an ultra-relativistic jet are also the conditions favorable for large neutron-to-proton ratio in the disk. However, the composition profile of the outflow was not computed in LE06, and the question whether the outflow can retain a large degree of neutronization was left open. In this paper we incorporate the evolution equation for the electron fraction into the model developed in LE06, and compute numerically the structure and nuclear composition of the outflow beneath the slow magnetosonic point for a range of conditions in the disk. We specifically consider outflows emanating from a hydrostatic disk corona and steady outflows driven by disk turbulence.

2. GRMHD Disk Outflow Model

We consider a stationary, axisymmetric MHD wind expelled from the surface of a hot, magnetized disk accreting onto a Schwarzschild black hole. The range of conditions in the disk is envisaged to be similar to that computed by CB07 for a black hole of mass $3M_{\odot}$, accretion rates $\dot{M}_{\rm acc} \sim 10^{-2} - 1 M_{\odot} \, {\rm s}^{-1}$ and viscosity parameters $\alpha_{\rm vis} = 0.01 - 0.1$. Those authors generalized earlier work by Popham et. al. (1999) and Pruet et al. (2003) to incorporate calculations of electron degeneracy and nuclear composition self-consistently, which affect the conditions in and neutrino emission from the disk. Under the conditions envisioned above the dominant cooling mechanism in the disk is neutrino emission, with a total luminosity of $L_{\nu} + L_{\bar{\nu}} \simeq 0.04 \dot{M}_{\rm acc}c^2$ for accretion rates above the ignition values (CB07). The neutrino luminosity is considerably higher if the black hole is rapidly rotating. The major fraction of the neutrino luminosity is generated in the inner disk regions, within 10 Schwarzschild radii or so, although for very low $\alpha_{\rm viss}$ the neutrino emission may extend to much larger radii. The matter in the inner disk regions is typically neutron rich. The electron fraction Y_e decreases, quite generally, with increasing $\dot{M}_{\rm acc}$ and decreasing $\alpha_{\rm vis}$. For example, for $\dot{M}_{\rm acc} = 0.2 \, M_{\odot} \, {\rm s}^{-1}$ the electron fraction changes from $Y_e \simeq 0.03$ to $Y_e \simeq 0.15$ as $\alpha_{\rm vis}$ is varied from 0.01 and 0.1 (CB07).

2.1. Basic Flow Equations

The model outlined in LE06 calculates the structure of the GRMHD outflow below the slow magnetosonic point for a given magnetic field geometry, treating the neutrinos emitted from the disk as an external energy and momentum source. To simplify the analysis the neutrino source has been taken to be spherical with radius R_{ν} . The model is characterized by three parameters: the black hole mass M_{BH} , the neutrino flux L_{ν}/R_{ν}^2 , and the mean neutrino energy $\langle E_{\nu} \rangle$. It solves a set of coupled ODEs that are derived from the general relativistic energy-momentum equations, describing the change along a given streamline, $\Psi(r, \theta) = \text{const}$, of the specific energy E, specific entropy s, and poloidal flow velocity u_p :

$$(\rho/m_N)k_BTs' = -u_\alpha q^\alpha,\tag{1}$$

$$\rho c^2 E' = -q_t,\tag{2}$$

$$(\ln u_p)' = \frac{F}{D}.\tag{3}$$

Here ' denotes the derivative along streamlines, $u^{\alpha}\partial_{\alpha}$, q^{β} denotes the source terms associated with energy and momentum exchange with the external neutrino source, u^{α} is the outflow 4-velocity, ρ is the baryon rest mas density and T is the temperature. The denominator on the right hand side of eq. (3) is given explicitly as $D = -(\alpha^2 - R^2 \Omega^2 - M^2)^2 (u_p^2 - u_{SM}^2) (u_p^2 - u_{FM}^2) / u_A^2$, where u_A , u_{SM} and u_{FM} are the Alfvén, slow and fast magnetosonic wave speeds, respectively, α is the lapse function, Ω is the angular velocity defined below, R is the cylindrical radius and $M = u_p/u_A$ is the Alfvén Mach number. The term F can be expressed as $F = \zeta_1 (\ln B_p)' + \zeta_2 (\ln \alpha)' + \zeta_3 (\ln R)' + \zeta_4 (\ln E)' + \zeta_5 (\ln s)'$, where the coefficients ζ_k are functions of the flow parameters, given explicitly in LE06, and B_p is the poloidal field component. Since the derivatives $(\ln B_p)'$ and $(\ln R)'$ depend on the magnetic field geometry which is unknown a priori, additional equation is needed. Our approach is to invoke a given field geometry. To examine the dependence of mass flux on the latter, we obtained solutions for different magnetic field configurations, focusing particularly on split monopole and r self-similar geometries. Equations (1)-(3) are augmented by an equation of state for the mixed fluid of baryons, photons and electron-positron pairs. In addition there are three integrals of motion of the MHD system: the mass-to-magnetic flux ratio $\eta(\Psi)$, the angular velocity of magnetic field lines $\Omega(\Psi)$, and the specific angular momentum $L(\Psi)$. The two invariants $\Omega(\Psi)$ and $L(\Psi)$ are fixed by a choice of boundary conditions. The mass flux $\eta(\Psi)$ is an eigenvalue of the problem, and is determined by the regularity condition at the slow magnetosonic point.

2.2. The Electron Fraction

For the range of conditions considered below the matter in the sub-slow magnetosonic region consists mainly of free nucleons. The total baryon density is then given by $\rho = m_p n_p + m_n n_n$, where n_n and n_p denote the number density of neutrons and protons, respectively, and m_n , m_p the corresponding masses. The neutron-to-proton ratio is related to the electron fraction Y_e through

$$Y_e(T,\rho) = \frac{n_p}{n_p + n_n},\tag{4}$$

and is determined by a competition between the following reactions:

$$e^- + p \rightleftharpoons n + \nu_e,\tag{5}$$

$$e^+ + n \rightleftharpoons p + \bar{\nu}_e. \tag{6}$$

Neutron decay is negligible due to the long life-time of the neutron compared with the characteristic timescales involves. Lepton capture on heavy nuclei can be ignored since as stated above (and will be confirmed below) in the regime considered here the matter consists mainly of free nucleons. The reactions $\nu_e + \bar{\nu}_e \leftrightarrow e^+ + e^-$ are typically unimportant at the characteristic densities and temperatures involved, nonetheless, they are incorporated for completeness in the source terms q^{β} that appear on the right-hand side of eqs. (1) and (2) (see LE06 for details).

The change of the electron fraction along a given streamline is determined by

$$Y'_e = \lambda_{\nu n} + \lambda_{e^+ n} - (\lambda_{\nu n} + \lambda_{e^+ n} + \lambda_{\bar{\nu}p} + \lambda_{e^- p})Y_e, \tag{7}$$

where λ_{e^-p} , λ_{e^+n} , $\lambda_{\bar{\nu}p}$, $\lambda_{\nu n}$, are the rates for the forward and reverse reactions in eqs. (5) and (6), and ' denotes again the derivative $u^{\alpha}\partial_{\alpha}$.

The rates for electron and positron capture are given by (Fuller et al. 1980),

$$\lambda_{e^-p} = k \int_{\Delta/m_e}^{\infty} w^2 (w - \Delta/m_e)^2 G_-(1, w) S_-(1 - S_\nu) dw, \tag{8}$$

$$\lambda_{e^+n} = k \int_1^\infty w^2 (w + \Delta/m_e)^2 G_+(1, w) S_+(1 - S_{\bar{\nu}}) dw$$
(9)

where $k \simeq 6.414 \times 10^{-4} \text{ s}^{-1}$ is comparative half-life related to the Gamow-Teller and Fermi matrix elements, $\Delta = m_n - m_p = 1.293$ MeV is the neutron-proton mass difference, m_e is the electron mass, w is the total energy (rest mass and kinetic energy) in units of $m_e c^2$, S_- and S_+ are the electron and positron distribution functions, respectively, and $G_{\pm}(Z = 1, w)$ are the Coulomb correction factors, given in Fuller et al. (1980). For the range of temperatures and densities considered the e^{\pm} pairs and photons are in perfect thermodynamic equilibrium in the sub-slow magnetosonic region, owing to the huge optical depth there. The functions S_{\pm} are then given by $S_{\pm}(T, \mu) = [\exp\{(w \pm \mu)/\theta\} + 1]^{-1}$, where $\theta = k_B T/m_e c^2$ and μ is the electron chemical potential (measured in units of $m_e c^2$). The latter is determined from the charge neutrality condition:

$$\frac{\rho}{m_p}Y_e = n_- - n_+ = \frac{1}{\pi^2} \left(\frac{m_e c}{\hbar}\right)^3 \int_0^\infty \left[S_-(T,\mu) - S_+(T,\mu)\right] p^2 dp,\tag{10}$$

with $p = (w^2 - 1)^{1/2}$ being the electron/positron momentum in units of $m_e c$.

As mentioned above, we assume for simplicity that the neutrino source is spherical with some characteristic luminosity L_{ν} , mean neutrino energy $\langle E_{\nu} \rangle$, and radius R_{ν} . In cases where the disk is ν -opaque R_{ν} denotes the radius of the corresponding ν -sphere. Due to the potentially different opacities for ν_e and $\bar{\nu}_e$ absorption the luminosity $L_{\bar{\nu}}$, mean energy $\langle E_{\bar{\nu}} \rangle$ and photospheric radius $R_{\bar{\nu}}$ of the antineutrinos may differ from that of neutrinos. The details depend on the temperature profile in the neutrino production zone, which is governed by the dissipation mechanism in the disk. In ν -transparent disks we naively anticipate $L_{\nu}/L_{\bar{\nu}} = \langle E_{\nu} \rangle / \langle E_{\bar{\nu}} \rangle = R_{\nu}/R_{\bar{\nu}} = 1$. The rates for the reactions $\nu_e + n \rightarrow p + e^-$ and $\bar{\nu}_e + p \rightarrow n + e^+$ at the base of the outflow can be approximated as (Qian and Woosley 1996)

$$\lambda_{\nu n} \simeq \frac{1+3\alpha^2}{2\pi^2} G_F^2 \frac{L_{\nu}}{R_{\nu}^2} \left(\epsilon_{\nu} + 2\Delta + \frac{\Delta^2}{\langle E_{\nu} \rangle} \right) (1-x_{\nu}), \tag{11}$$

$$\lambda_{\bar{\nu}p} \simeq \frac{1+3\alpha^2}{2\pi^2} G_F^2 \frac{L_{\bar{\nu}}}{R_{\bar{\nu}}^2} \left(\epsilon_{\bar{\nu}} - 2\Delta + \frac{\Delta^2}{\langle E_{\bar{\nu}} \rangle} \right) (1-x_{\bar{\nu}}), \tag{12}$$

where $\alpha \simeq 1.26$, $G_F^2 = 5.29 \times 10^{-44}$ cm² MeV⁻² is the Fermi coupling constant, $x_{\nu(\bar{\nu})} = (1 - R_{\nu(\bar{\nu})}^2/r^2)^{1/2}$ is a geometrical factor, and $\epsilon_{\nu(\bar{\nu})} = \langle E_{\nu(\bar{\nu})}^2 \rangle / \langle E_{\nu(\bar{\nu})} \rangle$. Detailed calculations of the neutrino spectrum emitted by the disk is beyond the scope of this paper. In what follows we shall assume for simplicity that the ν_e and $\bar{\nu}_e$ are emitted from the same region with the same luminosity and spectrum, that is, we take $R_{\nu} = R_{\bar{\nu}}$, $L_{\nu} = L_{\bar{\nu}}$ and $\langle E_{\nu} \rangle = \langle E_{\bar{\nu}} \rangle$. The energy moments $\langle E_{\nu} \rangle = 3.15k_BT_{\nu}$, $\epsilon_{\nu} = 4.1k_BT_{\nu}$, where T_{ν} denotes temperature of the neutrino source, whereas for a neutrino transparent source $\langle E_{\nu} \rangle \simeq 5k_BT_{\nu}$, $\epsilon_{\nu} \simeq 6k_BT_{\nu}$ (Beloborodov, 2003). The free parameters L_{ν} , T_{ν} , and R_{ν} are estimated by employing the results of CB07.

2.3. Conditions at the Flow Injection Point

In LE06 it has been assumed that the outflow connects to a hydrostatic disk corona where the density is high and the entropy per baryon,

$$s = 8.7 + \ln(T_{MeV}^{3/2}/\rho_9) + 0.53(T_{MeV}^3/\rho_9), \tag{13}$$

is relatively small. Under this assumption, the integration of eqs. (1)-(3) starts at sufficiently dense disk layers where the light fluid pressure, $p_l = (11/12)aT^4$, roughly equals the baryonic pressure, $p_b = \rho k_B T/m_p$. The mass flux η is then adjusted iteratively by changing the boundary value of the poloidal velocity u_{p0} , until a smooth transition across the slow magnetosonic point is obtained.

Different boundary conditions may apply if the disk is turbulent. Beloborodov (2003) and Pruet et al. (2003) proposed that turbulent mixing may quickly lift up neutron-rich matter from the inner disk layers to its surface, and that a small portion of circulating material will then be picked up by the outflow. Since vertical mixing is expected to occur over the sound crossing time, $t_{\rm mix} \simeq H/c_s \simeq \Omega_K^{-1}$ where H is the disk scale height, which for disk temperatures $T_d < 8$ MeV is smaller than both, the neutronization time and neutrino cooling time (Beloborodov 2003), we anticipate the temperature and electron fraction at the outflow injection point to be roughly equal to their values at the disk midplane. The disk turbulence is expected to be subsonic and, therefore, the poloidal velocity u_{p0} of circulating matter which is ejected into the flow is anticipated to be a fraction of the sound speed inside the disk, viz., $u_{p0} \lesssim c_s \simeq 0.03 cT_{\rm MeV}$. This is typically below the slow magnetosonic speed at the flow critical point (as will be confirmed below). Consequently, under the assumption that the outflow above the turbulent layer is steady (averaged over times longer than the mixing time) it should pass through the slow magnetosonic point. This again determines the mass flux, as in the case of outflows that connect to a hydrostatic corona. However, in this scenario the outflow starts from a layer of much smaller density and much higher specific entropy than in the solutions obtained in LE06. To account for such cases, we relax the constraint imposed in LE06 on the specific entropy at the flow injection point. Specifically, for any given choice of initial temperature, $T_0 = T(r = r_0)$, and electron fraction, $Y_{e0} = Y_e(r = r_0)$, we construct a family of transonic solutions that are characterized by one parameter: the initial entropy $s_0 = s(T_0, \rho_0)$ (or equivalently the initial density ρ_0).

3. Analytic Treatment

In regions where the outflow is radiation dominated, viz., $p_l/p_b > 1$, the density satisfies

$$\rho_9 < 0.13 T_{MeV}^3. \tag{14}$$

The degeneracy condition $\rho_9 > 0.2T_{MeV}^3$ implies that in this region of the flow the electrons are non-degenerate. Under such conditions the capture rates for electrons and positrons are given approximately by $\lambda_{e^-p} \simeq \lambda_{e^+n} \simeq 0.45 T_{MeV}^5 \text{ s}^{-1}$ provided $T_{MeV} \gtrsim 1$ (Qian & Woosley 1996). Using eqs. (11) and (12) we then obtain

$$\frac{\lambda_{\bar{\nu}p}}{\lambda_{e^-p}} \simeq \frac{\lambda_{\nu n}}{\lambda_{e^+n}} \simeq 2 \times 10^2 \ L_{\nu 52} \ \epsilon_{\nu,MeV} \ R_{\nu 6}^{-2} \ T_{MeV}^{-5} \ (1-x_{\nu}).$$
(15)

The latter ratio can also be expressed in terms of the neutrino heating rate, $q = 5L_{\nu 52}\epsilon_{\nu,MeV}^2 R_{\nu 6}^{-1}(1-x_{\nu})$ MeV s⁻¹ baryon⁻¹, as

$$\frac{\lambda_{\nu n}}{\lambda_{e^+n}} \simeq 40 \left(\frac{q}{1 \text{ MeV s}^{-1} \text{ baryon}^{-1}}\right) \epsilon_{\nu,MeV}^{-1} T_{MeV}^{-5}.$$
(16)

For accretion rates above the ignition value $L_{\nu} = (L_{\nu} + L_{\bar{\nu}})/2 \simeq 0.02 \dot{M}_{\rm acc} c^2$ in case of accretion onto a $3M_{\odot}$ Schwarzchild black hole (CB07). Adopting for illustration $\dot{M}_{\rm acc} = 0.2M_{\odot} \, {\rm s}^{-1}$ and $R_{\nu 6} = 5$ yields $L_{\nu 52}/R_{\nu 6}^2 \simeq 0.03$. For the latter choice of $\dot{M}_{\rm acc}$ CB07 obtained a peak temperature of $T_{\nu} = 2.5$ MeV for $\alpha_{\rm viss} \lesssim 0.03$ and $T_{\nu} = 3$ MeV for $\alpha_{\rm viss} = 0.1$. With $\epsilon_{\nu,MeV} = 5T_{\nu,MeV}$ we then have at the base of the flow $\lambda_{\nu n}/\lambda_{e^+n} = 0.75$ and 0.35, for $\alpha_{\rm viss} \lesssim 0.03$ and $\alpha_{\rm viss} = 0.1$, respectively. However, as the flow decelerates the temperature drops and this ratio quickly rises. For the range of disk parameters considered here, $L_{\nu 52} \gtrsim 0.2$, $\epsilon_{\nu,MeV} > 10$, $T_{0,MeV} \lesssim 3$, and $R_{\nu 6} \simeq 3$, we find, quite generally, that the asymptotic electron fraction is governed by neutrino capture.

Denoting by dl the proper length along a streamline in units of R_{ν} , and neglecting e^{\pm} capture, we can write eq. (7) as

$$\frac{dY_e}{dl} = \frac{\lambda_{\nu n} R_{\nu}}{u_p} (1 - Y_e) - \frac{\lambda_{\bar{\nu}p} R_{\nu}}{u_p} Y_e.$$
(17)

Adopting $\epsilon_{\nu} = 5k_BT_{\nu}$ and using eq. (11) we obtain at the flow injection point,

$$\frac{\lambda_{\nu n} R_{\nu}}{u_p} \simeq 0.02c \ L_{\nu 52} \ T_{\nu, MeV} \ R_{\nu 6}^{-1} \ u_{p0}^{-1}, \tag{18}$$

where c is the speed of light. From eq. (17) it is evident that the asymptotic value of the electron fraction will remain near its initial value provided the outflow time, $t_f \sim R_{\nu}/u_{p0}$, is shorter than the neutronization time, $\lambda_{\nu n}^{-1}$, which requires

$$u_{p0} > 0.02cL_{\nu 52}T_{\nu,MeV}R_{\nu 6}^{-1}.$$
(19)

In the following, it is shown that this condition is satisfied in the case of centrifugally driven winds and outflows driven by disk turbulence. In thermally driven winds the outflow time is much longer than that implied by condition (19). The electron fraction then quickly evolves to its equilibrium value, $Y_{e,eq} \simeq \lambda_{\nu n}/(\lambda_{\nu n} + \lambda_{\bar{\nu}p})$. For a symmetric ν_e and $\bar{\nu}_e$ emission eqs. (11) and (12) yield $\lambda_{\nu n} > \lambda_{\bar{\nu}p}$ due to the threshold effect, resulting in asymptotic proton excess ($Y_{e,\infty} > 0.5$) in those outflows. Our detailed calculations yield $Y_{e,\infty} \gtrsim 0.5$ also in cases where e^{\pm} capture dominates the evolution of the electron fraction in the wind.

At the slow magnetosonic point the sound speed a_{sc} is equal to a modified escape speed. Typically $a_{sc} \sim 0.1c$ (LE06). Since $a_s^2 \simeq 4p_l/3\rho c^2$ in the subslow region it implies that the density at the injection point must satisfy $\rho_0 \gtrsim 10^7 T_{MeV}^4$ gr cm⁻³. This, in turn, implies a (one sided) mass flux of

$$\dot{M} \simeq \pi r_0^2 \rho u_{p0} \gtrsim 10^{30} T_{MeV}^4 (u_{p0}/0.1 \ c) \qquad \text{gr cm}^{-3}$$
 (20)

for an injection radius $r_0 \simeq R_{\nu} = 3 \times 10^6$ cm. Those rough estimates are confirmed by numerical integration of the full set of equations. The above considerations suggest that for explosion energies inferred in GRBs neutron rich outflows can only have modest Lorentz factors ($\Gamma \sim a$ few), unless somehow the turbulent mixing process manage to selectively accelerate only a very small fraction of the neutron rich matter that is lifted to the disk surface to velocities well in excess of the escape velocity.

4. Numerical Results

Equations (1)-(3), (7)-(12) have been integrated numerically, as in LE06, using a split monopole magnetic field geometry. Each field line in this configuration is characterized by two parameters: the inclination angle θ of the field line, here measured with respect to the symmetry axis, and the radius R_0 at which the field line intersects the equatorial plane. In the following we consider, in turn, outflows from a steady disk and outflows driven by disk turbulence.

4.1. Steady Outflow from a Hydrostatic Disk Corona

The integration of these models starts in the dense disk layers, where the pressure is dominated by the baryons. The initial temperature T_0 is taken to be equal to the temperature of the neutrino source, viz., $T_0 = T_{\nu}$. For a given choice of T_{ν} the density at the origin, ρ_0 , is chosen such that the light fluid pressure, $p_l = (11/12)aT_0^4$, does not exceed the baryonic pressure, $p_b = \rho_0 k_B T_0/m_p$. The initial entropy $s_0 = s(T_0, \rho_0)$ is then determined using eq. (13). To verify that the solution is insensitive to our choice of boundary conditions, each integration has been repeated several times for a given choice of our model parameters, each time with a different value of ρ_0 . We find that as long as $p_l(T_0) < p_b(T_0, \rho_0)$ the results are indeed highly insensitive to our choice of ρ_0 , except for the initial value of the electron fraction which at these densities equals its equilibrium value. For our fiducial model we choose the electron fraction at the injection point to be $Y_{e0} = 0.1$, which is the equilibrium value at a density $\rho \simeq 10^{10}$ gr cm⁻³ and temperature $T \simeq 2$ MeV (Beloborodov, 2003).

In general there are two distinct regimes. The regime of unstable equilibrium corresponds to magnetic field lines having inclination angles $\theta > \pi/6$. Along such field lines the outflow is centrifugally driven and can be initiated even in the cold fluid limit (Blandford & Payne 1982; see LE06 for a generalization of this result to the general relativistic case). The slow magnetosonic point in this case is located very close to the disk surface, at $z_{sm} \ll r_0$, where the density is high. Because of the high critical density the mass flux along such field lines is large and depends only weakly on the neutrino luminosity emitted from the disk. For reasonable magnetic field strengths those outflows are typically subrelativistic. The regime of stable equilibrium corresponds to field line inclination angles $\theta < \pi/6$. Along such field lines the mass flux is thermally driven, similar to the case of a spherical wind, and is a sensitive function of the neutrino luminosity. The slow magnetosonic point in this regime is located higher above the disk, at heights $z_{sm} \sim r_0$ (see fig. 1). The heating of the wind by the escaping neutrinos results in a steep rise of the entropy per baryon, s, during the initial acceleration phase, after which it saturates. The asymptotic value of s is larger for lower L_{ν}/R_{ν}^2 , but does not seem to reach extreme values ($s \leq 100$). Adiabatic cooling is important along field lines of sufficiently small θ , rendering the critical density and temperature substantially smaller than in the case of centrifugally driven winds. As a result the mass flux is strongly suppressed. For $\theta < 15^{\circ}$ the outflow is magnetically dominated if the strength of the poloidal magnetic field at the disk surface is $B_p \sim 10^{15}$ Gauss, as often envisioned. The magnetic energy per baryon depends sensitively on the inclination angle of the field line near the surface and can reach very large values (LE06).

Examples of thermally driven winds are exhibited in fig. 1, where the flow parameters are plotted as functions of the height above the disk midplane, for $\tan \theta = 0.2$ and $r_0 = R_{\nu} = 3r_g$. The left panel corresponds to a disk temperature $T_0 = 2$ MeV and neutrino luminosity $L_{\nu} = 6 \times 10^{51}$ erg s⁻¹, and the right panel to a disk temperature $T_0 = 3$ MeV and neutrino luminosity $L_{\nu} = 2 \times 10^{52}$ erg s⁻¹. The initial density and electron fraction in both examples are $\rho_0 = 10^{10}$ gr cm⁻³ and $Y_{e0} = 0.1$, respectively. The disk is transparent in both cases, and so the average neutrino energy is taken to be $\langle E_{\nu} \rangle \simeq 5kT_0$. The mass flux, as defined in eq. (20), is found to be about 10^{28} gr s⁻¹ in the former case and 10^{30} gr s⁻¹ in the latter, corresponding to a net energy per baryon of E = 500 and E = 5, respectively, for a poloidal magnetic field strength of $B_{p0} = 10^{15}$ Gauss. As stated above, the solution is highly insensitive to the choice of initial density ρ_0 , provided $p_l/p_b < 1$. Changing the latter from 10^{10} to 10^9 gr cm⁻³ altered the mass flux and asymptotic Y_e by less than one percent. It also had little effect on the profiles of the flow quantities.

From fig. 1 it is seen that the electron fraction reaches its final equilibrium value close to the base of the flow. At the origin, the rates for neutrino capture and e^{\pm} capture are comparable and Y_e adjusts instantaneously to its local equilibrium value, $Y_{e,eq}(\rho_0, T_0) \simeq 0.3$. As the density and temperature drop the ratio $\lambda_{\nu n}/\lambda_{e^-p}$ increases, leading to a further increase of Y_e until it reaches its final equilibrium value $Y_{e,\infty} \simeq \lambda_{\nu n}/(\lambda_{\nu n} + \lambda_{\bar{\nu}}) \gtrsim 0.5$. This rapid evolution of Y_e is characteristic to all thermally driven outflows, and is a consequence of the fact that the flow time, $t_f = (r_0/c) \int dl/u_p \simeq R_{\nu}/u_{p0}$, implied by the critical condition is considerably longer than the neutronization timescale $\lambda_{\nu n}^{-1}$. In the examples depicted in fig. 1 the poloidal velocity at the flow injection point is $u_{p0} = 4.5 \times 10^{-7}$ (left panel) and $u_{p0} = 4.5 \times 10^{-5}$ (right panel), well below the value required to retain low Y_e (see eq. [19]). The asymptotic electron fraction depends to some extent on the disk temperature T_{ν} , owing to the threshold effect (i.e., the dependence of the rates $\lambda_{\nu n}$ and $\lambda_{\bar{\nu}p}$ in eqs. [11] and [12] on the neutron-proton mass difference Δ). In general, $Y_{e,eq}$ tends to approach 0.5 as T_{ν} increases. It should be kept in mind, however, that the uncertainty in the luminosity and mean energy ratios of ν and $\bar{\nu}$ should be reflected in the final value of Y_e .

As stated in §2.2 above, our analysis ignores the presence of heavy nuclei. As a consistency check, we plotted in fig. 1 the equilibrium value of the free nucleon mass fraction, $X_{\text{free}}(T,\rho)$, taken from Woosley & Baron (1992) ($X_{\text{free}} = 1$ implies free nucleons only). This estimate of X_{free} is accurate at the base of the flow, where the matter is in rough kinetic equilibrium. Further up, where the flow velocity exceeds values at which the expansion time becomes shorter than the weak interaction timescale it underestimates the fraction of free nucleons. As seen, our neglect of lepton capture on heavy nuclei in the relevant phase of the flow, where the change in the electron fraction is significant, is justified.

Example of a centrifugally driven outflow is shown in fig. 2, for two different inclination angles. As seen, the electron fraction evolves rather slowly. This is a consequence of the short expansion time in the sub-slow region. In general, the asymptotic electron fraction would depend on the structure of the flow above the slow magnetosonic point. However, given the high poloidal velocity at the critical point $(u_{pc} \sim 0.04c \text{ in both cases shown in fig. 1})$ we expect only little evolution above the slow point. The general conclusion is that centrifugally driven outflows can retain low values of Y_e . This trend is consistent with that found by Pruet et al. (2004). The angular velocity of magnetic field lines in those calculations is $\Omega = 0.95\Omega_K$, where $\Omega_K = (r_g/2r_0^3)^{1/2}$ is the Keplerian angular velocity at the disk midplane. The corresponding mass fluxes are $M \simeq 0.1$ and $0.2 M_{\odot} \text{ s}^{-1}$, for $\theta = 30^{\circ}$ and $\theta = 60^{\circ}$, respectively. Such high mass loss rates imply that a significant fraction of the accreted matter will be expelled from the disk before reaching the black hole, which should affect the disk structure considerably. In particular, the disk is likely to become sub-Keplerian, and this would feed back on the flow. As illustrated in LE06, the mass flux is highly sensitive to the choice of Ω . For example, repeating the calculations in fig.1 with $\Omega = 0.85 \ \Omega_K$ yielded a mass flux smaller by about an order of magnitude. Interestingly, the location of the slow magnetosonic point was not altered at all, and the poloidal velocity at the critical point changed by only 50%. The reason is that the outflow accelerates faster. As a consequence the asymptotic electron fraction has not changed significantly.

4.2. Steady Outflow from a Turbulent Disk

As explained above, this model assumes that turbulent mixing lifts neutron rich matter from the inner disk layers to the surface on a timescale much shorter than the neutronization time. The temperature T_0 and electron fraction Y_{e0} at the flow injection point are then taken to be equal to their values at the disk midplane, as before. However, the entropy per baryon at the injection point is allowed in this model to be much higher than in the case of outflows that emerge from a hydrostatic corona, and is treated essentially as a free parameter. The only restriction imposed on the solution is that it should start sub-slow, that is, the slow magnetosonic Mach number at the flow injection point must be be smaller than unity. In a turbulent disk the magnetic field is likely to be disordered. In that case the stream function should be considered as defining the direction of streamlines. We stress that our calculations are applicable also to hydrodynamic flows. It is worth noting that a flow can, in principle, be Poynting flux dominated even in case of disordered magnetic fields (e.g., Proga et al. 2003), although, as discussed below, for the outflows considered here the magnetic energy per baryon in typically smaller than unity.

Sample results are shown in fig. 3. As expected, the evolution of the electron fraction is suppressed as the initial Mach number of the injected flow is increased. We find neutron excess $(Y_{e\infty} < 0.5)$ in solutions for which the slow magnetosonic Mach number at the flow injection point, $M_{\rm SM}$, exceeds 0.1 roughly. At the same time the mass flux also increases. We find that solutions that retain $Y_e < 0.5$ have a relatively large mass flux, $\dot{M} \gtrsim 10^{30}$ gr s⁻¹, in accord with eq. (20). We therefore conclude that neutron rich outflows expelled from a turbulent disk are likely to be sub or at best mildly relativistic. Note that neutrino heating is unimportant (negligible change in specific entropy in all the solutions exhibited in fig. 3). This is because of the relatively short expansion time at the base of the flow, $t_f \lambda_{\nu n} < 1$. Thus, the structure of those outflows depends on the disk temperature, but is independent essentially of the neutrino luminosity (Y_e does depend on L_{ν} of course).

5. Summary and Conclusions

We have computed the structure and the neutron-to-proton ratio in GRMHD outflows from a neutrino-cooled disk accreting onto a Schwarzschild black hole. We considered both, outflows emanating from a hydrostatic disk corona and steady outflows driven by disk turbulence. The main results are:

1. In thermally driven outflows that emerge from a steady disk the neutronization time at the base of the outflow is much shorter than the outflow time. In this case the electron fraction quickly evolves to its equilibrium value which, for the parameter regime explored above, is dominated by neutrino capture. For ν -transparent disks this implies asymptotic proton excess ($Y_e > 0.5$). The mass flux driven by neutrino and viscous heating along magnetic field lines inclined at small angles to the vertical ($\theta \lesssim 15^{\circ}$) is found to be rather small for low viscosity disks ($\alpha_{\text{viss}} \lesssim 0.03$) and moderate accretion rates ($\dot{M}_{\text{acc}} \lesssim 0.1$). If the outflow energy is extracted magnetically from the disk with a luminosity comparable to that observed in GRBs, then it can in principle accelerate to a high Lorentz factor. Luminous disks ($L_{\nu} > 10^{52} \text{ erg s}^{-1}$, $T_{\nu} \gtrsim 3 \text{ MeV}$) give rise to a much larger mass loss rate ($\dot{M} \gtrsim 10^{-3} M_{\odot} \text{ s}^{-1}$). Such outflows can in principle synthesize the amounts of ⁵⁶Ni required to explain the lightcurves of the associated SN (Pruet et al. 2004).

2. Centrifugally driven winds can retain large neutron excess by virtue of the much shorter expansion time. In those outflows the slow magnetosonic point occurs very close to the disk surface, where the density is high. The large critical density results in a substantial baryon loading of the

flow, rendering it subrelativistic. The large mass loss rates obtained imply that those outflows should considerably affect the disk structure (this conclusion may hold true in general if magnetic extraction of angular momentum is significant). A complete treatment requires self-consistent solutions of the disk and the outflow.

3. Outflows driven by disk turbulence can also retain large neutron excess if the slow magnetosonic Mach number at the origin satisfies $M_{\rm SM} \gtrsim 0.1$. In this scenario a fraction the circulating material is ejected into the flow over a timescale much shorter than the neutronization time (Beloborodov 2003; Pruet et al. 2003). The in-disk temperature and composition are then expected to be preserved at the base of the flow. As a result, the asymptotic entropy per baryon is larger than in outflows from a steady disk (see fig. 3). The poloidal velocity at the flow injection point is likely to be a fraction of the sound speed inside the disk, which is typically large enough to suppress the evolution of the electron fraction in the outflow. The mass flux carried by such outflows is found to be relatively large, on the order of $10^{-3} M_{\odot} \, {\rm s}^{-1}$.

The main conclusion is that neutron rich outflows can be expelled from neutrino-cooled disks under certain conditions. However, those outflows are expected to be sub or at best mildly relativistic, at least in cases where the central black hole is non rotating. Relativistic outflows can, in principle, be launched magnetically in the polar region, but those are, in general, proton rich. The above results may be altered if the central black hole is rapidly rotating.

The slow, neutron rich winds discussed above may play an important role in the collimation of the central GRB-producing jet, and may also provide a contaminating baryon source (Levinson & Eichler 2003; McKinney 2006) for a central, baryon-free fireball that may be produced, e.g., via neutrino annihilation on magnetic field lines penetrating the horizon. Baryon pick-up by the central jet may have some interesting implications for fireball physics (e.g., Eichler & Manis 2007).

This work was supported by an ISF grant for the Israeli Center for High Energy Astrophysics

REFERENCES

- Aloy, M.A., Muller, E., Ibanez, J.M., Marti, J.M. & MacFadyen, A. 2000, ApJ, 531, L119
- Aloy, M.A., Janka, H-T. & Muller, E. 2005, A&A, 436, 273
- Bachall, J. N., & Meszaros, P. 2000, Phys. Rev. Lett., 85, 1362
- Beloborodov, A. M. 2003, ApJ, 588, 931
- Blandford, R.D., & Payne, D.G. 1982, M.N.R.A.S., 199, 883
- Bromberg, O. & Levinson, A. 2007, ApJ, submitted (arXiv:0705.2040)
- Chen, W-X., & Beloborodov, A. M. 2007, ApJ, 657, 383

- De Matteo, T., Perna, R., & Narayan, R. 2002, ApJ, 579, 706
- Derishev, E.V., Kocharovsky, V.V., & Kocharovsky, VI.V. 1999, ApJ, 521, 640
- Eichler, D. & Manis, H. 2007, ApJ, submitted
- Fuller, G.M., Fowler, W.A., and Newman, M.J. 1980, ApJS, 42, 447 (FFN I)
- Kohri, K., & Mineshing, S. 2002, ApJ, 577, 311
- Levinson, A., 2006, ApJ, 648, 510
- Levinson, A., & Eichler, D. 1993, ApJ, 418, 386
- Levinson, A., & Eichler, D. 2000, Phys. Rev. Lett., 85, 236
- Levinson, A., & Eichler, D. 2003, ApJ, 594, L19
- McKinney, J. C., 2005, MNRAS
- Meszaros, P. & Rees, M.J. 1997, ApJ, 482, 29
- Popham, R., Woosley, S.E., and Fryer, F. 1999, ApJ, 518, 356
- Proga, D. MacFadyen, A.I., Armitage, P.J. & Begelman, M.C. 2003, ApJ, 599, L5
- Pruet, J., Fuller, G.M., and Cardall, C.Y. 2001, ApJ 561, 957
- Pruet, J., Woosley, S.E., and Hoffman, R.D. 2003 ApJ 586, 1254
- Pruet, J., Thompson, T.A., and Hoffman, R.D. 2004 ApJ 606, 1006
- Qian, Y.-Z., and Woosley, S.E., 1996, ApJ 471, 331
- Rossi, E. M., Beloborodov, A. M. & Rees, M. J. 2005, ???
- Rosswog, S. & Ramirez-Ruiz, E. 2003, MNRAS, 343, L36
- Woosley, S.E., and Baron, E. 1992, ApJ, 391, 228
- Van Putten, M.V.P. 2001, Phys. Rep. 345, 1
- Van Putten, M.V.P. & Levinson, A. 2003, ApJ, 584, 937
- Vlahakis, N. & Konigl, A. 2003, ApJ, 596, 1080
- Vlahakis, N., Peng, F. & Konigl, A. 2003, ApJ, 594, L23

This preprint was prepared with the AAS IATEX macros v5.2.

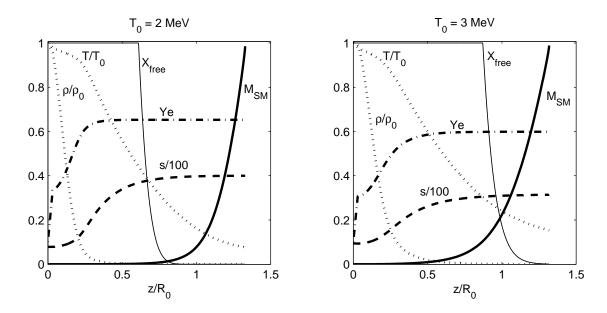


Fig. 1.— Flow parameters along a streamline for a pressure driven flow, assuming $\tan \theta = 0.2$, surface magnetic field $B_{p0} = 10^{15}$ G, $(B_{\phi}/B_p)_0 = 0.1$, and initial density $\rho_0 = 10^{10}$ gr cm⁻³. Each panel gives the slow magnetosonic Mach number M_{SM} (solid line), the dimensionless entropy per baryon s (dashed line), the normalized temperature and density (dotted lines), the electron fraction Y_e (dotted-dashed line), and the free nucleon mass fraction X_{free} , as functions of the normalized height above the disk z/R_0 .

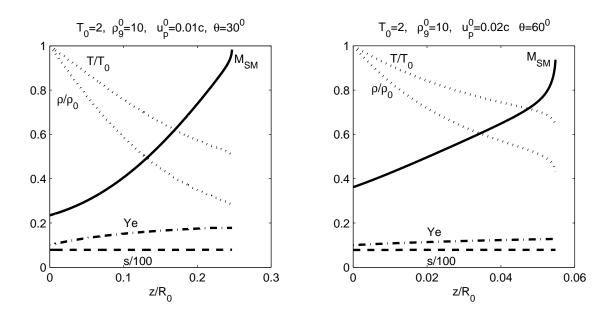


Fig. 2.— Same as figure 1 for a centrifugally driven outflow.

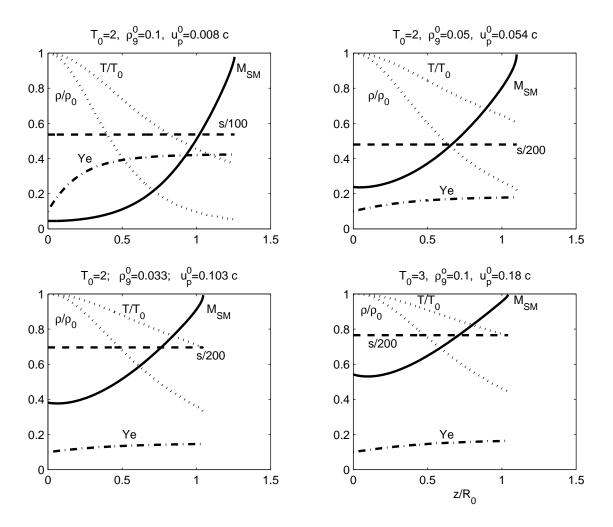


Fig. 3.— Same as fig. 1 for outflow from a turbulent disk. Initial values are indicated. The corresponding mass fluxes, as defined in eq. (20), are $\dot{M} = 8 \times 10^{29}$, 2.7×10^{30} , 3.5×10^{30} , 1.8×10^{31} gr s⁻¹ for the upper left, upper right, lower left and lower right panels, respectively.