# Photometric monitoring of the blazar 3C 345 for the period 1996 – 2006\*

B. Mihov\*\*, R. Bachev, L. Slavcheva-Mihova, A. Strigachev, E. Semkov, and G. Petrov

Institute of Astronomy, Bulgarian Academy of Sciences, 72 Tsarigradsko Chausse Blvd., 1784 Sofia, Bulgaria

Received ..., accepted ...
Published online later

**Key words** Quasars: individual: 3C 345 – techniques: photometric

We present the results of the blazar 3C 345 monitoring in Johnson-Cousins BVRI bands for the period 1996-2006. We have collected  $29\ V$  and  $43\ R$  data points for this period; the BI light curves contain a few measurements only. The accuracy of our photometry is not better than 0.03 mag in the VR bands. The total amplitude of the variability obtained from our data is 2.06 mag in the V band and 2.25 mag in the R one. 3C 345 showed periods of flaring activity during 1998/99 and 2001: a maximum of the blazar brightness was detected in 2001 February -15.345 mag in the V band and 14.944 mag in the R one. We confirm that during brighter stages 3C 345 becomes redder; for higher fluxes the colour index seems to be less dependent on the magnitude. The intra-night monitoring of 3C 345 in three consecutive nights in 2001 August revealed no significant intra-night variability; 3C 345 did not show evident flux changes over timescales of weeks around the period of the intra-night monitoring. This result supports the existing facts that intra-night variability is correlated with rapid flux changes rather than with specific flux levels.

© ... WILEY-VCH Verlag GmbH & Co. KGaA, Weinheim

# 1 Introduction

Blazars are a sub-class of active galactic nuclei (see the review paper of Angel & Stockman 1980). The most notable feature of blazars is their violent variability at all wavelengths on time scales from about an hour or less to years. It is now believed that the physical processes in relativistic jets are responsible for the observed behaviour of blazars (e.g. Schramm et al. 1993a; Wagner et al. 1995; Otterbein et al. 1998; Lobanov & Roland 2005).

The violent variability of blazars is very helpful in understanding their nature; so, they were targets of a number of monitoring campaigns like Hamburg Quasar Monitoring (HQM; Borgeest & Schramm 1994; Schramm et al. 1994a, 1994b) in the past and Whole Earth Blazar Telescope (WEBT) in the present days. In particular, the international coordinated programme WEBT proved to be very effective in obtaining blazar light curves of dense temporal coverage (e.g. Villata et al. 2006).

We started to monitor selected blazars with the 2.0-m telescope of the Rozhen National Astronomical Observatory (NAO), Bulgaria, in 1996 inspired by Dr. K.-J. Schramm and following the international collaborations MEGAPHOT (Schramm et al. 1993b) and Joint Optical Monitoring Programme of Quasars (JOMPQ; Schramm et al. 1994c). The

blazar 3C 345 (1641+399, z=0.5928) is among the most highly variable blazars in our list. Regular photometric monitoring of 3C 345 has been carried out since 1965; the historical light curve of the source was constructed and studied by Schramm et al. (1993a), Zhang et al. (1998) and Howard et al. (2004, hereafter H04). We present in this paper the results of our monitoring of the blazar 3C 345 for the period 1996 – 2006.

Another aim of this study is to present our results of the intra-night monitoring of 3C 345; note that the characteristics of 3C 345 intra-night variability are not well established. Kidger (1989) was the first one who drew attention to the intra-night variability of 3C 345: he detected flickering on time scales of hours with amplitudes of about 0.1-0.2 mag. Furthermore, Kidger & de Diego (1990) reported 0.47~B mag brightness drop in 13 minutes, whereas H04 detected no significant intra-night variability; H04 found that the occurrences of intra-night variability are correlated temporally with long-term optical activity of the objects studied. Thus, intra-night monitoring of 3C 345 was undertaken by us in order to shed more light on the intra-night variability characteristics of this source.

The paper is organized as follows. The observations and data reduction are described in Sect. 2. The photometry and resulting light curves are presented in Sect. 3. The results are discussed in Sect. 4. A brief summary of our results is presented in Sect. 5.

# 2 Observations and data reduction

The observational data of 3C 345 were obtained using the 2.0-m Ritchey-Chrétien and the 0.5/0.7-m Schmidt telescopes




<sup>\*</sup> Based on observations obtained with the 2-m and 50/70-cm telescopes of the Rozhen National Astronomical Observatory, and the 60-cm telescope of the Belogradchik Astronomical Observatory, which are operated by the Institute of Astronomy, Bulgarian Academy of Sciences, and with the 1.3-m telescope of the Skinakas Observatory, Crete, Greece; Skinakas Observatory is a collaborative project of the University of Crete, the Foundation for Research and Technology – Hellas, and the Max-Planck-Institut für Extraterrestrische Physik.

<sup>\*\*</sup> Corresponding author: e-mail: bmihov@astro.bas.bg

**Table 1** Johnson-Cousins BVRI magnitudes of stars #4 and #19 in the field of 3C 345.

Star	B	V	R	I
	$\sigma_B$	$\sigma_V$	$\sigma_R$	$\sigma_I$
#4	16.044 0.017	15.245 0.007	14.768 0.006	14.337 0.011
#19	16.452 0.016	15.228 0.006	14.470 0.006	13.806 0.014



**Fig. 1** The field  $(8.3 \times 8.3 \text{ arcmin wide})$  containing the blazar 3C 345, reference star #19, and control star #4. This image was taken by AS at SO through the R filter; East is to the left, North is at the top.

of NAO, the 0.6-m Cassegrain telescope of the Belogradchik Astronomical Observatory (BAO), Bulgaria, and the 1.3-m Ritchey-Chrétien telescope of the Skinakas Observatory (SO), Crete, Greece. Standard Johnson-Cousins BVRI filters were used in all observations. Focal reducers were occasionally used at NAO (FoReRo) and BAO. The following CCD cameras were used as detectors of the 2.0-m telescope of NAO:  $375 \times 242$  SBIG ST-6,  $1024 \times 1024$  Photometrics AT200, and 1340 × 1300 Princeton Instruments VersArray:1300B. The CCD cameras ST-6 and VersArray:1300B were used in single nights: 1996 August 12/13 and 2005 March 12/13, respectively. The 0.5/0.7-m telescope of NAO and the 0.6-m telescope of BAO were equipped with identical  $1530 \times 1020$  SBIG ST-8 CCD cameras. The 1.3-m telescope of SO was equipped with  $1024 \times 1024$  Photometrics CCD camera.

Multiple VR frames of the 3C 345 field were taken in each night allocated for the monitoring; BI frames were taken occasionally. Twilight flat field, zero exposure, and dark current frames were taken as well. Dark frames were

taken when ST-6/8 CCD cameras were used and zero frames were taken in the case of the other cameras. The binning factor of the CCD cameras was changed depending on the observing conditions.

The intra-night monitoring of 3C 345 was performed at BAO by RB during three nights of 2001 August: 18/19, 19/20, and 20/21. The blazar was imaged through VRI filters for a period of about 3-4 hours each night; the exposures were 120 sec for all passbands.

Reduction of the 3C 345 frames was done depending on the CCD camera used: ST-6/8 CCD data were dark subtracted and flat fielded using the camera software, whereas the data acquired by means of the other cameras were debiased and flat fielded using ESO-MIDAS package. The cosmic ray hits were cleaned and the individual frames were aligned and co-added using ESO-MIDAS. The frames obtained in the course of the intra-night monitoring were dark subtracted and flat fielded only.

# 3 Photometry and light curves

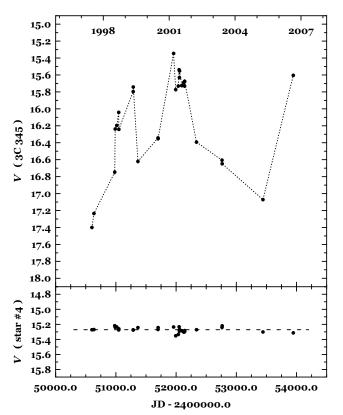
We used differential photometry technique to obtain the 3C 345 light curves in order to be independent of the photometric conditions. Field stars #4 and #19, calibrated by González-Pérez, Kidger & Martín-Luis (2001), were used as a control star and as a reference one, respectively (see Table 1 and Fig. 1). Stars #4 and #19 are designated as D and E, respectively, in Smith's et al. (1985) paper.

The flux measurements of all objects of interest were performed using DAOPHOT package (Stetson 1987) run within ESO-MIDAS. Instrumental magnitudes were measured through a set of apertures with radii of  $1/2/3 \times FWHM$  pixels; the sky background value was estimated in a centred annulus with an inner radius of  $7 \times FWHM$  pixels and containing 1000 pixels. The calibrated magnitudes of 3C 345 were calculated relative to star #19 without taking into account the colour term in the transformation equations; the light curves of star #4 were obtained in the same way as the blazar ones and were used to estimate the accuracy of the photometry.

We adopted as final magnitudes the ones measured through  $\mathbb{I} \times \mathrm{FWHM}$  radius aperture – using this aperture the control star light curves show the smallest clipped standard deviation in all passbands. The  $3\sigma$  clipping technique was used to eliminate the deviant data points – if such are present – in the control star light curve under the assumption of the control and reference star non-variability. The blazar data points corresponding to the eliminated control star points were also eliminated. We got a total of three V band and three R band data points removed from the light curves by this technique. The formal errors of the final blazar and control star magnitudes include the errors of the instrumental magnitudes as returned by DAOPHOT and the errors of the standard magnitudes of reference star #19.

The nightly weight-mean VRI magnitudes of the blazar were obtained from the intra-night data and added to the

Astron. Nachr. / AN (...)



**Fig. 2** V band light curves of the blazar 3C 345 and of control star #4. The dashed line represents the standard V band magnitude of star #4 (see Table 1). For most of the data points the error bars are smaller than the symbols.

long-term light curve. The errors of the weight-mean magnitudes were calculated taking the larger between (1) the error estimate based on the individual magnitude errors, and (2) the error estimate based on the scatter of magnitudes involved in averaging about their weight-mean value.

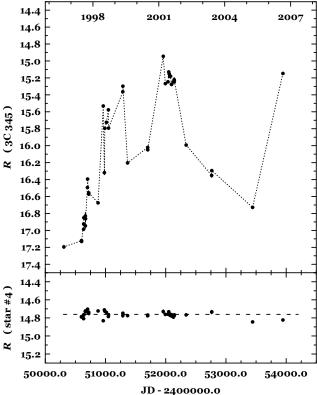
The measured light curves of 3C 345 are tabulated in Table 2 (B band), Table 3 (V band), Table 4 (R band), and Table 5 (I band) and are presented in Fig. 2 (V band) and in Fig. 3 (R band). The final light curves contain a total of 4 data points in the B band, 29 – in the V band, 43 – in the V band, and 6 – in the V band. The Universal Time is taken at the middle of each (V) observing set; Julian Days are geocentric. The telescopes used are abbreviated in a self-explanatory way in the tables. The suffix FR used in the tables means that focal reducer has been employed.

Note that due to the small number of BI data points the computed throughout the paper statistical parameters of the blazar and control star BI light curves are approximate and should be used with care.

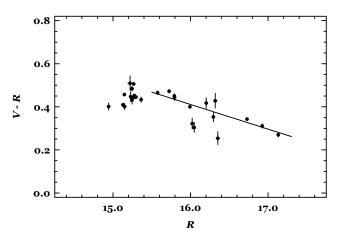
## 4 Discussion

#### 4.1 Accuracy of the photometry

The mean BVRI magnitudes of the control star are 16.090, 15.272, 14.761, and 14.355, respectively. These magnitudes



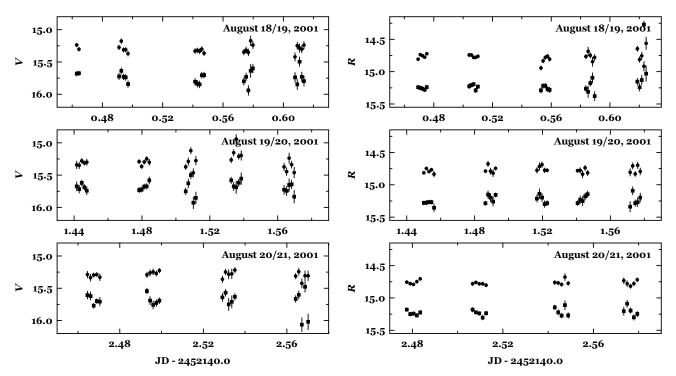
**Fig. 3** The same as in Fig. 2, but for the R band.



**Fig. 4** Colour index V-R plotted against the R magnitude. One can see that 3C 345 is redder when it is brighter; a weighted linear fit is overplotted. Note that for higher fluxes the colour index seems to be less dependent on the R magnitude.

are in good agreement with those presented in Table 1. Consequently, the systematic errors introduced due to the colour term skipping in magnitude calculation are rather negligible.

The standard deviations of the control star BVRI light curves are 0.014 mag, 0.033 mag, 0.031 mag, and 0.013 mag, respectively. We found that the standard deviations of the VR bands are larger than the mean formal errors of the calibrated 3C 345 VR magnitudes by factors of 2.7 and 2.1,



**Fig. 5** Intra-night V light curves for three consecutive nights in 2001 August. Filled squares are the blazar magnitudes and filled circles – star #4 ones. No significant intranight variability could be identified.

respectively. Based on the scatter of the control star magnitudes, we conclude that the accuracy of our VR photometry is not better than 0.03 mag; actually, the accuracy should be worse because control star #4 was brighter than the blazar during the monitoring period.

#### 4.2 V-R colour index

The V-R colour index dependence on the R magnitude is plotted in Fig. 4. Using a weighted linear fit in the interval of the R magnitudes fainter than  $R_0=15.5$  mag, we got the following anti-correlation

$$V - R = (2.242 \pm 0.226) - (0.114 \pm 0.014)R$$

with a correlation coefficient r=-0.718, i.e. during the brighter stages 3C 345 becomes redder. The cut-off magnitude  $R_0$  was introduced by us as the dependence of the colour index on the flux seems to be less pronounced for brighter stages of the source (see Fig. 4). The value of  $R_0$  was determined by eye and should be considered as approximate because the region where the "colour index – magnitude" relation changes its slope is not well covered with data points. Schramm's et al. (1993a) Fig. 4 could be regarded as a support in favour of the cut-off magnitude introduction. However, the presence of a cut-off magnitude is not so obvious inspecting Zhang's et al. (2000) "colour index – magnitude" figures.

Fitting over the entire range of magnitudes, we got

$$V - R = (1.762 \pm 0.179) - (0.085 \pm 0.011)R$$

**Fig. 6** The same as in Fig. 5, but for the R band.

with a correlation coefficient r=-0.734. In this case the fitted coefficients are in good agreement with those obtained by Schramm et al. (1993a) who used 1991/92 data and by Zhang et al. (2000) who used 1991/92 and 1996/97 data.

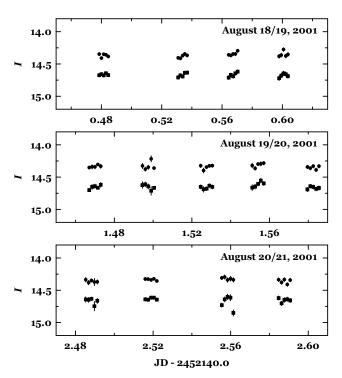
#### 4.3 Intra-night variability

The VRI intra-night monitoring light curves are presented in Fig. 5, Fig. 6, and Fig. 7, respectively. No significant intra-night variability patterns or gradients could be identified by eye. To quantify the intra-night variability of 3C 345 we used the variability parameter C proposed by Jang & Miller (1997). Given the standard deviations of the blazar and of the control star light curves,  $\sigma(3\text{C }345)$  and  $\sigma(\text{star }\#4)$ , respectively, the variability parameter is defined as

$$C = \frac{\sigma(3C \ 345)}{\sigma(\text{star } \#4)}.$$

If  $C>C_0$  ( $C_0=2.576$ ), then the source is considered variable at the 99% confidence level. Note that for the period of the intra-night monitoring the blazar and the control star were of compatible brightness; so, the parameter C cannot be a subject to significant systematic errors due to the different flux densities of the objects considered. A further complication of the above simple criterion for variability could be considered when multi-colour observations are available: one could expect correlated variations in different passbands to be observed, i.e. the median value of C over all passbands for a given night to be larger than  $C_0$ . The criterion  $C>C_0$  was met in the first night (C=2.7 in the R band) and in the third night (C=2.9 in the V band) of

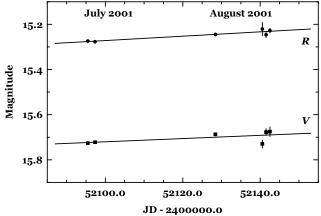
Astron. Nachr. / AN (...)



**Fig. 7** The same as in Fig. 5, but for the *I* band.

the intra-night monitoring. However, the computed median values of C over the VRI bands are 1.6, 1.0, and 2.1 for the consecutive nights, respectively. So, we could conclude that for the period of the intra-night monitoring 3C 345 did not show significant intra-night variations.

The gradients of the VR long-term light curves for the period 2001 July/August, i.e. around the dates of the intranight monitoring, are  $-0.32 \pm 0.07$  and  $-0.29 \pm 0.06$  mag per year, respectively; the weight-mean magnitudes computed for the nights of intra-night monitoring were also included in the gradient calculation. The gradients were estimated using a weighted linear fit to the 2001 July/August VR data points; this part of the light curves and the corresponding fits are presented in Fig. 8. The standard deviations of the VR long-term light curves for the period 2001 July/August are 0.026 and 0.023 mag, respectively; the same data points were used as in the gradient calculation. Therefore, 3C 345 did not show significant flux changes over timescales of weeks around the period of the intranight monitoring<sup>1</sup>. This result is in agreement with H04's conclusion that the presence of intra-night variability occurs more frequently while the flux is changing. We observed no evident intra-night variability while the source was in a bright stage. This supports H04's finding of no correlation between the presence/absence of intra-night variability and the flux level of sources; the intra-night variability observa-



**Fig. 8** VR light curves of 3C 345 for the period 2001 July/August. The weighted linear fits used to estimate the light curve gradients are overplotted.

tions used by H04 were performed when 3C 345 was fainter compared to the period of our intra-night observations.

#### 4.4 Long-term variability

One could see from Fig. 2 and Fig. 3 that 3C 345 was in a bright stage during 1998/99 and 2001, i.e. the blazar showed periods of flaring activity. In particular, a maximum in 3C 345 brightness was detected in 2001 February: 15.345 mag in the V band and 14.944 mag in the R one – values compatible with the 1991/92 outburst ones (see Schramm et al. 1993a). Another flare of brightness could be seen at the end of July 2006. Unfortunately, our measurements are too sparse to be able to follow the individual flares accurately.

The total amplitude of variability detected by us for the period 1996-2006 is 1.40 mag in the B band, 2.06 mag in the V band, 2.25 mag in the R band and 1.00 mag in the R band; one should keep in mind the very different sampling of BI and VR light curves.

The high brightness level observed during 2001 is in agreement with Zhang's et al. (1998) prediction that the following large outburst of 3C 345 should be at its maximum around 2002 January. This prediction was made on the basis of the period of  $10.1 \pm 0.8$  years found by them.

## 5 Summary

We have presented the results of the blazar 3C 345 monitoring in Johnson-Cousins BVRI bands for the period 1996 – 2006. The total amplitude of variability obtained out of our data is 2.06 mag in the V band and 2.25 mag in the R one. 3C 345 showed periods of flaring activity during 1998/99 and 2001: a maximum of the blazar brightness was detected in 2001 February – 15.345 mag in the V band and 14.944 mag in the V0 one. The intra-night monitoring of 3C 345 in three consecutive nights in 2001 August did not reveal significant intra-night variability.

One could see that 2001 July/August part of the long-term light curves is not well sampled; so, our conclusion should be used with some caution: its truthfulness depends on the blazar behaviour during the gaps in our monitoring.

**Table 2** B band light curves of the blazar 3C 345 and of control star #4.

Civil date	UT	JD - 2400000	B (3C 345)	B (star #4)	Telescope
1997 Jul 05	22:39	50635.4438	$17.327 \pm 0.017$	$16.077 \pm 0.017$	ROZ2.0
2001 May 07	22:36	52037.4417	$16.075 \pm 0.018$	$16.096 \pm 0.018$	SKI1.3
2001 May 08	00:18	52037.5122	$16.078 \pm 0.017$	$16.106 \pm 0.017$	SKI1.3
2006 Jul 29	19:14	53946.3012	$15.928 \pm 0.013$	$16.080 \pm 0.017$	ROZ2.0

**Table 3** V band light curves of the blazar 3C 345 and of control star #4.

Civil date	UT	JD - 2400000	V (3C 345)	V (star #4)	Telescope
1997 Jun 03	01:07	50602.5464	$17.401 \pm 0.007$	$15.272 \pm 0.006$	ROZ2.0
1997 Jul 05	22:39	50635.4438	$17.235 \pm 0.008$	$15.269 \pm 0.006$	ROZ2.0
1998 Jun 17	00:23	50981.5162	$16.747 \pm 0.025$	$15.218 \pm 0.010$	BEL0.6
1998 Jun 23	22:59	50988.4578	$16.238 \pm 0.009$	$15.238 \pm 0.007$	ROZ2.0
1998 Jul 20	22:00	51015.4168	$16.196 \pm 0.006$	$15.235 \pm 0.006$	ROZ2.0
1998 Aug 20	20:31	51046.3545	$16.041 \pm 0.006$	$15.274 \pm 0.006$	ROZ2.0
1998 Aug 23	20:05	51049.3368	$16.242 \pm 0.007$	$15.260 \pm 0.007$	ROZ2.0
1999 Apr 19	00:27	51287.5188	$15.796 \pm 0.009$	$15.275 \pm 0.020$	ROZ2.0
1999 Apr 20	01:54	51288.5795	$15.742 \pm 0.004$	$15.273 \pm 0.004$	ROZ2.0
1999 Jul 06	22:52	51366.4527	$16.620 \pm 0.019$	$15.243 \pm 0.009$	BEL0.6
2000 Jun 03	22:05	51699.4201	$16.343 \pm 0.020$	$15.268 \pm 0.012$	BEL0.6FR
2000 Jun 04	21:50	51700.4097	$16.352 \pm 0.017$	$15.243 \pm 0.010$	BEL0.6FR
2001 Feb 17	01:53	51957.5784	$15.345 \pm 0.009$	$15.235 \pm 0.010$	ROZ0.5/0.7
2001 Mar 24	22:22	51993.4318	$15.773 \pm 0.003$	$15.352 \pm 0.003$	ROZ2.0FR
2001 May 07	22:36	52037.4417	$15.730 \pm 0.008$	$15.334 \pm 0.008$	SKI1.3
2001 May 20	01:16	52049.5528	$15.538 \pm 0.006$	$15.233 \pm 0.006$	SKI1.3
2001 May 25	00:16	52054.5115	$15.630 \pm 0.006$	$15.290 \pm 0.006$	SKI1.3
2001 May 27	21:26	52057.3933	$15.552 \pm 0.008$	$15.269 \pm 0.010$	ROZ0.5/0.7
2001 Jul 04	23:37	52095.4844	$15.726 \pm 0.006$	$15.285 \pm 0.006$	SKI1.3
2001 Jul 06	19:49	52097.3260	$15.722 \pm 0.006$	$15.286 \pm 0.006$	SKI1.3
2001 Aug 06	22:46	52128.4490	$15.687 \pm 0.006$	$15.303 \pm 0.006$	SKI1.3
2001 Aug 19	01:08	52140.5469	$15.730 \pm 0.018$	$15.299 \pm 0.012$	BEL0.6
2001 Aug 20	00:22	52141.5156	$15.677 \pm 0.015$	$15.293 \pm 0.017$	BEL0.6
2001 Aug 21	00:39	52142.5273	$15.675 \pm 0.021$	$15.283 \pm 0.010$	BEL0.6
2002 Mar 05	23:31	52339.4796	$16.392 \pm 0.003$	$15.271 \pm 0.003$	ROZ2.0FR
2003 May 02	21:12	52762.3837	$16.606 \pm 0.019$	$15.240 \pm 0.025$	ROZ0.5/0.7
2003 May 05	21:16	52765.3858	$16.648 \pm 0.015$	$15.220 \pm 0.011$	ROZ0.5/0.7
2005 Mar 12	23:58	53442.4989	$17.072 \pm 0.004$	$15.301 \pm 0.003$	ROZ2.0
2006 Jul 29	19:14	53946.3012	$15.604 \pm 0.005$	$15.313 \pm 0.005$	ROZ2.0

Our measurements should be considered as a part of the international efforts aimed to obtain a dense temporal coverage of the light curve of 3C 345. The availability of well sampled multi-frequency light curves is of importance to reveal the source of the blazar activity (e.g. Schramm et al. 1993a; Lobanov & Roland 2005).

The tabulated long-term BVRI and intra-night VRI light curves of 3C 345 and of star #4 could be found at www.astro.bas.bg/~bmihov.

Acknowledgements. The authors are thankful to the anonymous referee whose constructive suggestions and criticism helped us to improve this paper.

The authors are thankful to Prof. Y. Papamastorakis and I. Papadakis for the telescope time at Skinakas Observatory.

The European Southern Observatory Munich Image Data Analysis System (ESO-MIDAS) is developed and maintained by the European Southern Observatory.

The design and manufacturing of the the Focal Reducer Rozhen (FoReRo) were performed in the workshop of the Institute of Astronomy, Bulgarian Academy of Sciences, with financial support by the Ministry of Education and Science, Bulgaria (contract F-482/2201).

The SBIG ST-8 model CCD camera at the Belogradchik Astronomical Observatory is provided by the Alexander von Humboldt Foundation, Germany.

We also acknowledge the support by UNESCO-ROSTE for the regional collaboration.

Astron. Nachr. / AN (...)

**Table 4** R band light curves of the blazar 3C 345 and of control star #4.

Civil date	UT	JD - 2400000	R (3C 345)	R (star #4)	Telescope
1996 Aug 12	23:08	50308.4637	$17.195 \pm 0.020$		ROZ2.0
1997 Jun 01	22:48	50601.4500	$17.121 \pm 0.007$	$14.790 \pm 0.006$	ROZ2.0
1997 Jun 03	01:07	50602.5464	$17.131 \pm 0.007$	$14.786 \pm 0.006$	ROZ2.0
1997 Jul 05	22:39	50635.4438	$16.924 \pm 0.006$	$14.808 \pm 0.006$	ROZ2.0
1997 Jul 06	21:27	50636.3934	$16.987 \pm 0.007$	$14.767 \pm 0.006$	ROZ2.0
1997 Jul 10	19:17	50640.3032	$16.851 \pm 0.007$	$14.768 \pm 0.006$	ROZ2.0
1997 Aug 03	23:14	50664.4680	$16.830 \pm 0.043$	$14.730 \pm 0.011$	BEL0.6
1997 Aug 04	21:31	50665.3965	$16.946 \pm 0.028$	$14.723 \pm 0.008$	BEL0.6
1997 Aug 07	22:44	50668.4474	$16.862 \pm 0.033$	$14.733 \pm 0.009$	BEL0.6
1997 Sep 07	19:42	50699.3210	$16.494 \pm 0.006$	$14.728 \pm 0.006$	ROZ2.0
1997 Sep 10	19:42	50702.3212	$16.394 \pm 0.009$	$14.703 \pm 0.006$	ROZ2.0
1997 Sep 28	18:10	50720.2567	$16.572 \pm 0.014$	$14.738 \pm 0.007$	BEL0.6
1997 Sep 29	18:27	50721.2690	$16.557 \pm 0.016$	$14.752 \pm 0.007$	BEL0.6
1998 Mar 04	01:09	50876.5479	$16.675 \pm 0.006$	$14.723 \pm 0.006$	ROZ2.0
1998 May 28	23:43	50962.4882	$15.531 \pm 0.010$	$14.832 \pm 0.008$	BEL0.6FR
1998 Jun 17	00:23	50981.5162	$16.319 \pm 0.023$	$14.712 \pm 0.010$	BEL0.6
1998 Jun 23	22:59	50988.4578	$15.794 \pm 0.012$	$14.727 \pm 0.009$	ROZ2.0
1998 Jul 20	22:00	51015.4168	$15.724 \pm 0.006$	$14.739 \pm 0.006$	ROZ2.0
1998 Aug 20	20:31	51046.3545	$15.576 \pm 0.006$	$14.785 \pm 0.006$	ROZ2.0
1998 Aug 23	20:05	51049.3368	$15.792 \pm 0.007$	$14.765 \pm 0.006$	ROZ2.0
1999 Apr 19	00:27	51287.5188	$15.363 \pm 0.008$	$14.774 \pm 0.022$	ROZ2.0
1999 Apr 20	01:54	51288.5795	$15.297 \pm 0.004$	$14.748 \pm 0.005$	ROZ2.0
1999 Jul 06	22:52	51366.4527	$16.203 \pm 0.017$	$14.775 \pm 0.009$	BEL0.6
2000 Jun 03	22:05	51699.4201	$16.021 \pm 0.015$	$14.777 \pm 0.009$	BEL0.6FR
2000 Jun 04	21:50	51700.4097	$16.048 \pm 0.016$	$14.768 \pm 0.009$	BEL0.6FR
2001 Feb 17	01:53	51957.5784	$14.944 \pm 0.013$	$14.730 \pm 0.020$	ROZ0.5/0.7
2001 Mar 24	22:22	51993.4318	$15.267 \pm 0.003$	$14.762 \pm 0.003$	ROZ2.0FR
2001 May 07	22:36	52037.4417	$15.246 \pm 0.008$	$14.759 \pm 0.007$	SKI1.3
2001 May 20	01:16	52049.5528	$15.129 \pm 0.006$	$14.732 \pm 0.006$	SKI1.3
2001 May 27	21:26	52057.3933	$15.151 \pm 0.011$	$14.751 \pm 0.006$	ROZ0.5/0.7
2001 Jun 05	23:27	52066.4771	$15.182 \pm 0.006$	$14.768 \pm 0.006$	SKI1.3
2001 Jun 19	20:40	52080.3608	$15.179 \pm 0.006$	$14.773 \pm 0.006$	SKI1.3
2001 Jul 04	23:38	52095.4844	$15.274 \pm 0.006$	$14.763 \pm 0.006$	SKI1.3
2001 Jul 06	19:50	52097.3260	$15.277 \pm 0.006$	$14.779 \pm 0.006$	SKI1.3
2001 Aug 06	22:46	52128.4490	$15.245 \pm 0.006$	$14.792 \pm 0.006$	SKI1.3
2001 Aug 19	01:08	52140.5469	$15.221 \pm 0.029$	$14.769 \pm 0.010$	BEL0.6
2001 Aug 20	00:22	52141.5156	$15.246 \pm 0.012$	$14.775 \pm 0.008$	BEL0.6
2001 Aug 21	00:39	52142.5273	$15.228 \pm 0.010$	$14.767 \pm 0.007$	BEL0.6
2002 Mar 05	23:31	52339.4796	$15.992 \pm 0.003$	$14.767 \pm 0.003$	ROZ2.0FR
2003 May 02	21:12	52762.3837	$16.352 \pm 0.023$	$14.735 \pm 0.021$	ROZ0.5/0.7
2003 May 05	21:16	52765.3858	$16.295 \pm 0.017$	$14.733 \pm 0.013$	ROZ0.5/0.7
2005 Mar 12	23:58	53442.4989	$16.729 \pm 0.004$	$14.845 \pm 0.003$	ROZ2.0
2006 Jul 29	19:14	53946.3012	$15.147 \pm 0.004$	$14.823 \pm 0.009$	ROZ2.0

## References

Angel, J. R. P., Stockman, H. S.: 1980, ARA&A 18, 321
Borgeest, U., Schramm, K.-J.: 1994, A&A 284, 764
González-Pérez, J. N., Kidger, M. R., Martín-Luis, F.: 2001, AJ 122, 2055

Howard, E. S., Webb, J. R., Pollock, J. T., Stencel, R. E.: 2004, AJ 127, 17 (H04)

Jang, M., Miller, H. R.: 1997, AJ 114, 565

Kidger, M. R.: 1989, A&A 226, 9

Kidger, M. R., de Diego, J. A.: 1990, A&A 227, 25L Lobanov, A. P., Roland, J.: 2005, A&A 431, 831

Otterbein, K., Krichbaum, T. P., Kraus, A., Lobanov, A. P., Witzel, A., Wagner, S. J., Zensus, J. A.: 1998, A&A 334, 489

Schramm, K.-J., Borgeest, U., Camenzind, M., et al.: 1993a, A&A 278, 391

Schramm, K. J., Borgeest, U.: 1993b, in Proc. 31st Liége Int. Astrophys. Colloq. "Gravitational Lenses in the Universe", eds. J. Surdej et al. (Liége: Univ. Liége, Inst. d'Astrophys.), 161

Schramm, K.-J., Borgeest, U., Kühl, D., von Linde, J., Linnert, M. D.: 1994a, A&AS 104, 473

Schramm, K.-J., Borgeest, U., Kühl, D., von Linde, J., Linnert, M. D., Schramm, T.: 1994b, A&AS 106, 349

**Table 5** I band light curves of the blazar 3C 345 and of control star #4.

Civil date	UT	JD - 2400000	I (3C 345)	I (star #4)	Telescope
2000 Jun 04	21:50	51700.4097	$15.548 \pm 0.018$	$14.364 \pm 0.015$	BEL0.6FR
2001 May 07	22:36	52037.4417	$14.704 \pm 0.015$	$14.361 \pm 0.015$	SKI1.3
2001 Aug 19	01:08	52140.5469	$14.668 \pm 0.006$	$14.361 \pm 0.007$	BEL0.6
2001 Aug 20	00:22	52141.5156	$14.650 \pm 0.007$	$14.335 \pm 0.006$	BEL0.6
2001 Aug 21	00:39	52142.5273	$14.650 \pm 0.010$	$14.343 \pm 0.006$	BEL0.6
2006 Jul 29	19:14	53946.3012	$14.547 \pm 0.010$	$14.368 \pm 0.010$	ROZ2.0

Schramm, K.-J., Bian, Y. L., Borgeest, U., Swings, J. P.: 1994c, Publ. Beijing Astron. Obs. 25, 1

Smith, P. S., Balonek, T. J., Heckert, P. A., Elston, R., Schmidt, G. D.: 1985, AJ 90, 1184

Stetson, P. B.: 1987, PASP 99, 191

Villata, M., Raiteri, C. M., Balonek, T. J., et al.: 2006, A&A 453, 817

Wagner, S. J., Camenzind, M., Dreissigacker, O., et al.: 1995, A&A 298, 688

Zhang, X., Xie, G. Z., Bai, J. M.: 1998, A&A 330, 469

Zhang, X., Xie, G. Z., Bai, J. M., Zhao, G.: 2000, Ap&SS 271, 1