Strong first-order phase transition in a rotating neutron star core and the associated energy release

J. L. Zdunik¹, M. Bejger^{2,1}, P. Haensel¹, and E. Gourgoulhon²

N. Copernicus Astronomical Center, Polish Academy of Sciences, Bartycka 18, PL-00-716 Warszawa, Poland
 LUTh, Observatoire de Paris, CNRS, Université Paris Diderot, 5 Pl. Jules Janssen, 92190 Meudon, France jlz@camk.edu.pl, bejger@camk.edu.pl, haensel@camk.edu.pl, Eric.Gourgoulhon@obspm.fr

Received xxx Accepted xxx

ABSTRACT

Aims. We calculate the energy release associated with a strong first-order phase transition, from normal phase N to an "exotic" superdense phase S, in a rotating neutron star. Such a phase transition N—S, accompanied by a density jump $\rho_{\rm N} \longrightarrow \rho_{\rm S}$, is characterized by $\rho_{\rm S}/\rho_{\rm N} > \frac{3}{2}(1+P_0/\rho_{\rm N}c^2)$, where P_0 is the pressure, at which phase transition occurs. Configurations with small S-phase cores are then unstable and collapse into stars with large S-phase cores. The energy release is equal to the difference in mass-energies between the initial (normal) configuration and the final configuration containing an S-phase core, total stellar baryon mass and angular momentum being kept constant.

Methods. The calculations of the energy release are based on precise numerical 2-D calculations. Polytropic equations of state (EOSs) as well as realistic EOS with strong first-order phase transition due to kaon condensation are used. For polytropic EOSs, a large parameter space is studied.

Results. For a fixed "overpressure", $\delta \overline{P}$, defined as the relative excess of central pressure of collapsing metastable star over the pressure of equilibrium first-order phase transition, the energy release $E_{\rm rel}$ does not depend on the stellar angular momentum. It coincides with that for nonrotating stars with the same $\delta \overline{P}$. Therefore, results of 1-D calculations of $E_{\rm rel}(\delta \overline{P})$ for non-rotating stars can be used to predict, with very high precision, the outcome of much harder to perform 2-D calculations for rotating stars with the same $\delta \overline{P}$. This result holds also for $\delta \overline{P}_{\rm min} < \delta \overline{P} < 0$, corresponding to phase transitions with climbing over the energy barrier separating metastable N-phase configurations from those with an S-phase core. Such phase transitions could be realized in the cores of newly born, hot, pulsating neutron stars.

Key words. dense matter – equation of state – stars: neutron – stars: rotation

1. Introduction

One of the mysteries of neutron stars is the actual structure of their superdense cores. Many theories of dense matter predict there a phase transition into an "exotic" (i.e., not observed in laboratory) state. Theoretical predictions include boson condensation of pions and kaons, and deconfinement of quarks (for review see, e.g., Glendenning 2000; Weber 1999; Haensel et al. 2007).

The first-order phase transitions, accompanied by discontinuities in the thermodynamic potentials, seem to be the most interesting, as far as the the structure and dynamics of neutron stars are concerned. In the simplest case, one considers states consisting of one pure phase. High degeneracy of the matter constituents implies that the effects of temperature can be neglected. In the thermodynamic equilibrium, the phase transition occurs then at

a well defined pressure P_0 . It is accompanied by a density jump at the phase interface.

A first-order phase transition in neutron star core is associated with a collapse of initial metastable configurations built of exclusively of non-exotic (normal - N) phase, into a more compact configuration with a core of the superdense (S) exotic phase. At the core edge the pressure is P_0 , and the density undergoes a jump from ρ_N on the Nside to $\rho_{\rm S}$ on the S-side. The collapse, called "corequake", is associated with a release of energy, $E_{\rm rel}$. A neutron star coreguake implied by a first-order phase transition in stellar core could occur during an evolutionary process, in which central pressure increases. Examples of such processes are mass accretion and pulsar spin-down. In both cases, initial and final configurations are rotating. One assumes that the baryon mass of collapsing star, $M_{\rm b}$, is conserved (no mass ejection) and that the total angular momentum, J, is also conserved (J loss due to radiation during a corequake due to radiation of the electromagnetic and gravitational waves is negligible).

Crucial for the corequake is the value of the parameter $\lambda \equiv \rho_{\rm s}/\rho_{\rm N}$. If $\lambda < \lambda_{\rm crit} \equiv \frac{3}{2}(1 + P_0/\rho_{\rm N}c^2)$, then the configurations with arbitrarily small cores of the Sphase are stable with respect to axisymmetric perturbations (Seidov, 1971; Kaempfer, 1981; Haensel et al., 1986; Zdunik et al., 1987). To get a corequake in an evolving neutron star, a metastable core of the N-phase, with central pressure $P_{\rm c} > P_0$ and radius $r_{\rm N}$ should form first. This core is "overcompressed", with degree of overcompression measured by a dimensionless "overpressure" $\delta \overline{P} \equiv (P_{\rm c} - P_{\rm 0})/P_{\rm 0}$. At some critical value of the overpressure, the S-phase nucleates, and the S-core of radius $r_{\rm s}$ forms. For $\delta \overline{P} \longrightarrow 0$, we have $r_{\rm s} \longrightarrow 0$. This is the case of a weak first order phase transition. Up to now, all but one numerical calculations were restricted to the spherical non-rotating neutron stars (Haensel & Prószyński, 1982; Haensel et al., 1986; Zdunik et al., 1987; Haensel et al., 1990; Muto & Tatsumi, 1990). An exception is a very recent paper, based on precise 2-D calculations performed for weak first-order phase transitions in rotating neutron stars (Zdunik et al., 2007).

For a strong first-order phase transition ($\lambda < \lambda_{\rm crit}$) in neutron star core, $\delta \overline{P} \longrightarrow 0$ implies $r_{\rm s} \longrightarrow r_{\rm s,min}$, where $r_{\rm s,min}$ is a sizable fraction of the stellar radius. The corequake, accompanying the phase transition, is a large-scale phenomenon, with energy release $E_{\rm rel} \sim 10^{51} - 10^{52}$ erg. Existing numerical calculations were restricted to spherical non-rotating neutron stars (Migdal et al., 1979; Haensel & Prószyński, 1980, 1982; Kaempfer, 1982; Berezin et al., 1982, 1983; Diaz Alonso, 1983; Berezhiani et al., 2003).

In the present paper we calculate the energy release due to a strong first-order phase transition in a rotating neutron star. The calculations are done using very precise 2-D codes and a set of EOSs with strong first-order phase transitions. We show, that similarly as in the case of a weak first-order phase transition, studied in Zdunik et al. (2007), the energy released during a corequake depends only on the excess of the central pressure of the metastable configuration over P_0 , and is to a very good approximation independent of the angular momentum of collapsing star. Moreover, we show that this property holds also for corequakes with initial $P_{\rm c} < P_0$, which require additional energy needed to jump over the energy barrier.

The paper is organized in the following way. In Sections 2 and 3 we introduce notations and we describe general properties of the first-order phase transitions in stellar core with particular emphasis on the metastability and instability of neutron star cores. Analytic models of the EOSs with first-order phase transitions, allowing for very precise 2-D calculations, are considered in Sect. 4.1, where we derive generic properties of the energy release due to a first order phase transition at the center of a rotating star. In Sect. 4.2 we present our results obtained for a realistic EOS of normal phase, and we confirm remarkable properties of the energy-overpressure relation (i.e., the in-

dependence from J), obtained in the previous section. In Sect. 5 we discuss the decomposition of the energy release into kinetic and internal energies. Sect. 6 is devoted to the problem of transition of one phase star into stable, two phase configuration through the energy barrier. Finally, Sect. 7 contains discussion of our results and conclusion.

2. EOS with a strong first-order phase transition

At the densities under consideration, all constituents of the matter are strongly degenerate, and temperature dependence of the pressure and energy density can be neglected. At a given baryon density, $n_{\rm b}$, energy density of the N-phase of matter (including rest energies of particles which are matter constituents) is $\mathcal{E}_{\rm N}(n_{\rm b})$ and pressure $P_{\rm N}(n_{\rm b})$. The baryon chemical potential = enthalpy per baryon in the N phase, is $\mu_{\rm N}=(P_{\rm N}+\mathcal{E}_{\rm N})/n_{\rm b}$. Similarly, one can calculate thermodynamic quantities for the S-phase.

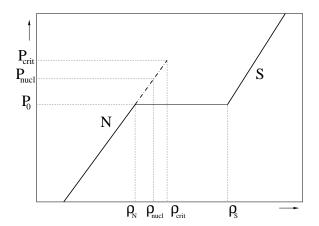


Fig. 1. A schematic representation, in the $\rho-P$ plane, of an EOS with a strong first order phase transition, $\rho_{\rm S}/\rho_{\rm N}>\frac{3}{2}(1+P_0/\rho_{\rm N}c^2)$. Solid segments: stable N and S phase (in thermodynamic equilibrium). Dash-dot segment: metastable N phase. The S phase nucleates at $P_{\rm nucl}$, which depends on the temperature and the compression rate. At $P_{\rm crit}$ nucleation of the S phase is instantaneous, because the energy barrier, separating the N phase from the S phase, vanishes.

The value of P_0 is obtained from the crossing condition $\mu_{\rm N}(P)=\mu_{\rm S}(P)$, which yields also the values of the matter densities, $\rho_{\rm N}$ and $\rho_{\rm S}$, and the corresponding baryon densities, $n_{\rm N}$ and $n_{\rm S}$, at the N-S phase coexistence interface. These parameters are obtained assuming thermodynamic equilibrium. A schematic plot of EOS of matter with a strong first order phase transition N—S, in the vicinity of the phase transition point, is plotted in Fig. 1. Solid segment of the N-phase corresponds to the stable N-phase states. For pressures above P_0 , the N phase becomes metastable with respect to the conversion into the S phase. The S-phase can appear through the nucleation process - a spontaneous formation of the S-phase

droplets. However, an energy barrier resulting from the surface tension at the N-S interface delays the nucleation for a time identified with a lifetime of the metastable state τ_{nucl} . The value of τ_{nucl} decreases sharply with $P > P_0$, and drops to zero at some $P_{\rm crit}$, where the energy barrier separating the S-state from the N-one vanishes. For $P > P_{\rm crit}$ the N phase is simply unstable and converts with no delay into the S phase. Calculations of τ_{nucl} in dense neutron star core metastable with respect to the pion condensation was performed by Haensel & Schaeffer (1982) and Muto & Tatsumi (1990). The case of nucleation of quark matter was studied by Iida & Sato (1997, 1998), while nucleation of the kaon condensate was considered by Norsen (2002). Discussion of τ_{nucl} in an accreting or spinning down neutron star with increasing $P_{\rm c}$ was presented by Zdunik et al. (2007); a specific case of a hot accreting neutron star was considered by Berezhiani et al. (2003).

3. Families of neutron stars

For a given EOS, nonrotating hydrostatic equilibrium configurations of neutron stars form a one-parameter family, the parameter being, e.g., central pressure P_c . Notice, that P_c is preferred over ρ_c , because pressure is strictly continuous and monotonous in stellar interior, while density can suffer discontinuities. For an EOS with a first order phase transition, and without allowing for metastability of the N phase, neutron stars form two families: a family of stars composed solely of the N-phase $\{C\}$, and a family of those having an S-phase core $\{C^*\}$.

It is known since longtime that configuration $\{\mathcal{C}^*\}$ with a small S-phase core are unstable for $\lambda > \lambda_{\text{crit}} \equiv \frac{3}{2}(1 + P_0/\rho_{\text{N}}c^2)$ (Seidov, 1971; Kaempfer, 1981; Haensel et al., 1986; Zdunik et al., 1987). Therefore, the topology of the complete set of stable hydrostatic configurations of non-rotating neutron stars, parametrized by P_{c} , and plotted, e.g., in the mass-radius plane, depends on the value of λ . Namely, for $\lambda < \lambda_{\text{crit}}$, the sum of $\{\mathcal{C}\}$ and $\{\mathcal{C}^*\}$ is continuous, while for $\lambda > \lambda_{\text{crit}}$ it is not (i.e., the families $\{\mathcal{C}\}$ and $\{\mathcal{C}^*\}$ are disjoint). Recently, it has been shown, that this property is generic for an EOS with a phase transition, and holds also for rigidly rotating neutron stars (Zdunik et al., 2006).

An important global parameter for a hydrostatic equilibrium configurations is its baryon mass, $M_{\rm b}$. It is defined as the baryon number of the star, $A_{\rm b}$, multiplied by a "mass of a baryon", m_0 , defined as the 1/56 of the mass of the 56 Fe atom: $m_0 = 1.6586 \times 10^{-24}$ g. During evolution of an isolated neutron star, including the phase transitions in its interior, $M_{\rm b}$ remains strictly constant.

We define the equatorial radius of an axisymmetric neutron star as the proper length of the equator divided by 2π . Examples of $M_{\rm b}$ - $R_{\rm eq}$ curves for non-rotating and rotating neutron stars without a phase transition $\{\mathcal{C}\}$, with a weak first-order phase transition $\{\mathcal{C}^{\star}_{\rm weak}\}$, and a strong first-order phase transition $\{\mathcal{C}^{\star}_{\rm strong}\}$, are shown in Fig. 2. Dotted segments correspond to unstable configurations

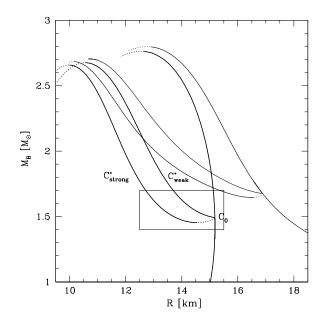


Fig. 2. Baryon mass vs. equatorial radius for hydrostatic equilibrium configurations calculated for three types of EOS of dense matter, described in the text. Solid line stable; dotted line - unstable configurations. Thick lines correspond to the non-rotating models, thin lines to the rigidly rotating configurations with a fixed total stellar angular momentum $J = 1.2 \times GM_{\odot}^{\circ}/c$.

(instability with respect to the axisymmetric perturbations). As one sees, fast rotation significantly changes the $M_{\rm b}(R_{\rm eq})$ dependence, e.g., by increasing the mass and the radius of the configuration with $P_{\rm c}=P_0$ denoted by C_0 .

General relations between models calculated for three types of the EOS can be formulated. At a given $M_{\rm b}$, $R_{\rm eq}(\mathcal{C}_{\rm strong}^{\star}) < R_{\rm eq}(\mathcal{C}_{\rm weak}^{\star}) < R_{\rm eq}(\mathcal{C})$. Moreover, maximum allowable baryon masses satisfy $M_{\rm b,max}(\mathcal{C}_{\rm strong}^{\star}) < M_{\rm b,max}(\mathcal{C}_{\rm weak}^{\star}) < M_{\rm b,max}(\mathcal{C})$; the same inequalities are valid for maximum allowable gravitational mass, $M_{\rm max}$.

Differences in the mass-radius behavior are most pronounced in the vicinity of configuration C_0 , with $P_c = P_0$. This region, bounded by a rectangle in Fig. 2, is shown in Fig. 3, where the arrows connect configuration with same $M_{\rm b}$. For simplicity, we first consider non-rotating stars. For $\lambda < \lambda_{\rm crit}$, configurations with $P_{\rm c} > P_0$ form a monotonous branch C_{weak}^{\star} . For $\lambda > \lambda_{\text{crit}}$, a segment with $P_0 < P_{\rm c} < P_{\rm c,min}^{\star}$ consists of configurations $\mathcal{C}_{\rm strong}^{\star}$ with $dM^{\star}/d\rho_{c}^{\star} < 0$, which are therefore unstable with respect to radial perturbations. Therefore, for $\lambda > \lambda_{\rm crit}$ the stable branches $\{\mathcal{C}\}$ and $\{\mathcal{C}^{\star}\}$ are disjoint. In both cases ("weak" and "strong"), central density jumps from $\rho_{\rm N}$ to $\rho_{\rm S}$ when passing from the \mathcal{C} branch to the \mathcal{C}^* branch. All these properties were derived long time ago for non-rotating neutron stars. Recently it has been shown that they hold also for phase transitions in rigidly rotating neutrons stars when the stationary axially symmetric families C and C^* contain configuration of a fixed stellar angular momentum J (Zdunik et al., 2006). The standard non-rotating case corresponds to J=0.

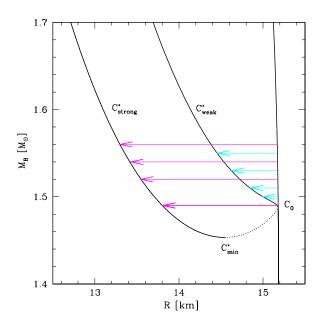


Fig. 3. Zoomed fragment of Fig. 2, in the vicinity of the phase transition. For other explanations see the text.

4. Calculation of the energy release

We restrict ourselves to axially symmetric, rigidly rotating neutron stars in hydrostatic equilibrium. In what follows by "radius" we mean the equatorial circumferential radius, $R_{\rm equ}$.

We assume that at a central pressure $P_c = P_{\text{nucl}}$ the nucleation of the S phase in an overcompressed core, of a small radius r_{N} (of configuration \mathcal{C}) initiates a strong first-order phase transition. This leads to formation of a large S-phase core of radius r_{S} in a new configuration \mathcal{C}^* , as shown in Fig. 4.

We compare the hydrostatic equilibria of neutron stars corresponding to the EOSs with and without the phase transition using the numerical library LORENE (http://www.lorene.obspm.fr), obtaining the axisymmetric, rigidly rotating solutions of Einstein equations as in Zdunik et al. (2007). The accuracy of the solution, measured with the general relativistic virial theorem (Bonazzola & Gourgoulhon, 1994) is typically 10^{-6} .

The neutron-star models can be labeled by the central pressure $P_{\rm c}$ (central density is not continuous!) and rotational frequency $f=\Omega/2\pi$. These parameters are natural from the point of view of numerical calculations. But we can introduce another parametrization, more useful for other purposes. In order to study the stability of rotating stars, a better choice is the central pressure, $P_{\rm c}$, and the total angular momentum of the star, J.

We additionally assume that the transition of the star from a one-phase configuration to the configuration with a

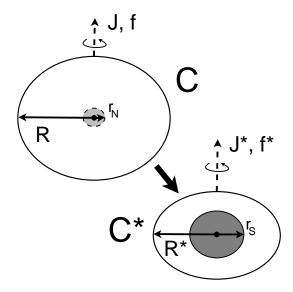


Fig. 4. Transition from a one-phase configuration \mathcal{C} with a meta-stable core of radius $r_{\rm N}$ to a two-phase configuration \mathcal{C}^{\star} with S-phase core with a radius $r_{\rm S}$. These two configurations have the same baryon mass $M_{\rm b}=M_{\rm b}^{\star}$ and total angular momentum $J=J^{\star}$.

dense core of the S-phase takes place at fixed baryon mass $M_{\rm b}$ (no matter ejection) and fixed total angular momentum of the star J (loss of J due to the electromagnetic or gravitational radiation is neglected). The energy release during transition $\mathcal{C}(M_{\rm b},f)\longrightarrow\mathcal{C}^{\star}(M_{\rm b},f^{\star})$ is therefore calculated from the change of the stellar mass-energy during this process,

$$E_{\rm rel} = c^2 \left[M(\mathcal{C}) - M(\mathcal{C}^*) \right]_{M_{\rm b}, J} . \tag{1}$$

The precision of the determination of $E_{\rm rel}$ depends on the numerical accuracy of calculations of the configurations with the same J and $M_{\rm b}$. Taking into account that $E_{\rm rel}$ is $3 \div 4$ orders of magnitude smaller than M (for the overpressures ranging from a few to 20 percent) this precision is typically better than 1%.

4.1. Energy release for polytropic EOSs

The use of the polytropic EOSs for the N and S phases not only guarantees very high precision of numerical calculation, but opens also a possibility of the exploration of wide region of the parameter space. Description of the polytropic EOSs and their application to relativistic stars with phase transitions was presented in detail in our previous publications in this series (Bejger et al., 2005; Zdunik et al., 2006). In Fig. 6 we present the energy release as a function of $r_{\rm S}$, for several values of the angular momentum of the metastable configurations $\mathcal{C}(J)$. As we see the energy release corresponding to a given value of $r_{\rm S}$ depends rather strongly on the total angular momentum. For example, the value of $E_{\rm rel}$ at $r_{\rm S}=6.4$ km, for J=0 (nonrotating star), is twice that for J=1.0 GM_{\odot}^2/c . Moreover, let us notice that the value of $E_{\rm rel}$ for minimum

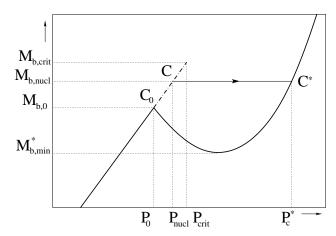


Fig. 5. Total baryon mass $M_{\rm b}$ of hydrostatic stellar configuration, versus central pressure $P_{\rm c}$, at fixed stellar angular momentum J, for the EOS depicted in Fig. 1. Solid line denotes stable states, dash-dot line - the states which are metastable with respect to the N—S transition. For a central pressure $P_{\rm nucl}$ the S-phase nucleates in the supercompressed core of configuration \mathcal{C} , and this results in a transition $\mathcal{C} \longrightarrow \mathcal{C}^*$ into a stable configuration with a S-phase core and central pressure $P_{\rm c}^*$. Both configurations \mathcal{C} and \mathcal{C}^* have the same baryon mass $M_{\rm b}$.

Table 1. The parameters of the polytropic EOSs. The basic EOS for the N phase, named PolN, is $P=K_{\rm N}c^2(n_{\rm b}/n_1)^{\gamma_{\rm N}}$, where $n_1=0.1~{\rm fm^{-3}}$ and $K_{\rm N}=4.15\,10^{12}~{\rm erg~cm^{-3}}$, and $\gamma_{\rm N}=2.5$. Construction of the EOS for the S-phase and of the first order phase transition at $P=P_0$ is based on the Appendix A of Zdunik et al. (2006). The transition point is the same for all three EOSs, and is defined by $P_0=3.686\,10^{34}{\rm erg~cm^{-3}}$, $n_{\rm N}=0.25\,{\rm fm^{-3}}$, and $\rho_{\rm N}=4.42\,10^{14}\,{\rm g~cm^{-3}}$. The density jump corresponding to the phase transition is defined by the parameters $\lambda=\rho_{\rm S}/\rho_{\rm N}$ and $\lambda_{\rm n}=n_{\rm S}/n_{\rm N}$, connected by the relation $\lambda=1+(\lambda_{\rm n}-1)(1+P_0/\rho_{\rm N}c^2)$. The S-phase EOS is a polytrope with the parameters $K_{\rm S}$ and $\gamma_{\rm S}$. The non-rotating reference configuration C_0 has $M=M_0=1.38~{\rm M}_\odot$ and $R=R_0=15.2~{\rm km}$. Phase transition in PolW1 is $weak~(\lambda<\lambda_{\rm crit})$, while those in PolS1 and PolS2 are $strong~(\lambda>\lambda_{\rm crit})$.

EOS	$K_{\scriptscriptstyle m S}$	$\gamma_{ ext{ iny S}}$	λ	$\lambda_{ m n}$
	(erg cm^{-3})	$({\rm erg}~{\rm cm}^{-3})$		
PolW	5.1110^{11}	3.5	1.44	1.4
PolS1	1.60210^{11}	4	1.66	1.6
PolS2	1.25710^{11}	4	1.77	1.7

 $r_{\rm S}$ (at fixed J) is (nearly) independent of J. This reflects independence of $E_{\rm rel}(\delta\overline{P}=0)$ from J.

In Fig. 7 we present the energy release as a function of the overpressure of the metastable N phase in the center of the metastable star $\mathcal{C}(M_{\rm b},J)$, for several values of J. As we already stressed, the value of $P_{\rm nucl}$ (or $\delta \overline{P}$) can be determined from microscopic considerations, combined with physical conditions prevailing at the star center as

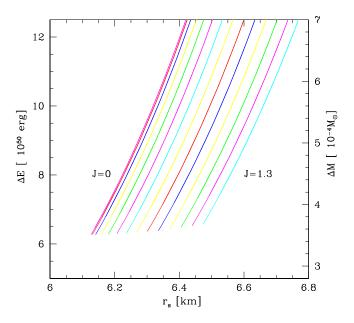
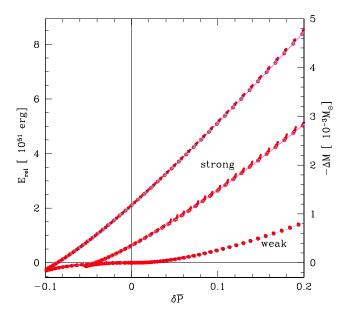


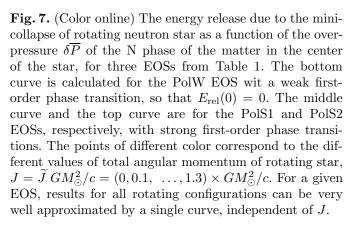
Fig. 6. (Color online) The energy release due to the corequake of rotating neutron star as a function of the equatorial radius of the S-phase core, $r_{\rm S}$. Calculations are performed for the EOS PolS1 from Table 1. Different curves correspond to the different values of total angular momentum of rotating star, fixed along each curve, $J = \tilde{J} \ GM_{\odot}^2/c = (0,0.1,\ldots,1.3) \times GM_{\odot}^2/c$, from the left-most curve to the right-most curve.

well as with the time evolution rate. Having determined P_{nucl} , we can determine the energy release, E_{rel} , due to the corequake $\mathcal{C}(M_{\text{b}}, J) \longrightarrow \mathcal{C}^{\star}(M_{\text{b}}, J)$, where the metastable one-phase configuration, and the final two-phase configuration, have the same values of the baryon mass M_{b} and total angular momentum J.

As we see in Fig. 7, the energy release in a collapse of a rotating star is independent from the angular momentum of collapsing configuration, and depends exclusively on the degree of metastability of the N phase at the stellar center (departure of matter from chemical equilibrium), measured by the overpressure $\delta \overline{P}$. Consequently, to obtain the energy release associated with a corequake of a rotating neutron star, it is sufficient to know the value of $E_{\rm rel}$ for a non-rotating star of the same central overpressure. It should be stressed that the configurations $\mathcal{C}(M_{\rm b},J)$ and $\mathcal{C}^{\star}(M_{\mathrm{b}}, J)$, considered in this section, are the fast rotating ones, those with largest J are close to the Keplerian (mass shedding) limit. This is visualized in Fig. 8, where we plotted the oblateness of the star and the kinetic to potential energy ratio. And still, in spite of fast rotation and large oblateness, the energy release is the same as in a non-rotating star of the same initial central overpressure.

Summarizing, a remarkable independence of $E_{\rm rel}$ from J, obtained in Zdunik et al. (2006) for $\lambda < \lambda_{\rm crit}$, when the small-core approximations were valid, holds also for $\lambda > \lambda_{\rm crit}$, where perturbative arguments cannot be used.





4.2. Realistic EOS - an example

In the present section we check the general validity of results obtained for polytropic EOS and discussed in Sect. 4.1, by performing numerical calculations for realistic EOSs with a strong first-order phase transition. For the EOS of the crust we took the model of Douchin & Haensel (2001). The constituents of the N phase of the core were neutrons, protons, electrons, and muons. Nucleon component was described using the relativistic mean-field model with scalar self-coupling, constructed by Zimanyi & Moszkowski (1990). The values of the meson-nucleon coupling constants were $g_{\sigma}/m_{\sigma} =$ $3.122 \text{ fm}, \ g_{\omega}/m_{\omega} = 2.1954 \text{ fm}, \ g_{\rho}/m_{\rho} = 2.1888 \text{ fm}.$ The dimensionless coefficients in the cubic and quartic terms in scalar self-coupling were $b = -6.418 \times 10^{-3}$ and $c = 2.968 \times 10^{-3}$, respectively. As an example of the S-phase we considered the kaon-condensed matter. We constructed a specific dense matter model with a strong first-order N—S transition implied by kaon condensation. Coupling of kaons to nucleons is described by the model of Glendenning & Schaffner-Bielich (1999), with

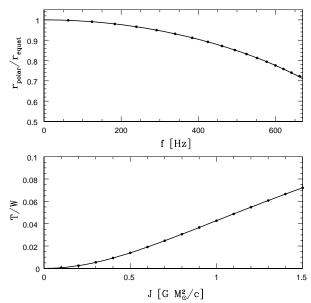


Fig. 8. Top panel: the ratio of polar radial coordinate to the equatorial radial coordinate ratio. Bottom panel: the ratio of the kinetic energy, T and the absolute value of the potential energy, W, for the reference stellar configurations (central pressure P_0 , Table 1) consisting of the N phase of dense matter, described by the polytropic EOS, PolN, of Table 1. Large dots correspond to the values of the total stellar angular momentum, $J = \widetilde{J}GM_{\odot}^2/c = (0.1, \ldots, 1.5) \times GM_{\odot}^2/c$, which were used in Figs. 6, 7.

 $U_K^{\rm lin} = -115$ MeV. Resulting EOS is shown in Fig. 9. The phase transition is the *strong* one, with $\lambda > \lambda_{\rm crit}$ (see the caption to Fig. 9).

In Fig. 10 we show the energy release due to the $\mathcal{C}(M_{\rm b},J)\longrightarrow \mathcal{C}^{\star}(M_{\rm b},J)$ transition, versus overpressure. The values obtained for different values of J are marked with different color and symbols. To an even better approximation than for the polytropic models, all color points lie along the same line. For a given overpressure $\delta \overline{P}$, the energy release does not depend on J of collapsing metastable configuration. This property holds for a broad range of of stellar angular momentum, $J=(0.1,\ldots,1.0)\times GM_{\odot}^2/c$.

5. Decomposition of the energy release

As was already said, we restrict ourselves to the stationary, axisymmetric states of rotating neutron stars. In the Newtonian theory energy of a rigidly rotating axially symmetric star (body) is easily decomposed into kinetic energy of rotation, T, and internal energy, U, which is the the total energy of the star measured in the stellar (body) reference system. Kinetic energy of rotation is $T = \frac{1}{2}J\Omega = \frac{1}{2}I\Omega^2$, where the moment of inertia $I = J/\Omega$. On the other hand, the total energy measured in "the lab-

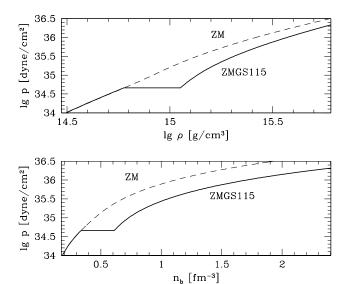


Fig. 9. EOS with first-order phase transition, due to kaon , described and used in Sect. 4.2. in the present paper. The phase transition occurs at $P_0=4.604\times 10^{34}~\rm erg~cm^{-3}$. On the N-phase side, $n_{\rm N}=0.3375~\rm fm^{-3}$ and $\rho_{\rm N}=5.973\times 10^{14}~\rm g~cm^{-3}$. On the kaon-condensed S-side, $n_{\rm S}=0.6122~\rm fm^{-3}$ and $\rho_{\rm N}=1.125\times 10^{15}~\rm g~cm^{-3}$. Therefore, $\lambda=\rho_{\rm S}/\rho_{\rm N}=1.884$, which is greater than $\lambda_{\rm crit}=\frac{3}{2}(1+P_0/\rho_{\rm N}c^2)=1.629$.

oratory frame", E, is related to U by $U = E - J\Omega$. For a rigid rotation $U = E - \frac{1}{2}J\Omega$.

In general relativity, all kinds of energies sum up to give the stellar gravitational mass, $M=E/c^2$, which is the source of the space-time curvature. Therefore, the decomposition of Mc^2 into T and U is ambiguous. Here, we will use a standard Newtonian-like formula, $T=\frac{1}{2}J\Omega$, where both J and Ω are well defined quantities (Friedman et al., 1986).

The transition $C(M_b, J) \longrightarrow C^*(M_b, J)$ is accompanied by a spin-up of neutron star, and an increase of its kinetic energy. Our results show, that while $E_{\rm rel}$ is to a very good approximation independent from J, the kinetic energy increase $\Delta T \equiv (T^* - T)_{M_b, J} = \frac{1}{2}J(\Omega^* - \Omega)_{M_b, J}$ grows rapidly with J. This is visualized in Fig. 10. The contribution to the energy release resulting from the decrease of the internal energy of the star will be denoted by $E_{\rm rel}^{(int)}$. It is given by

$$E_{\rm rel}^{(\rm int)}(\delta \overline{P}, J) = \frac{1}{2} J(\Omega^{\star} - \Omega)_{M_{\rm b}, J} + E_{\rm rel}(\delta \overline{P}) \ .$$
 (2)

Therefore, the energy release in the star reference system is greater than the total energy release, measured by a distant observer. The difference increases rapidly with J, see Fig. 10.

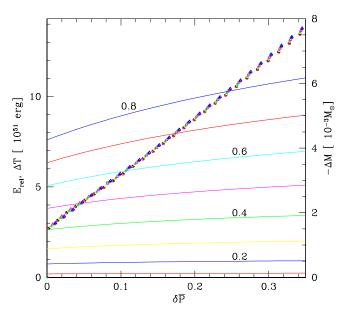


Fig. 10. (Color online) The total energy release, $E_{\rm rel}$, due to the collapse of a rotating neutron star, implied by kaon condensation, as a function of the metastability (overpressure) of the normal phase of the matter in the center of the star for the EOS in Fig. 9. The points of different color correspond to the different values of total angular momentum of rotating star. The results for all rotating configurations can be very well approximated by one curve. Solid lines: kinetic energy increase, $\Delta T = T^* - T$, for fixed values of $J = \tilde{J}GM_{\odot}^2/c = (0.1, \ldots, 0.8) \times GM_{\odot}^2/c$. Bottom line is for $\tilde{J} = 0.1$, and top line for $\tilde{J} = 0.8$. Note the different definition of the sign of $E_{\rm rel} = (M - M^*)c^2$ and $\Delta T = T^* - T$.

6. Phase transition with climbing over the energy barrier

In the case of a strong first-order phase transition, configurations with $P_{\rm crit} > P_{\rm c} > P_0$ are not the only ones which are metastable with respect to the N—S transition. In order to look for additional metastable N-phase configurations we plotted, in Fig. 11, the vicinity of the reference configuration \mathcal{C}_0 in the $M_{\rm b}-R$ plane: for $M_{\rm b}(\mathcal{C}_0) > M_{\rm b} > M_{\rm b}(\mathcal{C}_{\rm min}^*)$ we have three equilibrium configurations with a given $M_{\rm b}$. Consider a triplet of equilibrium configurations $\mathcal{C}_1\mathcal{C}_1^{\star\prime}\mathcal{C}_1^{\star}$. Two of them, \mathcal{C}_1 and \mathcal{C}_1^{\star} , are stable (local minimum of energy), and one $\mathcal{C}_1^{\star\prime}$ is unstable (local maximum of energy). Notice that the N-phase configurations on the $\mathcal{C}_0\mathcal{C}_{\rm min}$ segment are characterized by negative overpressure (which might then be called "underpressure") $\delta \overline{P} = P_{\rm nucl}/P_0 - 1 < 0$.

In Fig. 11 we indicated, by horizontal lines, several examples of transitions between equilibrium configurations with the same M_b . To understand the nature of these transitions, we plotted in Fig. 12 the energy release, Eq. (1), associated with a transition between a pair of con-

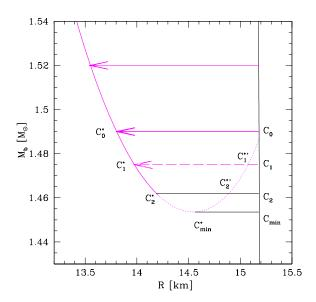


Fig. 11. Three families of neutron stars in the $M_b - R_{\rm eq}$ plane and the transition $\mathcal{C}_1 \longrightarrow \mathcal{C}_1^{\star}$ via jumping over the energy barrier.

figuration, versus the negative overpressure. We see that the functional dependence $E_{\rm rel}(\delta \overline{P})$, together with (quite precise) independence from J, continue smoothly into the region of negative $\delta \overline{P}$. Notice that point A in Fig. 12 corresponds to $\mathcal{C}_0 \longrightarrow \mathcal{C}_0^{\star}$. As far as the transitions $\mathcal{C}_1 \longrightarrow \mathcal{C}_1^{\star\prime}$ (segment BD in Fig. 12) are concerned, they are always associated with $E_{\rm rel} < 0$, i.e. to make them the star should gain (absorb) energy instead of releasing it. The necessary energy input is $\mathcal{B} = |E_{\rm rel}|$, and it reaches a maximum at point D, corresponding to $\mathcal{C}_{\min} \longrightarrow \mathcal{C}_{\min}^{\star}$. Therefore, in order to get to $C_1^{\star\prime}$ by forming a small S-phase core, the system has to climb over the energy barrier. Then, configuration $C_1^{\star\prime}$ (which is unstable) can collapse into C_1^{\star} with a large core, and this collapse is associated with an energy release. In this way the star reaches the global minimum of M at fixed $M_{\rm b}$. However, this is the case provided the transition takes place above the horizontal line $C_2C_2^*$.

Summarizing, N-phase configurations on the C_0C_2 segment are metastable with respect to transition to large S-phase core configuration on the $C_0^*C_2^*$ segment. However, such a transition requires climbing over the energy barrier of a height \mathcal{B} . Let consider a specific example with $\delta \overline{P} = -0.02$. Using Fig. 12, we see that $\mathcal{B} \sim 10^{49}$ erg while $E_{\rm rel} = 3 \times 10^{50}$ erg. Generally, for this model of phase transition we have $E_{\rm rel} \gg \mathcal{B}$ for underpressures $\delta \overline{P} > -0.03$. The excitation energy, $E_{\rm exc}$, contained in radial pulsations, scales as the square of relative amplitude $\delta R/R$. For the fundamental mode, $E_{\rm exc} \approx 10^{53} (\delta R/R)^2$ erg. Therefore, $E_{\rm exc}$ exceeds 10^{49} erg as soon as $\delta R/R > 0.01$, a condition that is easy to satisfy by an newly born neutron star.

However, a second obstacle for the collapse of configuration with a negative $\delta \overline{P}$ should be pointed out. Namely,

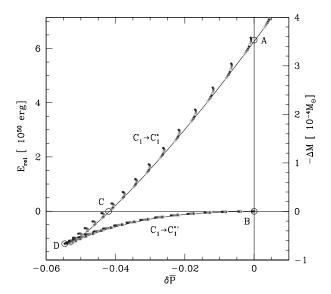


Fig. 12. (Color online) Energy release, Eq. (1), versus overpressure $\delta \overline{P} = (P_c - P_0)/P_0$, for transitions $C_1 \longrightarrow C_1^{\star}$ and $C_1 \longrightarrow C_1^{\star\prime}$ visualized in the $M_b - R$ plane in Fig. 11. Points of different color correspond to transitions with different angular momentum $J = \widetilde{J}GM_{\odot}^2/c^2 = (0, 0.1, \ldots, 0.9) \times GM_{\odot}^2/c^2$. Solid line - results for J = 0 (non-rotating stars). Point A corresponds to $C_0 \longrightarrow C_0^{\star}$. Point B corresponds to $C_0 \longrightarrow C_0^{\star\prime} = C_0$, point D to $C_{\min} \longrightarrow C_{\min}^{\star}$, and point C to $C_2 \longrightarrow C_2^{\star}$.

apart from the energy condition allowing climbing over an energy barrier, there is a timescale condition: there should be enough time to form the S-phase core. This latter condition may be more difficult to fulfill than the former one, particularly if there is a need to create strangeness, like in the kaon condensation or in the formation of three-flavor u-d-s quark matter from a deconfined two-flavor (u-d) state. Once again, favorable conditions for $C_1 \longrightarrow C_1^{\star}$ with climbing over $C_1^{\star\prime}$ could exist in a newborn neutron star. A neutron star born in gravitational collapse not only pulsates, with pulsational energy much greater than \mathcal{B} , but additionally a high temperature $\sim 10^{11}$ K in the stellar core can allow for a rapid nucleation of the S-phase.

7. Discussion and conclusions

The most important result of the present paper is that the total energy release, associated with a *strong* first-order phase transition at the center of a rotating neutron star, does depend only on the overpressure at the center of the metastable configuration and is *independent from the star rotation rate*. This result holds even for fast stellar rotation, when the star shape deviates significantly from sphericity, and for overpressures as high as (10-20)%. This property is of great practical importance. Namely, it implies that the calculation of the energy release for a given overpressure, requiring very high precision 2-D calcula-

tions to guarantee $M_b = M_b^{\star}$, can be replaced by a simple calculation of non-rotating spherical stars. The independence of the energy release on the rotation should be treated as a result of numerical calculations and is subject to the numerical accuracy of the stellar parameters determination. Strictly speaking our numerical results indicate that, if the energy release depends on the rotation, this dependence is extremely weak. Namely, maximum deviation from the nonrotating value for a given overpressure is of the order of 1%, which actually is the precision of our numerical calculations.

We studied stability of configurations with central pressure below that for the equilibrium phase transition. If the initial state of neutron star is excited, e.g., is pulsating, then the formation of a large dense phase core is possible, but it requires climbing over the energy barrier associated with formation of a small core. Excitation energy has to be larger than the height of the energy barrier. Additionally, if a phase transition is connected with a change of strangeness per baryon, then the temperature has to be high enough to make strangeness production sufficiently rapid. Such conditions might be realized in the cores of newly born neutron stars.

Note that the energy release $E_{\rm rel} \sim 10^{51}-10^{52}$ erg, is an absolute upper bound on the energy which can released as a result of a phase transition at the star center. The energy ΔE can be shared between, e.g., stellar pulsations, gravitational radiation, heating of stellar interior, X-ray emission from neutron star surface, and even a gammaray burst.

Acknowledgements. This work was partially supported by the Polish MNiI grant no. 1P03D.008.27, MNiSW grant no. N203.006.32/0450 and by the LEA Astrophysics Poland-France (Astro-PF) programme. MB was also partially supported by the Marie Curie Intra-european Fellowship MEIF-CT-2005-023644 within the 6th European Community Framework Programme.

References

Bejger, M., Haensel, P., Zdunik, J.L., 2005, MNRAS, 359, 699
 Berezhiani, Z., Bombaci, I., Drago, A., Frontera, F., Lavagno, A., 2003, ApJ, 568, 1250

Berezin, Yu.A., Dmitrieva, O.E., Yanenko, N.N., 1982, Pisma v Astron. Zh., 8, 86

Berezin, Yu.A., Mukanova, B.G., Fedoruk, M.N., 1983, Pisma v Astron. Zh., 9, 116

Bonazzola, S., Gourgoulhon, E., 1994, Class. Quantum Grav., 11, 1775

Diaz Alonso, J., 1983, A&A, 125, 287

Douchin, F., Haensel, P., 2001, A&A, 380, 151

Friedman, J.L., Ipser, J.R., Parker, L., 1986, ApJ, 304, 115

Glendenning, N.K., 2000, Compact Stars. Nuclear Physics, Particle Physics, and General Relativity, Springer, Berlin

Glendenning, N.K., Schaffner-Bielich, J., 1999, Phys. Rev. C, 60, 025803

Haensel, P., Prószyński, M., 1980, Phys. Lett., 96 B, 233

Haensel, P., Prószyński, M., 1982, ApJ, 258, 306

Haensel, P., Schaeffer, R., 1982, Nucl. Phys. A 381, 519

Haensel, P., Zdunik, J.L., Schaeffer, R., 1986, A&A, 160, 251Haensel, P., Denissov, A., Popov, S., 1990, A&A, 240, 78

Haensel, P., Potekhin, A.Y., Yakovlev, D.G., 2007, Neutron Stars 1. Equation of State and Structure, Springer, New York

Iida, K., Sato, K., 1997, Prog. Theor. Phys., 98, 277

Iida, K., Sato, K., 1998, Phys. Rev. C., 58, 2538

Kaempfer, B., 1981, Phys. Lett. 101B, 366

Kaempfer, B., 1982, Astron. Nachr., 303, 231

Migdal, A.B., Chernoutsan, A.I., Mishustin, I.N., 1979, Phys. Lett. 52B, 172

Muto, T., Tatsumi, T., 1990, Prog. Theor. Phys. 83, 499

Norsen, T., 2002, Phys. Rev. C, 65, 045805

Seidov, Z.F., 1971, Sov. Astron.- Astron.Zh., 15, 347

Weber, F., 1999, Pulsars as Astrophysical Laboratories for Nuclear and Particle Physics, IoP Publishing, Bristol & Philadelphia

Zdunik, J. L., Haensel, P., Schaeffer, R., 1987, A&A, 172, 95Zdunik, J. L., Bejger, M., Haensel, P., Gourgoulhon, E., 2006, A&A, 450, 747

Zdunik, J. L., Bejger, M., Haensel, P., Gourgoulhon, E., 2007, A&A, 465, 533

Zimanyi, J., Moszkowski, S.A., 1990, Phys. Rev. C, 42, 1416