Testing models of inflation with CMB non-gaussianity

Ian G. Moss^{*} and Christopher M. Graham

School of Mathematics and Statistics, University of Newcastle Upon Tyne, NE1 7RU, UK

(Dated: September 17, 2021)

Two different predictions for the primordial curvature fluctuation bispectrum are compared through their effects on the Cosmic Microwave Background temperature fluctuations. The first has a local form described by a single parameter f_{NL} . The second is based on a prediction from the warm inflationary scenario, with a different dependence on wavenumber and a parameter f_{WI} . New expressions are obtained for the angular bispectra of the temperature fluctuations and for the estimators used to determine f_{NL} and f_{WI} . The standard deviation of the estimators in an ideal experiment is roughly 5 times larger for f_{WI} than for f_{NL} . Using 3 year WMAP data gives limits $-375 < f_{WI} < 36.8$, but there is a possibility of detecting a signal for f_{WI} from the Planck satellite.

I. INTRODUCTION

Inflationary models of the early universe have proved to be in spectacularly good agreement with observations of the Cosmic Microwave Background. The spectrum and the gaussianity of the temperature fluctuations are both consistent with the simplest type of inflationary models. The quality of the observational data will improve in coming years, and a future aim will be to learn more about the nature of the inflationary era.

We shall focus here on the possible use of non-gaussianity to distinguish between different inflationary scenarios. The dissadvantage with this approach is that the amount of non-gaussianity produced in the simplest inflationary models is very small [1, 2, 3], and it might not be possible to separate it from non-primordial sources of non-gaussianity such as background sources [4] or the second order Sachs-Wolfe effect [5, 6]. Attention has therefore concentrated on inflationary models which produce a relatively large amount of non-gaussianity and, fortunately, there are many examples.

An early example was the curvaton mechanism, where the density fluctuations originate from the quantum fluctuations of a light scalar field whose energy density is negligible during inflation [7, 8]. The non-gaussianity depends on the energy density of the curvaton when it decays, and it may be larger than secondary sources of non-gaussianity in the CMB in special cases [4]. Another possibility is that non-gaussianity can be produced if there exists a nonhomogeneous reheating mechanism after inflation, and the non-gaussianity may be comparable to secondary sources [9]. The possibility which we focus on here is motivated by a recent result on warm inflation [10], in which it is possible to have models where the primordial non-gaussianity is significantly larger than the non-gaussianity produced by secondary sources.

The non-gaussianity can be quantified by taking moments of the density fluctuations, especially the bispectrum $B_{\zeta}(k_1, k_2, k_3)$. The bispectrum is defined by the stochastic average of a triple product of perturbation amplitudes

$$\langle \zeta(\mathbf{k}_1)\zeta(\mathbf{k}_2)\zeta(\mathbf{k}_3) \rangle = (2\pi)^3 B_{\zeta}(k_1, k_2, k_3)\delta^3(\mathbf{k}_1 + \mathbf{k}_2 + \mathbf{k}_3).$$
(1)

Note that we will use the Bardeen variable ζ (the three-space curvature on a constant density hypersurface [11]) to describe the primordial density fluctuations. The Bardeen variable has the advantage of being constant for small amplitude density perturbations on large length scales.

The shape of the bispectrum depends on the particular inflationary scenario. In this paper we will concentrate on two different models for the bispectrum. The first will be the local model,

$$B_{\zeta}^{CI}(k_1, k_2, k_3) = 2f_{CI} \sum_{\text{cyc}} P_{\zeta}(k_1) P_{\zeta}(k_2).$$
⁽²⁾

where 'cyc' indicates a cyclic permutation of k_1 , k_2 and k_3 and the primordial power spectrum $P_{\zeta}(k)$ is defined by

$$\langle \zeta(\mathbf{k}_1)\zeta(\mathbf{k}_2)\rangle = (2\pi)^3 P_{\zeta}(k_1)\delta^3(\mathbf{k}_1 + \mathbf{k}_2). \tag{3}$$

This type of bispectrum describes the primordial fluctuations for inflationary models with density fluctuations generated by a curvaton field [12]. The usual parameter which is used in this case is not f_{CI} but the non-linearity

^{*}Electronic address: ian.moss@ncl.ac.uk

parameter f_{NL} of the Newtonian potential fluctuations. The best observational limits on the non-linearity at present comes from from the WMAP three-year data [13],

$$-54 < f_{NL} = \frac{5}{3} f_{CI} < 114 \quad \text{at 95\% C.L.}$$
(4)

The Planck satellite observations have a predicted sensitivity limit of around $|f_{NL}| \sim 5$ [4].

The second model is motivated by the non-gaussianity arising from the warm inflationary scenario [10]. In warm inflation there is a significant amount of radiation present during inflation and the density fluctuations arise from thermal, rather than quantum fluctuations [14, 15]. The bispectrum takes the form

$$B_{\zeta}^{WI}(k_1, k_2, k_3) = f_{WI} \sum_{\text{cyc}} (k_1^{-2} + k_2^{-2}) P_{\zeta}(k_1) P_{\zeta}(k_2) \mathbf{k_1} \cdot \mathbf{k_2}.$$
 (5)

A similar bispectrum appeared in [16] as part of a longer expression describing second order perturbative effects following the usual inflationary scenario, but there $f_{WI} \approx 3$, and here we consider arbitrary values of f_{WI} . We shall consider the prospects for testing this model using CMB data from WMAP and PLANCK experiments. For other forms of bispectrum, see refs. [17, 18, 19].

II. THE ANGULAR BISPECTRUM

We follow ref. [16] and express the primordial bispectrum as a Legendre polynomial expansion,

$$B_{\zeta}(k_1, k_2, k_3) = \sum_{\text{cyc}} \sum_{l} f_l(k_1, k_2) P_{\zeta}(k_1) P_{\zeta}(k_2) P_l(\hat{\mathbf{k}_1} \cdot \hat{\mathbf{k}_2}).$$
(6)

Suppose that the $f_l(k_1, k_2)$ are homogeneous functions of momenta, then without any loss of generality, we can write

$$B_{\zeta}(k_1, k_2, k_3) = \sum_{n,l} f_{nl} B^{nl}(k_1, k_2, k_3), \tag{7}$$

where

$$B^{nl}(k_1, k_2, k_3) = \sum_{\text{cyc}} (k_1^n k_2^{-n} + k_2^n k_1^{-n}) P_{\zeta}(k_1) P_{\zeta}(k_2) P_l(\hat{\mathbf{k}_1} \cdot \hat{\mathbf{k}_2}).$$
(8)

The CMB temperature fluctuations have an angle-averaged bispectrum $B_{l_1 l_2 l_3}$, defined by

$$B_{l_1 l_2 l_3} = \sum_{m_1 m_2 m_3} \begin{pmatrix} l_1 & l_2 & l_3 \\ m_1 & m_2 & m_3 \end{pmatrix} \langle a_{l_1 m_1} a_{l_2 m_2} a_{l_3 m_3} \rangle \tag{9}$$

where the matrix is the Wigner 3j symbol and temperature fluctuations have been expanded in spherical harmonics,

$$\frac{\Delta T(\hat{\mathbf{n}})}{T} = \sum_{lm} a_{lm} Y_{lm}(\hat{\mathbf{n}}).$$
(10)

The coefficients in the spherical harmonic expansion are related to the curvature fluctuations by

$$a_{lm} = 4\pi (-i)^l \int \frac{d^3k}{(2\pi)^3} \zeta(\mathbf{k}) g_l(\mathbf{k}) Y_{lm}^*(\hat{\mathbf{k}})$$
(11)

(Note that many references on the microwave background use the transfer function from the Newtonian potential fluctuation. We use the curvature fluctuation, which is currently used by CMBFAST software [20].) The angle-averaged bispectrum for the curvature bispectrum (7) will decompose into a series of terms,

$$B_{l_1 l_2 l_3} = \sum_{n,l} f_{nl} B_{l_1 l_2 l_3}^{nl} \tag{12}$$

where, from eqs. (1), (9) and (11),

$$B_{l_{1}l_{2}l_{3}}^{nl} = (-i)^{l_{1}+l_{2}+l_{3}} \frac{1}{\pi^{3}} \sum_{m_{1}m_{2}m_{3}} \begin{pmatrix} l_{1} & l_{2} & l_{3} \\ m_{1} & m_{2} & m_{3} \end{pmatrix} \times \int \prod_{i=1}^{3} \left(d^{3}k_{i} g_{l_{i}}(k_{i}) Y_{l_{i}m_{i}}^{*}(\hat{\mathbf{k}}_{i}) \right) B^{nl}(k_{1},k_{2},k_{3}) \,\delta(\mathbf{k}_{1}+\mathbf{k}_{2}+\mathbf{k}_{3})$$
(13)

This can be simplified by expanding the delta and Legendre functions in terms of spherical harmonics and eliminating the momenta. After using Wigner 3 - j symbol identities (see ref [21]), the result is that [16]

$$B_{l_1 l_2 l_3}^{nl} = \sum_{\text{perm } l_1' l_2'} \sum_{l_1' l_2'} c(l_1' l_2' l_1; l_1 l_2 l_3) \int_0^\infty b_{l_1 l_1'}^n(r) b_{l_2 l_2'}^{-n}(r) b_{l_3}^{NL}(r) r^2 dr,$$
(14)

where 'perm' denotes a permutation of l_1 , l_2 and l_3 . The dependence on the transfer function is contained in two new functions

$$b_{ll'}^n = \frac{2}{\pi} \int_0^\infty dk \, k^{n+2} P_{\zeta}(k) g_l(k) j_{l'}(kr) \tag{15}$$

$$b_l^{NL} = \frac{2}{\pi} \int_0^\infty dk \, k^2 g_l(k) j_l(kr), \tag{16}$$

where our notation is based on ref [4]. (Most recent papers have used Greek letters for the b_l 's, e.g. α_l for b_l^{NL} , but this notation does not extend very well due a shortage of usable Greek letters.)

The coefficients $c(l'_1 l'_2 l; l_1 l_2 l_3)$ were first obtained by Komatsu [22]. They are related to Wigner 6j symbols,

$$c(l'_{1}l'_{2}l;l_{1}l_{2}l_{3}) = \sqrt{\frac{(2l_{1}+1)(2l_{2}+1)(2l_{3}+1)}{4\pi}}{(2l'_{1}+1)(2l'_{2}+1)i^{2l+2l_{3}+l'_{1}+l'_{2}-l_{1}-l_{2}}} \times \begin{pmatrix} l'_{1} & l'_{2} & l_{3} \\ 0 & 0 & 0 \end{pmatrix} \begin{pmatrix} l'_{1} & l_{1} & l \\ 0 & 0 & 0 \end{pmatrix} \begin{pmatrix} l'_{2} & l_{2} & l \\ 0 & 0 & 0 \end{pmatrix} \begin{pmatrix} l_{2} & l_{1} & l_{3} \\ l'_{1} & l'_{2} & l \end{pmatrix}}.$$
(17)

The 6j symbols vanish unless the l'_i lie in the range $l_i \pm l$, and therefore this expansion is most useful for small values of l. In such situations, eq. (14) combined with a good Wigner 6j evaluation code can become an efficient way to evaluate the angle-averaged bispectrum.

There is a useful normalisation condition on the coefficients,

$$\sum_{l_1'l_2'} (-i)^{l_1'+l_2'-l_1-l_2} c(l_1'l_2'l; l_1l_2l_3) = \sqrt{\frac{(2l_1+1)(2l_2+1)(2l_3+1)}{4\pi}} \begin{pmatrix} l_1 & l_2 & l_3\\ 0 & 0 & 0 \end{pmatrix}.$$
 (18)

A. Local models

The local bispectrum corresponds to the model with l = n = 0, which we will denote by the label 'CI'. In this case $l'_i = l_i$, i = 1, 2, and the coefficients $c(l'_1 l'_2 l; l_1 l_2 l_3)$ reduce to

$$c(l_1 l_2 0; l_1 l_2 l_3) = \sqrt{\frac{(2l_1 + 1)(2l_2 + 1)(2l_3 + 1)}{4\pi}} \begin{pmatrix} l_1 & l_2 & l_3 \\ 0 & 0 & 0 \end{pmatrix}.$$
 (19)

The angle-averaged bispectrum is simply

$$B_{l_1 l_2 l_3}^{CI} = \sum_{\text{perm}} c(l_1 l_2 0; l_1 l_2 l_3) \int_0^\infty b_{l_1}^{CI}(r) b_{l_2}^{CI}(r) b_{l_3}^{NL}(r) r^2 dr,$$
(20)

where we define

$$b_l^{CI}(r) = \frac{2}{\pi} \int_0^\infty dk \, k^2 P_{\zeta}(k) g_l(k) j_l(kr).$$
⁽²¹⁾

The functions $b_l^{NL}(r)$ and $b_l^{CI}(r)$ are evaluated using CMBFAST or related software [20]. Some care has to be exercised in the evaluation of $b_l^{NL}(r)$. It is important that the time evolution of the density perturbations in CMBFAST starts early in order to catch the large k behaviour of the transfer function correctly. The function, $b_l^{NL}(r)$ has a large spike not far from $r = r_*$, where

$$r_* = c \int_{t_d}^{t_0} \frac{a(t_0)}{a(t)} dt$$
(22)

is the speed of light times the conformal time difference between decoupling t_d and the present t_0 . This is shown in figure 1. The resolution in r has to be very high to capture this accurately, but this incurs a large time penalty when evaluating the angle averaged bispectrum for many different values of l. We get around this problem by evaluating $b_l^{NL}(r)$ with a high resolution (3200 values of r in the range $r_* \pm r_d$) and then averaging to produce a function $\bar{b}_l^{NL}(r)$ with a lower resolution. The integral over r can be obtained accurately using $\bar{b}_l^{NL}(r)$ because the other terms in the integrand vary comparatively slowly with r. More sophisticated methods of reducing the number of points in the rintegral are described in ref [17]

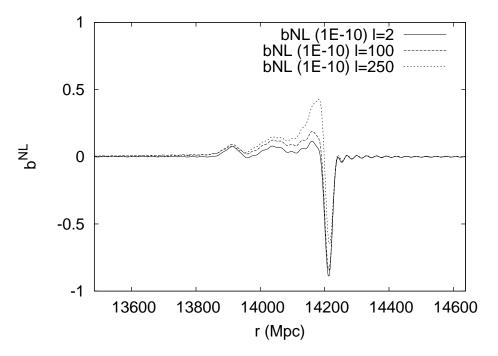


FIG. 1: The function $b_l^{NL}(r)$ is plotted as a function of r in Mpc for l = 2, l = 100 and l = 250. The cosmological model is the WMAP Λ CDM plus n = 1 model, which has $\Omega_{\Lambda} = 0.788$, $\Omega_m = 0.212$ and h = 0.778. With these parameters, $r_* = 1.41$ Gpc and $r_d = 323$ Mpc.

B. Non-local models

The second model which we consider in detail is the model with l = n = 1, which we will denote by the label 'WI'. The coefficients $c(l'_1 l'_2 1; l_1 l_2 l_3)$ can be found using explicit formulae for the 6j symbols, given in ref [21], for example. They can be expressed conveniently in terms of Edmond's angle θ , defined by

$$\cos\theta = 2\frac{l_1(l_1+1) + l_2(l_2+1) - l_3(l_3+1)}{(2l_1+1)(2l_2+1)}$$
(23)

This angle is an interior angle of the simplex with sides corresponding to the entries in the 6j symbol. The non-vanishing coefficients are given by

$$\frac{c(l_1 \pm 1, l_2 \pm 1, 1; l_1, l_2, l_3)}{c(l_1 l_2 0; l_1 l_2 l_3)} = -\frac{1}{4} \left(\cos \theta + 1 \pm \frac{1}{2l_1 + 1} \pm \frac{1}{2l_2 + 1} + \frac{1}{(2l_1 + 1)(2l_2 + 1)} \right)$$
(24)

$$\frac{c(l_1 \pm 1, l_2 \mp 1, 1; l_1, l_2, l_3)}{c(l_1 l_2 0; l_1 l_2 l_3)} = -\frac{1}{4} \left(\cos \theta - 1 \mp \frac{1}{2l_1 + 1} \pm \frac{1}{2l_2 + 1} + \frac{1}{(2l_1 + 1)(2l_2 + 1)} \right).$$
(25)

The terms depending on r can be simplified by using Bessel function identities,

$$b_{ll+1}^{1} = \frac{l}{r} b_{l}^{CI}(r) - b_{l}^{CI\prime}(r)$$
(26)

$$b_{ll-1}^{1} = \frac{l+1}{r} b_{l}^{CI}(r) + b_{l}^{CI'}(r)$$
(27)

$$b_{ll+1}^{-1} = \frac{l}{r} b_l^{WI}(r) - b_l^{WI'}(r)$$
(28)

$$b_{ll-1}^{-1} = \frac{l+1}{r} b_l^{WI}(r) + b_l^{WI'}(r),$$
(29)

where the prime denotes a derivative with respect to r and $b_l^{CI}(r)$ is given in eq. (21). We have introduced a new function $b_l^{WI}(r)$, defined by

$$b_l^{WI}(r) = \frac{2}{\pi} \int_0^\infty dk \, P_{\zeta}(k) g_l(k) j_l(kr).$$
(30)

This is plotted in figure 2, together with the angular power spectrum C_l , defined by,

$$C_l = \frac{2}{\pi} \int dk \, k^2 \, P_{\zeta}(k) \, g_l(k)^2. \tag{31}$$

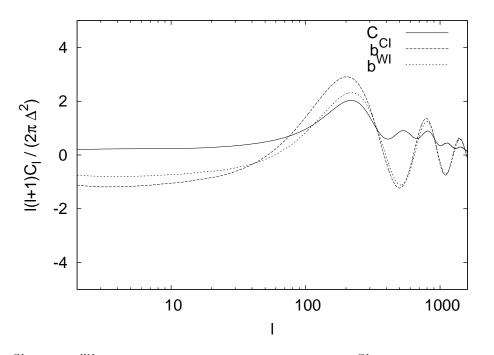


FIG. 2: The C_l , $b_l^{CI}(r_*)$ and $b_l^{WI}(r_*)$ are plotted as a function of l. The C_l and $b_l^{CI}(r_*)$ have been scaled by $l(l+1)/(2\pi\Delta^2)$, where $\Delta^2 = 2.5 \times 10^{-9}$, and the $b_l^{WI}(r_*)$ by an additional $(l-1)(l+2)/r_*^2$. The cosmological model is the WMAP Λ CDM plus n = 1 model, which has $\Omega_{\Lambda} = 0.788$, $\Omega_m = 0.212$ and h = 0.778. With these parameters, $r_* = 1.41$ Gpc and $r_d = 323$ Mpc.

The angle-averaged bispectrum $B_{l_1 l_1 l_3}^{WI}$ is given by substituting the above functions into eq. (14),

$$B_{l_1 l_1 l_3}^{WI} = -\sum_{\text{perm}} c(l_1 l_2 0; l_1 l_2 l_3) \times \int_0^\infty dr \left(\left(l_1 + \frac{1}{2} \right) \left(l_2 + \frac{1}{2} \right) b_{l_1}^{CI}(r) b_{l_2}^{WI}(r) \cos \theta + b_{l_1}^{CI\prime}(r) b_{l_2}^{WI\prime}(r) r^2 \right) b_{l_3}^{NL}(r),$$
(32)

where $c(l_1l_20; l_1l_2l_3)$ is defined in eq. (19), $b_l^{NL}(r)$ is defined in eq. (16) and $b_l^{CI}(r)$ in eq. (21). The radial functions and their derivatives can be evaluated using CMBFAST.

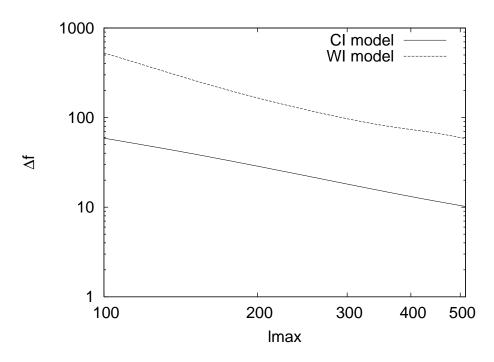


FIG. 3: The theoretical standard deviation Δf for an ideal experiment is plotted as a function of the maximum value of l for the two models of non-gaussianity discussed in the text. The cosmological model is the WMAP Λ CDM plus n = 1 model, which has $\Omega_{\Lambda} = 0.788$, $\Omega_m = 0.212$ and h = 0.778.

We shall use Maximum likelyhood methods methods to consider the sensitivity of 'ideal' experiments for detecting the non-local model of the bispectrum which we introduced in the previous section, and we shall consider how well this model can be distinguished from the local model. For our purposes, an ideal experiment is one in which there is

no noise in the detector and no secondary sources of non-gaussianity. For a single model, the log-likelyhood function $-\chi^2(B_{l_1l_2l_3}^{obs}, f)$ is a function of the nongaussianity parameter f for a set of observations $B_{l_1l_2l_3}^{obs}$. For an ideal experiment, we take the simple anzatz

$$\chi^{2} = \frac{1}{6} \sum_{l_{1}l_{2}l_{3}} \frac{(B_{l_{1}l_{2}l_{3}}^{\text{obs}} - fB_{l_{1}l_{2}l_{3}})^{2}}{C_{l_{1}}C_{l_{2}}C_{l_{3}}},$$
(33)

where C_l is the angular power spectrum and $C_{l_1}C_{l_2}C_{l_3}$ is the theoretical variance of the bispectrum when the nongaussianity is small. The sumations extend to a maximum l value l_{max} which represents the limiting resolution of the experiment.

This form of likelyhood function is associated with an estimator

$$\hat{f} = \frac{1}{6F} \sum_{l_1 l_2 l_3} \frac{B_{l_1 l_2 l_3}^{\text{obs}} B_{l_1 l_2 l_3}}{C_{l_1} C_{l_2} C_{l_3}} \tag{34}$$

where the normalisation factor F is the Fisher information,

$$F = \frac{1}{6} \sum_{l_1 l_2 l_3} \frac{(B_{l_1 l_2 l_3})^2}{C_{l_1} C_{l_2} C_{l_3}}.$$
(35)

For an ideal experiment, the mean of \hat{f} is the value of the parameter f and the variance of \hat{f} is F^{-1} . The standard deviation $\Delta f = F^{-1/2}$ has been plotted in figure 3, using the values of $B_{l_1 l_2 l_3}$ discussed in the previous section. The WMAP Λ CDM plus n = 1 cosmological model has been used to define the cosmological parameters. The

standard deviation for the local model is in good agreement with previous calculations, even when they use different cosmological parameters [18].

The calculation of the standard deviation for the WI model with $l_{max} = 512$ takes about 30 minutes on a 2GHz Intel Core Duo processor. The time is taken up by the high resolution used to evaluate the radial integrals when we get to values of $l \sim 400$. The high resolution is needed mostly for the 'squeezed triangles', where one value of l in the summand is far smaller than the other two. This fact shows up clearly in figure 4, where the plots show that the dependence on resolution disappears when low multipoles have been omitted from the sum. Our resolution is adequate for the maximum value l = 300 in the next section. For the Planck experiment we would need to push the limit up to l = 2000 or so. In this higher range, an increase in the standard deviation arising from dropping low multipoles may well be acceptable as a trade-off for having to perform the calculations with many values of r. For example, the resolution used here is already sufficient to obtain the variance of the estimator for the WI model from modes in the range 9 < l < 1800, and it comes out to be $\Delta f_{WI} = 15.9$. This is an upper bound on the variance of the estimator which uses all of the modes 1 < l < 1800.

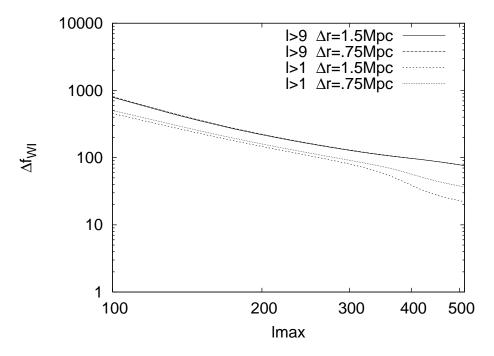


FIG. 4: The theoretical standard deviation Δf for the WI model is plotted as a function of the maximum value of l with different resolutions in the radial integrals and different lower limits on the values of l. The cosmological model is the WMAP Λ CDM plus n = 1 model, which has $\Omega_{\Lambda} = 0.788$, $\Omega_m = 0.212$ and h = 0.778.

The observations can also be used to distinguish between two different models $B_{l_1 l_2 l_3}^i$, i = 1, 2, ... The Fisher information is now a matrix,

$$F_{ij} = \frac{1}{6} \sum_{l_1 l_2 l_3} \frac{B_{l_1 l_2 l_3}^i B_{l_1 l_2 l_3}^j}{C_{l_1} C_{l_2} C_{l_3}}.$$
(36)

The separability of two different models is associated with a low value for the correlation

$$r = -\frac{F_{12}}{\sqrt{F_{11}F_{22}}}.$$
(37)

(This quantity was called the 'cosine between two distributions' in ref. [23]). If two bispectra have good separability, then the failure to detect any non-gaussianity for one bispectrum does not rule out the possibility of detection of non-gaussianity in the other bispectrum. The square of the correlation for the CI and WI models has been plotted in figure 5. At l = 300, the square of the correlation is about 10%, which is quite low but not low enough to separate the two models definitively using this statistic.

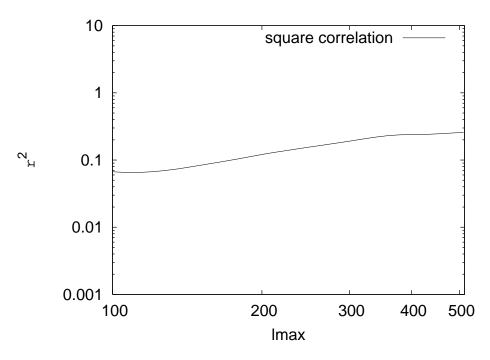


FIG. 5: The square of the correlation r for an ideal experiment is plotted as a function of the maximum value of l for the two models of non-gaussianity discussed in the text. The cosmological model is the WMAP Λ CDM plus n = 1 model, which has $\Omega_{\Lambda} = 0.788$, $\Omega_m = 0.212$ and h = 0.778.

IV. NON-GAUSSIANITY TESTS ON CMB DATA

The estimator for the non-gaussianity of model i in an ideal experiment was given in the previous section,

$$\hat{f}_{i}^{\text{ideal}} = \frac{1}{6F_{ii}} \sum_{l_{1}l_{2}l_{3}} \frac{B_{l_{1}l_{2}l_{3}}^{\text{obs}} B_{l_{1}l_{2}l_{3}}^{i}}{C_{l_{1}}C_{l_{2}}C_{l_{3}}},\tag{38}$$

where the observed angle-averaged bispectrum is related to the spherical harmonic coefficients by

$$B_{l_1 l_2 l_3}^{\text{obs}} = \sum_{m_1 m_2 m_2} \begin{pmatrix} l_1 & l_2 & l_3 \\ m_1 & m_2 & m_3 \end{pmatrix} a_{l_1 m_1} a_{l_2 m_2} a_{l_3 m_3}.$$
(39)

We can make use use the fact that the theoretical bispectrum eq. (20) or eq. (32) consist of a small number of terms which factorise to devise an efficient method for evaluating the estimators based on ref. [24].

The Wigner 3j symbol is first replaced by the integral

$$\begin{pmatrix} l_1 & l_2 & l_3 \\ m_1 & m_2 & m_3 \end{pmatrix} = c(l_1 l_2 0; l_1 l_2 l_3)^{-1} \int d^2 \hat{\mathbf{n}} Y_{l_1 m_1}(\hat{\mathbf{n}}) Y_{l_2 m_2}(\hat{\mathbf{n}}) Y_{l_3 m_3}(\hat{\mathbf{n}}),$$
(40)

where $c(l_1l_20; l_1l_2l_3)$ is defined in eq. (19), to give

$$\hat{f}_{i}^{\text{ideal}} = \frac{1}{6F_{ii}} \sum_{l_i m_i} c(l_1 l_2 0; l_1 l_2 l_3)^{-1} \int d^2 \hat{\mathbf{n}} \prod_{i=1}^3 \left(a_{l_i m_i} Y_{l_i m_i}(\hat{\mathbf{n}}) \right) \frac{B_{l_1 l_2 l_3}^i}{C_{l_1} C_{l_2} C_{l_3}}.$$
(41)

Now we define a radial sequence of filtered sky-maps $\sigma(r, \hat{\mathbf{n}})$ by

$$\sigma_{CI}(r, \hat{\mathbf{n}}) = \sum_{l,m} \frac{b_l^{CI}(r)}{C_l} a_{lm} Y_{lm}(\hat{\mathbf{n}})$$
(42)

$$\sigma_{WI}(r, \hat{\mathbf{n}}) = \sum_{l,m} \frac{b_l^{WI}(r)}{C_l} a_{lm} Y_{lm}(\hat{\mathbf{n}})$$
(43)

9

$$\sigma_{NL}(r, \hat{\mathbf{n}}) = \sum_{l,m} \frac{b_l^{NL}(r)}{C_l} a_{lm} Y_{lm}(\hat{\mathbf{n}}).$$

$$\tag{44}$$

For the local model, $B_{l_1 l_2 l_3}^{CI}$ is given by eq. (20). After interchanging the sum and the integrals in eq. (41),

$$\hat{f}_{CI}^{\text{ideal}} = \frac{1}{F_{CI}} \int d^2 \hat{\mathbf{n}} \, r^2 dr \, \sigma_{CI} \sigma_{CI} \sigma_{NL} \tag{45}$$

This can be evaluated easily with the HEALPix [26] software package for analysing CMB data.

The second model has angle averaged bispectrum given by eq. (32). The l(l+1) terms in Edmond's angle θ (23) can be replaced by the angular Laplacian D^2 , defined by

$$D^{2}Y_{lm}(\hat{\mathbf{n}}) = -l(l+1)Y_{lm}(\hat{\mathbf{n}}).$$
(46)

The estimator becomes

$$\hat{f}_{WI}^{\text{ideal}} = \frac{1}{2F_{WI}} \int d^2 \hat{\mathbf{n}} \, dr \, \left\{ (D^2 \sigma_{CI}) \sigma_{WI} \sigma_{NL} + \sigma_{CI} (D^2 \sigma_{WI}) \sigma_{NL} - \sigma_{CI} \sigma_{WI} (D^2 \sigma_{NL}) - 2\sigma_{CI}' \sigma_{WI}' \sigma_{NL} r^2 \right\}. \tag{47}$$

We can regard this as a volume integral and use the divergence theorem,

$$\hat{f}_{WI}^{\text{ideal}} = -\frac{1}{F_{WI}} \int d^3x \left(\nabla \sigma_{CI}\right) \cdot \left(\nabla \sigma_{WI}\right) \sigma_{NL},\tag{48}$$

where ∇ is the three dimensional gradient operator. This expression can be evaluated at high speed using the subroutines for handling angular derivatives of CMB data in the HEALPix software package.

A. Real experiments

Galactic and extragalactic sources contaminate the cosmological microwave signal and have to be masked out, leaving us with a set of spherical coefficients a_{lm} of the masked sky. The statistical properties of these coefficients are affected by the masking procedure. An important change appears in the theoretical covariance matrix

$$C_{l_1m_1l_2m_2} = \langle a_{l_1m_1}a_{l_2m_2} \rangle, \tag{49}$$

which is no longer diagonal. Detector noise is also an important consideration. The detector noise is not uniform over the sky and the noise in the microwave intensity has a non-trivial covariance matrix.

Creminelli et al. [18] have introduced an improved estimator which should be close to optimal for the CMB observations. Their estimator

$$\hat{f}_i = \hat{f}_i^{\text{ideal}} + \hat{f}_i^{\text{lin}},\tag{50}$$

where the linear piece

$$\hat{f}_{i}^{\text{lin}} = -\frac{1}{2N} \sum_{l_{1}l_{2}l_{3}} \frac{B_{l_{1}l_{2}l_{3}}^{i}}{C_{l_{1}}C_{l_{2}}C_{l_{3}}} C_{l_{1}m_{1}l_{2}m_{2}} a_{l_{3}m_{3}}.$$
(51)

The normalisation factor $N = F_{ii} f_{sky}$, where f_{sky} is the fraction of the sky which remains after the mask is applied.

The linear part of the estimator can be expressed in terms of filtered maps by following the same steps as in the beginning of this section. We shall concentrate here on the effects of the mask. To a reasonable approximation, it can be shown that

$$\sum_{l_1 l_2 m_1 m_2} b_{l_1} b_{l_2} Y_{l_1 m_1}(\hat{\mathbf{n}}) C_{l_1 m_1 l_2 m_2} Y_{l_1 m_1}(\hat{\mathbf{n}}) \approx M(\hat{\mathbf{n}}) \sum_l \frac{2l+1}{4\pi} b_l^2 C_l$$
(52)

where b_l is any slowly varying function of l and the mask function $M(\hat{\mathbf{n}}) = 0$ in the region being masked out and 1 otherwise. The details are given in the appendix. Using this approximation, the linear parts of the estimators become

$$\hat{f}_{CI}^{\rm lin} = -\frac{1}{N_{CI}} \int d^2 \hat{\mathbf{n}} r^2 dr \, M \left(2S_{CINL}\sigma_{CI} + S_{CICI}\sigma_{NL}\right) \tag{53}$$

$$\hat{f}_{WI}^{\rm lin} = \frac{1}{N_{WI}} \int d^2 \hat{\mathbf{n}} \, r^2 dr \, M \left(\tilde{S}_{CIWI} \sigma_{NL} + S_{CIWI}^{(2)} \sigma_{NL} + S_{CINL}^{(1)} \sigma'_{WI} + S_{WINL}^{(1)} \sigma'_{CI} \right) \tag{54}$$

where the radial functions $S_{AB}(r)$, A, B = CI, WI or NL, are defined by

$$S_{AB}(r) = \sum_{l} \frac{2l+1}{4\pi} \frac{b_{l}^{A}(r)b_{l}^{B}(r)}{C_{l}}$$
(55)

$$\tilde{S}_{AB}(r) = \sum_{l} l(l+1) \frac{2l+1}{4\pi} \frac{b_{l}^{A}(r)b_{l}^{B}(r)}{C_{l}}$$
(56)

$$S_{AB}^{(1)}(r) = \sum_{l} \frac{2l+1}{4\pi} \frac{b_{l}^{A}(r)' b_{l}^{B}(r)}{C_{l}}$$
(57)

$$S_{AB}^{(2)}(r) = \sum_{l} \frac{2l+1}{4\pi} \frac{b_{l}^{A}(r)' b_{l}^{B}(r)'}{C_{l}}.$$
(58)

The linear parts should be combined with the other terms (45) and (48).

Crenelli et al. [18] have argued that since the contributions from the linear terms depend on angular averages of the filtered maps, they can be reduced in size by arranging that the average value of the data outside the mask is zero. However, we have found that the contributions from the linear terms are important and they need to be included.

B. WMAP data

We shall consider the non-gaussianity estimators for the 3-year data which has been made available by the WMAP collaboration. The angular resolution of this data should allow values of l up to 300-400, but we have chosen to take the maximum value of l for which detector noise can be neglected, and this is around l = 300. We have used 800 values of r in the range 13750Mpc < r < 14350Mpc and 200 values of r for 8750Mpc < r < 13750Mpc. (Values of r outside this range appear to make very little change to the estimators).

The values of the estimators and the variance of the ideal experiment are shown in table I. The rms values of the estimators for a set of randomly generated gaussian maps have been used to check that the linear term in the estimator removes the effects of the mask without biasing the estimator. Leaving out the linear term gives a spurious signal.

The results for f_{CI} can be expressed as a constraint on the more commonly used parameter f_{NL} , where $f_{CI} = 0.6 f_{NL}$,

$$-26 < f_{NL} < 109$$
 at 95% C.L. (59)

which we should stress ignores detector noise. This is consistent with the results published by the WMAP collaboration given the fact that the detector noise increases the standard deviation of the estimator by 10-20% [25]. The results for the WI model are

$$-375 < f_{WI} < 36.8$$
 at 95% C.L. (60)

Although there is no evidence for a signal, it may be worth pointing out that $f_{WI} < 0$ at 94% C.L., and this would be in agreement with the predictions of the warm inflationary model [10].

Map	Mask	$f_{\rm sky}$	l	f_{CI}	Δf_{CI}	f_{WI}	Δf_{WI}
W	kp0	0.765	300	24.9	20.5	-169	105
V	kp0	0.765	300	33.7	20.5	-174	105
R	kp0	0.765	300	-0.712	13.4	3.09	89.2

TABLE I: Values of the estimator (with the linear correction) and variance for a selection of 3-year WMAP datasets and masks. The frequency bands are denoted by W and V and the maps are 'foreground reduced'. The row labelled R gives the average and rms average of the estimator over 20 randomly generated gaussian maps. The deviation Δf in rows W and V is the deviation for an ideal experiment scaled by the unmasked fraction of the sky f_{sky} .

V. CONCLUSION

We have compared two different bispectra which represent the non-gaussianity in the CMB produced by two different types of inflation. The first bispectrum (CI) is of the local type, which can result from a curvaton field and the second (WI) was modelled on a result deduced from the theory of warm inflation. In the second example we found a new, simple form for the estimator used to quantify the amount of non-gaussianity present in the CMB data.

The WI bispectrum demands accurate handling of the numerical integrations and also careful consideration of the effects introduced by masking out part of the sky. We have introduced a binning technique to improve the accuracy of the integrations and used an improved estimator to deal with the masked data.

The variance of the estimator for the WI nongaussianity in an ideal experiment using modes up to l = 500 is plotted in figure 3. Beyond l = 500, we would have to improve the resolution in the integrations, remove some of the lower lmodes or adopt an alternative computational strategy [17]. For example, using modes in the range 9 < l < 1800 sets an upper bound on the deviation of $\Delta f_{WI} < 15.9$.

When applied to the WMAP 3-year data we reproduce similar results to previous work for the CI bispectrum. So far there is no evidence for the WI bispectrum, and the limits are

$$-375 < f_{WI} < 36.8$$
 at 95% C.L. (61)

According to the calculation in ref. [10], the strong regime of warm inflation leads to the WI bispectrum with

$$f_{WI} \approx -18\ln\left(1 + \frac{r}{14}\right) \tag{62}$$

where r is a large parameter. It is possible to predict the probability of a 2σ signal from the Planck satellite for this model. Using $\Delta f_{WI} < 15.9$, a 2σ signal would be obtained with better than 95% probability if r > 65.

APPENDIX A: SOME PROPERTIES OF MASKED DATA

Consider the situation where we expect a gaussian signal $\sigma(\hat{\mathbf{n}})$ but due to unwanted background sources we mask out an area of the sky \mathcal{M} . The masked spherical harmonic coefficients are

$$a_{lm} = \int d^2 \hat{\mathbf{n}} \, M(\hat{\mathbf{n}}) \sigma(\hat{\mathbf{n}}) Y_{lm}^*(\hat{\mathbf{n}}) \tag{A1}$$

where $M(\hat{\mathbf{n}}) = 0$ for $\hat{\mathbf{n}} \in \mathcal{M}$ and $M(\hat{\mathbf{n}}) = 1$ otherwise. The covariance matrix of the masked coefficients is defined by

$$C_{l_1m_1l_2m_2} = \langle a_{l_1m_1}a_{l_2m_2} \rangle.$$
(A2)

This can be expressed in terms of the angular power spectrum C_l of the full-sky coefficients,

$$C_{l_1m_1l_2m_2} = \sum_{lm} C_l \int d^2 \hat{\mathbf{n}}_1 d^2 \hat{\mathbf{n}}_2 M(\hat{\mathbf{n}}_1) M(\hat{\mathbf{n}}_2) Y_{l_1m_1}^*(\hat{\mathbf{n}}_1) Y_{l_2m_2}^*(\hat{\mathbf{n}}_2) Y_{lm}(\hat{\mathbf{n}}_1) Y_{lm}(\hat{\mathbf{n}}_2).$$
(A3)

The main objective of this appendix is to approximate the sum

$$F(\hat{\mathbf{n}}) = \sum_{l_1 l_2 m_1 m_2} b_{l_1} b_{l_2} Y_{l_1 m_1}(\hat{\mathbf{n}}) C_{l_1 m_1 l_2 m_2} Y_{l_1 m_1}(\hat{\mathbf{n}}),$$
(A4)

where b_l is a slowly varying function of l. Using eq. (A3),

$$F(\hat{\mathbf{n}}) = \int d^2 \hat{\mathbf{n}}_1 d^2 \hat{\mathbf{n}}_2 M(\hat{\mathbf{n}}_1) M(\hat{\mathbf{n}}_2) K(\hat{\mathbf{n}}, \hat{\mathbf{n}}_1) K(\hat{\mathbf{n}}, \hat{\mathbf{n}}_2) \sum_{lm} C_l Y_{lm}(\hat{\mathbf{n}}_1) Y_{lm}(\hat{\mathbf{n}}_2)$$
(A5)

where the kernel $K(\hat{\mathbf{n}}, \hat{\mathbf{n}}')$ is given by

$$K(\hat{\mathbf{n}}, \hat{\mathbf{n}}') = \sum_{lm} b_l Y_{lm}(\hat{\mathbf{n}}) Y_{lm}(\hat{\mathbf{n}}').$$
(A6)

The next step is to clarify the sense in which the b_l are slowly varying. Introduce a new function b(t) by

$$b_l = \int_0^\infty e^{-l(l+1)t} b(t) dt.$$
(A7)

We say that the b_l are slowly varying if b(t) = 0 for $t > \mu$, where μ is a small parameter. For primordial fluctuations, the scale of variation of the b_l 's is set by the acoustic oscillations, and μ is a small parameter determined by the conformal time at the last scattering surface. (In reallity b(t) will not vanish for $t > \mu$, but it must be relatively small in view of the smoothness of the plots of the b_l 's).

The kernel $K(\hat{\mathbf{n}}, \hat{\mathbf{n}}')$ is related to the fundamental solution to the heat equation on a unit sphere $K(\hat{\mathbf{n}}, \hat{\mathbf{n}}', t)$ by

$$K(\hat{\mathbf{n}}, \hat{\mathbf{n}}') = \int_0^\infty dt \, K(\hat{\mathbf{n}}, \hat{\mathbf{n}}', t) b(t).$$
(A8)

For small time, we can use the asymptotic expansion

$$K(\hat{\mathbf{n}}, \hat{\mathbf{n}}', t) = \frac{1}{4\pi t} e^{-d(\hat{\mathbf{n}}, \hat{\mathbf{n}}')^2/4t} \left(1 + O(t^2)\right),$$
(A9)

where $d(\hat{\mathbf{n}}, \hat{\mathbf{n}}')$ is the great circle distance between $\hat{\mathbf{n}}$ and $\hat{\mathbf{n}}'$, to get an upper bound,

$$|K(\hat{\mathbf{n}}, \hat{\mathbf{n}}')| \le K_0 e^{-d(\hat{\mathbf{n}}, \hat{\mathbf{n}}')^2/4\eta}$$
 (A10)

where $K_0 = \sum_l (2l+1)b_l$ and $O(\eta^2)$ corrections are dropped.

If the mask is empty, then the orthogonality property of the spherical harmonics can be used to show that the function F takes a constant value S, where

$$S = \sum_{l} \frac{2l+1}{4\pi} b_l^2 C_l.$$
 (A11)

Now use eq. (A5) to calculate the difference

$$|F(\hat{\mathbf{n}}) - SM(\hat{\mathbf{n}})| \le \int d^2 \hat{\mathbf{n}}_1 d^2 \hat{\mathbf{n}}_2 \left| (M(\hat{\mathbf{n}}_1)M(\hat{\mathbf{n}}_2) - M(\hat{\mathbf{n}}))K(\hat{\mathbf{n}}, \hat{\mathbf{n}}_1)K(\hat{\mathbf{n}}, \hat{\mathbf{n}}_2) \sum_{lm} C_l Y_{lm}(\hat{\mathbf{n}}_1)Y_{lm}(\hat{\mathbf{n}}_2) \right|$$
(A12)

We have a bound (A10) on the kernel and we can bound the final sum by a constant C,

$$\left|\sum_{lm} C_l Y_{lm}(\hat{\mathbf{n}}_1) Y_{lm}(\hat{\mathbf{n}}_2)\right| \le C = \sum_l \frac{4\pi}{2l+1} C_l.$$
(A13)

Consider the case where $\hat{\mathbf{n}} \in \mathcal{M}$, which forces the integrand into the rest of the sky \mathcal{M} ,

$$|F(\hat{\mathbf{n}}) - SM(\hat{\mathbf{n}})| \le CK_0^2 \left(\int_{\bar{\mathcal{M}}} d^2 \hat{\mathbf{n}}' e^{-d(\hat{\mathbf{n}}, \hat{\mathbf{n}}')^2/4\eta} \right)^2$$
(A14)

There is an assymptotic expansion for the integral for small η obtained by setting $\hat{\mathbf{n}}' = \hat{\mathbf{n}}_c + \epsilon$, where $\hat{\mathbf{n}}_c$ is the closest point on the edge of the mask to $\hat{\mathbf{n}}$. The result is that

$$|F(\hat{\mathbf{n}}) - SM(\hat{\mathbf{n}})| \le CK_0^2 \pi (2\eta)^3 e^{-d(\hat{\mathbf{n}}, \hat{\mathbf{n}}_c)^2 / 2\eta}.$$
(A15)

A similar argument applies when $\hat{\mathbf{n}} \in \mathcal{M}$. The approximation $F \approx SM(\hat{\mathbf{n}})$ holds as long as the point on the sky does not approach too closely the edge of the mask where $d(\hat{\mathbf{n}}, \hat{\mathbf{n}}_c) = 0$.

- [1] T. Falk, R. Rangarajan, and M. Srednicki, Astrophys. J. 403, L1 (1993), astro-ph/9208001.
- [2] A. Gangui, F. Lucchin, S. Matarrese, and S. Mollerach, Astrophys. J. 430, 447 (1994), astro-ph/9312033.
- [3] V. Acquaviva, N. Bartolo, S. Matarrese, and A. Riotto, Nucl. Phys. B667, 119 (2003), astro-ph/0209156.
- [4] E. Komatsu and D. N. Spergel, Phys. Rev. D63, 063002 (2001), astro-ph/0005036.
- [5] D. Munshi, T. Souradeep, and A. A. Starobinsky, Astrophys. J. 454, 552 (1995), astro-ph/9501100.
- [6] T. Pyne and S. M. Carroll, Phys. Rev. D53, 2920 (1996), astro-ph/9510041.
- [7] D. H. Lyth, K. A. Malik, and M. Sasaki, JCAP 0505, 004 (2005), astro-ph/0411220.
- [8] M. Sasaki, J. Valiviita, and D. Wands, Phys. Rev. D74, 103003 (2006), astro-ph/0607627.
- [9] G. Dvali, A. Gruzinov, and M. Zaldarriaga, Phys. Rev. D69, 083505 (2004), astro-ph/0305548.

- [10] I. G. Moss and C. Xiong, JCAP 0704, 007 (2007), astro-ph/0701302.
- [11] J. M. Bardeen, P. J. Steinnhart, and M. S. Turner, Phys. Rev. D 28, 679 (1983).
- [12] D. H. Lyth and Y. Rodriguez, Phys. Rev. Lett. 95, 121302 (2005), astro-ph/0504045.
- [13] D. N. Spergel et al. (2006), astro-ph/0603449.
- [14] I. G. Moss, Phys. lett. **154B**, 120 (1985).
- [15] A. Berera, Phys. Rev. lett. **75**, 3218 (1995).
- [16] M. Liguori, F. K. Hansen, E. Komatsu, S. Matarrese, and A. Riotto, Phys. Rev. D73, 043505 (2006), astro-ph/0509098.
- [17] K. M. Smith and M. Zaldarriaga (2006), astro-ph/0612571.
- [18] P. Creminelli, A. Nicolis, L. Senatore, M. Tegmark, and M. Zaldarriaga, JCAP 0605, 004 (2006), astro-ph/0509029.
- [19] P. Creminelli, JCAP **0310**, 003 (2003), astro-ph/0306122.
- [20] U. Seljak and M. Zaldarriaga, Astrophys. J. 469, 437 (1996), astro-ph/9603033.
- [21] D. M. Brink and G. R. Satchler, Angular Momentum (Oxford Science Publications, 1993), 3rd ed., appendix II.
- [22] E. Komatsu (2002), astro-ph/0206039.
- [23] D. Babich, P. Creminelli, and M. Zaldarriaga, JCAP 0408, 009 (2004), astro-ph/0405356.
- [24] E. Komatsu, D. N. Spergel, and B. D. Wandelt, Astrophys. J. 634, 14 (2005), astro-ph/0305189.
- [25] E. Komatsu et al. (WMAP), Astrophys. J. Suppl. 148, 119 (2003), astro-ph/0302223.
- [26] See the HEALPix website http://www.eso.org/science/healpix