

# Evolution of interstellar dust and stardust in the solar neighbourhood

Svitlana Zhukovska<sup>1</sup>, Hans-Peter Gail<sup>1</sup>, and Mario Tieloff<sup>2</sup>

<sup>1</sup> ZAH, Institut für Theoretische Astrophysik, Albert-Überle-Str. 2, D-69120 Heidelberg, Germany

<sup>2</sup> Mineralogical Institute, University of Heidelberg, Im Neuenheimer Feld 236, D-69121 Heidelberg, Germany

Received date ; accepted date

## ABSTRACT

**Aims.** The abundance evolution of interstellar dust species originating from stellar sources and from condensation in molecular clouds in the local interstellar medium of the Milky Way is studied and the input of dust material to the Solar System is determined.

**Methods.** A one-zone chemical evolution model of the Milky Way for the elemental composition of the disk combined with an evolution model for its interstellar dust component similar to that of Dwek (1998) is developed. The dust model considers dust-mass return from AGB stars as calculated from synthetic AGB models combined with models for dust condensation in stellar outflows. Supernova dust formation is included in a simple parameterized form which is gauged by observed abundances of presolar dust grains with supernova origin. For dust growth in the ISM a simple method is developed for coupling this with disk and dust evolution models.

**Results.** The time evolution of the abundance of the following dust species is followed in the model: silicate, carbon, silicon carbide, and iron dust from AGB stars and from SNe as well as silicate, carbon, and iron dust grown in molecular clouds. It is shown that the interstellar dust population is dominated by dust accreted in molecular clouds; most of the dust material entering the Solar System at its formation does not show isotopic abundance anomalies of the refractory elements, i.e., inconspicuous isotopic abundances do not point to a Solar System origin of dust grains. The observed abundance ratios of presolar dust grains formed in SN ejecta and in AGB star outflows requires that for the ejecta from SNe the fraction of refractory elements condensed into dust is 0.15 for carbon dust and is quite small ( $\sim 10^{-4}$ ) for other dust species.

**Key words.** interstellar medium: evolution – interstellar dust – galaxies: chemical evolution

## 1. Introduction

In this paper we intend to study the population of dust grains in the interstellar medium of the Milky Way, its composition and evolution, and the input of such grains into the Solar System.

Part of these grains are formed in stellar ejecta or stellar winds of highly evolved stars from the refractory elements therein and the resulting gas-dust-mixture is ultimately mixed with the general interstellar matter. But generally only some fraction of the refractory elements in the ejecta is really condensed into solid phases; a big mass fraction of the refractory elements returned to the ISM – or sometimes even most of it – stays in the gas phase. Turbulent mixing in the ISM rapidly intermingles the material that is ejected by the many different stellar sources. While all the dust particles from stellar sources, called *stardust* particles, retain their peculiar isotopic compositions of a number of elements indicative for their formation sites, in the gas phase the material from all sources is mixed together and the resulting isotopic composition of the mix is different from that of the stardust particles. The refractory elements in the ISM gas therefore have different isotopic compositions than the same elements found in stardust grains.

Stardust grains are found in the Solar System as a rare fraction of the fine grained matrix material of meteorites (e.g. Bernatowicz & Zinner 1997; Hoppe 2004; Nguyen et al. 2007). They are identified as such by the unusual isotopic composition of at least one element which shows that the grains have condensed from material that contains freshly synthesized nu-

clei from stellar burning zones. Laboratory studies have found a big assortment of such stardust grains, also called presolar dust particles, with a variety of chemical compositions that can be associated with a variety of stellar sources. The composition of the grain material indicates two basically different chemical environments of formation, (1) a carbon rich environment, and (2) an oxygen rich environment, which yield two completely different groups of mineral compounds:

1. solid graphitic carbon, diamond, silicon carbide, silicon nitride, and
2. corundum, hibonite, spinel, magnesium-iron-silicates.

Besides of these main components a number of minor components (e.g. titanium oxide, solid solutions of titanium carbide with zirconium and molybdenum carbide, kamacite, and cohenite) have been identified which are so far only known to exist as inclusions in grains of the major dust components. Additional components may exist and await identification, in particular since some kinds of dust may not survive all the stages between the stellar source and the final laboratory investigation. The observed isotopic anomalies indicate essentially two different kinds of stellar sources of the presolar dust grains, (1) AGB stars and (2) core collapse supernovae.

From the instant of the formation in stellar ejecta on, stardust grains are subject to destructive processes in the ISM by sputtering and shattering processes induced by supernova (SN) shocks (cf. Jones et al. 1996, and references therein). They are finally incorporated into newly formed stars and their planetary systems after about 2.5 Gyr residence time in the ISM, which is

**Table 1.** Comparison of some observed properties of the galactic disk in the solar neighbourhood with model results

Observable	Model	Observed	Reference
Total surface density $\Sigma_{\text{tot}}$ [ $M_{\odot}\text{pc}^{-2}$ ]	56	50 – 62	Holmberg & Flynn 2004
ISM surface density $\Sigma_{\text{ISM}}$ [ $M_{\odot}\text{pc}^{-2}$ ]	9.7	7 – 13 13 – 14	Dickey 1993 Olling & Merrifield 2001
Gas fraction $\Sigma_{\text{ISM}}/\Sigma_{\text{tot}}$	0.17	0.05 – 0.2	
Surface density of visible stars $\Sigma_{*}$ [ $M_{\odot}\text{pc}^{-2}$ ]	38.6	30 – 40	Gilmore et al. 1989
Surface density of stellar remnants [ $M_{\odot}\text{pc}^{-2}$ ]	7.7	2 – 4	Mera et al. 1998
Star formation rate $B$ [ $M_{\odot}\text{pc}^{-2}\text{Gyr}^{-1}$ ]	3.1	3.5 – 5	Rana 1991
SN II rate $R_{\text{SNII}}$ [ $\text{pc}^{-2}\text{Gyr}^{-1}$ ]	0.016	0.009 – 0.0326	Tammann et al. 1994
SN Ia rate $R_{\text{SNIa}}$ [ $\text{pc}^{-2}\text{Gyr}^{-1}$ ]	0.0024	0.0015 – 0.0109	Tammann et al. 1994
Infall rate [ $M_{\odot}\text{pc}^{-2}\text{Gyr}^{-1}$ ]	1.45	0.5 – 5	Braun & Thilker 2004

also the typical timescale for replenishment of the ISM with new stardust. Theoretical studies have shown that typical lifetimes against destruction by SN shocks are of the order of only about 0.5 Gyrs (Jones et al. 1996). This rather short timescale compared to the timescale for replenishment would result in a very low dust abundance in the ISM. This, however, is not observed. Instead one observes a high degree of depletion of the refractory elements in the gas phase of the ISM (e.g. Savage & Sembach 1996; Jenkins 2004), and this clearly requires additional growth processes in the interstellar medium that tie up the atoms of the refractory elements in dust. The only possible sites where accretion of gas phase material onto grains may proceed with a reasonable short timescale are the dense molecular clouds of the ISM (Draine 1990). Any solid phase material grown in molecular clouds, the *MC-grown dust*, has isotopic compositions of the refractory elements different from that found in the stardust particles and may be identified by this property. Such dust material may be found both as coating of stardust grains and as separate grains.

Unfortunately, the isotopic composition of the refractory elements in MC-grown dust grains incorporated into the Solar System equals the isotopic composition of the elements in the Solar System, which makes it impossible to discriminate by laboratory investigations of isotopic abundances of refractory elements alone between dust formed in the Solar System and MC-grown dust. There are other indications, however, which point to a presolar origin of some fraction of the interplanetary dust particles, the GEMS (Bradley 2003; Messenger et al. 2003), that shows isotopic abundances of refractory elements corresponding to normal Solar System isotopic abundances, and which therefore are likely to be MC-grown dust grains. The category of presolar dust grains therefore includes also the MC-grown dust species which are isotopically inconspicuous, a property which makes them presently difficult to be identified as of extrasolar origin.

If we intend to calculate theoretically the abundances of the different components of the interstellar dust mixture in the Milky Way at the solar cycle and in particular the composition of the dust mixture from which the Solar System formed, we have to construct a model of the Milky Way’s chemical evolution that is coupled with a model for the evolution of the dust component of the interstellar matter. The evolution of the dust component is not independent of the evolution of the element abundances since the refractory elements forming the dust are only gradually formed during the course of the chemical evolution of the galaxy. The model for the dust evolution needs to consider the injection of stardust into the ISM, the destruction processes of dust in the ISM, and the growth processes in molecular clouds. Very simple

models for the evolution of the dust content of galaxies have already been constructed (e.g. Lisenfeld & Ferrara 1998; Hirashita 2000; Edmunds 2001; Morgan & Edmunds 2003; Inoue 2003), but these are too simplistic to allow for a detailed calculation of the composition of the interstellar dust mixture. Only the method developed by Dwek (1998) to integrate the chemical evolution of the galactic disk and the dust evolution into a common model is sufficiently detailed to allow a modeling of the complex interplay between the processes determining the dust evolution and has the potential of being extensible to even more complex systems. This model is a one-zone model, i.e., the galactic disk is approximated by a set of independent cylinders with all physical variables within a cylinder averaged over the vertical direction with respect to the disks midplane, and a one-phase model, i.e., one averages the properties of the ISM over its different phases (cold, warm, and hot; cf. Tielens 2005). This type of model allows a successful and at the same time rather easy calculation of some important properties of the Milky Way disk, in particular of its chemical evolution (cf. Matteuchi 2003). The price one has to pay for the simplifications is that some processes, in particular those depending critically on the phase structure of the ISM, cannot be treated with sufficient accuracy. Nevertheless, the results obtained by Dwek (1998) show that such a simple model can successfully be used to calculate the evolution of the interstellar dust. We take the model of Dwek as a basis for constructing a model which allows to treat a more complex mixture of stardust and MC-grown dust.

For the input of stardust from AGB-stars we use our recent results for the dust production by AGB-stars (Ferrarotti & Gail 2006), which are somewhat extended. These tables present rather detailed information on the amount and composition of stardust formed by AGB-stars. For stardust from SN we follow the procedure of Dwek (1998) and use a simple parameterization for the dust production rate since no suited other information on dust production is available. Observations are inconclusive and theory is only in its infancy (Schneider et al. 2004; Nozawa et al. 2003, and references therein). We, in turn, try to gain some insight into the dust production efficiency of supernovae by comparing our model results with meteoritic abundances of stardust from SNe. The dust growth in molecular clouds is treated in more detail as in the model of Dwek (1998) since we intend to discriminate in the model between stardust and MC-grown dust. In principle it would also be necessary to consider that according to observations of element depletion in the ISM the MC-grown dust has a definite core mantle structure with a more resilient core and a more easy destructible mantle. A theoretical treatment of this grain structure would require to consider at least a

two-phase interstellar medium (cf. Tielens 1998; Inoue 2003), and not a simple one-phase model as in our present calculation.

The plan of our paper is as follows: In Sect. 2 our evolution model for the solar neighbourhood of the Milky Way is introduced and some results for the chemical evolution are discussed. In Sect. 3 the model for the dust return by stars is explained. Section 4 discusses the dust destruction and growth processes in the ISM and Sect. 5 presents the results for the evolution of the interstellar dust. Some concluding remarks are given in Sect. 6.

## 2. Chemical evolution

To study the evolution of the dust content of our Galaxy we develop a standard open model of galactic chemical evolution. In this model the Milky Way is formed by slow infall of primordial gas from the halo or intergalactic space. Merging with other galaxies seems not to have played a mayor role during most of the lifetime of the Milky Way, except for the very first evolutionary phase for which stellar dynamics (cf. Helmi et al 2006) and elemental abundances (Reddy et al. 2006; Ramírez et al. 2007) indicate that there were major merging events. Merging is not considered in the model. In the one-zone approximation we neglect radial motions in the galactic disk (but cf. Vorobyov & Shchekinov 2006) and consider its evolution in a set of independent rings.

We solve numerically a classical set of non-linear integro-differential equations for the chemical evolution of the Milky Way following a mathematical formulation similar to Dwek (1998), who first extended the standard system of equations for the chemical evolution of the galactic disk (cf. Matteucci 2003) to include the evolution of the dust component of the Galaxy. The basic set of equations for the surface densities of gas, stars, nuclei, etc. is not repeated here but can be found in the papers cited before. We specify in the following only our choices for some important input quantities for the model calculations.

### 2.1. Basic model parameters

#### 2.1.1. Infall

First models of chemical evolution of the Galaxy were simple “closed-box” models, in which the Galaxy’s mass is already fixed at the initial instant of evolution. However, these models failed to reproduce the metallicity distribution of metal poor stars, one of the most important observational constraints on chemical evolution modeling, a problem being known as G-dwarf problem. Open models assume formation of the Galaxy by accretion of primordial or metal poor gas from extragalactic sources to solve the G-dwarf problem, as was first suggested by Chiosi (1980), and later discussed by Pagel (1997). In open models the total surface density of the disk changes by the accretion of gas, outflows, and radial motions within the disk. For the Milky Way outflows can be neglected due to the strong gravitational potential, and radial motions are neglected in the one-zone approximation. In our model the infall rate entirely defines the evolution of the total surface density.

Several scenarios for gas accretion have been proposed by different authors, suggesting different rates and sequences of formation of the galactic components, see Matteucci (2003) for details. Models assuming an exponentially decreasing infall of the gas are most successful in reproducing the G-dwarf distribution. Following Chiappini et al. (1997) we adopt a two-infall exponentially decreasing model that assumes two subsequent episodes of Galaxy formation. Initially, the halo and thick disk are formed

during a short period of about  $\tau_H \approx 1$  Gyr, then the thin disk is formed by accretion of material on a much longer timescale of  $\tau_D \approx 7$  Gyr at Solar galactocentric radius (here  $r_\odot = 8.5$  kpc). The accretion rate is given in this model by the expression:

$$\frac{d\Sigma_i(r, t)_{\text{inf}}}{dt} = \begin{cases} (X_i)_{\text{inf}} A(r) e^{-t/\tau_H} & \text{for } t < t_{\text{thin}} \\ (X_i)_{\text{inf}} A(r) e^{-t/\tau_H} + (X_i)'_{\text{inf}} B(r) e^{-(t-t_{\text{thin}})/\tau_D} & \text{for } t > t_{\text{thin}} \end{cases}, \quad (1)$$

where  $t_{\text{thin}} = 1$  Gyr is the time of onset of accretion onto the thin disk. The formation of the disk is assumed to start  $t_G = 13$  Gyrs ago.

The coefficients  $A(r)$  and  $B(r)$  are derived such as to reproduce the present day density distribution of the disk. At the solar cycle one has

$$A(r_\odot) = \frac{\Sigma_H(r_\odot, t_G)}{\tau_H (1 - e^{-t_G/\tau_H})} \quad (2)$$

$$B(r_\odot) = \frac{\Sigma_{\text{tot}}(r_\odot, t_G) - \Sigma_H(r_\odot, t_G)}{\tau_D (1 - e^{-(t_G-t_{\text{thin}})/\tau_D})}. \quad (3)$$

For details we refer to Chiappini et al. (1997), Alibes et al. (2001). The value  $\Sigma_{\text{tot}}(r_\odot, t_G)$  for the current total density of the disk is taken to be  $56 M_\odot \text{pc}^{-2}$  according to Holmberg & Flynn (2004). For the contribution of the thick disk to the total surface density we choose  $\Sigma_H = 10 M_\odot \text{pc}^{-2}$ .  $(X_i)_{\text{inf}}$  and  $(X_i)'_{\text{inf}}$  denote element abundances of infalling gas, which we assume to be primordial.

#### 2.1.2. Stellar birthrate

Observations of global star formation rate in spiral galaxies suggest a Schmidt-law type of dependence of the stellar birthrate on some power of the total gas surface density  $B \propto \Sigma_{\text{gas}}^n$  with  $n \approx 1.5$  (Kennicutt 1998). An additional dependence of the star formation rate on the total surface density  $\Sigma_{\text{tot}}(r, t)$  was suggested in self regulating star formation theory (Talbot & Arnett 1975). Later Dopita & Ryder (1994) confirmed this by observations and suggested an empirical law of star formation  $B(r, t) \propto \Sigma_{\text{tot}}^n \Sigma_g^m$  with  $m = 5/3$  and  $n = 1/3$  giving the best fit for the observed relationship between the stellar brightness and the surface brightness in  $H_\alpha$  in galactic disks. We adopt these values for the powers in the star formation law and choose analogous to Alibes et al. (2001) the following form of the star formation rate:

$$B(r, t) = \nu \frac{\Sigma_{\text{tot}}(r, t)^n \Sigma_g(r, t)^m}{\Sigma_{\text{tot}}(r_\odot, t)^{n+m-1}}. \quad (4)$$

We take into account a star formation threshold, i.e. a minimum surface density  $\Sigma_g$  required for star formation, which is set to  $7 M_\odot \text{pc}^{-2}$  (Kennicutt 1998). In the numerical calculation the transition from zero to the threshold value is smoothed in order to avoid the unphysical numerical oscillations in the solution for the surface density  $\Sigma_g$  close to the threshold that are produced otherwise by some integration methods. The constant  $\nu$  is fitted such that the model fits the present day star formation rate in the solar neighbourhood. We take  $\nu = 1.3 \text{ Gyr}^{-1}$ .

#### 2.1.3. Stellar lifetimes

We refuse the instantaneous recycling approximation, i.e. the assumption that massive stars die immediately after their birth and

return metals to the ISM, and consider stellar lifetimes as a function of stellar mass and metallicity using an analytical approximation given by Reiteri et al. (1996). The formula of Reiteri et al. (1996) is a good fit for the stellar lifetimes computed by the Padova group (Alongi et al. 1993; Bressan et al. 1993; Bertelli et al. 1994) in the metallicity range  $7 \cdot 10^{-5} < Z < 3 \cdot 10^{-2}$  and for initial masses between 0.6 and  $120 M_{\odot}$ .

#### 2.1.4. Initial mass function

The initial mass function (IMF)  $\Phi(M)$  gives the distribution of stellar masses born in a star formation event. The IMF is one of the most important components of the galactic chemical evolution model as it establishes the frequency of low and high mass stars, and thus their relative role in the chemical evolution. The IMF is commonly assumed to be constant in space and time and is usually approximated by a power law  $\Phi(M) = AM^{-\alpha}$ , where  $A$  is a constant derived from a normalization of the IMF to unity in the considered mass interval  $\{M_l, M_u\}$ . The first such an IMF for Solar neighbourhood stars was proposed by Salpeter (1955) with a power law index  $\alpha = 2.35$ , which is still widely used in chemical evolution models. Later studies showed that the IMF is significantly flatter below  $0.5 M_{\odot}$  (e.g. Miller & Scalo 1979; Kroupa 1993). For a discussion of the concept of an IMF see Scalo (2005) and Elmegreen & Scalo (2006).

In the present paper we adopt a frequency distribution of stellar masses at star formation consisting of four separate power-law type distributions in four separate intervals of initial masses proposed by Kroupa (2002):

$$\Phi(M) = A \begin{cases} C_1 M^{-0.3}, & 0.01 \leq M/M_{\odot} < 0.08 \\ C_2 M^{-1.3}, & 0.08 \leq M/M_{\odot} < 0.5 \\ C_3 M^{-2.3}, & 0.5 \leq M/M_{\odot} < 1.0 \\ C_4 M^{-2.7}, & 1.0 \leq M/M_{\odot} < 100, \end{cases} \quad (5)$$

where the coefficients  $C_1 = 2.0158$ ,  $C_2 = 0.1612$ ,  $C_3 = C_4 = 0.0806$  are derived from the normalization procedure. Masses are in solar masses. During the calculation we found, that one obtains better model fits if for high mass stars the exponent is changed to 2.55. Such a somewhat flatter power law ( $\Phi \propto M^{-2.6}$ ) is, for instance, observed for massive stars in the Orion nebula (Preibisch et al. 2002).

The average stellar mass is then given by the integration over the full range of stellar masses:

$$M_{\text{av}} = \int_{0.01}^{100} M \Phi(M) dM \quad (6)$$

#### 2.1.5. Nucleosynthesis Prescriptions

Nucleosynthesis prescriptions and stellar yields are another important ingredient of chemical evolution modeling. Usually stellar yields are divided into three main categories according to stellar masses, and result from extensive stellar evolution calculations.

The single low and intermediate mass stars from the mass range  $0.8-8 M_{\odot}$  contribute to the enrichment of the Milky Way with heavy elements due to excessive mass-loss during the final stage of their AGB evolution. We adopt the yields for H,  $^4\text{He}$ ,  $^{12}\text{C}$ ,  $^{13}\text{C}$ ,  $^{14}\text{N}$ , and  $^{16}\text{O}$  from van den Hoek & Groenewegen (1997), tabulated for the range  $0.8 - 8 M_{\odot}$  of initial masses and for metallicities from  $10^{-3}$  to  $4 \cdot 10^{-2}$ . For  $^{23}\text{Na}$ ,  $^{24}\text{Mg}$ ,  $^{25}\text{Mg}$ ,  $^{26}\text{Mg}$ ,  $^{27}\text{Al}$  the yields of Karakas et al. (2003) for the mass-range  $1.0 - 6.5 M_{\odot}$  and range of metallicities

$Z = 0.004, 0.008, 0.02$  are used. Outside of the range of tables the data are extrapolated.

Rates of SN Ia explosions are calculated in the approximation of Matteucci & Greggio (1986), based on the classical scenario of deflagration in C-O White Dwarfs in binary systems (Whelan & Iben 1973), with a modification recently proposed by Hachisu et al. (1996, 1999) that accounts for the important effect of metallicity on mass transfer in binaries to a compact object. In this scenario the accreting White Dwarf develops an optically thick wind. If  $[\text{Fe}/\text{H}] < -1$  the wind is too weak for a SN Ia to occur; only for higher metallicities one has a contribution from SN Ia explosions to the heavy element production. The SN Ia yields are taken from Iwamoto et al. (1999). The parameter determining the frequency of events is fitted such that the iron abundance of the Solar System is reproduced; a value of  $\beta = 2 \times 10^{-2}$  was found to give the best result.

The problem of yields from massive stars is complicated by the necessity to model supernova explosions, many details of which are still unknown. We adopt the recent nucleosynthesis prescriptions by Nomoto et al. (2006) which presented SN II nucleosynthesis yields as a functions of stellar masses (from the range of  $11-50 M_{\odot}$ ), metallicity, and explosion energy. Two distinct new classes of massive SNe are taken into account in this work: very energetic Hypernovae, and very faint and low energy SNe. Nucleosynthesis in hypernovae can explain the observed trends of (Zn, Co, V, Ti, Mn, Cr)/Fe in extremely metal poor stars (Nomoto et al. 2006; Kobayashi et al. 2006). For comparison purposes we implemented also the yields of Woosley & Weaver (1995) for stars with masses from the range of  $11-40 M_{\odot}$ , that are most commonly used in chemical evolution calculations.

For massive stars with  $M > 40 M_{\odot}$  the mass returned by the stars up to the end of carbon burning is taken from the models of Schaller et al. (1993), Schaerer et al. (1993), and Charbonnel et al. (1993). It is assumed that the remaining mass collapses into a Black Hole. The mass-return of nuclei is determined from the models for all those nuclei, for which surface abundances are given in the tables. For all others we assume that their abundance in the returned mass equals their initial abundance.

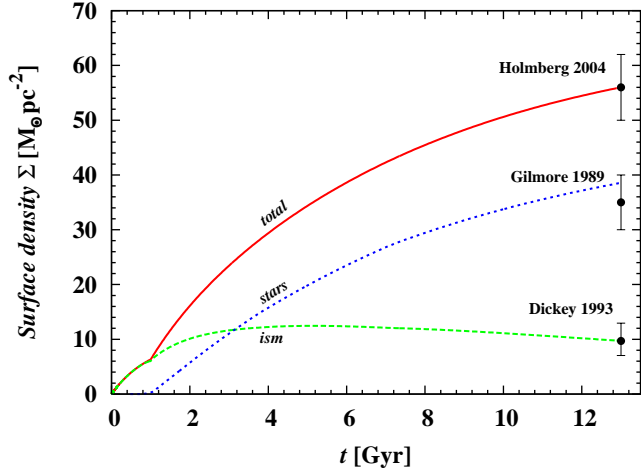
It is assumed that the mass returned by stars is mixed with the general interstellar medium on timescales much shorter than the timescale for conversion into new stars, i.e., the composition of the interstellar medium is assumed to be homogeneous at each instant. This is justified by the observed low scatter of element abundances in the present ISM and of stellar element abundances in open stellar clusters (see Scalo & Elmegreen 2004, and references therein).

#### 2.2. Evolution of some disk properties

We now show some results of a numerical calculation of the galactic disk's chemical evolution at the solar cycle that are important for our problem. For the model presented in the following the nucleosynthetic yields of massive stars are taken from the tables of Nomoto et al. (2006).

Figure 1 shows the evolution the total surface mass density  $\Sigma_{\text{tot}}(r_{\odot}, t)$  and that of the interstellar medium  $\Sigma_{\text{ISM}}(r_{\odot}, t)$  for the galactic disk. In the model it is assumed that the formation of the disk started 13 Gyrs ago. Initially most of the material in the disk was in gaseous interstellar matter, today and at the time of Solar System formation most of the galactic matter is condensed into stars. A minor fraction is locked up in stellar remnants (White Dwarfs, Neutron Stars, Black Holes).

The evolution of the stellar birthrate is shown in Fig. 2a. Star formation commences about 1 Gyr after the onset of matter in-



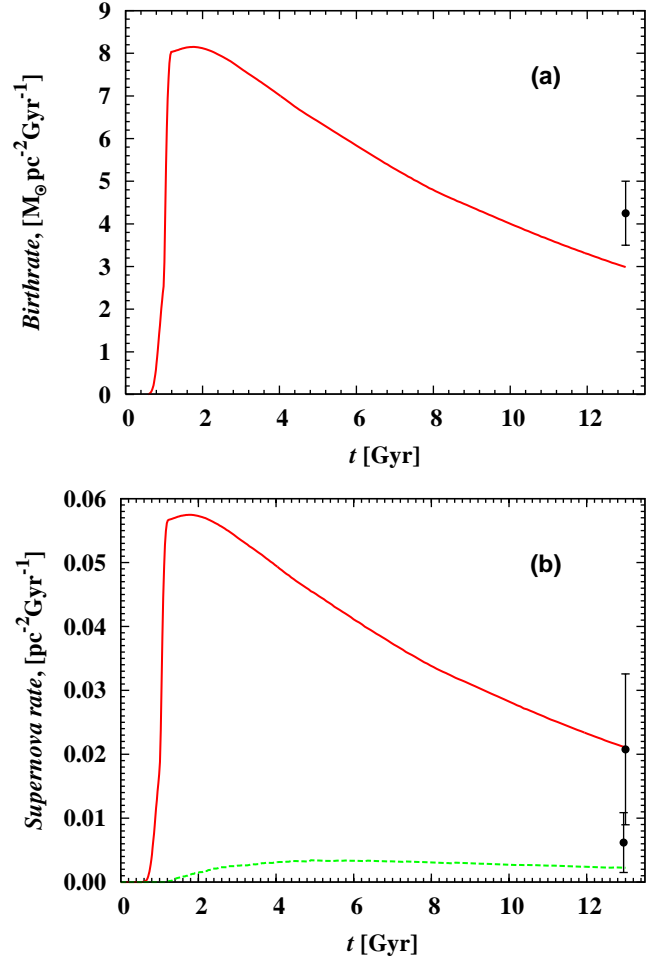
**Fig. 1.** Time evolution of the total surface density  $\Sigma_{\text{tot}}$  (full line), of the surface density of visible stars (dotted line), and of the interstellar matter surface density  $\Sigma_{\text{ISM}}$  (dashed line) of the galactic disk at the solar distance from the galactic centre, and observed values for the present day total surface density in the solar neighbourhood (Holmberg & Flynn 2004), for the surface density of the stellar component (Gilmore et al. 1989), and for the surface density of the interstellar medium (Dickey 1993).

fall since about 1 Gyr time is required in the two-infall model until the gas density at the galactocentric distance of the sun increases to the threshold value for star formation of  $M_{\text{ISM}} = 7 M_{\odot}$  (Kennicutt 1998). The stellar birthrate culminated about 2 Gyrs after the onset of star formation and since then it gradually declines. Most of the stars born are low and intermediate mass stars; the massive stars mass fraction of the newly born stars is only 6.5% according to the initial mass function Eq. (5), but this small fraction is responsible for nearly all of the heavy nuclei synthesized in the Milky Way.

Figure 2b shows the evolution of the supernova rates at the solar galactocentric distance  $r_{\odot}$ . Because of the short lifetime of massive stars the supernova rates for type II supernovae closely resembles the birthrate of stars. Supernovae of type Ia appear with a delay of several Gyrs because (i) their progenitors are long lived intermediate mass stars and (ii) the suppression of supernova explosions in binaries at low metallicities proposed by Hachisu et al. (1996, 1999). Since supernovae of type Ia are the main sources of Fe, the iron abundance increases in the Milky Way only on a rather long timescale.

### 2.3. Chemical evolution of the disk

The viability of galactic chemical evolution models is usually tested by comparison with some standard observational constraints: G-dwarf metallicity distribution, age-metallicity relation, Solar System abundances at the instant of its formation  $t_{\text{SSF}}$ , and evolution of element abundance ratios over time.



**Fig. 2.** (a) Evolution of the astration rate  $B$  at the solar galactocentric distance  $r_{\odot}$ . The errorbar shows the presently observed stellar birthrate (Rana 1991). (b) Evolution of the supernova type II (full line) and type Ia (dashed line) rates at the solar galactocentric distance  $r_{\odot}$  and observed values at present time from Tammann (1994).

#### 2.3.1. Evolution of metallicity

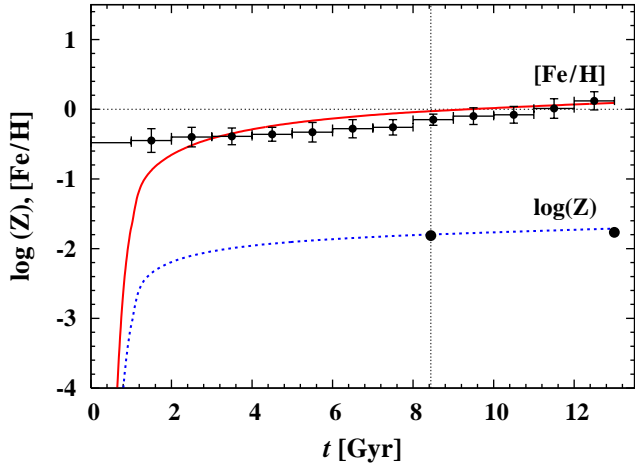
Figure 3 shows the time evolution of the metallicity  $Z$  and the abundance ratio  $[\text{Fe}/\text{H}]^1$  of the interstellar medium at the solar radius  $r_{\odot}$ . The predicted evolution of the  $[\text{Fe}/\text{H}]$  ratio in the ISM is compared with the age-metallicity relation of the solar neighbourhood of late-type dwarfs from Rocha-Pinto (2000). The thin black vertical line shows the instant of Solar System formation  $t_{\text{SSF}}$ , which we assume to be 4.56 Gyr ago. The filled circles indicate the observed Solar metallicity  $Z_{\odot}$  and the present day ISM metallicity. The model reproduces the observational values quite well.

All model calculations for the evolution of heavy element abundances with time predict a well defined relation between metallicity and time-of-birth at a certain location in the galactic disk like that shown in Fig. 3. Observationally determined ages

<sup>1</sup> The abundance ratio  $[\text{X}/\text{Y}]$  for two elements X and Y is defined as

$$[\text{X}/\text{Y}] = \log \left( \frac{\epsilon_{\text{X}}}{\epsilon_{\text{Y}}} \right) - \log \left( \frac{\epsilon_{\text{X}}}{\epsilon_{\text{Y}}} \right)_{\odot},$$

where  $\epsilon_{\text{X}}$  is the element abundance of element X by number relative to hydrogen.



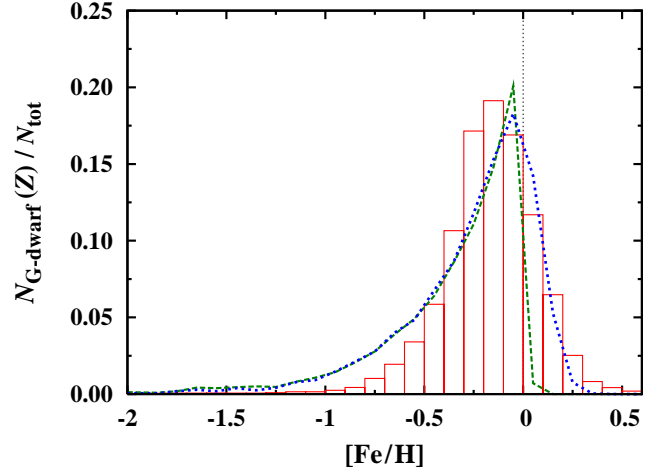
**Fig. 3.** Evolution of metallicity  $Z$  of the ISM at the solar galactocentric distance  $r_{\odot}$  and of the  $[\text{Fe}/\text{H}]$  abundance ratio. The error bars show the observed age-metallicity relation from Rocha-Pinto (2000). The thin vertical line indicates the Solar System birth time, and the two filled circles indicate the observed metallicity of the sun and of the present day ISM

obtained by comparing the position of a star in the Hertzsprung-Russell diagram with evolutionary isochrones, and relating spectroscopically determined metallicities of stars with such age determinations, show a tremendous scattering of metallicities for a given age. It has been concluded that this reflects (i) a true scattering of metallicities of the matter out of which stars are formed at given galactocentric radius and birthtime, and (ii) possibly a mixing of stars from different galactic zones by radial diffusion (Edvardsson et al. 1993). Pont & Eyer (2004) have shown, however, that the tremendous scattering results most likely from the difficulty of obtaining reliable stellar ages from evolutionary isochrones and that any true internal scattering of metallicities at given age is probably less than 0.15 dex. More careful analysis of age-metallicity relations based on such improved methods (da Silva et al. 2006) also seem to support a small intrinsic scattering of metallicities at a given age. The age-metallicity relation of Rocha-Pinto (2000) is based on ages determined from spectroscopic indicators of chromospheric activity, which cannot be considered as particularly accurate, but also this points to a small internal scattering of metallicities.

The age-metallicity relation is reasonably well reproduced for the last about 10 Gyrs, but there is an increasing discrepancy for earlier times. This is a general problem of all such evolution calculations and results most likely (i) from the assumption that the infalling material has primordial abundances while in fact there is some pre-enrichment with heavy elements in this material, and (ii) from unrealistically high stellar ages for many stars due to the rather crude methods of age determination.

### 2.3.2. Metallicity distribution of G dwarfs

The G-dwarf metallicity distribution is one of the most important observational tests, since lifetimes of G-dwarf stars are comparable with the Galactic age, so that their metallicity distribution reflects past star formation history. We compare the observed G-dwarf distribution from the most recent and most complete compilation of Nordström et al. (2004) with that predicted by the model in Fig. 4. The dotted line shows the direct calculational results, while the dashed line displays a convolution of the



**Fig. 4.** G-dwarf metallicity distribution in the solar vicinity predicted by the model and the observed distribution as derived by Nordström (2004). The thin dashed line shows the G-dwarf distribution from direct calculations, while the thick dotted line is the result of a convolution with a Gaussian with halfwidth 0.2 dex to account for the observational scatter.

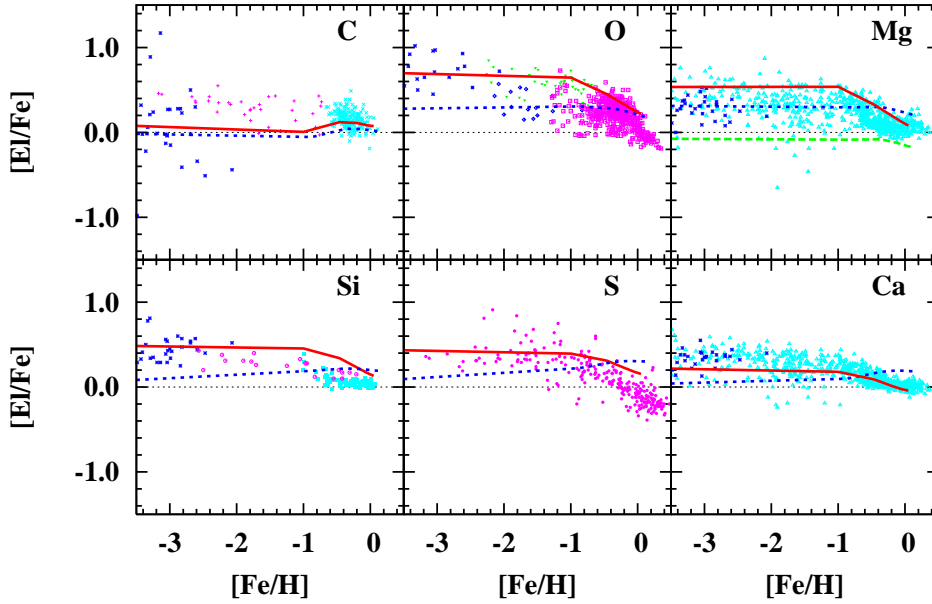
model results with a Gaussian with dispersion of 0.2 dex in order to simulate observational errors in the metallicity determination and intrinsic cosmic scatter in metal abundances. The errors of modern abundance determinations are usually claimed to be 0.1 dex or even less. The true scatter of stellar abundances for stars born at the same instant and location is difficult to determine since for single stars neither their birthplace nor their birthtime is accurately known. The small scatter of abundances between stars in open stellar clusters indicate, however, that the intrinsic scatter seems to be very small (see Scalo & Elmegreen 2004, and references therein); we arbitrarily assume a contribution of 0.1 dex to the total scatter.

The calculated metallicity distribution reproduces the general trends of the observed distribution, but it does not agree particularly well. Significant deviations are seen for low and high metallicities. After convolution the discrepancies at the higher metallicity end disappear almost completely. The theoretical result then reasonably well agrees with the observations. For low metallicities the discrepancies persist and indicate that our model assumptions are likely not realistic for the earliest evolutionary phase. Since for the main application of our model this phase is not important, we did not try to improve the model in this respect.

### 2.3.3. Evolution of abundances of individual elements

Abundance ratios  $[\text{X}/\text{Fe}]$  of elements  $\text{X}$  and their variation with time reflect the synthesis of heavy elements during galactic evolution. The reproduction of these variations by the model is one of the most important tests for the reliability of the model. For comparing the variation of  $[\text{X}/\text{Fe}]$  with observed variations of stellar abundances, stellar ages would be required which, however, are unknown or of low accuracy. One prefers to compare instead the variation of the abundance ratios  $[\text{X}/\text{Fe}]$  with the abundance ratio  $[\text{Fe}/\text{H}]$ , since  $[\text{Fe}/\text{H}]$  is also determined from stellar atmosphere analysis and varies, at least for the Milky Way, monotonously with age of the galactic disk (cf. Fig. 3), i.e., can be taken as a measure of stellar age. We have calculated in our model the evolution of 63 isotopes using nucleosynthesis pre-





**Fig. 5.** Comparison of the predicted abundance ratios of main dust forming elements  $[E/Fe]$  with observations of stellar abundances. The solid and dashed lines show model calculations with Nomoto (2006) and Woosley & Weaver (1995) SNII yields, respectively. We corrected WW95 yields for Fe and Mg to achieve better fits to observations. For illustrative purposes a model calculation with uncorrected Mg yields from WW95 is shown with a thin dashed line. The observed stellar element abundances for F and G stars from the solar neighbourhood are shown with different symbols for each of the sources (Akerman et al. 2004, Reddy et al. 2003, Soubiran et al. 2005, Melendez et al. 2002, Jonsell et al. 2005, Venn et al. 2004, Chen et al. 2000, Gratton et al. 1991, Caffau et al. 2005, Cayrel et al. 2004).

scription of Nomoto et al. (2006) and, for comparison, that of Woosley & Weaver (1995). Results are presented in Fig. 5 for the elements related to dust formation. We concentrate here on these elements, since in the present work we are mainly concerned with problems related to interstellar dust evolution.

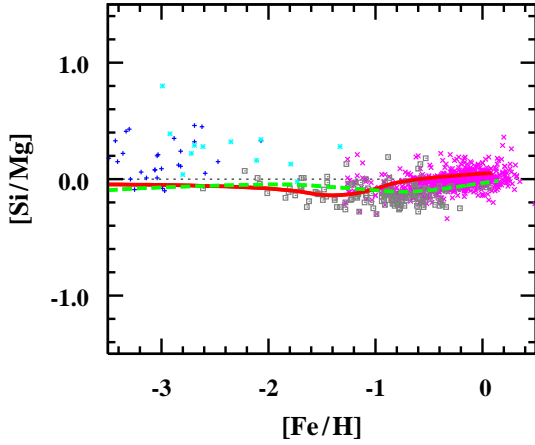
The figure shows as thick lines the model results if SN II yields from Nomoto et al. (2006) are used, and as thick dashed lines the corresponding results if yields from Woosley & Weaver (1995) are used. The various dots, crosses etc. show results of stellar abundance analysis for G stars from the solar neighbourhood; the sources of data are given in the figure caption. These data show a considerable scatter because of the errors of abundance determinations and possibly some small intrinsic scatter of element abundances of stars of comparable age. Nevertheless there are clear observable correlations between the abundance ratios  $[X/Fe]$  and  $[Fe/H]$ . For the elements shown the new results of Nomoto et al. give better agreement between the calculated abundance evolution and the observed correlations of  $[X/Fe]$  with  $[Fe/H]$  than the older Woosley & Weaver results, for other elements, however, there are some discrepancies with observations.

With the yields of Woosley & Weaver (1995) there are some substantial problems. First, the iron yields of Woosley & Weaver are too high, as already found in Timmes et al. (1995), and we follow their recommendation to reduce the Fe yield. Second, there is another severe problem with the Woosley & Weaver results for magnesium. The calculated abundances based on the original yields are shown in Fig. 5 with a thin dashed line. These abundances are definitely too low, a problem which is known since long (e.g. Goswami & Prantzos 2000; Francois et al. 2004).

A comparison with the observed evolution of stellar magnesium abundances with metallicity shows that the shape of the  $[Mg/H]$ - $[Fe/H]$ -relation is reasonably well reproduced by the model, except that the absolute values of  $[Mg/H]$  are systematically too low by a factor of 2.5. We have increased therefore the Mg yields of Woosley & Weaver (1995) by this factor in order to reproduce the Mg abundance of the Solar System. The resulting variation of  $[Mg/H]$  with  $[Fe/H]$  is shown in the figure with a dashed line, which reproduces the observations much better. Such a correction would be necessary for the purpose of calculating dust abundances, since reliable results for dust condensation require that the abundance ratios Si/Mg and Fe/Si of the main dust-forming elements agree with the observed abundance ratios in the Milky Way. Otherwise one would get a deviating dust mixture.

Since the yields of Nomoto et al. (2006) gives results for the abundance evolution of the main dust forming refractory elements much closer to observations than the Woosley & Weaver (1995) yields, and since they do not require for this to introduce some ad hoc scalings, we prefer to use the Nomoto et al. (2006) yields for the model calculations.

Figure 6 compares the (adjusted) calculated abundance ratio Si/Mg with observed abundance ratios in the atmospheres of nearby F and G stars and their correlation with metallicity  $[Fe/H]$ . The model results are close to the observed values. The Si/Mg ratio determines the nature of the silicate dust that can be formed if Mg and Si both are completely condensed into dust. Oxygen is in any case abundant enough for formation of any kind of Mg-Si-compound. For a ratio of Si/Mg = 1 one can form enstatite ( $MgSiO_3$ ), for Si/Mg = 2 one can form forsterite ( $Mg_2SiO_4$ ). For values in between a mixture of both can be



**Fig. 6.** Abundance ratio Si/Mg of the major silicate dust forming elements. The full line corresponds to a model using SN yields of Nomoto et al. (2006), the dashed line to a model using SN yields from Woosley & Weaver (1995). For the latter the Mg abundance is scaled such that it reproduces the solar Mg abundance at  $[\text{Fe}/\text{H}]=0$ .

formed; here part of the Mg can be replaced by Fe and one rather forms a mixture of magnesium-iron-silicates. The stellar data show that the Si/Mg ratio is close to unity for metallicities  $[\text{Fe}/\text{H}] > -1$ , and therefore one observes the formation of Mg-Fe-silicates in space.

#### 2.3.4. Solar System abundances

The model should also reproduce the element abundances of the Solar System since they reflect the ISM composition at  $r_{\odot}$  at the instant  $t_{\text{SSF}} = 4.56$  Gyr ago, when the Sun was formed. Table 2 shows element abundances in the Solar System in the frequently used logarithmic scale ( $\epsilon$  is the abundance of an element relative to H by number)

$$a = \log \epsilon + 12 \quad (7)$$

for the elements from H to Zn that can be compared to the results of the model calculation if we use supernova yields from Woosley & Weaver (1995) or Nomoto et al. (2006), since the tables cover only this range of elements. Element abundances for the Solar System are available from either spectroscopic abundance determinations from the solar photosphere or from laboratory analysis of primitive meteorites. For the solar photosphere the table gives data from the compilation of Asplund, Grevesse & Sauval (2005). For meteoritic abundances the table shows data from the compilation of Palme & Jones (2003).

The tabular values for the photosphere consider the recent significant downward revision of the abundances of O, C, and N by Allende Prieto, Lambert & Asplund (2001, 2002) compared to the previous compilations of Grevesse & Sauval (1998) and Anders & Grevesse (1989). The table also gives the abundances for C, N, and O derived by Holweger (2001), who also found a reduction of the solar abundances for these elements to be necessary, but not as much reduced as in the papers by Allende Prieto et al. The abundances of Allende Prieto et al. pose serious problems to solar helioseismology (Delahaye & Pinsonneault 2006; Basu et al. 2007) while the abundances of Grevesse & Sauval (1998) give good fits to observations. The incompatibility of the new C, N, O abundances with helioseismological results should be taken serious and the abundance reductions following from

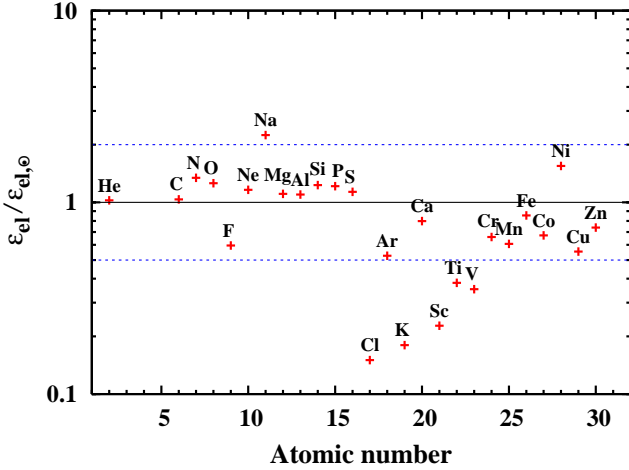
**Table 2.** Solar system element abundances  $a$  and the standard error of the abundance determination  $\sigma$ . Abundances for the solar photosphere are from the compilation of Asplund et al. (2005), except for He where the recommended value for the early sun from Grevesse & Sauval (1998) is given. Abundances for meteorites are from the compilation of Palme & Jones (2003). For C, N and O also abundances from Holweger (2001) are given. For Ne and Ar see text. The last column indicates if solar photospheric abundances from Asplund et al. (S), or from Holweger (H), or meteoritic (M) abundances are preferred for comparison with model calculation results; a small letter indicates that the element is not used for a comparison in the present work.

Z	Elem.	Sun		Meteorites		used
		$a$	$\sigma$	$a$	$\sigma$	
1	H	12.00	–			S
2	He	10.99	0.02	1.92		S
3	Li	1.05	0.10	3.30	0.04	m
4	Be	1.38	0.09	1.41	0.04	m
5	B	2.70	0.20	2.77	0.04	m
6	C	8.39	0.05	7.39	0.04	
		8.59	0.11			H
7	N	7.78	0.06	6.32	0.04	
		7.93	0.11			H
8	O	8.66	0.05	8.43	0.04	
		8.74				H
9	F	4.56	0.30	4.45	0.06	m
10	Ne	8.08	0.07			s
11	Na	6.17	0.04	6.30	0.02	M
12	Mg	7.53	0.09	7.56	0.01	M
13	Al	6.37	0.06	6.46	0.01	M
14	Si	7.51	0.04	7.55	0.01	M
15	P	5.36	0.04	5.44	0.04	S
16	S	7.14	0.05	7.19	0.04	M
17	Cl	5.50	0.30	5.26	0.06	s
18	Ar	6.70	0.06			s
19	K	5.08	0.07	5.11	0.02	M
20	Ca	6.31	0.04	6.33	0.01	M
22	Ti	4.90	0.06	4.95	0.04	M
23	V	4.00	0.02	3.99	0.02	M
24	Cr	5.64	0.10	5.67	0.01	M
25	Mn	5.39	0.03	5.51	0.01	M
26	Fe	7.45	0.05	7.49	0.01	M
27	Co	4.92	0.08	4.90	0.01	M
28	Ni	6.23	0.04	6.23	0.02	M
29	Cu	4.21	0.04	4.28	0.04	M
30	Zn	4.60	0.03	4.66	0.04	M

using numerically calculated models for the solar convective flows (Asplund et al. 2000) to determine spectral line profiles seem to result in unrealistically small abundances. Also comparison with abundances in nearby G stars seem to indicate this (see section 2.3.5). The spatial resolution of their flow calculations of about 50 km (Asplund et al. 2000) compared to a pressure scale-height of the solar photosphere of about 125 km probably is insufficient and does not allow to account for velocity fluctuations on length scales small compared to the mean free path lengths of photons and therefore produces incorrect equivalent widths.

For the solar photosphere no reliable abundances of the noble gases can be determined. For He a photospheric abundance is given in the table which is the value recommended by Grevesse & Sauval (1998) to be taken as the value of the He abundance of the early sun; the He abundance of the present sun is lower due to segregation effects and cannot be used for a comparison.





**Fig. 7.** Calculated element abundances relative to solar abundances at the instant of Solar System formation (data according to Table 2). Thin dotted lines show an as much as twice deviation from observed values

The abundances for the other noble gases given in the table are determined from the Ne/Mg and Ar/Mg abundance ratios determined from coronal lines as given by Feldman & Widing (2003). It is not sure that they really correspond to the initial solar abundances.

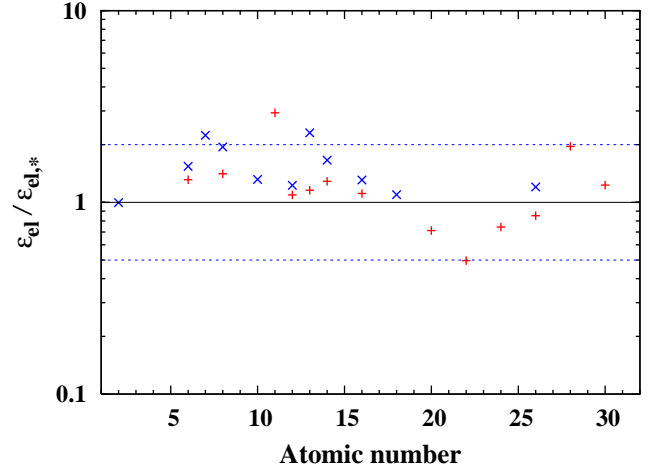
For meteorites the abundance of H and of the noble gases do not reflect their abundance in the material out of which the parent bodies of the meteorites formed since these elements are not incorporated into the bodies of the early Solar System. Therefore no data for meteoritic abundances are given in the table for these elements.

For meteorites the abundances of the volatile elements C, N, and O also are not representative for the abundances in the early Solar System since these elements are not (N) or only to a small fraction (C, O) condensed into solids and incorporated into the parent bodies of the meteorites. Correspondingly, the meteoritic abundances of C, N, and O given in the table are much lower than the photospheric abundances. For these elements the solar photospheric abundances have to be used for comparison purposes. A number of elements are highly volatile (cf., e.g., Palme & Jones 2003) and it is doubtful that these elements are completely condensed in the parent bodies of the meteorites. Besides H, the noble gases, and C, N, and O, these are the elements Cl, Br, I, In, Cs, Hg, Tl, Pb, Bi, from which Cl is one of the elements in the table. For comparison purposes one should therefore use in principle the Cl abundance from the photosphere, but since the abundance determination of Cl for the solar photosphere is rather inaccurate, Cl is presently not suited for comparison purposes.

For the remaining elements, the meteoritic and the solar photospheric abundances well agree, except for a number of heavier elements not contained in our table. For comparison with the results of the chemical evolution calculation, we usually preferred the more accurate meteoritic abundance, whereas the solar photospheric was used when both methods were of only moderate accuracy (as specified in last column of Table 2)

Additionally, the elements Li, Be, B, F are excluded from the comparison, since their production mechanisms are not implemented in the model program.

In Fig. 7 we present the predicted element abundances of the ISM relative to Solar System abundances at the instant of Solar



**Fig. 8.** Calculated element abundances relative to abundances of F & G stars from the solar vicinity with ages less than 1 Gyr (pluses), and of B stars from the range  $r_{\odot} \pm 2$  kpc of galactocentric distances (crosses) (data according to Table 3). Thin dotted lines show an as much as twice deviation from observed values

System formation at  $r = r_{\odot}$ . Thin horizontal lines indicate a deviation by a factor of two upward or downward from Solar System abundances. As can be seen, the model fits the observed abundances with good accuracy. Most calculated element abundances reproduce the Solar System element abundances within a factor of about two, many elements even much better. The somewhat worse results for Cl, K, and Sc have also been found by Kobayashi et al. (2006); the rather bad results for these elements are of no importance for our model, since they are not one of the main dust forming elements.

### 2.3.5. Abundances of F & G stars

Abundances of the ISM cannot be measured directly because in the ISM the refractory elements are condensed into dust (cf. Savage & Sembach 1996). One possibility to determine indirectly total element abundances in the ISM is to determine atmospheric abundances from some kind of ‘young’ stars which have not changed their surface abundances since they formed from interstellar matter. Best suited for this purpose are probably F and G main sequence stars from the galactic neighbourhood, that show the kinematics of thin disk stars and high metallicities, or, if stellar ages have been determined, are of an age of no more than a few Gyrs. For such stars one can assume that they formed from interstellar material with essentially the same properties as the present day ISM of the galactic neighbourhood. Bensby et al. (2005) and Bensby & Feltzing (2006) determined recently abundances for a number of elements for thin and thick disk stars from the solar neighbourhood. From the elements considered in that papers the following are relevant for our purposes: C, O, Na, Mg, Al, Si, Ca, Ti, Cr, Fe, Ni, and Zn.

First we consider from this sample the stars with a [Fe/H] ratio within  $\pm 0.05$  of the solar value. There are 6 stars which satisfy this condition and Table 3 shows the average abundances  $a$  of the above elements and the average scattering  $\sigma_*$  of the abundances around the mean value. For comparison the table also shows the random errors of the abundance determinations from stellar spectra as given by the authors. These abundances are surprisingly close to the Solar System abundances, though the general metallicity is somewhat higher. If the range of metallicities

**Table 3.** Average abundances  $a$  of F and G stars with solar metallicity ( $|\Delta[\text{Fe}/\text{H}]| < 0.05$ ) and of young stars ( $\text{age} \leq 1$  Gyr) from the solar neighbourhood.  $\sigma_{\text{abd}}$  is the accuracy of the abundance determinations from stellar spectra,  $\sigma_*$  is the scattering of the stellar abundances around the mean.  $Z$  is the metallicity calculated from these abundances

Z	Element	Nearby F & G stars						B dwarfs			Orion nebula		
		solar met.		age < 1 Gyr		Source		$a$	$\sigma_*$	Source	$a$	$\sigma_{\text{abd}}$	Source
		$a$	$\sigma_{\text{abd}}$	$\sigma_*$	$a$	$\sigma_*$							
2	He							11.02	0.05	3	10.99	0.01	10
6	C	8.37	0.06	0.11	8.39	0.11	2	8.32	0.10	4	8.52	0.05	10
7	N							7.73	0.28	5	7.73	0.09	10
8	O	8.75		0.07	8.77	0.13	1	8.63	0.18	4	8.73	0.09	10
10	Ne							8.11	0.04	6	8.05	0.07	10
11	Na	6.30	0.03	0.16	6.27	0.10	1						
12	Mg	7.63	0.06	0.32	7.64	0.21	1	7.59	0.15	7			
13	Al	6.52	0.05	0.24	6.54	0.22	1	6.24	0.14	5			
14	Si	7.60	0.05	0.28	7.61	0.23	1	7.50	0.21	5			
16	S	7.17	0.16		7.29	0.10		7.22	0.10	4	7.22	0.04	10
18	Ar							6.48	0.04	8	6.62	0.05	10
20	Ca	6.42	0.03	0.37	6.48	0.39	1						
22	Ti	4.92	0.03	0.11	4.94	0.14	1						
24	Cr	5.66	0.02	0.13	5.73	0.28	1						
26	Fe	7.55	0.06	0.12	7.61	0.25	1	7.46	0.08	9			
28	Ni	6.22	0.02	0.09	6.25	0.07	1						
30	Zn	4.53	0.06	0.27	4.54	0.13	1						
	Z	0.0194			0.0203			0.168					

Sources: (1) Bensby et al. (2005), (2) Bensby & Feltzing (2006), (3) Lyubimkov et al. (2004), (4) Daflon & Cunha (2004), (5) Rolleston et al. (2000), (6) Cunha et al. (2006), (7) Lyubimkov et al. (2005), (8) Holmgren et al. (1990) (9) Cunha & Lambert (1994), (10) Esteban et al. (2004),

is increased to  $\pm 0.1$  of the solar  $[\text{Fe}/\text{H}]$  ratio, the number of stars increases to 13, but the average values for the abundances are practically unchanged, i.e., the average abundances given for solar like stars in the table do not depend substantially on the precise choice of the limit  $\Delta[\text{Fe}/\text{H}]$ . Hence abundances of F & G stars with Solar System metallicity agree rather well with Solar System abundances as given in Table 2, that are already compared in Fig. 7 with results of our model calculation. Our model therefore reproduces reasonably well the observed abundances of solar metallicity stars at the solar cycle.

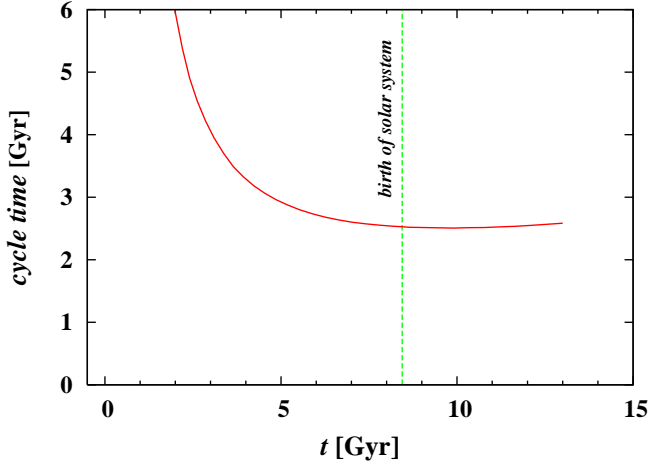
Second we choose from the sample of Bensby et al. (2005) and Bensby & Feltzing (2006) the thin disk stars with ages less than 1 Gyrs. Despite the large uncertainties of such age determinations it seems likely that these stars belong to the most recently born stars of the sample of thin disk stars. Their abundances therefore should sample the abundance of the ISM in the solar vicinity during the last, e.g., 1 ... 2 Gyrs or so. The average abundances of the elements determined by Bensby et al. (2005) and Bensby & Feltzing (2006) for these stars are given in Table 3. Extending the sample to stars with an age less than 2 Gyrs does not result in significant changes of the average abundances, i.e., the results do not depend on the precise choice of the age limit. The typical metallicity  $Z$  of the ‘present’ ISM determined in this way (the contribution of N and Ne to  $Z$  is estimated) is slightly higher than the Solar System metallicity, as one may expect from ongoing element synthesis. Our model results for the present day ISM abundances are compared in Fig. 8 with the observed abundances of F & G stars formed within the last Gyr given in Table 3. Our model results for the present ISM are also in good agreement with observations.

### 2.3.6. Abundances of B dwarfs

Stars of early spectral type B have short lifetimes. Therefore they sample abundances from the present day thin disk. Abundances have been determined in particular for B stars in stellar clusters and we show in Table 3 average abundances taken from the literature for B dwarfs in stellar cluster with galactocentric distances from a range of  $\pm 2$  kpc around the solar cycle. Despite the rather heterogeneous observational material the scattering of observed abundances around the mean is moderate, i.e., element abundances in the ring  $8 \pm 2$  kpc around the galactic centre seem to be quite homogeneous. The average abundances and, thus, the metallicity  $Z$ , are typically slightly less than the present-day abundances found from F and G stars (see Fig. 8), as it is also found by Sofia & Meyer (2001). Figure 8 compares our calculated abundances for the present day ISM with the abundances of B dwarf; the agreement again is reasonable, but compared to the case of F & G stars it is worse since abundances of B dwarfs are lower than of F & G stars.

### 2.3.7. Abundances of H II regions

Abundance determinations from H II regions around massive stars give also some information on the element abundances of the present day interstellar medium, but only a small number of elements can be analysed. A serious problem is that the refractory elements are in part or even completely condensed into dust particles, but the degree of depletion usually cannot be determined with a sufficient degree of reliability, i.e., the total element abundance remains uncertain. Therefore we consider here only one case, the Orion nebula, since the abundances in this nebula should reflect element abundances in the present day ISM



**Fig. 9.** Characteristic cycle time of matter between the interstellar medium and stars at the solar cycle

in the solar vicinity. Esteban et al. (2004) determined for the Orion nebula accurate element abundances for some elements. Table 3 gives their results for some elements which include already their estimated corrections with respect to dust depletion. These abundances are almost the same as for young F & G stars. For the other refractory elements the degree of depletion is high (Shuping & Snow 1997) and they cannot be used for comparison. Our model is also in accord with these abundances.

The observational tests show that the rather simple type of model for the galactic chemical evolution considered here is already suited to describe the global properties of the disk evolution and in particular to describe the evolution of element abundances with sufficient accuracy that it may be taken as a basis for model calculations of the evolution of the dust content.

#### 2.4. Cycle time for the interstellar matter

In the context of dust evolution an important quantity is the timescale for conversion of interstellar matter into stars. This is given by

$$\tau_{\text{cycle}} = \frac{\Sigma_{\text{ISM}}}{B}. \quad (8)$$

This quantity is shown in Fig. 9. At the time of formation of the Solar System the cycle time of matter between the interstellar medium and stars was about 2.5 Gyr.

### 3. Production rates for stardust

In the following we study the evolution of the interstellar dust in the Milky Ways disk within the frame of the simple one-zone approximation for galactic disk evolution described above. The model follows the principles of the model of Dwek (1998), which was the first one that coupled dust evolution consistently with a full model for the chemical evolution of the Milky Way. The present model calculation concentrates on the most abundant dust components formed in stars that are found also as presolar dust grains in meteorites:

- silicate dust
- carbon dust
- silicon carbide.

It also considers

**Table 4.** Dust species considered in the model calculation

	silicates	carbon	SiC	iron
AGB stars	✓	✓	✓	✓
SN II	✓	✓	✓	✓
SN Ia	—	—	—	✓
ISM	✓	✓	—	✓

– solid iron

though that is not yet identified as a presolar dust species. For theoretical reasons it should, however, be an abundant dust species produced in stellar outflows.

#### 3.1. Evolution model for the interstellar dust

In our evolution model we consider a number of different dust species, denoted by an index  $j$ .

First we discriminate between dust coming from different types of parent stars. Even if the chemical composition of a certain dust species formed in outflows or ejecta of different stellar types is the same, the individual grains of this dust species are carriers of the isotopic anomalies corresponding to the particular nuclear processes operating in their parent stars. If they are investigated in the laboratory as presolar dust grains, one can, at least in principle, identify for every grain its formation site. This makes it desirable to count dust species from different types of stars with the same overall chemical composition but with different types of isotopic anomalies as different species  $j$ . Presently we choose a not too fine division into stellar types and consider three different kinds of stellar sources: Supernovae of type II, supernovae of type Ia, and AGB stars. Supernovae of type II and AGB stars can form all of the four chemically different types of dust considered in our model, while supernovae of type Ia probably can form only iron dust (if ever). Hence we consider in our model nine different kinds of stardust coming from three different types of parent stars.

Second we consider dust formed in the interstellar medium itself. From the element abundances in the interstellar medium one expects that silicate dust can be formed. Observations of the interstellar dust indicate, that also carbon dust can be formed in certain regions of the interstellar medium. It seems unlikely however, that SiC dust can be formed, since this requires a carbon rich environment, which is not encountered in interstellar space. Iron dust may also be formed in the ISM, though this element is probably mainly consumed by silicate formation. Hence we consider in our model three kinds of dust formed in the interstellar medium: silicate, iron, and carbon dust.

Totally, our model considers the twelve different kinds of dust from stellar sources and the interstellar medium given in Table 4.

We describe the abundance of each dust component  $j$  in the interstellar medium by its surface mass density  $\Sigma_{j,d}$ . The evolution of the surface density is determined by the equation

$$\frac{d\Sigma_{j,d}}{dt} = -\frac{\Sigma_{j,d}}{\Sigma_{\text{ISM}}} B + \sum_l R_{j,l,d} - L_{j,d} + G_{j,d}. \quad (9)$$

The first term on the rhs. describes the loss of dust from the interstellar medium by star formation. It is assumed that only the dust content of the matter that is converted into stars is destroyed and that no additional dust is destroyed during the course of this process. Also no return of freshly formed dust from protostellar

disks by winds or jets is assumed to occur, though this has been speculated to be possibly important (Tielens 2003). The second term on the rhs. describes the amount of dust of kind  $j$  injected by stars of type  $l$  into the interstellar medium. The third term on the rhs. describes the losses, the destruction of dust of kind  $j$  in the interstellar medium, mainly by supernova shocks, and the last term describes the gain, the formation of dust of kind  $j$  in the interstellar medium by growth processes in molecular clouds.

From equations (9) one calculates the surface mass density of the different dust species  $j$ . Additionally one has the set of equations for the total surface densities  $\Sigma_i$  of each element  $i$  in the ISM. The surface density  $\Sigma_{i,g}$  of each element in the gas phase of the ISM then follows as the difference between its total surface density  $\Sigma_i$  and the sum of the contributions of all dust species containing that element

$$\Sigma_{i,g} = \Sigma_i - \sum_j v_{ij} \frac{A_i}{A_{j,d}} \Sigma_{j,d}. \quad (10)$$

Here  $v_{ij}$  is the number of atoms of element  $i$  in one formula unit<sup>2</sup> of dust species  $j$ ,  $A_i$  and  $A_{j,d}$  are the atomic weights of element  $i$  and of one formula unit of dust species  $j$ , respectively, and the summation is over all dust species containing element  $i$ .

In the following we describe the details of the processes relevant for the evolution of interstellar dust abundances and how they are implemented in the model.

### 3.2. Dust return by AGB stars

The main factories of dust in space are low and intermediate mass stars in the AGB stage of their evolution. These are stars with initial masses between about  $0.8 M_\odot$  and about  $8 M_\odot$ , which end their life as White Dwarfs. The lower mass limit corresponds to that initial mass, for which the lifetime of a star corresponds to the age of the Milky Way. The upper mass limit corresponds to stars which finally explode as supernovae and do not evolve through an AGB phase<sup>3</sup>.

The initial element mixture of all stars is oxygen rich in the sense that the abundance  $\epsilon_O$  of oxygen exceeds the abundance  $\epsilon_C$  of carbon. This doesn't change during their whole evolution up to the thermally pulsing AGB (TP-AGB), despite some abundance changes during first and second dredge-up on the Red Giant Branch and the early AGB, respectively. If the third dredge-up process starts operation, the ashes of He burning are mixed to the convective envelope of the star after each thermal pulse, increasing stepwise the carbon abundance of the convective envelope, but only marginally changes its oxygen abundance. The resulting evolution of the carbon to oxygen ratio  $\epsilon_C/\epsilon_O$  on the TP-AGB depends on the initial mass of the stars:

- (1) Low mass stars with initial masses less than about  $M = 1.5 M_\odot$  lose their envelope by a stellar wind before the carbon abundance exceeds the oxygen abundance. Only for low metallicities their envelope becomes carbon rich prior to complete envelope loss. For very small initial masses probably no third dredge-up occurs and the stars never become carbon stars.
- (2) Stars from the range of initial masses between about  $M = 1.5 M_\odot$  and about  $M = 4 M_\odot$  increase after a number of thermal pulses their carbon abundance over the oxygen abundance and

become carbon rich. They further evolve as carbon stars until their envelope is lost by the stellar wind.

- (3) Intermediate mass stars with initial masses between about  $M = 4 M_\odot$  and about  $M = 8 M_\odot$  convert the dredged-up carbon rapidly into  $^{14}\text{N}$  via the CN-cycle, since the lower part of their convective envelope overlaps with the upper edge of the H burning shell. The oxygen, however, is not affected by this process, and for this, the carbon abundance in the envelope of these stars is much less than the oxygen abundance. They do not become carbon stars until most of their envelope is lost and the convection zone of the remaining envelope no longer overlaps with the H burning shell. For a short period the stars then also become carbon stars until finally the last portion of their envelope is removed by the stellar wind.

Depending on the C/O abundance ratio, the stars produce different dust mixtures in their outflows. Here we are only interested in the dominating dust species, which are formed from the most abundant elements and concentrate on the following four types of dust: silicates, carbon, silicon carbide, and iron. The dust production rate over the whole period of AGB evolution for these dust species was calculated by Ferrarotti & Gail (2006).

The silicate dust is only produced during the oxygen rich phase of the stellar evolution where the stars spectroscopically appear as M stars. Some minor fractions are also produced during the S star phase where the C/O abundance ratio is close to unity. The silicates are a mixture of olivine- and pyroxene-type amorphous dust and for part of the stars also up to about 15% of nearly iron free crystalline forsterite and enstatite is observed to be formed (cf. the review of Molster & Waters 2003). The present work does not discriminate between the two types of amorphous silicate dust since for silicate dust in the interstellar medium it is presently not possible to discriminate by observations of the dust absorption spectrum unambiguously between the two different components (cf. the contradictory results in Chiar & Tielens 2006 and Min et al. 2007). Also crystalline Mg-silicates are not considered since they are not found in the interstellar medium (Kemper, Vriend & Tielens 2004), possibly because they are rapidly amorphized in the ISM after their ejection by interaction with energetic electrons and ions (cf. Demyk et al. 2004; Jäger et al. 2003).

Carbon and silicon carbide dust are produced by AGB stars during their carbon rich phase of evolution on the AGB where they spectroscopically appear as C stars.

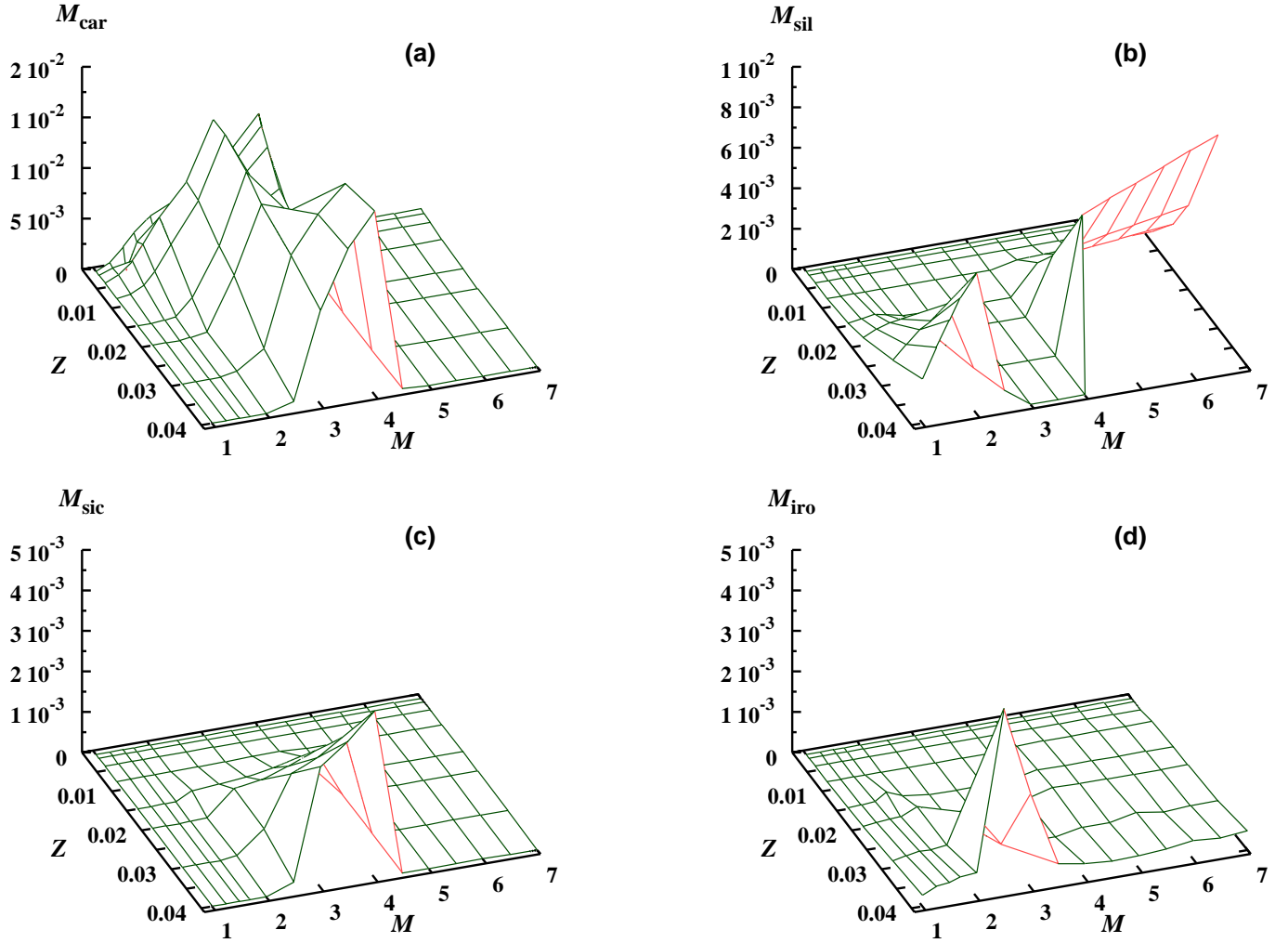
Iron dust is included in the model calculation, though it has not yet unambiguously been identified as major dust component in stellar outflows; only some hints for its existence have been found up to now (e.g. Kemper et al. 2002). This is because no readily identifiable spectroscopic features exist for solid iron. Nevertheless, for reasons of element abundances it should be an abundantly formed dust species in S stars and C stars and to some extent also in M stars.

MgS is also observed to be an abundant dust component in many C stars (cf. Molster & Waters 2003), but is not included in the modelling, since it is not yet clear by which mechanism it can be formed in a stellar outflow. This, of course, presently prevents its modelling.

Figure 10 shows the calculated dust production rates for the four types of dust considered. In the model calculation of Ferrarotti & Gail (2006), olivine- and pyroxene-type dust are treated as separate species but their production rates are added for the reasons mentioned above. There is a general tendency for the stars either to be a factory mainly for silicate dust or to be a factory mainly for carbon dust (cf. Fig. 12 of Ferrarotti & Gail

<sup>2</sup> The formula unit is the fictitious molecular group in the solid corresponding to the chemical formula of the condensed phase

<sup>3</sup> Presently we neglect the possibility that stars from the region of initial masses  $8 < M < 12 M_\odot$  may become super-AGB stars (e.g. Gil-Pons & García-Berro 2002)



**Fig. 10.** Dependence of the dust masses returned by single AGB stars for the four main kinds of dust species (silicates, carbon, silicon carbide, and iron) on metallicity  $Z$  and initial stellar mass  $M_*$ . All masses are in units of  $M_{\odot}$ . Data from Ferrarotti & Gail (2006) with some additional models

2006), because most of the dust formed over the total lifetime of a star on the AGB is formed during the very last pulse cycles on the TP-AGB, where mass-loss rates are highest. If the stars are carbon stars during this phase they mainly produce carbon dust (and SiC), otherwise they mainly produce silicate dust.

The carbon dust production, shown in Fig. 10a, is dominated by stars with initial masses between about  $1.5$  and  $4 M_{\odot}$  and does not vary much with initial stellar metallicity, since the carbon required for carbon dust production is synthesized from He by the star itself. Stars with initial masses  $M > 4 M_{\odot}$  also form some carbon dust, but only small amounts during their very last stage of evolution when hot bottom burning is no more active. Stars with initial masses  $M < 1.5 M_{\odot}$  do not form much carbon dust because the total mass returned by them on the AGB is quite small or because they do not suffer third dredge-up events (for very low initial masses) or a too small number of them.

The production of the other dust species by AGB stars strongly depends on their initial metallicity because the required heavy elements—with the possible exception of Mg—are not fabricated by AGB stars but have to be formed in many preceding stellar generations until their abundances grew to a level that dust formation becomes possible.

Figure 10b shows the silicate dust production by AGB stars. The silicate production is efficient for stars from essentially that range of initial masses where they do not become efficient carbon dust producers, i.e., the main contribution comes from stars with initial masses  $M < 1.5 M_{\odot}$  or  $M > 4 M_{\odot}$ . But also in the mass range in between, where the stars are efficient carbon dust factories, they produce some silicate dust before they become carbon stars. The silicate dust production starts to become efficient only at rather high metallicities because only then sufficient amounts of Si, Mg, and Fe for silicate formation are available in the stellar outflows.

Figure 10c shows the production of silicon carbide dust by AGB stars. This is produced by carbon stars and therefore its production is limited to the same range of initial masses as for carbon production. The lack of available Si, however, also prevents the formation of much SiC in low metallicity stars.

Figure 10d shows the production of iron dust by AGB stars. Iron dust formation seems to be efficient in outflows from AGB stars only at rather high metallicities which are not encountered in the Milky Way at the solar cycle, but only close to its centre.

The dust-mass injection rate of dust species  $j$  into the interstellar medium is given by

$$R_{j,l,d}(t, r) = \int_{M_l}^{M_{WD}} dM \Phi(M) \frac{B(t_b, r)}{M_{av}} M_{j,ret}(M, Z_{ISM}(t_b, r)). \quad (11)$$

The index  $l$  here refers to AGB stars. The quantity  $\Phi$  is the initial mass function, described in Sect. 2.1.4,  $M_{av}$  is the average mass of the stars, given by Eq. (6).  $B(t, r)$  and  $Z_{ISM}(t, r)$  are the stellar birthrate and the metallicity of the interstellar medium at instant  $t$  and galactocentric radius  $r$ , respectively. Both quantities are taken from the model calculation for the evolution of the galactic disk (see Figs. 2 and 3). The instant

$$t_b = t - \tau(M, Z_{ISM}(t_b, r)) \quad (12)$$

is the time of birth of a star ending its life at instant  $t$ . The quantity  $\tau(M, Z)$  is the lifetime of a star with initial mass  $M$  and metallicity  $Z$ . The metallicity of the stars equals the metallicity  $Z_{ISM}$  of the interstellar medium at their birthtime  $t_b$ , that is taken from our model for the Milky Ways evolution (cf. Fig. 3). Note that  $t_b$  is given by a non-linear equation which has to be solved numerically for each  $M$  and  $t$ . Tables for the mass return in the dust species  $j$  by AGB stars of different initial masses and metallicities are given in Ferrarotti & Gail (2006); some additional models have been calculated for the present work. The integration is performed over the initial masses of the stars from the lower limit  $M_l$ , here taken to be  $1 M_\odot$ , and the upper limit  $M_{WD}$  up to which stars evolve into White Dwarfs, here taken to be  $8 M_\odot$ .

### 3.3. Dust production by massive stars

In principle one has three different processes contributing to the dust return by massive stars that finally explode as SNe:

1. Dust formed in the massive cool stellar winds of Red Supergiants, i.e., massive stars on the Red Giant Branch. This is relevant only for stars from the range of initial masses  $8 \lesssim M \lesssim 40 M_\odot$ , since only stars from this mass range enter the Red Giant stage.
2. Dust formed in massive shells of  $1 \dots 10 M_\odot$  ejected by repeated giant eruptions during an LBV-phase, like for instance that observed in  $\eta$  Car (cf. Smith & Owocki 2006). This is relevant only for massive stars from the region of initial masses  $M \gtrsim 40 M_\odot$  which evolve through a LBV phase. Most of the mass ejected by these very massive stars prior to their SN explosion seems to be ejected in a few such events (Smith 2006) which are accompanied by copious dust formation.
3. Dust formed in the ejected matter after the final supernova explosion.

The dust grains formed in outflows from Red Supergiants and giant eruptions of very massive stars carry isotopic anomalies resulting from hydrogen burning via the CNO-cycle, while the dust grains formed after a supernova explosion show the very different isotopic signatures from heavy element synthesis. Both types would be clearly distinguishable, if investigated as presolar grains in the laboratory. Both types should be included as separate types of dust in a model calculation.

#### 3.3.1. Dust formed in pre-supernovae

The dust formed in stellar winds or ejecta prior to the supernova explosion is later subjected to the shock wave from the SN explosion. This shock wave destroys the dust in the swept-up material if the expansion velocity exceeds  $150 \text{ km s}^{-1}$  (e.g. Jones et al. 1996). For a simple estimation of the importance of this process we consider the case that the blast wave expands into a medium with constant density. At the end of the adiabatic expansion phase the radius and the velocity of the shocked region are about (e.g. Shull & Draine 1987)

$$R_{sh} = 16.2 E_{51}^{2/7} n_0^{-3/7} \text{ pc} \quad (13)$$

$$V_{sh} = 331 E_{51}^{1/14} n_0^{1/7} \text{ km s}^{-1}. \quad (14)$$

The transition between the Sedov-Taylor expansion and the subsequent pressure dominated snowplow phase occurs at

$$t_{ST-PDE} = 1.91 \times 10^4 E_{51}^{3/14} n_0^{-4/7} \text{ yr}. \quad (15)$$

Here  $E_{51}$  is the explosion energy in units of  $10^{51}$  erg and  $n_0$  the density of the ambient medium in units of  $1 \text{ cm}^{-3}$ . Since in the snowplow phase the shock velocity drops rapidly, the dust destruction occurs mainly up to the end of the adiabatic expansion phase given by Eq. (15).

*Red Supergiants:* First we consider the case of Red Supergiants and let  $E_{51} = n_0 = 1$ . Typical expansion velocities of stellar winds of supergiants are  $v_{exp} = 20 \text{ km s}^{-1}$ . The wind material requires a time of about  $R_{sh}/v_{exp} = 790\,000$  yrs to expand to the distance  $R_{sh}$ . The shock strength then is sufficient to destroy all dust material ejected during a period of  $7.9 \times 10^5 - t_{ST-PDE} \approx 7.7 \times 10^5$  yrs before the SN explosion. This is of the order of the evolution time on the Red Giant branch (e.g. Schaller et al. 1992). The main period of dust formation of such stars, however, is much shorter. Mass-loss rates of supergiants during the phase where they are enshrouded by massive dust shells are of the order of  $10^{-4} \dots 10^{-3} M_\odot \text{ yr}^{-1}$  (e.g. van Loon et al. 1999) and this phase can last at most about  $10^5$  yrs otherwise the stellar envelope over the He core would be lost completely by the stellar wind prior to explosion, which is not observed for this mass-range.

Hence, all dust formed by Red Supergiants is expected to be destroyed by the shock wave of the subsequent supernova explosion. Even if some dust survives in some cases, Red Supergiants cannot be important sources for interstellar dust.

*Luminous Blue Variables:* The expansion velocity of the matter from giant eruptions is somewhat higher than for winds of Red Supergiants (cf. Lamers et al. 2001) and may be as high as  $100 \text{ km s}^{-1}$ . Correspondingly, the supernova shock destroys all the dust that was ejected by a giant eruption if the supernova explosion follows within about  $2 \times 10^5$  yrs after the end of the LBV phase. The LBV phase, however, seems to occur during the first transition from the blue to the red in the Hertzsprung-Russell diagram (Lamers et al. 2001) and is followed by a WR-phase which lasts about  $3 \times 10^5 \dots 10^6$  yrs (Meynet & Maeder 2005). If the star finally explodes, the velocity of the shock from the SN explosion is already too slow for destroying the dust at the instant when it catches up with the ejected LBV shell. Dust formed in giant eruptions could therefore be an important source for interstellar dust. Unfortunately, however, there is presently insufficient information on the dust production by these objects to include them in the model calculation and dust production by LBVs therefore cannot be considered in our present model calculation.



Clearly, the real situation is more complex since a supernova explodes into the matter ejected by the stellar winds of the preceding evolutionary stages (cf. Dwarkadas 2006 for a brief discussion), or into the hot bubbles of other supernovae, and the dust ejected by one massive star may be subjected to the SN blast waves of other massive stars from the same stellar cluster. A more detailed investigation of the whole problem is required to determine the survival probability of dust formed by a star prior to its SN explosion.

### 3.4. Dust return by supernovae

Unfortunately it is presently not definitely known which supernovae do form dust and in which quantities. Undoubtedly there is some dust formed by supernovae since presolar dust grains are known which bear the signatures of element synthesis in supernovae. The abundance of X-grains in the population of presolar SiC grains, however, is small compared to mainstream SiC grains (cf. Hoppe et al. 2000; Nittler & Alexander 2003) which are thought to come from AGB stars. Dust formation by supernovae, therefore, seems to be an inefficient process. For supernovae of type Ia, observations even seem to indicate that they do not form dust at all (Borkowski et al. 2006). From the theoretical side also little is known about dust condensation in SNe; only a few model calculations for dust condensation in supernova ejecta are available (Kozasa et al. 1989; Todini & Ferrara 2001; Nozawa et al. 2003; Schneider et al. 2004) and they are of a very qualitative nature.

Presently there are no reliable models for dust formation in supernovae available on which one can base a modelling of the contribution of supernovae to the interstellar and presolar dust population. Therefore we apply in the present model calculation the same simplified approach as in Dwek (1998) to account for the contribution of supernovae to the dust production in the Milky Way. It is assumed that supernovae of type II produce all types of dust considered here and supernovae of type Ia produce only iron dust. The dust return rate is assumed to be given by the total mass return rate of the key element required to form a particular kind of dust<sup>4</sup> times some efficiency factor  $\eta$ . This efficiency factor is simply guessed or is estimated from observational quantities.

We therefore use the following production rates for the dust species

$$R_{\text{sil},l,d}(t, r) = \eta_{\text{sil},\text{SN II}} R_{\text{Si},\text{SN II}}(t, r) \frac{A_{\text{sil}}}{A_{\text{Si}}} \quad (16)$$

$$R_{\text{car},l,d}(t, r) = \eta_{\text{car},\text{SN II}} R_{\text{C},\text{SN II}}(t, r) \frac{A_{\text{car}}}{A_{\text{C}}} \quad (17)$$

$$R_{\text{sic},l,d}(t, r) = \eta_{\text{sic},\text{SN II}} R_{\text{Si},\text{SN II}}(t, r) \frac{A_{\text{sic}}}{A_{\text{Si}}} \quad (18)$$

$$R_{\text{iro},l,d}(t, r) = \eta_{\text{iro},\text{SN II}} R_{\text{Fe},\text{SN II}}(t, r) \frac{A_{\text{iro}}}{A_{\text{Fe}}} \quad (19)$$

The index  $l$  here refers to supernovae of type II.  $R_{\text{Si},\text{SN II}}$  is the rate of mass return to the interstellar medium of element Si by

<sup>4</sup> As key element we usually choose that one of all the elements forming the considered dust species, for which the quantity  $\epsilon/i$  takes the smallest value. Here  $\epsilon$  is the abundance of an element by number relative to H, and  $i$  is the number of atoms of the element in the chemical formula of the compound. The key element determines the maximum amount of dust material that can be formed for the considered species

**Table 5.** Characteristic quantities and numerical coefficients used for calculation of grain destruction and grain growth (SiC does not form in the ISM)

	silicates	carbon	iron	SiC
$\tau_{j,\text{SNR}}$ (Gyr)	0.4	0.6	0.6	0.6
$\eta_{\text{SN II}}$	0.00035	0.15	0.001	0.0003
$\eta_{\text{SN Ia}}$	0.0	0.0	0.005	0.0
key element	Si or Mg	C	Fe	Si
Atomic weight $A$	121.41	12.01	55.85	
bulk density $\rho_c$ (g cm <sup>-3</sup> )	3.13	2.25	7.86	

all supernovae of type II, defined by

$$R_{\text{Si},\text{SN II}}(t, r) = \int_{M_{\text{WD}}}^{M_u} dM \Phi(M) \frac{B(t_b, r)}{M_{\text{av}}} \cdot M_{\text{Si},\text{ret}}(M, Z_{\text{ISM}}(t_b, r)). \quad (20)$$

The quantity  $M_{\text{Si},\text{ret}}(M, Z)$  is the Si mass returned by a supernova with initial mass  $M$  and metallicity  $Z$ . The integration is from the lower limit  $M_{\text{WD}}$  to the upper limit  $M_u$ , here taken to be  $40 M_{\odot}$  since the tables for mass-return by supernovae of Woosley & Weaver (1995) and Nomoto et al. (2006) only extend up to this upper mass. The mass return rates for the other elements are defined correspondingly.

The quantities  $A_{\text{sil}}$ ,  $A_{\text{car}}$ ,  $A_{\text{sic}}$ ,  $A_{\text{iro}}$  are the atomic weights of the dust species and  $A_{\text{Si}}$ ,  $A_{\text{car}}$ ,  $A_{\text{Fe}}$  the atomic weights of the key elements.

For supernovae of type Ia the dust production rate is

$$R_{\text{iro},l,d}(t, r) = \eta_{\text{iro},\text{SN Ia}} R_{\text{Fe},\text{SN Ia}}(t, r) \frac{A_{\text{iro}}}{A_{\text{Fe}}}, \quad (21)$$

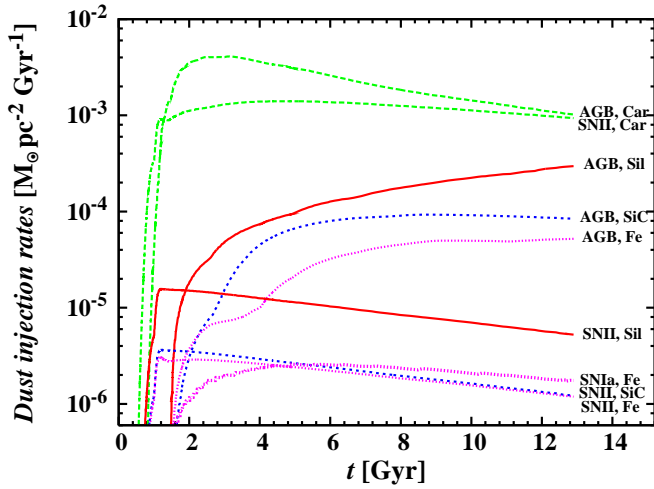
where the index  $l$  now refers to supernovae of type Ia. The mass return rate for iron is

$$R_{\text{Fe},\text{SN Ia}}(t, r) = M_{\text{Fe},\text{ret}} R_{\text{SN Ia}}(t, r), \quad (22)$$

where  $R_{\text{SN Ia}}(t, r)$  is the supernova rate of type Ia, which is taken from the galactic evolution model (see Fig. 2).  $M_{\text{Fe},\text{ret}}$  is the iron mass returned by supernovae of type Ia and is taken from the tables of Iwamoto (1999).

The quantities  $\eta_{\text{sil},\text{SN II}}$ , ...,  $\eta_{\text{iro},\text{SN Ia}}$  are the efficiencies for conversion of the key elements of the different dust species into dust particles and refer to the amount of dust injected into the interstellar medium in relation to the total mass of the key element returned to the interstellar medium. The dust first formed in the expanding SN ejecta is later overrun by the reverse shock and part of it is destroyed again (Dwek 2005). Further, part of the surviving dust may be later destroyed by blast waves from other supernova explosions in the same stellar cluster. The efficiencies  $\eta$  as they are defined here consider all destruction effects and may therefore be significantly smaller than the efficiency of the initial dust condensation.

So far only a few attempts have been made to estimate the condensation efficiency in SNe by analysing spectroscopic data, resulting in very different dust yields, from only  $5 \times 10^{-4}$  to  $4 \times 10^{-3}$  for type II SN 1987A (Ercolano et al. 2007) to 0.12 for SN 2003gd (Sugerman et al. 2006). The values of  $\eta$  for different types of SNe are still unknown and have to be guessed somehow. The numerical values chosen in this paper are much smaller than the values assumed in Dwek (1998) and are given in Table 5. The values for the efficiencies  $\eta_{\text{sil},\text{SN II}}$ ,  $\eta_{\text{sic},\text{SN II}}$ , and



**Fig. 11.** Evolution of the dust injection rates at the solar cycle from different stellar sources

$\eta_{\text{car,SN II}}$  of silicate, SiC, and carbon dust formation in SN II, respectively, are estimated from the abundances of presolar silicate grains from supernovae, of X-type SiC grains, and graphite grains from supernovae. This is discussed in Sect. 5.3. The efficiencies  $\eta_{\text{Fe,SN II}}$  and  $\eta_{\text{Fe,SN Ia}}$  for iron dust production in SNe of type II and type Ia, respectively, are arbitrarily set to a low non-zero value, but they may well be equal to zero.

### 3.5. Dust injection rates for the Milky Way model

Figure 11 shows the variation with time of the dust injection rates from stellar sources into the interstellar medium at the solar cycle, as calculated for our model of the evolution of the Milky Way. The dust injection rate in this model is dominated by carbon dust from AGB stars and SNe, and by silicate dust from AGB stars, except for the very first period before the first appearance of AGB stars, where dust return from SNe dominates. The SN injection rates are very uncertain, however, since they depend on the efficiencies  $\eta$  which are only badly known and in this paper are determined from abundance ratios of presolar dust grains from AGB stars and supernovae.

## 4. Dust evolution in the ISM

### 4.1. Dust destruction in the interstellar medium

Once condensed in a circumstellar envelope dust grains are driven away from the star by radiation pressure and are gradually mixed with the ambient ISM. The analysis of astronomical observations and presolar dust grains from meteorites indicate a high degree of subsequent dust processing in the ISM. The processes can be divided in two groups:

1. the destruction processes (thermal sputtering, evaporation in high-velocity grain-grain collisions, chemical sputtering), and the growth by accretion that changes the total dust mass;
2. the processes modifying the grain size distribution or the phase of the grains (shattering in grain-grain collisions, coagulation, amorphization of crystalline stardust etc.).

Detailed discussions of dust processing in the ISM can be found in Tielens (2005), for example. Since in this paper we do not study the grain size distribution, we are interested in the first

group of processes only, i.e., in the destruction processes and the growth processes in the ISM.

At the stage of grain ejection from the star by radiation pressure, grain destruction is not important for quiescent mass loss. Typically, drift velocities for sources with high mass loss are about  $1 \text{ km s}^{-1}$  (e.g. Gail & Sedlmayr 1985), which is less than the threshold for sputtering of the dust; grain erosion is therefore unimportant during dust ejection into the ISM (Woitke et al. 1993, Jones et al. 2005). However, the lower limit for shattering in grain-grain collisions is about  $1\text{--}2 \text{ km s}^{-1}$  and grain fragmentation could be important if there are significant relative velocities between the grains in stellar envelopes (Jones et al. 1996). In case of dust condensation in SN explosions freshly formed grains later are overrun by the reverse shock with velocities of the order of at least  $1000 \text{ km s}^{-1}$ . Therefore a significant part of the SN condensates is destroyed by sputtering in reverse shocks (Dwek 2005). This is included in the efficiencies  $\eta$  introduced in Sect. 3.4.

The dominant dust destruction process is dust destruction in the ISM by sputtering in high-velocity SN shocks ( $v > 150 \text{ km s}^{-1}$ ) (cf. Jones et al. 1996) that results in injection of atoms into the gas phase by interaction with impinging energetic ions. This process works almost exclusively in the warm phase of the interstellar medium, which links the dust destruction problem in the ISM in principle closely with the multiphase structure of the ISM. Since we approximate in our present model the ISM by a simple one-phase model, we describe this process in terms of grain lifetimes against destruction by SN remnants  $\tau_{j,\text{SNR}}$ , i.e., by the average time required to return the grain mass back to the gas-component of the ISM. The change of surface density of dust species of kind  $j$  per unit time by dust destruction is:

$$L_{j,d} = -\frac{\Sigma_{j,d}}{\tau_{j,\text{SNR}}}. \quad (23)$$

Since we consider only equations for the total element abundances (gas+dust) in the ISM and no separate equations for the gas-phase abundance, the mass return to the gas phase needs no special treatment. This is automatically accounted for if the gas phase abundances are calculated from Eqs. (10).

The efficiency of the dust destruction process is determined by the SN II and SN Ia frequency, the density of the ISM, as well as by the intrinsic properties of grains such as size, composition, and bond energies. The grain lifetime at any radius  $r$  and instant  $t$  can be expressed by the current lifetime at the solar circle according to Dwek (1998) by the approximate scaling law:

$$\tau_{j,\text{SNR}}(t, r) = \frac{\Sigma_{\text{ISM}}(t, r)}{\Sigma_{\text{ISM}}(t_{\odot}, r_{\odot})} \frac{R_{\text{SN}}(t_{\odot}, r_{\odot})}{R_{\text{SN}}(t, r)} \tau_{j,\text{SNR}}(t_{\odot}, r_{\odot}). \quad (24)$$

The total SN rate  $R_{\text{SN}}(t, r)$  can be replaced by the stellar birthrate  $B(t, r)$  with the assumption of spatial and temporal constancy of the IMF. The dust species considered in our model are listed in Table 4. For these dust species we need to know the destruction timescales  $\tau_{j,\text{SNR}}(t, r)$ .

Grain lifetimes  $\tau_{j,\text{SNR}}(t_{\odot}, r_{\odot})$  have been subject of many theoretical studies considering thermal sputtering, shattering and models of SN explosions; the most detailed ones are Jones et al. (1994, 1996, see also the references therein). For the current grain lifetimes at the solar cycle against destruction in all phases of the ISM we take the theoretical estimates of 0.6 and 0.4 Gyr for carbonaceous and silicate dust, respectively, from Jones et al. (1996). Unfortunately they did not present the corresponding

timescales for iron and silicon carbide dust, but their results for the sputtered dust mass fraction for different shock velocities for iron and for silicon carbide dust are somewhat higher but similar to carbon dust. We therefore choose for both the same lifetime of 0.6 Gyr as for carbon dust. The model results depend only moderately on the value of  $\tau_{j,SNR}$  as long as  $\tau_{j,SNR}$  is at least of the order of 0.5 Gyr. This is because for this and higher values of  $\tau_{j,SNR}$  the destruction timescale for dust becomes roughly comparable with the timescale of conversion of ISM matter into stars that is of the order of 2.5 Gyrs (cf. Fig. 9). In the opposite case, for timescales  $\tau_{j,SNR}$  significantly smaller than about 0.5 Gyrs, the results depend markedly on the precise value of  $\tau_{j,SNR}$ .

The values of  $\tau_{j,SNR}(t_G, r_\odot)$  used in the model calculation are also shown in Table 5.

#### 4.1.1. Evolution of stardust

Stardust is only destroyed in the ISM and does not gain mass by accretion of gas phase material. All material from such grains ejected into the gas phase rapidly mixes with the existing ISM gas-phase material and the specific isotopic anomalies carried by the stardust material are lost by mixing together eroded material of grains from many different kinds of stellar sources. If such material is later accreted by dust grains in the ISM it shows no isotopic anomalies. Even if such material grows as mantle material on stardust cores the differences in isotopic composition between core and mantle survive since dust grains in the ISM are not expected to ever become hot enough ( $> 1000$  K) for sufficient long periods that solid state diffusion smoothes out isotopic abundance differences between a stardust core and an ISM-grown mantle. Hence any accreted mantle material can be clearly discriminated (if it could be analyzed in the laboratory) from cores originating from stellar sources by showing isotopic abundances ratios close to Solar System isotopic abundance ratios, even if the general chemical composition and mineralogical structure of an ISM-grown mantle material should resemble that of a core with stellar origin. Therefore we treat the dust species from stellar sources in our model as separate dust components and omit for these species in Eq. (9) the growth term; only the destruction and source terms are retained.

#### 4.2. Dust growth in the interstellar medium

Dust grains cycle between the cloud and intercloud phase of the ISM on a timescale of  $\approx 3 \times 10^7$  yr (e.g. Draine 1990; Tielens 1998), undergoing destruction in the warm intercloud medium. All theoretical calculations of grain lifetimes against destruction by SN shocks agree that they are much shorter than the  $\sim 2$  Gyr timescale of dust injection by stars (e.g. Jones et al. 1996; Tielens et al. 2005). This requires an efficient mechanism of replenishment of the dust content of the ISM. Another evidence of dust growth in the ISM is, that gas abundances in the ISM of major dust forming elements show strong depletion in comparison to solar abundances (e.g. Savage & Sembach 1996; Jenkins 2004), which correlates with the ISM density. The only possible site of grain growth in the ISM are the dense molecular clouds of the cold phase of the ISM (Draine 1990).

It is known that the density of the ISM is not sufficient to allow for formation of new dust grains, only low temperature accretion of refractory material on pre-existing stellar grains is possible. The thin mantles accreted in the ISM are likely more volatile than stellar dust and can be lost more readily during dust cycling between ISM phases. Besides, in dense molecular clouds

the accretion will be faster, and grains will probably be formed far from equilibrium, therefore one would expect the grain mantles to be amorphous and heterogeneous (Jones 2005). Thus, dust accreted in molecular clouds (the MC-grown dust) has properties different from that of stardust and is treated in our model as a separate component denoted by an index ISM.

Dust growth in molecular clouds by accretion on existing grains needs to be considered in our model for silicate and carbon dust, since it is known that observed depletions of the elements in the ISM are too high as that only destruction can be active (cf. Jenkins 2004 for a recent discussion). The grains which serve as growth centres for accretion of gas-phase material need not necessarily be the stardust particles, though these are needed to serve as initial growth centres for a start-up of the whole process. Also fragments formed from shattering of MC-grown grains by SN shock waves in the warm component of the ISM may serve as growth centres for accretion of refractory elements in the gas phase if mixed into molecular cloud cores.

An unclear case for growth in the ISM is iron dust which might be a component of the ISM dust mixture if not all Fe is used up by the formation of magnesium-iron-silicates, in which case it also could grow in the ISM. However, metallic iron is probably unstable against oxidation in the ISM (Jones 1990), while, on the other hand, iron oxides seem not to form a significant species in the ISM dust mixture (Chiar & Tielens 2006). We consider in our model calculation iron as a possible MC-grown dust component since there are observational indications that not all condensed iron always resides in silicates (cf. Cartledge et al. 2006, their Fig. 10).

How the growth process works in detail is not definitely known. For interstellar carbon dust it may proceed in the way described in Jenniskens et al. (1993) as a multistep process, initiated by deposition of ice mantles, and proceeding via carbonization and polymerization driven by UV irradiation. The problem of growth of silicate dust in the ISM has long time remained unsolved, because the formation of tetrahedral  $\text{SiO}_4$ -structures probably requires higher temperatures, than the 10-30 K observed in molecular clouds. At these low temperatures ice mantles are likely formed on the grain surface, preventing further growth of silicates. The solution of the problem is possibly provided by intermittent dissipation of turbulence in molecular clouds (Falgarone et al. 2006). The large local release of non-thermal energy in the gas by short bursts of turbulent dissipation has been shown to be able to trigger a specific warm chemistry, which can be traced by the high abundances of  $\text{CH}^+$ ,  $\text{H}_2\text{O}$ , and  $\text{HCO}^+$  observed in diffuse gas. It is shown that signatures of warm chemistry survive in the gas more than  $10^3$  yr during chemical and thermal relaxation phase, see Fig. 10 in Falgarone et al. (2006). Such local change of the gas temperature could provide the mechanism for further silicate growth, if the grain temperature increase is sufficient for ice mantles to evaporate. The latter is defined by equating energy from collisions with warm gas and the emitted infrared energy, and thus depends on infrared absorption coefficients of mantle and core grain material, e.g. it differs noticeably for water and organic ices.

Our preliminary estimates show that the energy released locally by turbulent dissipation in molecular clouds is sufficient to evaporate organic ice mantles from the surface of silicate grains, although detail calculations of temperatures and residence time in the relaxation phase for grains with different compositions have to be done to make quantitative estimates. This is a separate problem important for understanding the physics of dust growth in molecular clouds will be studied in further papers.

#### 4.2.1. Growth of dust grains in molecular clouds

In calculating the growth rates for the dust species we follow a different procedure as in Dwek (1998). Some modifications are necessary because (1) we wish to consider specific dust components and not merely the surface density of dust forming elements residing in some not closer specified dust components, and (2) since it is assumed that growth of dust is essentially restricted to molecular clouds (cf. Draine 1990) which relates the dust growth problem, like the dust destruction problem, closely to the multiphase structure of the ISM, which has approximately to be taken into account.

It is generally assumed that the growth of dust grains of a specific kind  $j$  is governed by some rate determining reaction step, usually by the addition of that one of the elements required to form the chemical compound which has the lowest abundance in the gas phase, and that the rate of addition of all other more abundant elements adapt to the slowest process. The growth is determined in this case by some specific key element and a special atomic or molecular species from the gas phase carrying most or all of this key element, the *growth species*. The key elements for the condensed phases of interest are given in Table 5. The equation for the change of the mass  $m_j$  of a single grain of species  $j$  is

$$\frac{dm_j}{dt} = \mathcal{A} A_j m_{\text{AMU}} \frac{v_{j,m}}{v_{j,c}} \alpha_j v_{j,\text{th,gr}} n_{j,\text{gr}}. \quad (25)$$

Here  $n_{j,\text{gr}}$  is the particle density of the growth species,  $v_{j,\text{th,gr}}$  its thermal velocity,  $\alpha_j$  the growth coefficient,  $\mathcal{A}$  the surface area of the grain and  $A_j$  the atomic weight of one formula unit of the dust material under consideration.  $v_{j,m}$  and  $v_{j,c}$  are the number of atoms of the key element contained in the growth species and in the formula unit of the condensed phase, respectively. Evaporation is neglected since this is not important at the low temperatures in molecular clouds. The change of the mass density  $\rho_j$  of the dust particles in a molecular cloud is obtained by multiplying the growth equation of single grains by the number density of grains and the probability distribution of grain radii (assuming spherical grains) and integrating over all grain radii  $a$ . One obtains

$$\frac{d\rho_j}{dt} = \alpha_j v_{j,\text{th,gr}} n_{j,\text{gr}} \frac{3V_{1,j} \langle a^2 \rangle}{\langle a^3 \rangle} \frac{v_{j,m}}{v_{j,c}} \rho_j, \quad (26)$$

where  $V_{1,j} = A_j m_{\text{AMU}} / \rho_c$  is the volume of one formula unit in the condensed phase,  $\rho_c$  is the mass density of the condensed phase, and  $\langle \dots \rangle$  denotes averaging with respect to the size distribution of grains. We define the following average grain radius

$$\langle a \rangle_3 = \frac{\langle a^3 \rangle}{\langle a^2 \rangle}. \quad (27)$$

For a MRN size distribution (Mathis, Rumpl & Nordsiek 1977) we have for instance

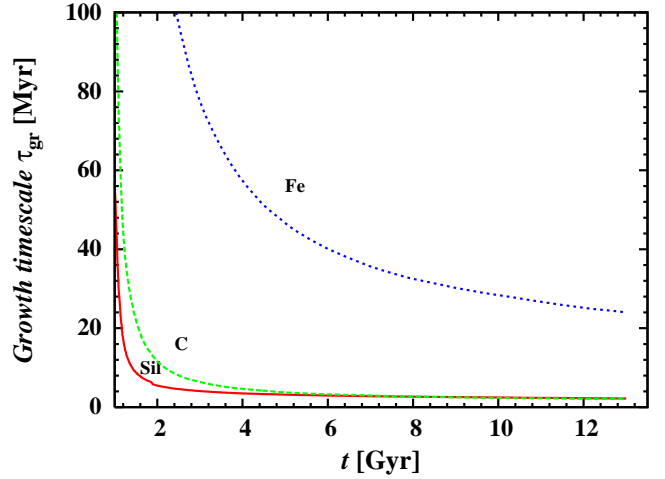
$$\langle a \rangle_3 = \sqrt{a_0 a_1} \approx 0.035 \mu\text{m}, \quad (28)$$

where  $a_0 = 0.005 \mu\text{m}$  and  $a_1 = 0.25 \mu\text{m}$  are the lower and upper limits of the distribution of grain radii, respectively.

The maximum possible particle density of the growth species is

$$n_{j,\text{gr,max}} = \frac{N_{\text{H}} \epsilon_j}{v_{j,m}},$$

where  $N_{\text{H}}$  is the number density of H nuclei in the molecular cloud (usually equal to  $2n_{\text{H}_2}$ ),  $\epsilon$  the element abundance of the



**Fig. 12.** Growth timescale for the dust species growing in molecular clouds for the Milky Way model at the solar cycle: Silicate dust (full line), carbon dust (dashed line), iron dust (dotted line)

key element, possibly lowered by the fraction of this element that is blocked in some unreactive molecular species. Let  $f$  denote the fraction of the key element already bound in the dust species under consideration, the *degree of condensation*  $f$ . The gas-phase density of the growth species is  $(1 - f) n_{j,\text{gr,max}}$ . Hence we obtain the following equation for the degree of condensation in the molecular cloud

$$\frac{df}{dt} = \frac{1}{\tau_{j,\text{gr}}} f (1 - f), \quad (29)$$

with

$$\frac{1}{\tau_{j,\text{gr}}} = \alpha_j v_{j,\text{th,gr}} \frac{3V_{1,j}}{\langle a \rangle_3} \frac{\epsilon}{v_{j,c}} N_{\text{H}}. \quad (30)$$

Numerically we have

$$\tau_{j,\text{gr}} = 46 \text{ Myr} \times \frac{v_{j,c} A_{j,m}^{\frac{1}{2}}}{A_{j,c}} \left( \frac{\rho_c}{3 \text{ g cm}^{-3}} \right) \left( \frac{3.5 \cdot 10^{-5}}{\epsilon} \right) \left( \frac{103 \text{ cm}^{-3}}{N_{\text{H}}} \right), \quad (31)$$

where  $\tau_{j,\text{gr}}$  is evaluated with characteristic values for the physical variables. The temperature of clouds is assumed to be 10 K, the growth coefficient  $\alpha$  at such low temperatures is assumed to be  $\alpha = 1$ . The characteristic growth time is generally short compared to the lifetime of molecular clouds, except at very low metallicity of the ISM. As an example Fig. 12 shows the growth timescale  $\tau_{j,\text{gr}}$  calculated from our Milky Way model at the solar cycle for the important dust species.

In principle, the average grain radius  $\langle a \rangle_3$  depends on the degree of condensation  $f$  ( $a \propto f^{1/3}$  for compact structures), but we neglect this weak dependence. In this case the equation for  $f$  can immediately be integrated with the result

$$f(t) = \frac{f_0 e^{t/\tau_{j,\text{gr}}}}{1 - f_0 + f_0 e^{t/\tau_{j,\text{gr}}}}. \quad (32)$$

Here  $f_0$  is the initial degree of condensation at  $t = 0$ . For  $t \gg \tau_{j,\text{gr}}$  the degree of condensation approaches  $f = 1$ .

#### 4.2.2. Source term for dust production

Molecular clouds form in the interstellar medium by instabilities, mainly during the compression of ISM material in the snow-plow phase of SN shocks. They disappear within a rather short time if active star formation starts and winds of massive stars and expanding supernova bubbles disperse the clouds. For the average lifetime of molecular clouds we take an observationally and theoretically motivated value of  $\approx 1 \times 10^7$  yrs (Leisawitz et al. 1989; Williams & McKee 1997; Matzner 2002; Krumholz & McKee 2006; Blitz et al. 2007). This value for the lifetime is somewhat shorter than that used in Tielens (1998) in his model of dust growth in clouds, but seems to be more appropriate for the most massive clouds, which contain nearly all of the ISM mass in clouds. The lifetimes of the clouds equals the characteristic timescale  $\tau_{\text{exch}}$  by which matter is exchanged between clouds and the remaining ISM.

At the instant of cloud formation the clouds inherit the dust content of the interstellar medium outside of clouds. The dust content of the matter outside of dense clouds is lower than within clouds since dust destruction processes operate in this material, while in clouds the dust grows by accreting not yet condensed refractory elements. In fact, except if the metallicity of the ISM is very low, the growth timescale is much shorter than the lifetime of the cloud and the condensation of the refractory elements runs into completion before the cloud disappears.

Let the initial degree of condensation of the key element for some dust species be  $f_0$ . If after a period  $t$  a cloud is rapidly dispersed, the degree of condensation in the matter returned to the ISM material outside clouds is equal to the value given by Eq. (32). The effective dust mass return for species  $j$  by a molecular cloud is then

$$R_{j,\text{cloud}} = (f(t) - f_0) X_{j,\text{max}} M_{\text{cloud}}, \quad (33)$$

where

$$X_{j,\text{max}} = \frac{A_j \epsilon}{(1 + 4\epsilon_{\text{He}})v_{j,c}} \quad (34)$$

is the maximum possible mass-fraction of the dust species in the material of the molecular cloud and  $M_{\text{cloud}}$  is the cloud mass. In principle one has to observe that some fraction of the cloud mass is converted into stars and not converted into other phases of the ISM. Since we describe the effect of dust consumption by star formation within the frame of our approximation by a separate term in Eq. (9), this process needs not to be accounted for in Eq. (33).

Equation (33) has to be multiplied by the probability  $P(t)$  that the cloud is destroyed at some instant within the period between  $t$  and  $t + dt$

$$P(t) = \frac{1}{\tau_{\text{exch}}} e^{-t/\tau_{\text{exch}}}, \quad (35)$$

and integrated over  $t$ . Here it is assumed that the cloud destruction occurs at random with a mean lifetime  $\tau_{\text{exch}}$ . Finally, averaging with respect to the mass spectrum of clouds and multiplying with the surface number density of clouds, one obtains for the mass return rate of MC-grown dust per unit time and unit area of the galactic disk

$$G_{j,d} = \frac{1}{\tau_{\text{exch}}} (f_{j,\text{ret}} - f_{j,0}) X_{j,\text{max}} \Sigma_{\text{cloud}}, \quad (36)$$

where  $\Sigma_{\text{cloud}}$  is the surface mass density of clouds and the average degree of condensation on cloud dispersal is

$$f_{j,\text{ret}} = \frac{1}{\tau_{j,\text{exch}}} \int_0^\infty dt e^{-t/\tau_{j,\text{exch}}} \frac{f_{j,0} e^{t/\tau_{j,\text{gr}}}}{1 - f_{j,0} + f_{j,0} e^{t/\tau_{j,\text{gr}}}}. \quad (37)$$

The quantity  $G_{j,d}$  is the gain term that has to be used in Eq. (9) for the evolution of the MC-grown dust component  $j$ .

In principle the evaluation of this term requires to consider a multiphase ISM where molecular clouds form one of the components. Since we wish to consider the simpler model of a one-phase ISM we have to cast Eq. (36) to an appropriate form for this case. In terms of the mass fraction of clouds in the ISM  $X_{\text{cloud}} = \Sigma_{\text{cloud}}/\Sigma_{\text{ISM}}$  we have

$$G_{j,d} = \frac{X_{\text{cloud}}}{\tau_{\text{exch}}} (f_{j,\text{ret}} \Sigma_{j,d,\text{max}} - \tilde{X}_{j,d} \Sigma_{\text{ISM}}),$$

where

$$\Sigma_{j,d,\text{max}} = \frac{A_j}{v_{i,j} A_i} \Sigma_i \quad (38)$$

is the maximum possible surface density of dust of kind  $j$  if all material from the ISM that can be condensed into this dust species is really condensed, and  $\tilde{X}_{j,d}$  is the mass fraction of dust of kind  $j$  in that part of the ISM that is not in clouds.  $\Sigma_i$  is the surface mass density of the key element for species  $j$  in the ISM. For the average mass-fraction of dust in the total ISM we have

$$X_{j,d} = \tilde{X}_{j,d} (1 - X_{\text{cloud}}) + f_{j,\text{ret}} X_{j,d,\text{max}} X_{\text{cloud}}, \quad (39)$$

which yields

$$\tilde{X}_{j,d} \Sigma_{\text{ISM}} = \frac{1}{1 - X_{\text{cloud}}} \Sigma_{j,d} - \frac{X_{\text{cloud}}}{1 - X_{\text{cloud}}} f_{j,\text{ret}} \Sigma_{j,d,\text{max}}.$$

It follows

$$G_{j,d} = \frac{X_{\text{cloud}}}{\tau_{\text{exch}} (1 - X_{\text{cloud}})} \left[ f_{j,\text{ret}} \Sigma_{j,d,\text{max}} - \Sigma_{j,d} \right]. \quad (40)$$

We define the effective exchange time

$$\tau_{\text{exch,eff}} = \tau_{\text{exch}} \frac{1 - X_{\text{cloud}}}{X_{\text{cloud}}}. \quad (41)$$

This is much longer than  $\tau_{\text{exch}}$  since  $X_{\text{cloud}} \ll 1$  and reflects the fact that it requires many timescales  $\tau_{\text{exch}}$  to cycle all ISM material through clouds where it is laden with fresh dust. Our final result for the dust production term is

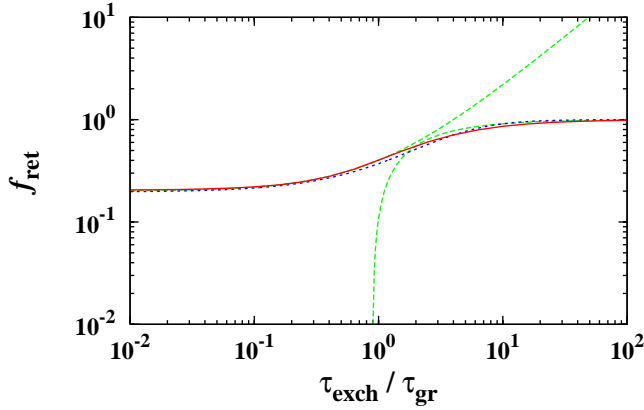
$$G_{j,d} = \frac{1}{\tau_{\text{exch,eff}}} \left[ f_{j,\text{ret}} \Sigma_{j,d,\text{max}} - \Sigma_{j,d} \right]. \quad (42)$$

This is the appropriate dust production term for MC-grown dust in the approximation of a one-phase ISM model. In this model the mass-fraction  $X_{\text{cloud}}$  of the ISM in clouds is a free parameter which does not follow from the model calculation but has to be taken from observations. We will use a value of  $X_{\text{cloud}} = 0.2$  (cf. Tielens 2005), which is appropriate for the ISM at the solar cycle.

#### 4.2.3. Limit cases

The degree of condensation  $f_{j,\text{ret}}$  in the material returned from clouds at the time of their dispersal depends essentially on the ratio of the growth timescale  $\tau_{\text{gr}}$  to the average cloud lifetime  $\tau_{\text{exch}}$ . If  $\tau_{\text{gr}} \gg \tau_{\text{exch}}$  (slow growth at low metallicities) one expects that only small amounts of dust are added to the initial dust content, in the opposite case (rapid growth at normal metallicities) one expects complete condensation in the returned material. This can be confirmed by calculating the lowest order terms of a series expansion of the integral in Eq. (37) for the two limiting cases.





**Fig. 13.** Approximation for the variation of the degree of condensation  $f_{\text{ret}}$  with  $\tau_{\text{gr}}/\tau_{\text{exch}}$  for  $f_0 = 0.3$ . The full line shows the result of a numerical evaluation of the integral (37), the dashed lines the two limit cases Eqs. (43) and (44), and the dotted line the approximation (45)

For slow growth ( $\tau_{\text{gr}} \gg \tau_{\text{exch}}$ ) one introduces  $t/\tau_{\text{exch}}$  as integration variable, expands  $\exp[(\tau_{\text{exch}}/\tau_{\text{gr}})t]$  in a series, and integrates term-by-term. The result is in the linear approximation

$$f_{j,\text{ret}} \approx f_0 \left( 1 + \frac{\tau_{\text{exch}}}{\tau_{\text{gr}}} \right). \quad (43)$$

If this is inserted into Eq. (33) one recognizes that  $\tau_{\text{exch}}$  cancels out and, thus, the amount of dust produced during the residence time of ISM material in the cloud phase is determined by the details of the growth process.

For rapid growth ( $\tau_{\text{exch}} \gg \tau_{\text{gr}}$ ) one introduces  $t/\tau_{\text{gr}}$  as integration variable, expands  $\exp[(\tau_{\text{gr}}/\tau_{\text{exch}})t]$  in a series, and integrates term-by-term. The result is in the linear approximation

$$f_{j,\text{ret}} \approx 1 + \frac{1 - f_0}{f_0} \ln(1 - f_0) \frac{\tau_{\text{gr}}}{\tau_{\text{exch}}} \quad (44)$$

(note that  $\ln(1 - f_0) < 0$ ). If this is inserted into Eq. (33) one finds that the dust production by the clouds is nearly independent of the details of the growth process within the clouds and is (almost) exclusively determined by the cycling frequency of ISM material between the clouds and the other phases of the ISM. The composition of the dust, of course, is also in this case determined by the details of growth processes.

The variation of  $f_{j,\text{ret}}$  with  $\tau_{\text{gr}}/\tau_{\text{exch}}$  in both limit cases for a value of  $f_0 = 0.3$  are shown in Fig. 13 as dashed lines together with the result of a numerical evaluation of the integral (37), that is shown as full line. A rather accurate analytic fit formula for the full range of  $\tau_{\text{gr}}/\tau_{\text{exch}}$  values is

$$f_{j,\text{ret}} = \left( \frac{1}{f_{j,0}^2 (1 + (\tau_{\text{exch}}/\tau_{\text{gr}}))^2} + 1 \right)^{-1/2}. \quad (45)$$

This approximation is shown in Fig. 13 as dotted line. The results for other values of  $f_0$  are similar. Only for very small  $f_0$  the approximation becomes somewhat worse in the transition region  $\tau_{\text{gr}}/\tau_{\text{exch}} \approx 1$ , but for bigger  $f_0$  it becomes even better. For the purpose of model calculations it suffices to use the approximation (45).

### 4.3. The individual dust species

Evaluation of the source term Eq. (42) for dust requires to calculate the growth time scale  $\tau_{j,\text{gr}}$ , given by Eq. (30),  $X_{j,\text{max}}$  given by Eq. (34), and the degree of condensation  $f_{j,\text{ret}}$  in the returned material, which we calculate from the approximation (45), for all dust species  $j$  which are formed by growth in molecular clouds.

The constants required for calculating these quantities are given in Table 5. The growth coefficient is assumed to be  $\alpha = 1$  for all cases since at the low temperatures in dense molecular clouds of about 10 K even the weak attractive van der Waals forces lead to adsorption; the basic theory for this is discussed, e.g., in Hollenbach & Salpeter (1970), and Watson (1975).

For calculating the average  $\langle a \rangle_3$  we use in all cases the approximation Eq. (28) following from a MRN-size distribution (Mathis et al. 1977). This is only a crude approximation, but without attempting to calculate grain size distributions it is hardly possible to fix this quantity with better accuracy.

The initial value  $f_{j,0}$  for calculating  $f_{j,\text{ret}}$  is given by the degree of condensation in that part of the ISM matter which is not in clouds, i.e., one has

$$f_{j,0} = \frac{\tilde{X}_{j,d}}{X_{j,\text{max}}}. \quad (46)$$

Using this and Eq. (45) in Eq. (39) yields in principle a non-linear equation that has to be solved for  $f_{j,0}$ . For most purposes it suffices to replace Eq. (46) by the approximation  $f_{j,0} \approx X_{j,d}/X_{j,\text{max}}$  since the difference between  $\tilde{X}_{j,d}$  and  $X_{j,d}$  is not very big.

#### 4.3.1. Silicates

The silicate dust in the ISM accounts for about one half of the total dust mass (e.g. Dwek 2005), but its composition is still a matter of debate. Studies of silicate composition based on interstellar depletions, modelling of extinction curve, and in situ measurements of dust in the local ISM give quite different results, although they all agree on olivine ( $[\text{Mg}_x\text{Fe}_{1-x}]_2\text{SiO}_4$  with  $0 < x < 1$ ) and pyroxene ( $\text{Mg}_x\text{Fe}_{1-x}\text{SiO}_3$  with  $0 < x < 1$ ) as major candidates for ISM silicates. A number of studies of depletions of Mg, Fe, Si and O atoms in the interstellar gas phase came to the conclusion that observed depletions indicate an olivine-type stoichiometry of dust in the diffuse ISM (Savage & Sembach 1996, Jones 2000). In a recent attempt to fit the silicate features of the interstellar extinction curve Min et al. (2007) found that the composition of the ISM silicates is consistent with a Mg-rich mixture of olivine and pyroxene with a bigger contribution from pyroxene than from olivine. Fitting of the 9 and 18  $\mu\text{m}$  features of the extinction curve shows that, while the 9  $\mu\text{m}$  feature can be fitted well by olivine dust, the position and peak strength of 18  $\mu\text{m}$  feature is fitted much better with a pyroxene-type stoichiometry (Demyk 1999).

An olivine-pyroxene mixture with a contribution of more pyroxene than olivine is therefore chosen for modelling the ISM silicates in the present paper. As a first approximation we adopt a fixed silicate composition to study silicate dust production by dust growth in molecular clouds. Modelling of a variable silicate composition, depending on local growth conditions, is a challenging problem to be considered in future papers. Let  $f_{\text{ol}}$  be the (fixed) fraction of the silicate dust that has olivine stoichiometry; the fraction  $1 - f_{\text{ol}}$  then has pyroxene stoichiometry. Assuming the same Mg fraction  $x$  for both olivine and pyroxene in our model, two parameters determine the silicate properties:  $f_{\text{ol}}$  and  $x$ .



The total efficiency of dust production by molecular clouds does not show a significant dependence on the choice of the parameters  $f_{ol}$  and  $x$ . Variations of the Mg-fraction  $x$  change the total dust mass on the level of 10% at most, but define the silicate-to-iron dust mass ratio. This is due to the fact, that for the Mg-rich mixtures that are considered here, Mg is the critical growth species. With decreasing  $x$ , less Mg is needed for silicate dust growth, but the total silicate mass increases due to a bigger contribution from the Fe-bearing component while at the same time less Fe remains for growth of solid iron. We fix the Mg fraction  $x$  to a value of  $x = 0.8$  by fitting the present-day silicate-to-carbon dust mass ratio of the model to its observed value of 0.6, inferred from observations of the infrared emission from the Diffuse Infrared Background Experiment (Dwek et al. 1997).

The olivine fraction  $f_{ol}$  is chosen such as to reproduce the observed Mg/Si ratio in dust using the simple relation for a given olivine-pyroxene mixture:

$$f_{ol} = \frac{A_{Mg}}{xA_{Si}} - 1. \quad (47)$$

Here  $A_{Mg}$  and  $A_{Si}$  are observed abundances for the elements Si and Mg bound in dust (in particles per million hydrogen atoms, ppm). The ratio  $A_{Mg}/A_{Si}$  equals 1.06 or 1.07 for dust in the diffuse ISM, as given by Dwek (2005) or Whittet (2003), respectively, which results in a value of  $f_{ol} = 0.32$ . Although the  $A_{Mg}/A_{Si}$  ratio obviously varies in different ISM phases, we use average dust abundances from the diffuse medium, since this constitutes a significant fraction of the total ISM mass, and only little is known about the very cold dust in molecular clouds. Test calculations for different  $A_{Mg}/A_{Si}$  ratios available from diffuse ISM studies showed no strong influence on dust masses, resulting in 4% change of total dust mass with 10% decrease of  $A_{Mg}/A_{Si}$  ratio.

For given silicate composition, the growth species used to calculate the growth timescale, Eq. (30), is determined by the abundance of the least abundant species available for dust growth. This is either Si or Mg and we chose in Eq. (30)

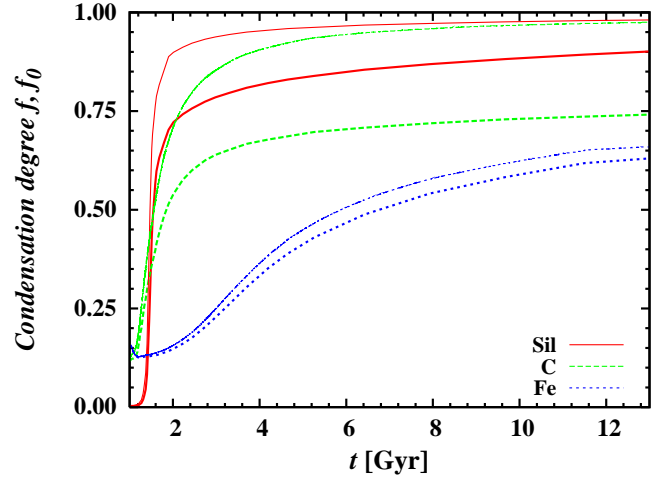
$$\epsilon = \begin{cases} \frac{\Sigma_{Mg}}{24\Sigma_H} & \text{for } \frac{\epsilon_{Mg}}{\nu_{Mg,c}} < \frac{\epsilon_{Si}}{\nu_{Si,c}} \\ \frac{\Sigma_{Si}}{28\Sigma_H} & \text{for } \frac{\epsilon_{Mg}}{\nu_{Mg,c}} > \frac{\epsilon_{Si}}{\nu_{Si,c}} \end{cases}, \quad (48)$$

where  $\nu_{Si,c} = 1$ ,  $\nu_{Mg,c} = 1.06$ .

#### 4.3.2. Carbon dust

The formula unit is the C atom, i.e., one has  $\nu_{j,c} = 1$ . It is assumed that C is present in the gas phase in molecular clouds predominantly as free atoms or in a number of molecules bearing one C atom only and that these serve as growth species. Some fraction  $f_{CO}$  of the carbon is blocked in the CO molecule and is not available for carbon growth. The precise fraction cannot be fixed without calculating models for the chemistry of the molecular clouds. Observations indicate a CO abundance in molecular clouds of 20% ... 40% of the C abundance (e.g. Irvine et al. 1987; van Dishoek et al. 1993; van Dishoek & Blake 1998). In the calculation we consider the two cases  $\xi_{CO} = 0.2$  and  $\xi_{CO} = 0.4$ . The carbon abundance  $\epsilon$  in Eqs. (30) and (34) is calculated as

$$\epsilon = (1 - \xi_{CO}) \frac{\Sigma_C - \Sigma_{C,sic}}{12\Sigma_H}, \quad (49)$$



**Fig. 14.** Growth of dust in molecular clouds at the solar cycle. Thick lines show  $f$ , the average degree of condensation of the key elements into dust for the dust species shown at the instant when the molecular clouds are dispersed and their material is mixed with the other phases of the ISM. Thin lines show  $f_0$ , the corresponding degree of condensation at the formation time of clouds. One always has  $f_0 < f$  since dust grains grow in molecular clouds and are partially destroyed again in the ISM outside of clouds until they enter the next cloud. Growth of iron dust in clouds starts with a significant time delay because of delayed iron production by SN Ia events. The calculation is for  $\xi_{CO} = 0.2$ ; the result for  $\xi_{CO} = 0.4$  is not shown because the corresponding curves are almost the same.

where  $\Sigma_{C,sic}$  is the surface density of C bound in silicon carbide dust

$$\Sigma_{C,sic} = \frac{12}{40} \Sigma_{sic}. \quad (50)$$

#### 4.3.3. Iron dust

The formula unit is the Fe atom, i.e., one has  $\nu_{j,c} = 1$ . It is assumed that Fe is present in the gas phase as free atoms, which are the growth species in this case. The iron abundance  $\epsilon$  in Eqs. (30) and (34) is calculated as

$$\epsilon = \frac{\Sigma_{Fe} - \Sigma_{Fe,sil}}{56\Sigma_H}, \quad (51)$$

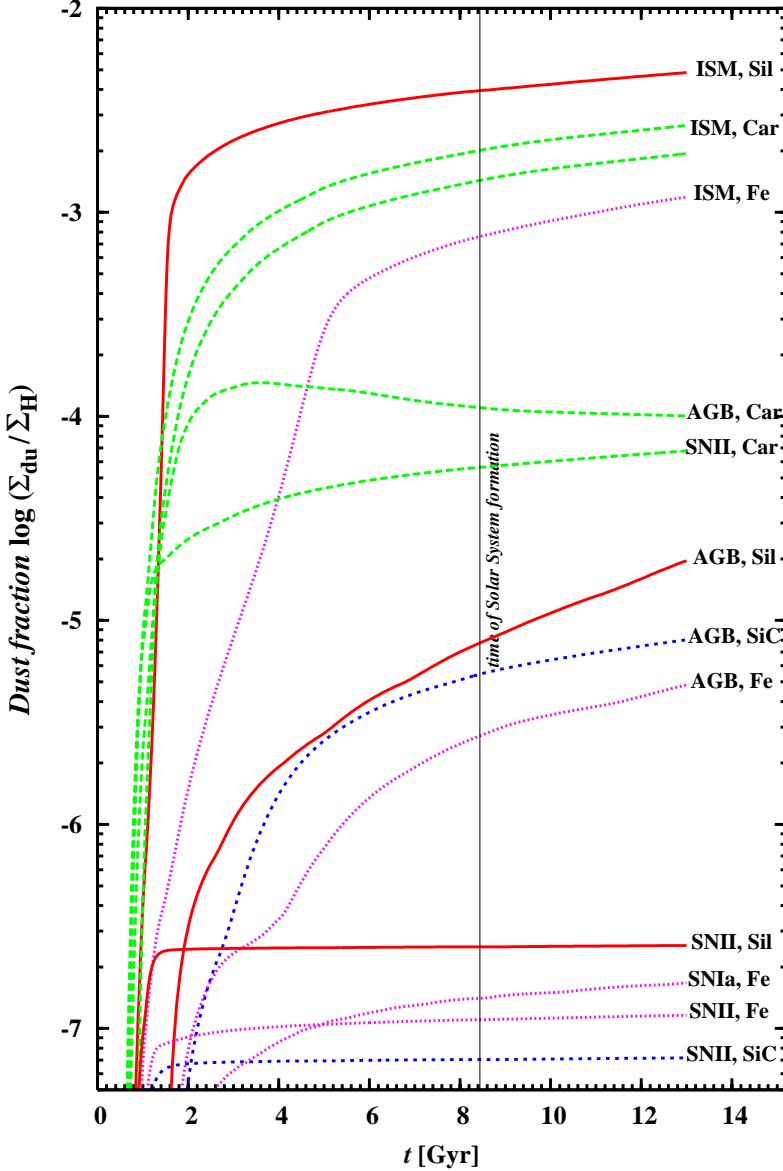
where  $\Sigma_{Fe,sil}$  is the surface density of Fe bound in silicate dust species.

## 5. Results of the evolution model for the solar cycle

### 5.1. Evolution of MC-grown dust

The model for the dust evolution considers silicate dust, carbon dust, and iron dust as species that grow in dense molecular clouds. The corresponding growth timescales  $\tau_{gr}$  calculated from our Milky Way model at the solar cycle are shown in Fig. 12.

During the first Gyr of evolution of the galactic disk the metallicity at the solar cycle is low ( $[Fe/H] \lesssim -2$ , cf. Fig. 3) and the characteristic growth timescale of dust in clouds exceeds the average lifetime of dense molecular clouds of about 10 Myr assumed in our model. Only small amounts of dust are added to the dust content of the interstellar matter during its cycling through



**Fig. 15.** Evolution of the dust mass fraction in the interstellar medium of the main interstellar dust components and of the stardust species at the solar cycle. The dust grown in molecular clouds dominates the total dust mass of the interstellar medium. For carbon dust two results are shown corresponding to an assumed fraction of 0.2 resp. 0.4 of the carbon in molecular clouds blocked in the CO molecule. The dust condensed in stellar ejecta (AGB stars, SNe) has an only small abundance in the ISM. The condensation efficiencies of dust in supernovae used for the model calculation are given in Tab. 5.

clouds. This can be seen in Fig. 14 that shows the evolution of the initial value  $f_{j,0}$  of the degree of condensation of the key elements into dust, defined by Eq. (46), for each of the dust species  $j$ , and the average final degrees of condensation  $f_j$ , calculated according to Eq. (45) for the same species, if the clouds are finally dissolved. Both quantities,  $f_{j,0}$  and  $f_j$ , are calculated during the course of our model calculation for the evolution of the Milky Way at the solar cycle. During the first about one Gyr the degree of condensation of refractory elements into dust increases only marginally by dust growth in molecular clouds. Therefore, the dust production in the Milky Way is almost completely determined by dust condensation in the ejecta of stars, and the dust content of the ISM is determined during this transient phase by dust injection from stars into the ISM and by dust destruction in the warm phase of the interstellar medium. Obviously the development would be considerably different if one has a strong starburst at early times and metallicity becomes already high before the first AGB stars appear, but this seems not to have happened in the case of our Milky Way.

Once the metallicity of the ISM has grown to a level of about  $[\text{Fe}/\text{H}] = -2$  some dust starts to condense during the lifetime of

molecular clouds and their dust content at the instant of their dissolution somewhat exceeds their initial dust content. From this point on molecular clouds start to contribute to dust production in the galaxy.

If the metallicity has climbed after more than 2 Gyrs to a level of about  $[\text{Fe}/\text{H}] = -1$ , the degrees of condensation into dust  $f_j$  at cloud dispersal are much higher than the degrees of condensation into dust  $f_{j,0}$  at cloud formation; in fact, dust growth runs almost into completion during the lifetime of the clouds. During each cycling step of interstellar matter through clouds the matter is laden with fresh dust and this dust is mixed into the general ISM at cloud dispersal. The dust content of the ISM then is essentially determined by the equilibrium between dust growth in clouds and dust destruction in the warm phase of the interstellar medium.

The degree of condensation  $f$  of carbon into carbon dust does not approach unity (see Fig. 14), since it is assumed that 20 to 40% of the carbon in molecular clouds forms CO and then is no more available for dust condensation.

The iron dust abundance evolves somewhat different from that of the silicate and carbon dust. The main reason is that most

of the Fe is produced in SN Ia explosions and these turn on rather late due to the long lifetime of their low mass precursor stars. Additionally we assumed in our model that SN Ia explosions do not start until the metallicity of the precursor stars has risen to  $[\text{Fe}/\text{H}] \gtrsim -1$  (see Sect. 2.1.5). A second reason is that in our model for dust growth it is assumed that the silicates grown in clouds contain a certain fraction of iron and the small fraction of iron initially produced by supernovae is then almost completely consumed by the growth of silicates with some iron content. This will somewhat change if the iron content of the silicates is not fixed, as in our present calculation, but will be determined from growth kinetics.

## 5.2. Evolution of dust abundances

Figure 15 shows the evolution of the various dust components during the 13 Gyrs of evolution of the galactic disk. The dust components with index ‘ISM’ are the isotopically normal grains grown in the interstellar medium. Surviving grains from stellar sources are characterized by an index ‘AGB’ or ‘SN’ if they are from AGB-stars or from supernova ejecta, respectively.

The results depend on the efficiency of dust production by stars, dust condensation in molecular clouds, and dust destruction rates in the interstellar medium. The dust production by low and intermediate mass stars on the AGB is determined from the table of Ferrarotti & Gail (2006) and the dust destruction rate from Jones et al. (1996). They are probably not too far from reality. The dust production efficiencies of massive stars are unknown. One has, however, one piece of information: the abundance ratios of the presolar dust grains from AGB stars and SNe. We have varied the supernova dust production efficiencies  $\eta$  in Eqs. (16) ... (19) until the observed abundance ratios for silicate, carbon, and SiC dust from AGB and SNe sources is reproduced. Details are described in Sect. 5.3, the resulting efficiencies are listed in Table 5. These efficiencies are very low, probably since they account also for a number of destruction effects that prevent dust formed in SNe from escaping into the general ISM.

The dust population of the ISM in this model is dominated by dust grown in molecular clouds except for the very earliest times, where stardust dominates. The model shows that presolar dust grains with their isotopic anomalies revealing the origin of these grains are always a minor component of the interstellar dust. Most of the dust in the ISM has collected nearly all of its material from the interstellar gas phase and is isotopically inconspicuous. If new stars are formed from the ISM containing such a dust mixture, the dust in their protoplanetary accretion disks contains an only tiny fraction of presolar dust grains with isotopic anomalies. This fits well with the recent findings obtained with the nano-SIMS investigations of Interplanetary Dust Grains (IDPs) by Messenger et al. (2003), which show that nearly all of the silicate grains from cometary nuclei, which should be dominated by interstellar grains, are isotopically normal<sup>5</sup>

The population of stardust grains is dominated by grains from AGB stars because of the low efficiency of SN dust production. In our model the AGB dust is dominated by carbon dust; silicate dust and SiC dust is much less abundant. In meteorites presolar carbon dust in the state of graphite is the least abundant of these three components (cf. Nguyen et al. 2007). The discrepancy is certainly due (i) to the different survival properties of different kinds of dust material in the Solar System and the

**Table 6.** SN presolar dust fractions and corresponding derived efficiencies of dust production.

Dust species	Fraction of SN grains	$\eta_j$
Silicates	0.01	0.00015
	0.03	0.00035
	0.05	0.0005
Carbon	0.1	0.04
	0.3	0.15
	0.5	0.20
SiC	0.01	0.0003

parent bodies of the meteorites, and (ii) the methods of laboratory investigations applied for different dust grains. This disables presently a comparison between abundances of different presolar species predicted by the model and observed in meteorites.

One outstanding feature of the abundance evolution of presolar dust grains is the rather late appearance of silicate and SiC as compared to carbon grains. This reflects the fact that AGB stars synthesize the carbon required for soot formation from He and have not to rely on external sources of heavy elements. Contrary to this, the Si bearing dust components cannot be formed until sufficient Si is synthesized in supernova explosions and returned to the ISM from which subsequent stellar generations inherit the Si required for formation of Si-bearing species. This needs some time and additionally the precursor stars of the main sources of Si-bearing dust, the AGB stars, are rather long lived low-mass stars (cf. Fig. 10). Presolar silicate dust grains in the ISM where a rather new phenomenon at the instant of Solar System formation.

The low abundance of silicate stardust may also provide an explanation for the lack of crystalline silicate dust in the ISM though a lot of crystalline dust is injected to the interstellar medium by outflows from AGB stars. Even if there would be no amorphization processes with energetic electrons and ions (cf. Demyk et al. 2004; Jäger et al. 2003), crystalline silicate dust ( $\leq 20\%$  of the silicate dust injected by AGB stars) would be too rare compared to amorphous ISM dust to be observable by its absorption features.

## 5.3. Efficiency of supernova dust production

The dust mass produced in the ejecta of supernovae is not known. Observations indicate that only small amounts of dust condense and that only part of all SNe form dust. With the kind of model for dust evolution in the ISM we have developed, one can try to determine for some dust species an estimate of the efficiency of dust production by supernovae. This can be done by comparing the abundance ratios of supernova dust and AGB dust resulting from the model calculation with real observed abundance ratios of presolar dust grains with SN and AGB origin in meteorites. Only silicate, carbon, and SiC dust are presently suited for this, because only for these dust species the required data for presolar dust grains are available. Iron dust has not yet been detected as presolar dust so far and it is unclear whether it really exists.

Such a comparison depends on some assumptions. The first one is that the production rate of dust by AGB stars is known with significantly better accuracy than the dust production rate of supernovae. The second basic assumption of a comparison between these kinds of data is that the fraction of the dust destroyed between the instant of its incorporation into the just forming Solar System and the instant of laboratory investigation of presolar

<sup>5</sup> It is a little bit puzzling that the STARDUST particles analyzed so far seem to be mainly material from the Solar System (see Zolensky et al. 2006; McKeegan et al. 2006)

lar dust grains does not depend on the kind of stellar sources where the dust has formed, but only on its chemical composition. One has to assume, in other words, that the basic properties of AGB and SN dust with the same composition, its size spectrum, its resilience against oxidation and treatment by strong acids, are the same.

### 5.3.1. Silicon carbide

The observed abundance ratio of X-type SiC grains and ‘main-stream’ SiC grains in the presolar dust population isolated from meteorites is close to 0.01 (Hoppe et al. 2000). Fitting the efficiency  $\eta_{\text{SiC,SNII}}$  in Eq. (18) such that the calculated abundance ratio for SiC from supernovae of type II and AGB stars agrees with the observed abundance ratio yields  $\eta_{\text{SiC,SNII}} = 5 \times 10^{-4}$ . This ratio seems surprisingly low, but already the low abundance of X-type SiC grains shows that the efficiency of SiC dust formation in supernovae is low. The efficiency  $\eta_{\text{SiC,SNII}}$  of SiC dust condensation in supernova determined in this way is used for the final model calculation and is that given in Table 5.

The abundance ratio for the SiC grains refers to grain abundances observed after isolating the grains from the meteorite matrix by a rather brutal treatment with oxidizing agencies and by strong acids (cf. Amari et al. 1994), but it has been argued by Amari et al. (1994, 1995) that at most a small fraction of the grain material is lost during this procedure. On the other hand, the size distribution of SiC grains in Murchison meteorite found by Daulton et al. (2003) shows a lack of grains smaller than  $0.5 \mu\text{m}$  diameter that dominate in circumstellar dust shells (e.g. Jura 1997), i.e., the small grains are lost already in the ISM or in the Solar System. If there should be severe systematic differences in the mass fraction of sub-micron sized grains in the size distributions of SiC grains of SN and AGB origin, the abundance ratio derived from isolated SiC grains may be severely misleading, but presently we have no better data.

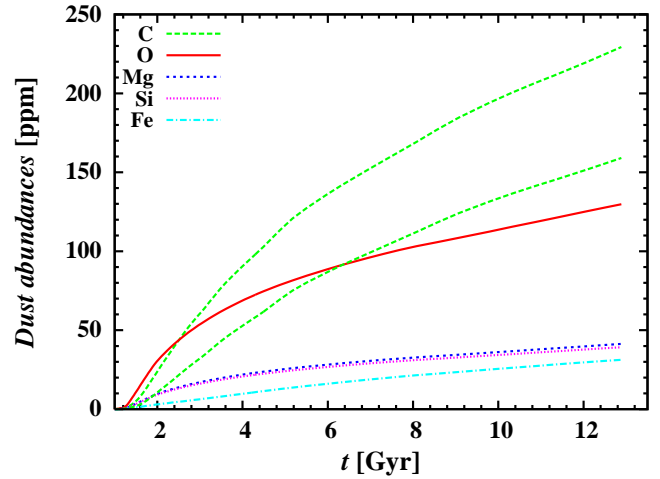
### 5.3.2. Silicate dust

The number of silicate grains from stellar sources detected in meteorites and interplanetary dust particles is small up to now (Nguyen et al. 2007; Messenger et al. 2005). Besides the about some 100 silicate grains with isotopic anomalies attributable to an origin from AGB stars only a single grain has been detected up to now with isotopic characteristics pointing unambiguously to a SN origin (Messenger et al. 2005). A few more have been detected that are likely also of SN origin (cf. Vollmer et al. 2007). The small numbers do not allow to pin down the abundance ratio of silicate dust from the two possible sources with any reliability, but as a working hypothesis we assume an abundance ratio of 3%. Then we can determine an efficiency of silicate dust formation in supernovae of  $\eta_{\text{sil,SNII}} = 3.5 \times 10^{-4}$ . This is the value given in Table 5. The efficiencies for a somewhat smaller and bigger abundance ratio are shown for comparison in Table 6.

Contrary to the case of SiC the silicate grains are detected by scanning technics from material that has not been prepared by chemical treatment. There is therefore no problem to be expected in the sense that part of the grain population is already destroyed by preparation methods before the particles are investigated.

### 5.3.3. Carbon dust

The abundance of presolar graphites from supernovae is highly uncertain. Chemically separated graphite fractions were further



**Fig. 16.** Evolution of abundances in dust per million of hydrogen atoms of the main dust-forming elements as predicted by the model calculation. For carbon two lines are shown. The upper one is for the case that a fraction of  $\xi_{\text{CO}} = 0.2$  of the carbon is bound in the inactive molecule CO, the lower one for the case  $\xi_{\text{CO}} = 0.4$ .

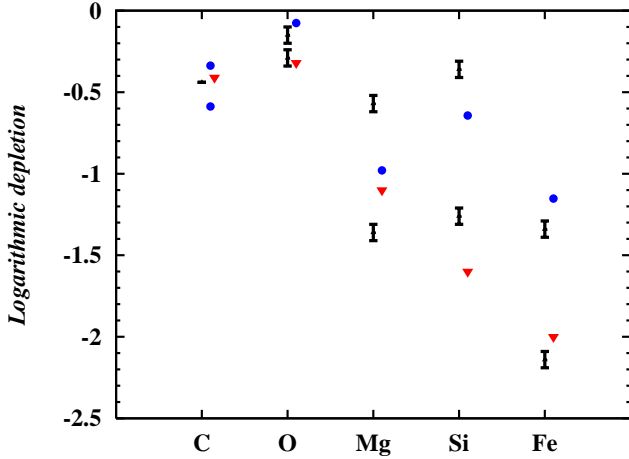
subdivided into low density separates KE1 and high-density separates KFA1, KFB1 and KFC1 (Amari et al. 1994). While many – though not all – high density graphites seem to have an AGB star origin (Croat et al., 2005), low density graphites are ascribed to supernovae (Hoppe et al. 1995, Amari et al. 1995; Travaglio et al. 1999), particularly inferred from isotope data of the low density fraction KE3 (Amari et al. 1995b) which is the coarse grained ( $> 2 \mu\text{m}$ ) subgroup making up 70% of KE1.

If all low density graphites are from supernovae, this would correspond to a relative abundance of 67% (by weight). However, there are significant uncertainties which fractions of the various density separates do indeed correspond to a specific supernova or AGB star signature, so we adopt here an abundance of  $50 \pm 30 \%$  (Hoppe, pers. comm.) and calculate 3 different cases for 10%, 30% and 50% of all graphites coming from supernovae. For the model results shown in the figures we assumed a mass-fraction of 30%. From this one derives an efficiency of carbon dust formation in supernovae of  $\eta_{\text{sil,SNII}} = 0.15$ . This is the value given in Table 5. This efficiency is much higher than in the two preceding cases and would mean that in SN are mainly sources of carbon dust. Efficiencies for a smaller (10%) and bigger (50%) abundance ratio are shown in Table 6 for comparison.

Presolar graphite grains have mainly size  $\geq 1 \mu\text{m}$  (e.g. Zinner 1997) while for carbon dust grains in circumstellar dust shells around AGB stars one knows that they have sizes  $\leq 0.1 \mu\text{m}$ . Only the small fraction of grains from a large-size-tail of the size distribution are found in the separates investigated in the laboratory. If the graphite grains formed in SN ejecta should have systematically bigger sizes than that formed in AGB-star outflows (there is however no indication for this), the supernova graphite dust fraction found in the separates would overestimate the true abundance of graphite grains from supernovae and our estimated efficiency  $\eta_{\text{sil,SNII}}$  would be too high.

On the other hand, a much higher condensation efficiency of carbon dust seems not unlikely since then only the carbon atoms in the carbon layer have to condense into dust particles and no complicated mixing processes of the supernova ejecta are required as for the other dust species.





**Fig. 17.** Predicted average depletions of main dust forming elements at present time are shown with filled circles. Upper and lower points for depletions for carbon calculated with CO mass fraction 0.4 and 0.2 correspondingly. Upper and lower error bars represent observed depletions in warm and cold diffuse clouds from Welty et al. (1999) for C, Si, Fe and Cartledge et al. (2006) for O and Mg. Filled triangles marks the average depletions in diffuse clouds (see Whittet 2003 and references therein).

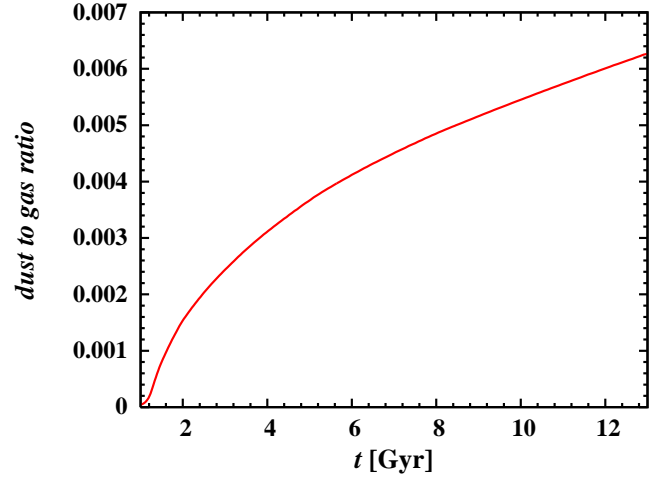
#### 5.3.4. Need for dust accretion in the ISM

The low efficiency of dust production by supernovae indicated by the rather low abundance of stardust of SN origin compared to stardust from AGB stars means that the supernovae cannot contribute substantially to dust in the ISM, contrary to what is frequently assumed. Therefore it is unavoidable that most of the dust mass observed to exist in the ISM is formed in the ISM itself and not in stars. This has consequences for the dust production in young galaxies with low metallicity, where only supernovae can be sources for stardust. The high dust abundances observed in some high-redshift galaxies can, according to our results, not result from the first generation of SNe but requires already additional accretion processes of heavy elements in interstellar clouds. This kind of dust evolution in young starburst galaxies will be treated in a separate paper.

#### 5.4. Depletion of elements

Fig. 16 shows our model results for the abundance evolution of the main dust forming elements. Since we assumed a fixed composition of ISM silicates, the ratio between Mg, Si, and O does not change during evolution, but this is not the case for Fe, which is consumed both by silicate and iron dust production. In the figure two lines are shown for carbon, corresponding to two different assumed fractions  $\xi_{\text{CO}}$  of the carbon in molecular clouds tied up in the inactive CO molecule. The upper one corresponds to  $\xi_{\text{CO}} = 0.2$ , the lower one to  $\xi_{\text{CO}} = 0.4$ , bracketing typical observed values (e.g. van Dishoeck & Blake 1998). A higher value of  $\xi_{\text{CO}}$  means that less carbon is available for dust formation.

The observed gas phase abundances of elements in diffuse interstellar clouds indicates various degrees of depletions of many of the dust forming elements relative to their solar abundances. This is explained as resulting from their condensation in interstellar dust. The amount of the dust forming elements locked up in interstellar dust (this is what is shown in Fig. 16), however, cannot reliably be derived from observations. The stan-



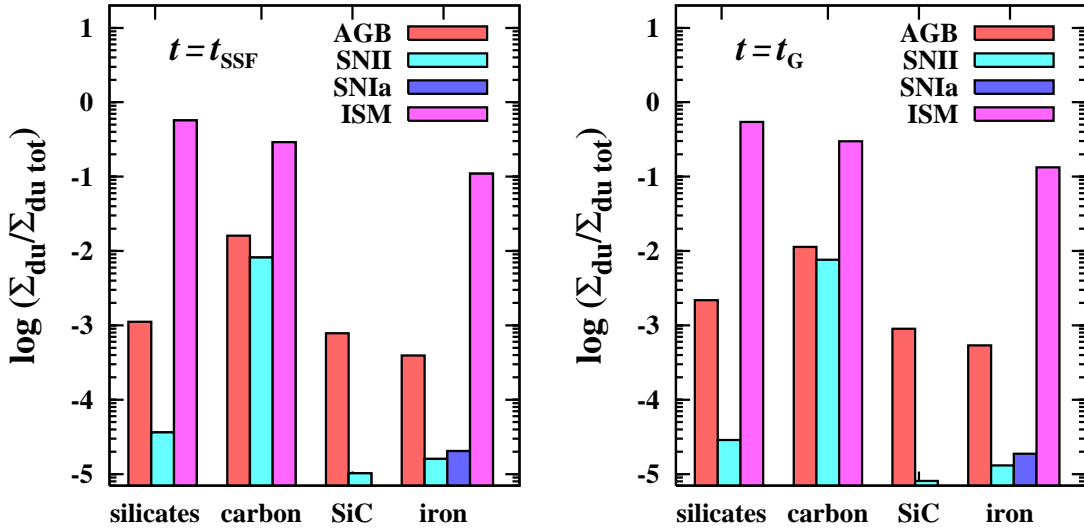
**Fig. 18.** Evolution of the dust-to-gas ratio at the solar cycle as predicted by the model calculation.

dard procedure is to determine instead gas phase abundances of the elements and subtract these from some kind of ‘standard’ cosmic element abundances in order to determine how much of each element is condensed into interstellar dust (cf. Sembach & Savage 1996 for a review). However, to draw conclusions about the dust composition from observed depletion patterns one needs to make a decision of what set of abundances is used as the reference abundances for the elements. Frequently Solar System abundances, or abundances of nearby F & G stars or of B stars are adopted (cf. Tables 2 and 3), resulting in different dust compositions.

A modelling of the chemical evolution of the Galaxy including dust allows a study of the evolution of the depletion of the gas abundances by dust condensation and a comparison of the model with present observed data, since gas and dust abundances are known from calculations. However, a one phase ISM model reflects properties of the dust averaged over the different ISM phases, therefore only a qualitative comparison of depletions is possible. One should notice that observed depletions are restricted to diffuse clouds, while molecular clouds are too opaque to be studied in absorption lines.

Our predicted averaged depletions, at present time and at the solar cycle in the ISM, for the 5 main dust forming elements under consideration (C, O, Mg, Si, and Fe) are shown in Fig. 17. For comparison, observed depletions in warm and cold diffuse clouds from Welty et al. (1999) and Cartledge et al. (2006), and average depletions in diffuse clouds (see Whittet 2003) also are shown in the figure. The model calculation reasonably reproduces the observed values, except for a somewhat low calculated degree of depletion of Fe.

The degree of depletion of iron cannot be increased by assigning a much longer destruction timescale  $\tau_{j,\text{SNR}}$  for iron dust. A model calculation shows that this does not significantly increase the depletion because the lifetime of dust grains is in any case limited by the timescale of dust consumption by star formation, which is about 2.3 Gyr and hence already not really big compared to the lifetime against destruction by shocks. Also a higher than assumed stability of Fe-bearing silicate does not help, since then a higher than observed depletion of Si is to be expected. The main reason for the low degree of depletion in the model seems to be that the fraction of Fe in the gas phase is not completely determined by the destruction of Fe-bearing grains by shocks in the warm phase but to a significant extent



**Fig. 19.** Composition of the interstellar mixture of dust species grown in molecular clouds, the MC-grown dust, and of the presolar dust species from AGB stars and supernovae, the stardust, at the solar cycle. *Left:* At the instant of Solar System Formation. *Right:* For the present solar neighbourhood

also by return of gas-phase Fe by stars, which needs some time until it is cycled into clouds and depleted from the gas phase by dust growth processes. In our model the degree of depletion of Fe (and this holds in principle for all refractory elements) is limited by the rather long time required for cycling of matter between the ISM matter not in dense clouds and the matter in dense clouds. The origin of the low degree of depletion of Fe in the model calculation is presently unclear, but probably bears physical significance and may indicate that for iron some slow accretion of Fe atoms from the gas phase into dust is possible also in the warm and/or cold phase of the ISM.

### 5.5. Evolution of the dust to gas ratio

Figure 18 shows the evolution of the dust-to-gas ratio according to the model calculation. The hydrogen gas-to-dust mass ratio is approximately 100 for the diffuse ISM averaged over long lines of sight passing through a number of interstellar clouds (Spitzer 1954). Recent studies of the hydrogen gas-to-dust ratio in the Local Interstellar Cloud (Kimura et al. 2003a) also confirms the canonical value from Spitzer (1954). If one converts this to a ratio of dust mass to total gas mass, one gets a value of 0.007. The value of the dust-to-gas ratio in our model for the present time ISM is close to the average value derived from observations. Our model therefore nicely reproduces the average dust mass fraction of the Milky Way in the solar vicinity.

### 5.6. Dust input into the Solar System

Figure 19 shows the composition of the interstellar dust mixture at the instant of Solar System formation and the present day composition. Numerical values are given in Table 7. Both mixtures are not significantly different since the abundances of refractory elements in the ISM have changed only slightly over the last 4.56 Gyr (cf. Fig. 5). This dust mixture is clearly dominated by MC-grown dust and contains an only small fraction of stardust. The stardust is dominated by dust grains from AGB stars; dust grains with SN origin form only a minor component. The composition seems to be consistent with models for the compo-

**Table 7.** Surface densities of different dust species at instant of Solar System formation and at present time as predicted by the model calculation.

Dust species	Source	$\Sigma_{j,d}(t_{\text{SSF}})[\text{M}_{\odot}\text{pc}^{-2}]$	$\Sigma_{j,d}(t_{\text{G}})[\text{M}_{\odot}\text{pc}^{-2}]$
Silicates	AGB	$5.39 \cdot 10^{-5}$	$1.12 \cdot 10^{-4}$
	SN II	$2.51 \cdot 10^{-6}$	$2.08 \cdot 10^{-6}$
	ISM	$2.76 \cdot 10^{-2}$	$2.76 \cdot 10^{-2}$
Carbon	AGB	$7.73 \cdot 10^{-4}$	$5.73 \cdot 10^{-4}$
	SN II	$7.86 \cdot 10^{-5}$	$7.73 \cdot 10^{-5}$
	ISM	$1.43 \cdot 10^{-2}$	$1.54 \cdot 10^{-2}$
Iron	AGB	$1.89 \cdot 10^{-5}$	$2.75 \cdot 10^{-5}$
	SN II	$7.72 \cdot 10^{-7}$	$6.63 \cdot 10^{-7}$
	SN Ia	$9.83 \cdot 10^{-7}$	$9.55 \cdot 10^{-7}$
	ISM	$5.31 \cdot 10^{-3}$	$6.78 \cdot 10^{-3}$
SiC	AGB	$3.80 \cdot 10^{-5}$	$4.58 \cdot 10^{-5}$
	SN II	$8.21 \cdot 10^{-7}$	$6.82 \cdot 10^{-7}$

sition of the local interstellar dust (Kimura et al. 2003b; Frisch 2006)

The dust mixture at time of Solar System formation is that from which the solid bodies in our planetary system formed. Relics of this dust mixture can be found in the Solar System in two types of objects: matrix material of primitive meteorites and in comets. However, until Solar System bodies form from the dust component of the matter collapsed from some part of the parent molecular cloud into the protoplanetary accretion disk, the material underwent a number of alteration processes. Even the most primitive material in Solar System bodies is not just unmodified ISM matter. For this reason meteoritic matrix material is presently not suited for a comparison with the model results, since the alteration processes on the parent bodies are presently not completely understood (cf. McSween et al. 2002). Material from comets is probably more suited, and once more detailed results from the STARDUST mission are available, it may be possible to compare the model predictions for the ISM dust composition entering the protoplanetary accretion disk of the Solar System with observations. Presently most of the ana-



lyzed particles returned by the STARDUST mission seem to be material from the solar system (Zolensky et al. 2006; McKeegan et al. 2006).

Presently one can only state that the dust mixture inherited by the Solar System from its parent molecular cloud and the present day ISM dust mixture in the solar neighbourhood predicted by our model calculation are roughly in accord with the dust composition estimated by Pollack et al. (1994) from observations of extinction properties of the dust material and considerations on element abundances, which is presently held for the best estimate of the composition of the dust material from which the Solar System formed.

## 6. Concluding remarks

In the present paper we have developed a model for calculating the chemical evolution of the Milky Way disk and the dust content of the interstellar medium in a consistent fashion, following partially the methods proposed by Tielens (1998) and in particular by Dwek (1998).

The chemical evolution part of the model for the Milky Ways disk follows mostly well-established methods. The model is checked with the standard tests applied to such type of models and reasonably reproduces the observational constraints. A new aspect is the use of the new tables of Nomoto et al. (2006) for the heavy element production by massive stars. This gives better agreement between the calculated evolution of the element abundances of the main dust forming elements (O, Mg, Si, Fe) and the observed evolution of abundances in the ISM as witnessed by the variation of atmospheric element abundances of main sequence G stars with metallicity. In particular the problem with the low Mg abundances disappears with the new results of Nomoto et al. (2006). A good reproduction of the abundance variations of the dust forming elements is important if one tries to model the interstellar dust mixture.

The model for the evolution of the interstellar dust is based on three essential elements:

First, the model uses for the dust input to the ISM by low and intermediate mass stars the results of the model calculations of Ferrarotti & Gail (2006), which combine synthetic AGB evolution models with models for circumstellar dust shells including dust formation in the stellar wind. These models describe for the first time consistently the dependence of dust production by AGB stars on stellar initial mass and metallicity.

Second, the dust production by supernovae is described by a simple parametrization, that was already applied by Dwek (1998). A lot of information has accumulated over the years by the efforts of the meteoritic science community on studying nucleosynthetic processes in stars by analyzing isotopic abundances in presolar dust grains. As a by-product this provides us with abundance ratios of presolar dust grains from supernovae and from AGB stars. This allows for the first time to estimate the efficiency of dust production by supernovae by fitting calculated abundance ratios of stardust in the Solar System to observed abundance ratios of presolar dust grains from AGB stars and SNe. Applying these gauged efficiencies yields the unexpected result, that dust production by massive stars is not important for the evolution of the ISM dust component, at least not for Pop II and Pop I metallicities.

Third, a simple approach is developed to include dust growth in molecular clouds into a model for the evolution of the interstellar dust. This approach is in a sense incomplete, since the growth of dust (as its destruction) depend heavily on the phase

structure of the interstellar gas (hot, warm, cold), which cannot be treated adequately within the approach generally used in chemical evolution models. So some quantities in the dust growth model like the mass fraction of ISM matter in clouds have to be taken from observations, but we have data for these quantities only for the present day Milky Way. Since the distribution of the ISM over the phases is neither spatially nor temporal constant, in a realistic modelling the phase structure should be part of the model calculation. Nevertheless the present approach allows for the first time to study the evolution of the interstellar dust population, including several stardust species.

The results obtained with this model are in reasonable accord with, for instance, the observations of interstellar depletions of refractory elements. Again, one has the problem that the degree of depletion depends on the phases of the ISM, which are not adequately considered in the present model. Presently we have started work to implement our dust model in a chemodynamical evolution code (Berczik et al. 2003) which removes the shortcomings of the present model.

*Acknowledgements.* We acknowledge P. Hoppe for some very valuable discussions and comments on an earlier version of this paper. This work was supported by the Deutsche Forschungsgemeinschaft (DFG), Sonderforschungsbereich 439 “Galaxies in the Young Universe”. S. Z. is supported in part also by the International Max-Planck Research School (IMPRS) Heidelberg

## References

- Allende Prieto, C., Lambert, D. L., & Asplund, M. 2001, *ApJ*, 556, L63
- Allende Prieto, C., Lambert, D. L., & Asplund, M. 2002, *ApJ*, 573, L137
- Amari, S., Lewis, R. S., & Anders, E. 1994, *Geochim. Cosmochim. Acta*, 58, 459
- Amari, S., Lewis, R. S., & Anders, E. 1995, *Geochim. Cosmochim. Acta*, 59, 1411
- Amari, S., Zinner E., & Anders, E. 1995b, *ApJ*, 447, L147.
- Anders, E., & Grevesse, N. 1989, *Geochim. Cosmochim. Acta*, 53, 197
- Asplund, M., Grevesse, N., & Sauval, A. J. 2005, in *Cosmic Abundances as Records of Stellar Evolution and Nucleosynthesis*, ASP Conference Series, Vol. 336, ed. T. G. Barnes III, F. N. Bash. (San Francisco: Astronomical Society of the Pacific), p.25
- Akerman, C. J., Carigi, L., Nissen, P. E., Pettini, M., & Asplund, M. 2004 *A&A*, 414, 931
- Alibes, A., Labay, J., & Canal, R. 2001, *A&A*, 370, 1103, 1121
- Alongi, M., Bertelli, G., Bressan, A., Chiosi, C., Fagotto, F., Greggio, L., & Nasi, E. 1993, *A&AS*, 97, 851
- Asplund, M., Nordlund, Å., Trampedach, R., Allende Prieto, C., & Stein, R. F. 2000, *A&A*, 359, 729
- Basu, S., Chaplin, W. J., Elsworth, Y., New, R., Serenelli, A. M., & Verner, G. V. 2007, *ApJ*, 655, 660
- Bensby, T., Feltzing, S., Lundström, I., & Ilyin, I. 2005, *A&A*, 433, 185
- Bensby, T., & Feltzing, S. 2006, *MNRAS*, 367, 1181
- Berczik, P., Hensler, G., Theis, C., & Spurzem, R. 2003, *Ap&SS*, 284, 865
- Bernatowicz, T. J., & Zinner, E. 1997, *Astrophysical Implications of the Laboratory Study of Presolar Materials* (Woodbury: American Institute of Physics)
- Blitz, L., Fukui, Y., Kawamura, A., Leroy, A., Mizuno, N., & Rosolowsky, E. 2007, in *Prostars and Planets V*, ed. B. Reipurth, D. Jewitt, & K. Keil. (Tucson: University of Arizona Press), p. 81
- Borkowski, K. J., Williams, B. J., Reynolds, S. P. and 9 coauthors 2006, *ApJ*, 642, L141
- Braun, R., & Thilker, D. A., 2004, *A&A*, 417, 421
- Bertelli, G., Bressan, A., Chiosi, C., Fagotto, F., & Nasi, E. 1993, *A&AS*, 106, 275
- Bradley, J. 2003, in *Astromineralogy*, ed. Th. Henning, *Lecture Notes in Physics*, 609, 609, 217
- Bradley, J. P., Keller, L. P., Snow, T. P. et al. 1999, *Science*, 285, 1716
- Bressan, A., Fagotto, F., Bertelli, G., & Chiosi, C. 1993, *A&AS*, 100, 647
- Caffau, E., Bonifacio, P., Faraggiana, R., Francois, P., Gratton, R. G., & Barbieri, M. 2005, *A&A*, 441, 533
- Cartledge, I. B., Lauroesch, J. T., Meyer, D. M., & Sofia, U. J. 2006, *ApJ*, 641, 327
- Cayrel, R., Depagne, E., Spite, M. et al. 2004, *A&A*, 416, 117

- Charbonnel, C., Meynet, G., Maeder, A., Schaller, G., & Schaerer, D. 1993, *A&AS*, 101, 415
- Chen, Y. Q., Nissen P. E., Zhao, G., Zhang, H. W., & Benoni, T. 2000, *A&AS*, 141, 491
- Chiappini, C., Matteucci, F., & Gratton, R. 1997, *ApJ*, 477, 765
- Chiar, J. E., & Tielens, A. G. G. M. 2006, *ApJ*, 637, 774
- Chiosi, C. 1980, *A&A*, 83, 206
- Croat, T. K., Stadermann, F. J., & Bernatowicz, T. J. 2005, *ApJ*, 631, 976
- Cunha, K., Lambert, D. L. 1994, *ApJ*, 426, 170
- Cunha, K., & Hubeny, I., & Lanz, T. 2006, *ApJ*, 647, L143
- Daffon, S., & Cunha, K. 2004, *ApJ*, 617, 1115
- da Silva, L., Girardy, L., Pasquini, L., Setiawan, J., von der L��he, O., de Medeiros, J. R., Hatzes, A., D��llinger, M. P., & Weiss, A. 2006, *A&A*, 458, 609
- Daulton, T. L., Bernatowicz, T. J., Lewis, R. S., Messenger, S., Stadermann, F. J., & Amari, S. 2003, *Geochim. Cosmochim. Acta*, 67, 4743
- Delahaye, F., & Pinsonneault, M. H. 2006, *ApJ*, 649, 529
- Demyk, K., Jones, A. P., Dartois, E. et al. 1999, *A&A*, 349, 267
- Demyk, K., d'Hendecourt, L., Keroux, H., Jones, A. P., & Borg, J. 2004, *A&A*, 420, 547
- Dickey, J. M. 1993, in *The Minnesota Lectures on the Structure and Dynamics of the Milky Way*, ASP Conf. Ser. 39, ed. R. M. Humphreys (San Francisco: Astronomical Society of the Pacific), p. 93
- Dwarkadas, V. V. 2006, *ArXiv Astrophysics e-prints*, arXiv:astro-ph/0612665
- Dwek, E. 1998, *ApJ*, 501, 643
- Dwek, E. 2005, in *The Spectral Energy Distributions of Gas-Rich Galaxies: Confronting Models with Data*. AIP Conf. Proc. 761, ed. C. C. Popescu, & R. J. Tuffs. (Melville: American Institute of Physics), p. 103
- Dwek, E., Arendt, R. G., Fixsen, D. J. et al. 1997, *ApJ*, 475, 565
- Dopita, M. A., & Ryder, S. D. 1994, *ApJ*, 430, 163
- Draine, B. 1990, in *The Evolution of the Interstellar Medium*, ASP Conf. Proc. 12, ed. L. Blitz (San Francisco: Astronomical Society of the Pacific), p. 193
- Edmunds, M. G. 2001, *MNRAS*, 328, 223
- Edvardsson, B., Andersen, J., Gustafsson, B., Lambert, D. L., Nissen, P. E., & Tomkin, J. 1993, *A&A*, 275, 101
- Elmegreen, B. G., & Scalo, J. 2006, *ApJ*, 636, 149
- Ercolano, B., Barlow, M. J., & Sugerman, B. E. K. 2007, *MNRAS*, 375, 753
- Esteban, C., Peimbert, M., Garc��a-Rojas, J., Ruiz, M. T., Peimbert, A., & Rodr��guez, M. 2004, *MNRAS*, 355, 229
- Falgarone, E., Pineau Des For��ts, G., Hily-Blant, P., & Schilke, P. 2006, *A&A*, 452, 511
- Feldman, U., & Widing, K. G. 2003, *Space Sci. Rev.*, 107, 665
- Ferrarotti, A. S., & Gail, H.-P. 2006, *A&A*, 447, 553
- Fran��ois, P., Matteucci, F., Cayrel, R., Spite, M., Spite, F., & Chiappini, C. 2004, *A&A*, 421, 613
- Frisch, P. C. 2006, *ArXiv Astrophysics e-prints*, arXiv:astro-ph/0603745
- Gail, H.-P., & Sedlmayr, E. 1985, *A&A*, 148, 183
- Gratton, R. G., & Snenen, C. 1991, *A&A*, 241, 501
- Grevesse, N., & Sauval, A. J. 1998, *Space Sci. Rev.*, 85, 161
- Gil-Pons, P., & Garc��a-Berro, E. 2002, *A&A*, 396, 589
- Gilmore, G., Wyse, R., & Kuijen, K. 1989, in *Evolutionary Phenomena in Galaxies*, ed. J. Beckman, & B. Pagel (Cambridge: Cambridge University Press), p. 172
- Goswami, A., & Prantzos, N. 2000, *A&A*, 359, 191
- Hachisu, I., Kato, M., & Nomoto, K. 1996, *ApJ*, 470, L97
- Hachisu, I., Kato, M., & Nomoto, K. 1999, *ApJ*, 522, 487
- Hirashita, H. 2000, *ApJ*, 531, 693
- Helmi, A., Navarro, J. F., Nordstr��m, B., Holmberg, J., Abadi, M. G., & Steinmetz, M. 2006, *MNRAS*, 365, 1309
- Hollenbach, D., Salpeter, E. E. 1979, *J. Chem. Phys.*, 53, 79
- Holmberg, J., & Flynn, C. 2004, *MNRAS*, 352, 440
- Holmgren, D. E., Brown, P. J. F., Dufton, P. L., & Keenan, F. P. 1990, *ApJ*, 364, 657
- Holweger, H. 2001, in *Solar and Galactic Composition*. AIP Conf. Proc. 598, ed. R. F. Wimmer-Schweingruber (Melville: American Institute of Physics), 23
- Hoppe, P. 2004, in *Astrophysics of Dust*, ASP Conf. Ser. Vol 309, ed. A. N. Witt, G. C. Clayton, & B. T. Draine. (San Francisco: Astronomical Society of the Pacific), p. 265
- Hoppe, P., Amari, S., Zinner E., & Lewis, R. S. 1995, *Geochim. Cosmochim. Acta*, 59, 4029
- Hoppe, P., Strebel, R., Eberhardt, P., Amari, S., & Lewis, R. S. 2000, *Meteoritics and Planetary Science*, 35, 1157
- Inoue, A. K. 2003, *PASJ*, 55, 901
- Irvine, W. M., Goldsmith, P. F., & Hjalmarson, ��. 1987, in *Interstellar Processes*, ed. D. J. Hollenbach, H. A. Thronson (Dordrecht: Reidel), 561
- Iwamoto, K., Brachwitz, F., Nomoto, K., Kishimoto, N., Umeda, H., Hix, W. R., & Thielemann, F. 1999, *ApJS*, 125, 439
- J��ger, C., Fabian, D., Schrempel, F., Dorschner, J., Henning, T., & Wesch, W. 2003, *A&A*, 401, 57
- Jenkins, E. B. 2004, in *Origin and Evolution of the Elements*, ed. A. Mc William, & M. Rauch (Cambridge: Cambridge University Press), p. 336
- Jenniskens, P., Baratta, G. A., Kouchi, A., de Groot, M. S., Greenberg, J. M., & Strazzulla, G. 1993, *A&A*, 273, 583
- Jones, A. P. 1990, *MNRAS*, 245, 331
- Jones, A. P. 2005, in *The dusty and molecular universe: a prelude to Herschel and ALMA*. ESA SP-577, ed. A. Wilson (Noordwijk: ESA), p. 239
- Jones, A. P., Tielens, A. G. G. M., Hollenbach, D. J., & McKee, C. F. 1994, *ApJ*, 433, 797
- Jones A. P., Tielens, A. G. G. M., & Hollenbach, D. J. 1996, *ApJ*, 469, 740
- Jones, A. P. 2000, *JGR*, 105, 10257
- Jonsell, K., Edvardsson, B., Gustafsson, B., Magain, P., Nissen, P. E., & Asplund, M. 2005, *A&A*, 440, 321
- Jura, M. 1997, in *Astrophysical Implications of the Laboratory Study of Presolar Materials*, AIP Conf. Proc. 402, ed. T. J. Bernatowicz, & E. Zinner (Woodbury: American Institute of Physics) p. 379
- Karakas, A. I., & Lattanzio, J. C. 2003, *Publications of the Astronomical Society of Australia*, 20, 279
- Karakas, A. I., Lugaro, M., Ugalde, C., Wiescher, M., & G��rres, J. 2006, *New Astronomy Review*, 50, 500
- Kemper, F., de Koter, A., Waters, L. F. B. M., Bouwman, J., & Tielens, A. G. G. M. 2002, *A&A*, 384, 585
- Kemper, F., Vriend, W. J., & Tielens, A. G. G. M. 2004, *ApJ*, 609, 826
- Kennicutt, R. C. 1998, *ApJ*, 498, 541
- Kimura, H., Mann, I., & Jessberger, E. K. 2003a, *ApJ*, 582, 846
- Kimura, H., Mann, I., & Jessberger, E. K. 2003b, *ApJ*, 583, 314
- Kobayashi, C., Umeda, H., Nomoto, K., Tominaga, N., & Ohkubo, T. 2006, *ApJ*, 653, 1145
- Kozasa, T., Hasegawa, H., & Nomoto, K. 1989 *ApJ*, 344, 325
- Kroupa, P. 2002, *Science*, 295, 82
- Kroupa, P., Tout, C. A., & Gilmore, G. 1993, *MNRAS*, 262, 545
- Krumholz, M. R., Matzner, C. D., & McKee, C. F. 2006, arXiv:astro-ph/0608471
- Lamers, H. J. G. L. M., Nota, A., Panagia, N., Smith, L. J., & Langer, N. 2001, *ApJ*, 551, 764
- Leisawitz, D., Bash, F. N., & Thaddeus, P. 1989, *ApJS*, 70, 731
- Lisenfeld, U., & Ferrara, A. 1998, *ApJ*, 496, 145
- Lyubimkov, L. S., Rostopchin, S. I., & Lambert, D. L. 2004, *MNRAS*, 351, 745
- Lyubimkov, L. S., Rostopchin, S. I., Rachkovskaya, T. M., Poklad, D. B., & Lambert, D. L. 2005, *MNRAS*, 358, 193
- Mathis, J. S., Ruml, W., & Nordsieck, K. H. 1977, *ApJ*, 217, 425
- Matteucci, F. 2003, *The chemical evolution of the galaxy*, (Kluwer Academic Publishers)
- Matteucci, F., & Greggio, L. 1986, *A&A*, 154, 279
- Matzner, C. D. 2002, *ApJ*, 566, 302
- McKeegan, K. D., Al��on, J., Bradley, J. et al. 2006, *Science*, 314, 1724
- McSween, H. Y., Ghosh, A., Grimm, R. E., Wilson, L., & Young, E. D. 2002, in *Asteroids III*, ed. W. F. Bottke et al. (Tucson: University of Arizona Press), p. 559
- Melendez, J., & Barbuy, B. 2002, *ApJ*, 575, 474
- Mera, D., Chabrier, G., & Schaeffer, R. 1998, *A&A*, 330, 937
- Messenger, S., Keller, L. P., Stadermann, F. J., Walker, R. M., & Zinner, E. 2003, *Science*, 300, 105
- Messenger, S., Keller, L. P., & Lauretta, D. S. 2005, *Science*, 309, 737
- Meynet, G., & Maeder, A. 2005, *A&A*, 429, 581
- Miller, G. E., & Scalo, J. M. 1979, *ApJS*, 41, 513
- Min, M., Waters, L. B. F. M., de Koter, A., Hovenier, J. W., Keller, L. P., & Markwick-Kemper, F. 2007, *A&A*, 462, 667
- Molster, F. J., & Waters, L. B. F. M. 2003, in *Astromineralogy*, ed. Th. Henning. *Lecture Notes in Physics*, 609, 121
- Morgan, H. L., & Edmunds, M. G. 2003, *MNRAS*, 343, 427
- Nittler, L. R., & Alexander, C. M. O'D. 2003, *Geochim. Cosmochim. Acta*, 24, 4961
- Nguyen, A. N., Stadermann, F. J., Zinner, E., Stroud, R. M., Alexander, C. M. O., & Nittler, L. R. 2007, *ApJ*, 656, 1223
- Nozawa, T., Kozasa, T., Umeda, H., Maeda, K., & Nomoto, K. 2003, *ApJ*, 598, 785
- Nomoto, K., Nozomu, T., Umeda, H., Kobayashi, C., & Maeda, K. 2006 *Nuclear Physics A*, 777, 424
- Nordstr��m, B., Andersen, J., Holmberg, J., J��rgensen, B. R., Mayor, M., & Pont, F. 2004, *PASA*, 21, 129
- Olling R. P., & Merrifield M. R. 2001, *MNRAS*, 326, 164
- Pagel B., 1997, *Nucleosynthesis and Galactic Chemical Evolution* (Cambridge: Cambridge University Press)
- Palme, H., & Jones, A. 2003, in *Treatise on Geochemistry*, ed. H. D. Holland, & K. K. Turekian. (Amsterdam: Elsevier), p. 41
- Pollack, J. B., Hollenbach, D. J., Beckwith, S. et al. 1994, *ApJ*, 421, 615

- Pont, F., & Eyer, L. 2004, MNRAS, 351, 487
- Portinari, L., Chiosi, C., & Bressan, A. 1998, A&A, 334, 505
- Preibisch, T., Brown, A. G. A., Bridges, T., Guenther, E., & Zinnecker, H. 2002, AJ, 124, 404
- Ramírez, I., Allende Prieto, C., & Lambert, D. L. 2007, A&A, 465, 271
- Rana, N. 1991, ARA&A, 29, 129
- Reddy, B. E., Tomkin, J., Lambert, D. L., & Allende Prieto, C. 2003, MNRAS, 340, 304
- Reiteri, C. M., Villata, M., & Navarro, J. F. 1996, A&A, 305, 105
- Reddy, B. E., Lambert, D. L., & Allende Prieto, C. 2006, MNRAS, 367, 1329
- Rocha-Pinto, H. J., & Maciel, W. J. 1996, MNRAS, 279, 447
- Rocha-Pinto, H. J., Maciel, W. J., Scalo, J., & Flynn, C. 2000, A&A, 358, 850
- Rolleston, W. R. J., Smartt, S. J., Dufton, P. L., & Ryans, R. S. I. 2000, A&A, 363, 537
- Salpeter, E. E. 1955 ApJ, 121, 161
- Savage, B. D., & Sembach, K. R. 1996, ARA&A, 34, 279
- Scalo, J. 2005, in *The Initial Mass Function 50 Years Later*. Astrophys. Sp. Sci. Library Vol. 327, ed. E. Corbelli & F. Palte (Dordrecht: Springer), p. 23
- Scalo, J., & Elmegreen, B. G. 2004, ARA&A, 42, 275
- Schaller, G., Schaerer, D., Meynet, G., & Maeder, A. 1992, A&AS, 96, 269
- Schaerer, D., Meynet, G., Maeder, A., & Schaller, G. 1993, A&AS, 98, 523
- Schneider, R., Ferrara, A., & Salvaterra, R. 2004, MNRAS, 351, 1379
- Shull, J. M., & Draine, B. T. 1987, in *Interstellar Processes*, ed. D. J. Hollenbach & H. A. Thronson. (Dordrecht: Reidel), p. 283
- Shuping, R. Y., & Snow, T. P. 1997, ApJ, 480, 272
- Smith, N. 2006, ArXiv Astrophysics e-prints, arXiv:astro-ph/0609422
- Smith, N., & Owocki, S. P. 2006, ApJ, 645, L45
- Sofia, U. J., & Meyer, D. M. 2001, ApJ, 554, L221
- Soubiran, C., & Girard, P. 2005 A&A, 438, 139
- Spitzer, L., Jr. 1954, ApJ, 120, 1
- Sugerman, B. E. K., Ercolano, B., Barlow, M. et al. 2006, Science, 313, 196
- Talbot, R. J., & Arnett, W. D. 1975, ApJ, 197, 551
- Tammann, G., Löffler, W., & Schröder, A. 1994, ApJS, 92, 487
- Tielens, A. G. G. M. 1998, ApJ, 499, 267
- Tielens, A. G. G. M. 2003, Science, 300, 68
- Tielens, A. G. G. M. 2005, *The physics and chemistry of the interstellar medium* (Cambridge: Cambridge University Press)
- Tielens, A. G. G. M., Waters, L. B. F. M., & Bernatowicz, T. J. 2005, in *Chondrites and the Protoplanetary Disk*, ASP Conf. 341, eds. A. N. Krot, E. R. D. Scott, & B. Reipurth (San Francisco: Astronomical Society of the Pacific), p. 605
- Timmer, F. X., Woosley, S. E., & Weaver, T. A. 1995, ApJS, 98, 617
- Todini, P., & Ferrara, A. 2001, MNRAS, 325, 736
- Travaglio, C., Gallino, R., Amari, S., Zinner, E., Woosley, S., & Lewis, R. S. 1999, ApJ, 510, 325.
- van den Hoek, L. B., & Groenewegen, M. A. T. 1997, A&AS, 123, 305
- van Dishoeck, E. F., Blake, G. A., Draine, B. T., & Lunine, J. I. 2003, in *Protostars and Planets III*, eds. E. H. Levy, & J. I. Lunine (Tucson: University of Arizona Press), 163
- van Dishoeck, E. F., & Blake, G. A. 1998, ARA&A, 36, 317
- van Loon, J. T., Groenewegen, M. A. T., de Koter, A., Trams, N. R., Waters, L. B. F. M., Zijlstra, A. A., Whitelock, P. A., & Loup, C. 1999, A&A, 351, 559
- Vollmer, C., Hoppe, P., Brenker, F. E., & Holzapfel, C. 2007, Lunar and Planetary Institute Conference Abstracts, 38, 1262
- Venn, K. A., Irwin, M., Shetrone, M. D., Tout, C. A., Hill, V., & Tolstoy, E. 2004, ApJ, 128, 1177
- Vorobyov, E. I., & Shchekinov, Y. A. 2006, New Astronomy, 11, 240
- Watson, W. D. 1975, in *Atomic and Molecular Physics of the Interstellar Matter*, Les Houches 1974, eds. R. Balian, P. Encrenaz, & J. Lequeux. (Amsterdam: North-Holland Publ. Comp.), p. 177
- Welty, D. E., Hobbs, L. M., Lauroesch, J. T. et al. 1999, ApJS, 124, 465
- Whittet, D., C., B. 2003, *Dust in the galactic environment* (Institute of Physics Publishing)
- Williams, J. P., & McKee, C. F. 1997, ApJ, 476, 166
- Woitke, P., Dominik, C., & Sedlmayer, E. 1993, A&A, 274, 451
- Woosley, S. E., & Weaver, T. A. 1995, ApJS, 101, 181
- Whelan, J., & Iben Jr., I. 1973, ApJ, 186, 1007
- Zinner, E. 1998, in *Astrophysical Implications of the Laboratory Study of Presolar Materials*, AIP Conf. Proc. 402, ed. T. J. Bernatowicz, & E. Zinner (Woodbury: American Institute of Physics) p. 3
- Zinner, E. 1998, Ann. Rev. Earth & Plan. Sci., 26, 147
- Zolensky, M. E., Zega, T. J., Yano, H. et al. 2006, Science, 314, 1735