

Suppression of growth by multiplicative white noise in a parametric resonant system

Masamichi Ishihara

Abstract The author studied the growth of the amplitude in a Mathieu-like equation with multiplicative white noise. The approximate value of the exponent at the extremum on parametric resonance regions was obtained theoretically by introducing the width of time interval, and the exponents were calculated numerically by solving the stochastic differential equations by a symplectic numerical method. The Mathieu-like equation contains a parameter α that is determined by the intensity of noise and the strength of the coupling between the variable and the noise. The value of α was restricted not to be negative without loss of generality. It was shown that the exponent decreases with α , reaches a minimum and increases after that. It was also found that the exponent as a function of α has only one minimum at $\alpha \neq 0$ on parametric resonance regions of $\alpha = 0$. This minimum value is obtained theoretically and numerically. The existence of the minimum at $\alpha \neq 0$ indicates the suppression of the growth by multiplicative white noise.

Keywords Suppression of growth · Exponent · Multiplicative White Noise · Parametric Resonance

1 Introduction

In past few decades, many researchers have investigated the roles of noise, and then marked phenomena were found. Such phenomena are stochastic resonance [1, 2, 3, 4], phase transition induced by multiplicative noise [5], etc [6, 7, 8, 9, 10]. A basic system in which multiplicative noise acts is an oscillator with varying mass. Oscillators in the presence of noise were investigated [11, 12, 13, 14, 15] and it was shown that the amplitude is amplified.

Another mechanism of growth is parametric resonance [16]. The effects of additive white noise acting on a harmonic oscillator with a periodic coefficient has been investigated [17]. Mean square displacement of an oscillator driven by a periodic coefficient was also studied in the presence of additive white noise [18, 19]. The parametric resonance induced by multiplicative colored noise was investigated in ref. [20]. Experimentally, some physical systems which are described by the equations with a periodic coefficient and a multiplicative noise term were studied [21].

A differential equation with a periodic coefficient and a multiplicative noise term appears in some systems. Multiplicative noise may amplify or suppress the amplitude, as additive noise does. The magnitude of the amplitude is directly related to the stability of the system and the physical quantities, such as energy and the number of particle. Thus the effects of multiplicative white noise should be investigated in a parametric resonant system.

In this paper, a stochastic differential equation was analyzed by introducing the width of time interval in a parametric resonant system. The equation contains a parameter α that is determined by the intensity of noise and the strength of the coupling between the variable and the noise. The value of α was restricted not to be negative in the equation, without loss of generality. I estimated the exponent that indicates the growth of the amplitude. I showed the existence of the minimum of the exponent and estimated the minimum value as a function of α by deriving an approximate expression of the exponent on parametric resonance regions of $\alpha = 0$. The stochastic differential equations were solved numerically by a symplectic method to avoid the growth by numerical error, and the exponent was extracted from the average of the trajectories. The behavior of the exponent as a function of α was displayed numerically.

I found that the exponent has only one minimum at $\alpha \neq 0$ on parametric resonance regions of $\alpha = 0$ and that the relative variation is of the order of 90%. The existence of the minimum indicates the suppression of the growth by multiplicative white noise. The results provide insight in the systems with periodically varying parameters and multiplicative noise. The multiplicative noise should suppress the growth in a parametric resonant system when the intensity of noise and the coupling strength are appropriate.

2 The exponent on parametric resonance regions

2.1 An approximate equation of the exponent

An equation with a periodic coefficient and a multiplicative white noise term is interested in some branches of physics [21, 22, 23]. A typical equation is

$$\ddot{\phi} + [1 + \beta \cos(\gamma z) + \alpha r(z)] \phi = 0, \quad (1)$$

where the dot represents the derivative with respect to z . The quantity $r(z)$ has the following properties:

$$\langle r(z) \rangle = 0, \quad \langle r(z)r(z') \rangle = \delta(z - z'), \quad (2)$$

where the notation $\langle \dots \rangle$ represents statistical average. The value of α is restricted not to be negative in Eq. (1) without loss of generality. The starting point in this study is Eq. (1) with Eq. (2).

Equation (1) is rewritten with the variable p_ϕ which is defined by $p_\phi = d\phi/dz$:

$$d\phi = p_\phi dz, \quad (3a)$$

$$dp_\phi = -[1 + \beta \cos(\gamma z)] \phi dz - \alpha \phi \circ dW. \quad (3b)$$

The quantity $W(z)$ is defined by $W(z) = \int_{z_0}^z ds r(s)$ and this is a Wiener process, where the quantity z_0 is an initial time. (Here, the symbol \circ represents Stratonovich product.) I attempt to solve Eqs. (3a) and (3b) numerically in § 3.

Equation (1) is just a Mathieu equation when α is zero, and this equation has resonance bands. With the relation $2u = \gamma z$, the Mathieu equation corresponding to Eq. (1) is given by

$$\frac{d^2\phi}{du^2} + (a - 2q \cos(2u)) \phi = 0, \quad (4)$$

where $a = 4/\gamma^2$ and $-2q = 4\beta/\gamma^2$. Then the bands are distinguished by positive integer n with the relation $n^2 = 4/\gamma^2$. Therefore the values of γ in resonance bands at $\alpha = 0$ are close to $2/n$.

In this paper, I attempt to estimate the growth rate of the amplitude in time. This rate is obtained from the

exponent which is given by $\limsup z^{-1} \ln [|\langle \phi(z) \rangle| / |\phi_0|]$, where ϕ_0 is the initial value. I use the solution of the Mathieu equation to solve Eq. (1) approximately in the resonance regions of $\alpha = 0$. The equation at $\alpha = 0$ is

$$\ddot{\Phi} + [1 + \beta \cos(\gamma z)] \Phi = 0, \quad (5)$$

The quantity ϕ is represented as a product of Φ multiplied by a new variable ψ : $\phi = \Phi\psi$. The quantity ψ satisfies the subsequent equation:

$$\ddot{\psi} + 2 \left(\dot{\Phi}/\Phi \right) \dot{\psi} + \alpha r(z)\psi = 0. \quad (6)$$

The exponent of Φ was investigated by many researchers in detail. Thus, the exponent of ϕ is estimated by obtaining the exponent of ψ approximately.

Here I denote the exponent of ϕ at $\alpha = 0$ as $s \equiv s(\beta, \gamma)$ which is just the exponent of Φ . The time dependence of Φ is obtained by solving Eq. (5). One method to solve approximately in the resonance band is performed by putting the form of Φ with the assumption $\ddot{P}_n \sim 0$ as follows: [16, 24, 25, 26]

$$\Phi = \sum_{n=1} \left[P_n(z) e^{in\gamma z/2} + P_n^*(z) e^{-in\gamma z/2} \right] + R(z). \quad (7)$$

The growth of the function $P_m(z)$ is largest in the m th resonance band. Therefore, Φ in the m th band is approximately given by

$$\Phi \sim e^{s_m z} F_m(z), \quad (8a)$$

$$F_m(z) := C e^{im\gamma z/2} + C^* e^{-im\gamma z/2}, \quad (8b)$$

where C is a complex constant and s_m is the exponent. It is conjectured that the exponent s_m is close to the exponent s in the m th resonance band. With Eqs. (8a) and (8b), I obtain

$$\dot{\Phi}/\Phi \sim s_m + \dot{F}_m/F_m. \quad (9)$$

The exponent is estimated by solving Eq. (6) with Eq. (9).

However, it is not easy to handle Eq. (6). Instead, in Eq. (6), I replace $(\dot{\Phi}/\Phi)$ by the average of $(\dot{\Phi}/\Phi)$ in time. The average of $\dot{\Phi}/\Phi$ in one period of $F_m(z)$ is equal to s_m . Therefore, the approximate equation for ψ under this approximation in the m th resonance band is

$$\ddot{\psi} + 2s_m \dot{\psi} + \alpha r(z)\psi = 0. \quad (10)$$

To estimate the exponent, I put the form of ψ as follows:

$$\psi = \psi_0 \exp \left(\int_{z_0}^z dz' \sigma(z') \right). \quad (11)$$

Substituting Eq. (11) into Eq. (10), I obtain the equation for σ :

$$\dot{\sigma} + \sigma^2 + 2s_m \sigma + \alpha r(z) = 0, \quad (12)$$

where the subscript m of s_m is omitted. In the next subsection, the exponent is obtained by estimating the statistical average $\langle \sigma \rangle$ approximately.

2.2 The value of the exponent at the extremum on parametric resonance regions

In this subsection, I estimate the minimum value of the exponent of ϕ . It is assumed that $r(z)$ is constant in the quite small time interval to estimate σ given by Eq. (12). The statistical average with respect to $r(z)$ is taken, because $r(z)$ varies randomly. The exponent of ϕ is estimated with the exponent s and $\langle\sigma\rangle$. The existence of the extremum of the exponent is obtained by differentiating the exponent with respect to α .

At first, I find the solution when $r(z)$ is constant. The solution of Eq. (12) is categorized by the quantity \mathcal{D} which is defined as $4s^2 - 4\alpha r$. I have

$$\int_{z_0}^z dz' \sigma(z') = \begin{cases} \left(-s + \frac{\sqrt{\mathcal{D}}}{2}\right)(z - z_0) + \ln \left| \frac{1 - Ce^{-\sqrt{\mathcal{D}}z}}{1 - Ce^{-\sqrt{\mathcal{D}}z_0}} \right| & \mathcal{D} > 0 \\ -s(z - z_0) + \ln \left| \frac{z + C'}{z_0 + C'} \right| & \mathcal{D} = 0 \\ -s(z - z_0) + \ln \left| \frac{\cos\left(\frac{\sqrt{-\mathcal{D}}}{2}z_0 + C''\right)}{\cos\left(\frac{\sqrt{-\mathcal{D}}}{2}z + C''\right)} \right| & \mathcal{D} < 0 \end{cases}, \quad (13)$$

where C , C' and C'' are constants which are related to $\sigma(z_0)$. The logarithm terms of the right-hand side in Eq. (13) do not contribute to the growth substantially.

Next, I treat the case that the quantity $r(z)$ is time dependent. For such the case, the region $[z_0, z]$ is divided into small regions of time interval Δz . Moreover, the region of the width Δz is divided into quite small N regions numbered 'j' in which the quantity r is constant. I define the quantity ΔW_j by $r_j \Delta z / N$, where r_j is the value of r in the region 'j'. This quantity ΔW_j is a wiener process and the distribution function of ΔW_j is given by

$$P(\Delta W_j) = \frac{1}{\sqrt{2\pi(\Delta z)/N}} \exp\left(-\frac{(\Delta W_j)^2}{2(\Delta z)/N}\right). \quad (14)$$

Then the quantity $\Delta W \equiv \sum_{j=1}^N \Delta W_j$ obeys the distribution function $P(\Delta W)$ which is given by

$$P(\Delta W) = \frac{1}{\sqrt{2\pi(\Delta z)}} \exp\left(-\frac{(\Delta W)^2}{2(\Delta z)}\right). \quad (15)$$

Therefore, the values of ΔW in the regions of time interval Δz are distributed with the probability $P(\Delta W)$. The statistical average of a variable \mathcal{O} is given by $\langle\mathcal{O}\rangle = \int_{-\infty}^{\infty} d(\Delta W) P(\Delta W) \mathcal{O}$. From Eqs. (8a) and (13), the exponent of ϕ in unit time of z (I denote \mathcal{G}) should be estimated by

$$\mathcal{G} = \int_{-\infty}^{\infty} d(\Delta W) P(\Delta W) \Theta(\mathcal{D}) \frac{\sqrt{\mathcal{D}}}{2}, \quad (16)$$

where $\Theta(x)$ is the step function which is 1 for $x > 0$ and 0 for $x < 0$, and $\mathcal{D} = 4s^2 - 4\alpha(\Delta W)/\Delta z$. This integration can be performed and I obtain the following expression of \mathcal{G} :

$$\mathcal{G} = \frac{s}{2^{3/2}\kappa} \exp\left(-\frac{\kappa^4}{4}\right) D_{-3/2}(-\kappa^2), \quad (17)$$

where the variable κ is defined as $(\Delta z)^{1/4}s/\alpha^{1/2}$ and D_ν is the parabolic cylinder function [27, 28]. The value \mathcal{G}/s depends only on κ , and then the parameter Δz affects \mathcal{G}/s through κ . A certain value κ is realized by adjusting α when Δz is given. I can read the global behavior of the exponent as a function of α from Eq. (17). The parameter α affects \mathcal{G}/s through κ .

The quantity \mathcal{G} as a function of α has an extremum which is determined by $d\mathcal{G}/d\alpha$. I obtain the subsequent condition that \mathcal{G} is extremum:

$$D_{1/2}(-\kappa^2) = 0. \quad (18)$$

It is known that $D_\nu(x)$ for positive ν has $[\nu + 1]$ zeros [29], where $[\nu + 1]$ is the maximum integer which is not greater than $(\nu + 1)$. Then the equation, $D_{1/2}(x) = 0$, has one solution, and I write the solution as x_{sol} . The value x_{sol} is negative, and then α is positive at the extremum of \mathcal{G} . Therefore \mathcal{G} has one extremum surely at a positive α . The value at the extremum of the exponent \mathcal{G} is given by

$$\mathcal{G}_{\min} = \frac{s}{2^{3/2}} \frac{1}{[-x_{\text{sol}}]^{1/2}} \exp\left(-\frac{1}{4}(x_{\text{sol}})^2\right) D_{-3/2}(x_{\text{sol}}). \quad (19)$$

The value \mathcal{G}_{\min} is smaller than s . That is, \mathcal{G} has one minimum at a positive κ^2 . This indicates that the exponent \mathcal{G} is suppressed by multiplicative white noise when the value of α is appropriate. I must note that the expression \mathcal{G}_{\min} is independent of Δz . Equation (17) for quite small s should be invalid, because the approximation of Φ given in Eq. (8) does not work well.

3 Numerical calculation of the exponents by a symplectic method

In this section, I attempt to solve Eqs. (3a) and (3b) numerically. Our purpose is to obtain the amplitude of ϕ when white noise acts multiplicatively. Therefore, the amplitude must be calculated precisely, at least, when a periodic coefficient and a white noise term are absent. The system has the symplectic structure even when noise exists if some conditions are satisfied [30]. Taking this property into account, I use the symplectic method developed in ref. [31] to solve the stochastic

differential equations with multiplicative white noise. The first-order method given in ref. [31] is applied to the equations in this study. The equations are solved numerically from $z = 0$ to $z = 500$. The time step in z is set to 0.05. The initial conditions are $\phi(0) = 1$ and $\dot{\phi}(0) = 0$ in these calculations.

One trajectory of $\phi(z)$ can be calculated when one sequence of noise is given. I calculate many trajectories and take their average to obtain the mean value of the trajectories of the variable $\phi_i^{(j)}(z)$, where the subscript i indicates the batch and the superscript (j) indicates the trajectory in a certain batch i . In the present calculation, one batch contains 500 trajectories and 20 batches are used. I calculate the mean value $\mathcal{M}_i(z)$ of the trajectories in the batch i . The mean value over 20 batches, $\bar{\phi}(z)$, is given by

$$\bar{\phi}(z) = \frac{1}{20} \sum_{i=1}^{20} \mathcal{M}_i(z), \quad \mathcal{M}_i(z) = \frac{1}{500} \sum_{j=1}^{500} \phi_i^{(j)}(z). \quad (20)$$

It is possible to perform interval estimation by using $\bar{\phi}$ and \mathcal{M}_i . In the case of $\alpha = 0$, there is no need to calculate many trajectories. Thus only one trajectory is calculated numerically for $\alpha = 0$.

The exponent is estimated from the average $\bar{\phi}(z)$ in the range of $200 < z < 500$ to decrease the effects of the initial conditions. This estimation is performed as follows: 1) the sets $(z_k, \ln \bar{\phi}(z_k))$ are determined, where z_k is the time at which $\bar{\phi}(z_k)$ is a local maximum and positive. 2) the sets are fit with a linear function. The coefficient of the time z is adopted as the exponent.

Here, I note the reason why the values, $\ln \bar{\phi}(z_k)$, are fit. One way to estimate the parameters is to fit the average $\bar{\phi}(z_k)$ directly. In such the method, it is implicitly assumed that the dispersion of the distribution of the data at time z and that at time $z' (\neq z)$ are the same (approximately). However, the dispersion is wider with time z in the present case, because I treat a wiener process. The effects of non-equivalent dispersions are decreased by taking the logarithm of the data. Therefore the transformed data, $\ln \bar{\phi}(z_k)$, are fit with the linear function. I notice that the exponents extracted by the above procedure are different generally from the Lyapunov exponents which are estimated by the mean value of the logarithm of $\phi_i^{(j)}$. The quantity, $\ln \bar{\phi}(z_k)$, is calculated, because I focus on the enhancement of the variable ϕ in this study.

Figure 1(a) is the map of the exponents of the Mathieu equation, Eq. (5), on the γ - β plane. The step sizes in γ and β in the numerical calculations are taken to be 0.02 to draw this figure. I denote these step sizes as $\Delta\gamma$ and $\Delta\beta$ respectively. The color of a square is determined from the arithmetic mean of the exponents

at four corners which are located at (γ, β) , $(\gamma + \Delta\gamma, \beta)$, $(\gamma, \beta + \Delta\beta)$ and $(\gamma + \Delta\gamma, \beta + \Delta\beta)$. The resonance band around $\gamma = 2$ corresponds to the first resonance band of Eq. (4). The n th resonance band of Eq. (4) corresponds to the band around $\gamma = 2/n$, where n is positive integer.

Next, I show the map of the exponents for various values of α on the γ - β plane. Figure 1(b) is the map at $\alpha = 0.5$, 1(c) is at $\alpha = 1.0$, 1(d) is at $\alpha = 1.5$, 1(e) is at $\alpha = 2.0$, and 1(f) is at $\alpha = 2.5$. The step sizes in β and γ are 0.05 in the numerical calculations for Figs. 1(b), 1(c), 1(d), 1(e) and 1(f). The color of a square is determined in the same manner as in Fig. 1(a). As shown in Figs. 1(b), 1(c), 1(d), 1(e) and 1(f), the band structure is destroyed by noise, and the values of the exponents become large with α for many sets of (γ, β) . However it seems from these figures that the exponent on the resonance band is not a monotonically increasing function of α . Moreover, the β dependence of the exponent in Fig. 1(f) is weak as compared with those in other figures: Figs. 1(a), 1(b) and 1(c). This fact in Fig. 1(f) implies that the values of the exponents of the equation with the periodic coefficient are close to those without the periodic coefficient. (The values of the exponents at $\beta = 0$ correspond to the values in the case of no periodic coefficient.) It is evident that the effects of the periodic coefficient become weak relatively.

Furthermore, I investigate the α dependence of the exponent on the first and the second resonance bands. I draw the α dependence of the exponent with the fixed parameters, γ and β . I show the exponents for the set $(\gamma = 2, \beta = 2)$ on the first resonance band, and the set $(\gamma = 0.9, \beta = 2)$ on the second resonance band. Figure 2 shows the α dependences of the exponents. The cross represents the data obtained by solving Eqs. (3a) and (3b) numerically. The suppression by noise is clearly seen and there is only one local minimum in each figure. The exponent decreases with α and reaches the minimum. It continues to increase with α after that. This behavior is interpreted as follows. The growth of the amplitude depends on the mechanism of parametric resonance for small α . This mechanism is destroyed by noise with the increase of α . Then the exponent decreases with α . Contrarily, the amplitude is amplified by noise for large α , as shown in many researches. In summary, the exponent decreases with α , reaches the minimum, and increases after that. The exponents for other parameter sets, (γ, β) , on the resonance bands behave similarly.

Finally, the minimum value of the exponent as a function of α is estimated for various values of β and γ . I denote the minimum value of the exponent estimated numerically as s_{\min} . Clearly s_{\min} is a function of β and γ . In these calculations, the range of α is set to $[0, 2]$

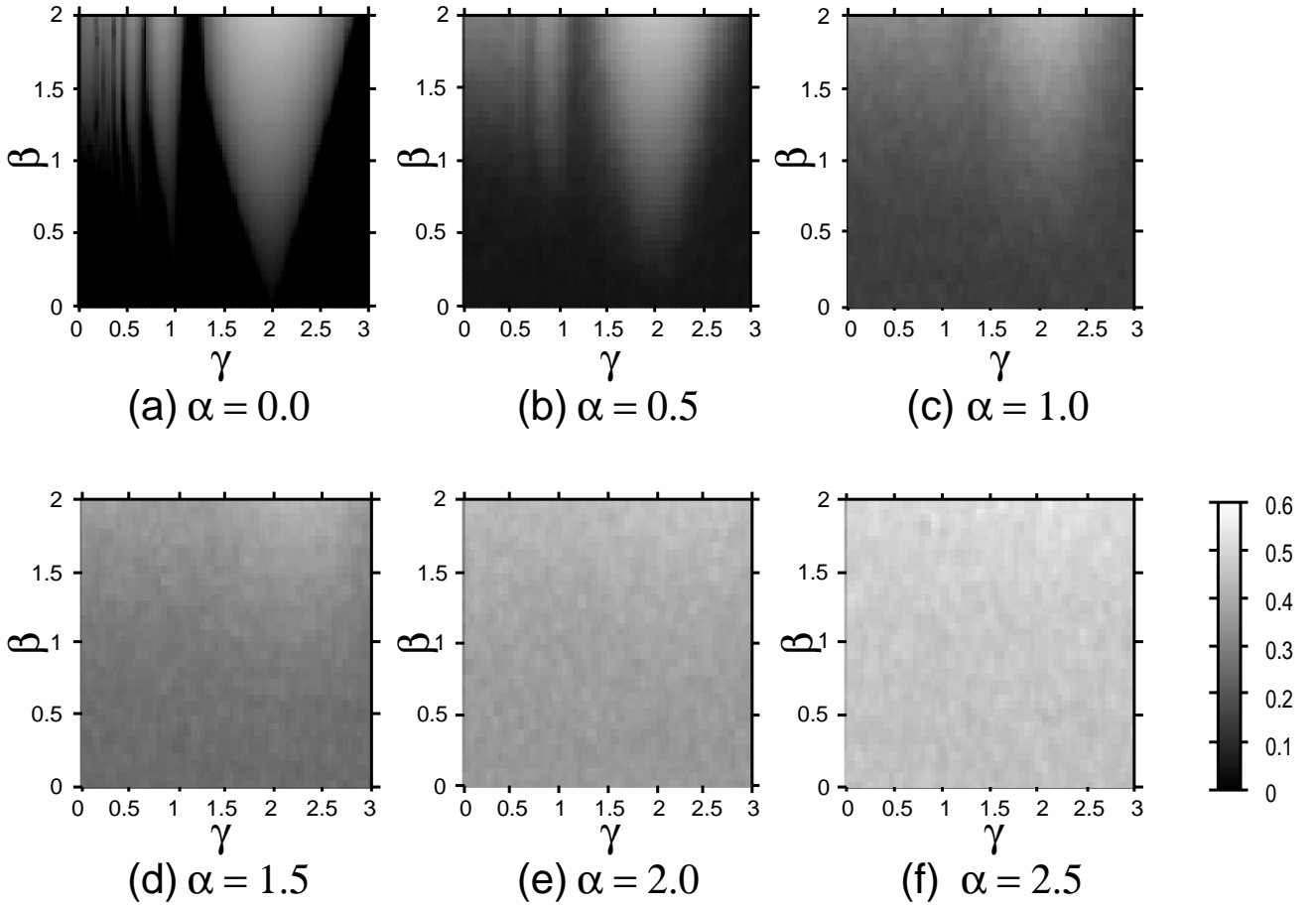


Fig. 1 Exponents on the γ - β plane for various values of α . The exponents are calculated by solving the stochastic differential equations numerically by the symplectic method. The parameters are (a) $\alpha = 0.0$, (b) $\alpha = 0.5$, (c) $\alpha = 1.0$, (d) $\alpha = 1.5$, (e) $\alpha = 2.0$, (f) $\alpha = 2.5$ respectively.

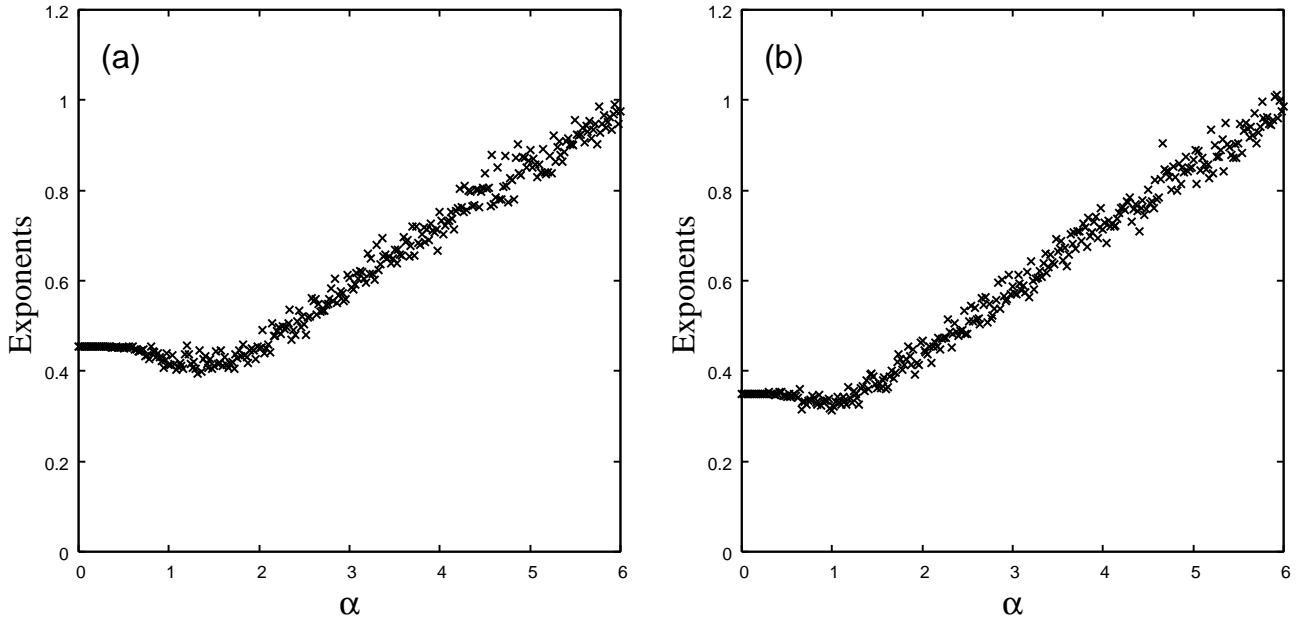


Fig. 2 Exponents on the resonance bands. The cross represents the data estimated numerically by solving the Eqs. (3a) and (3b). (a) The values of the parameters, β and γ , are both 2. (b) The values of the parameters, β and γ , are 2 and 0.9 respectively.

and the step size in α is set to 0.01. The range of γ is set to $[0.7, 2.7]$ and the step size in γ is set to 0.5. The exponents for various values of α with the fixed β and γ are estimated and s_{\min} is set to the minimum value of these exponents. I calculate the quantity s_{\min}/s , because the exponent at $\alpha = 0$, s , is also a function of β and γ . I show the values s_{\min}/s for $s \geq 0.3$ to compare them with the value \mathcal{G}_{\min}/s . The value \mathcal{G}_{\min}/s is approximately 0.893 from Eq. (19).

Figure 3 shows the values s_{\min}/s for $s \geq 0.3$ and the exponents s . The parameter β is set to 2.0 in Fig. 3(a) and 1.5 in Fig. 3(b). Cross represents data points of s_{\min}/s and broken line indicates \mathcal{G}_{\min}/s . Asterisk represents data points of s . As seen in Figs. 1 and 2, noise influences the values. Thus it is likely that the ratio s_{\min}/s fluctuates and that the values s_{\min}/s around the maximum of s are below the value \mathcal{G}_{\min}/s . Thus I calculate also the simple moving average of the exponents, and attempt to find the minimum value of them. I take the average of n adjoining exponents and denote this average as $s_{\min}^{\text{SMA}^n}$. For example, the minimum of the averages of three adjoining exponents is represented as $s_{\min}^{\text{SMA}^3}$. Figure 4 displays the $s_{\min}^{\text{SMA}^3}/s$ for $s \geq 0.3$ and the exponents s . The parameter β is set to 2.0 in Fig. 4(a) and 1.5 in Fig. 4(b). The symbols in Figs. 4(a) and 4(b) are the same as in Figs. 3(a) and 3(b). It is found from Figs. 3 and 4 that \mathcal{G}_{\min}/s is close to the values estimated by numerical calculations around the peaks of s in the resonance regions.

4 Discussion and Conclusion

I studied the growth of the amplitude in the Mathieu-like equation with multiplicative white noise. The approximate value of the exponent at the extremum was obtained by introducing the width of time interval on parametric resonance regions where parametric resonance occurs when no noise exists. The exponents were calculated by solving the stochastic differential equations numerically by the symplectic numerical method. The intensity of noise and the strength of the coupling between the noise and the variable are reflected to the value of the parameter α . The value of α was restricted not to be negative in the present equation, without loss of generality. The behavior of the exponents as a function of α was shown roughly.

With regard to the effects of multiplicative white noise on the growth, the band structure of the Mathieu equation is destroyed when noise exists. The resonance structure survives for small values of α , and this structure is lost for large values of α . In the previous paper [32], I investigated the growth in a stochastic differential equation without a periodic coefficient, and found

that the exponent is a monotone increasing function of α . In contrast, the exponent as a function of α has one minimum on the parametric resonance region of $\alpha = 0$. This indicates the suppression of the growth by multiplicative white noise, and this suppression occurs when the value of α is appropriate. Equation (17) can roughly explain the behavior of the exponent as a function of α : The exponent decreases with α , reaches the minimum and increases after that.

One expects that the exponent as a function of the intensity of noise has one minimum intuitively. However the exponent may have some minima caused by noise. Theoretical expression given by Eq. (18) indicates that only one minimum exists. This fact is numerically supported too. It is shown theoretically and numerically in the previous sections that the exponent as a function of α has one minimum.

The minimum value of the exponent as a function of α was estimated from the numerical calculations. I calculated the ratio s_{\min}/s : the minimum value divided by the exponent at $\alpha = 0$, s . This ratio obtained numerically is in rough agreement with that obtained theoretically around the peaks of s on the resonance regions. The minimum value of the exponent is approximately proportional to the exponent s . The relative variation is of the order of 90%, as shown in the figures and Eq. (19). It seems that the variation is small. Nevertheless, the amplitude is affected, because this is the variation of the exponent.

The decrease of Lyapunov exponent by noise was found in the system of an inverted Duffing oscillator with noise [33]. The mechanism of the growth in the present case is different from that in the case of the inverted Duffing oscillator, when noise is absent. However, the mechanism of the suppression is surely the same. In both cases, the growth is suppressed by noise when the intensity of noise is appropriate. The exponent decreases with the intensity, and reaches the minimum. After that, the exponent increases with the intensity. The decrease of the exponent by white noise implies the possibility of the large decrease by colored noise. The system in which parametric resonance occurs may be stabilized by colored noise, as found in the system of the inverted Duffing oscillator.

The expression of the exponent obtained theoretically includes the artificial parameter Δz . Then the value of α at the minimum of \mathcal{G} depends on Δz , while the minimum value of \mathcal{G} is independent of Δz . I would like to solve this problem in the future study.

References

1. L. Gammaitoni, P. Hänggi, P. Jung and F. Marchesoni. *Rev.*

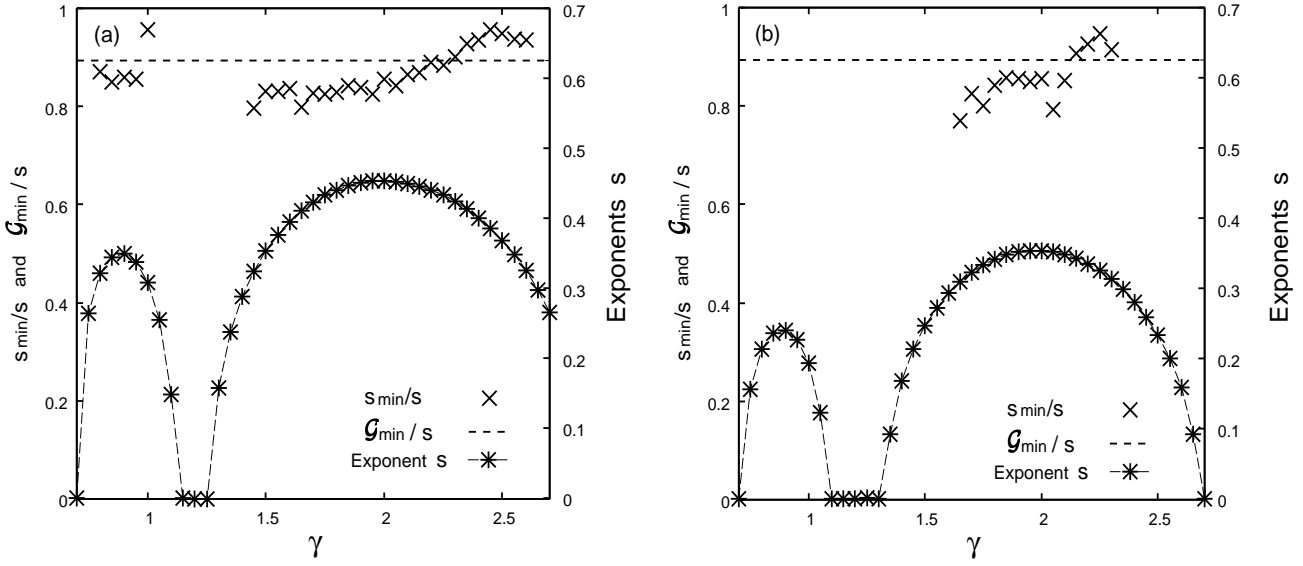


Fig. 3 The values s_{\min}/s for various values of γ . The parameter β is set to (a) $\beta = 2.0$ and (b) $\beta = 1.5$. Cross represents the data points of s_{\min}/s for $s \geq 0.3$ and asterisk represents the data points of s . Broken line is the value G_{\min}/s which is approximately 0.893.

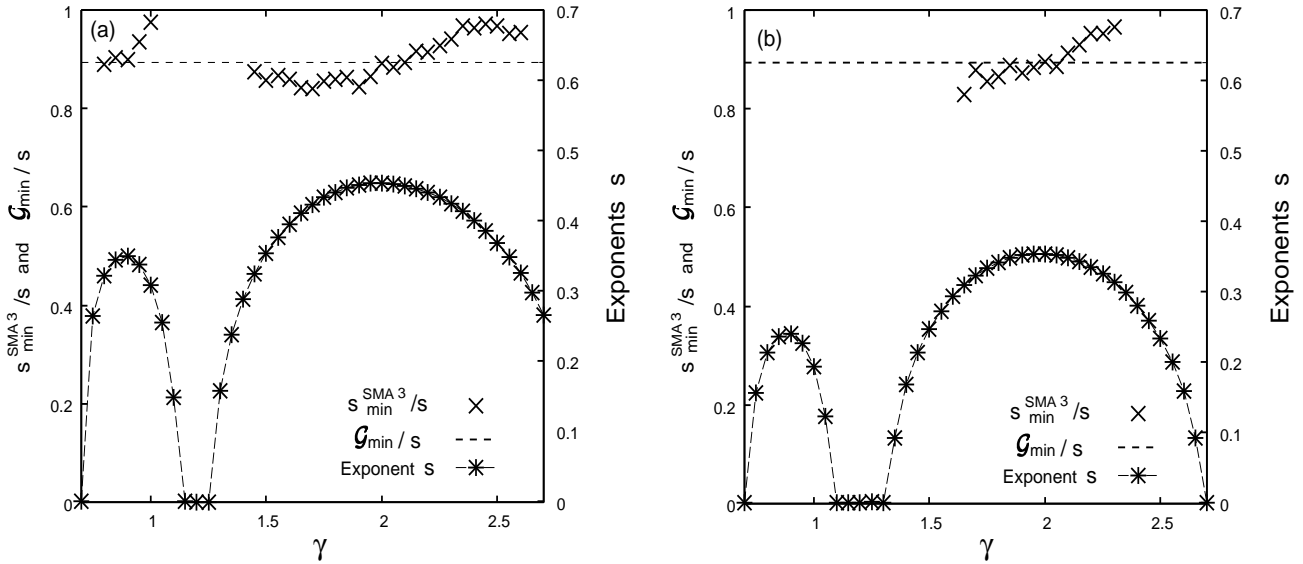


Fig. 4 The values s_{\min}^{SMA3}/s for various values of γ . The parameter β is set to (a) $\beta = 2.0$ and (b) $\beta = 1.5$. Cross represents the data points of s_{\min}/s for $s \geq 0.3$ and asterisk represents the data points of s . Broken line is the value G_{\min}/s which is approximately 0.893.

- Mod. Phys.*, 70:223, 1998.
2. J. J. Collins, C. C. Chow, A. C. Capela, and T. T. Imhoff. *Phys. Rev. E*, 54:5575, 1996.
3. L. Yang, Z. Hou and H. Xin. *J. Chem. Phys.*, 110:3591, 1999.
4. C. J. Tessone and R. Toral. *Physica A*, 351:106, 2005.
5. C. Van den Broeck, J. M. R. Parrondo, R. Toral, and R. Kawai. *Phys. Rev. E*, 55:4084, 1997.
6. D. R. Chialvo, O. Calvo, D. L. Gonzalez, O. Piro, and G. V. Savino. *Phys. Rev. E*, 65:050902(R), 2002.
7. H. Fukuda, H. Nagano and S. Kai. *J. Phys. Soc. Jpn.*, 72:487, 2003.
8. A. A. Zaikin, J. García-Ojalvo, L. Schimansky-Geier and J. Kurths. *Phys. Rev. Lett.*, 88:010601, 2001.
9. K. Miyakawa and H. Isikawa. *Phys. Rev. E*, 65:056206, 2002.
10. A. S. Pikovsky and J. Kurths. *Phys. Rev. Lett.*, 78:775, 1997.
11. R. L. Stratonovich. *Topics in the Theory of Random Noise*, volume II. Gordon and Breach, New York, 1967.
12. P. S. Landa and A. A. Zaikin. *Phys. Rev. E*, 54:3535, 1996.
13. K. Mallick and P. Marcq. *Phys. Rev. E*, 66:041113, 2002.
14. K. Mallick and P. Marcq. *Physica A*, 325:213, 2003.
15. K. Mallick and P. Marcq. arXiv:cond-mat/0501640.
16. L. D. Landau and E. M. Lifshiz. *Mechanics*. Pergamon Press, New York, third edition, 1976.
17. C. Zerbe, P. Jung and P. Hänggi. *Phys. Rev. E*, 49:3626, 1994.
18. T. Tashiro and A. Morita. *Physica A*, 366:124, 2006.
19. Tohru Tashiro. *J. Phys. A: Math. Theor.*, 42:165002, 2009.
20. R.V. Bobryk and A. Chruszczyk. *Physica A*, 316:225, 2002.
21. R. Berthet, A. Petrossian, S. Residori, B. Roman and S. Fauve. *Physica D*, 174:84, 2003.

- 22. V. Zanchin, A. Maia, Jr., W. Craig and R. Brandenberger. *Phys. Rev. D*, 57:4651, 1998.
- 23. M. Ishihara. *Prog. Theor. Phys.*, 114:157, 2005.
- 24. M. Ishihara. *Prog. Theor. Phys.*, 112:511, 2004.
- 25. D.T. Son. *Phys. Rev. D*, 54:3745, 1996.
- 26. N. Takimoto, S. Tanaka and Y. Igarashi. *J. Phys. Soc. Jpn.*, 59:3495, 1990.
- 27. M. Abramowitz and I. A. Stegun. *Handbook of Mathematical Functions*. Dover, New York, 1972.
- 28. I. S. Gradshteyn, I. M. Ryzhik. *Table of Integrals, Series, and Products*. Academic Press, San Diego, sixth edition, 2000.
- 29. H. Bateman. *Higher Transcendental Functions*, volume II. McGraw-Hill, New York, 1953.
- 30. G. N. Milstein, Yu M. Repin and M. V. Tretyakov. *Siam J. Numer. Anal.*, 39(6):2066, 2002.
- 31. G. N. Milstein, Yu M. Repin and M. V. Tretyakov. *Siam J. Numer. Anal.*, 40(2):1583, 2002.
- 32. M. Ishihara. *Prog. Theor. Phys.*, 116(1):37, 2006.
- 33. K. Mallick and P. Marcq. *Eur. Phys. J. B*, 38:99, 2004.